The Relevance of International Accounting Standards for Developing Countries: The Case of IAS 41 in Thailand

Lapinee Dhasanapongsakul *K* BSc., MSc.

Thesis Submitted in Fulfilment of the Requirement for the Degree of Doctor of Philosophy

> Department of Accounting and Finance University of Strathclyde Glasgow 2004

The copyright of this thesis belongs to the author under the terms of the United Kingdom Copyright Acts as qualified by University of Strathclyde regulation 3.51. Due acknowledgement must always be made of the use of any material contained in, or derived from, this thesis.

TABLE OF CONTENTS

1. INTE	RODUCTION, OBJECTIVES AND ORGANISATION OF THE	
THESIS		1
1.1 INTE	RODUCTION	1
	MINOLOGY	
1.2.1	IASC/ IASB	
1.2.2	IAS/IFRS	3
1.3 Mo ⁻	ΓΙVΑΤΙΟΝ	3
1.4 Gen	IERAL OBJECTIVES	5
1.4.1	Contribution to the debate on adopting IASs in a developing country and in a	
particula	r industry (General Objective 1)	5
1.4.2	Contribution to a more comprehensive understanding of factors influencing the exte	
of adopti	ng IASs in a developing country (General Objective 2)	5
1.4.3	Contribution to the exploration of the relative applicability of standard-setting theory	ries
	n to IASs and a developing country (General Objective 3)	
	CIFIC OBJECTIVES	
1.5.1	Thailand objectives	
1.5.2	Agricultural objectives	
	EARCH QUESTIONS Research questions for hypothesis testing	
1.6.1	Research questions for exploratory testing	
1.6.2 1.7 Sum	Research questions for exploratory testing	
	IMARY OF RESEARCH METHODS	
	ANISATION OF THE THESIS	
2. LITE	CRATURE REVIEW	.11
2.1 INTE	RODUCTION	11
	ORETICAL FRAMEWORK FOR ACCOUNTING STANDARD SETTING	
2.2.1	Political nature of standard setting	
2.2.2	Economic consequences and financial consequences in terms of cost-benefit aspects	
	serving interests	
2.2.3	Agency theory	
2.2.4	Institutional legitimacy theory	
2.2.5	Comments	
	DR RESEARCH IN INTERNATIONAL ACCOUNTING	. 27
2.3.1	Causes of international accounting differences	. 27
2.3.2	Standardisation and Harmonisation	. 31
2.3.3	Harmonisation of accounting standards	. <i>32</i>
2.4 Stu	DIES ON INTERNATIONAL ACCOUNTING STANDARDS	
2.4.1	Neutrality of IASs and the Anglo-American influence	
2.4.2	Flexibility of IASs, Nationalism and Sovereignty concerns	
2.4.3	Observance of IASs	
2.4.4	Comments	
	COUNTING IN DEVELOPING COUNTRIES	
2.5.1	Diversity among developing countries	
2.5.2	National studies	
	OPTING IASS IN DEVELOPING COUNTRIES	
2.6.1	Motivation for adopting IASs	
2.6.2 2.6.3	Pressure for adopting IASs	. 47
	Comments	. 48
2.7 FAI 2.7.1	Discussion of fair value	.48
2.7.1	Problem of fair value	. 30
2.7.2	Implications of fair value for this study	. JI 57
2		. 22

2.8	IMPLICATIONS OF PRIOR LITERATURE TO DEVELOP A THEORETICAL BASIS FOR A	
	OPING COUNTRY'S ADOPTION OF IASS	
2.9	SUMMARY AND CONCLUSIONS	
3. E	BACKGROUND TO ACCOUNTING IN THAILAND	
3.1 3.2	INTRODUCTION	
3.3 <i>3.3</i> .	POLITICAL SYSTEM	
3.3. 3.3.		
3.4	LEGAL SYSTEM	
3.5	ECONOMIC SYSTEM	
3.5.		
3.5.		
3.5.	0	
3.6	CAPITAL MARKET DEVELOPMENT	
3.6.		
3.6.	2 The Stock Exchange of Thailand and The Securities Exchange Commissi 66	on of Thailand
3.6.		69
3.7	ACCOUNTING REGULATION	
3.7.		
3.7.		
3.7. 3.7.	8	
3.7. 3.7.	1 1 2 2	
3.7. 3.7.		
-		
3.8	THAI ACCOUNTING DEVELOPMENT	
3.8.		
<i>3.8</i> .		
3.8.		
3.8.	8	
3.9	LOCAL CULTURAL VALUES IN THAILAND	
3.9.		oups of Thai
peo	ple 79	
3.9.		
3.9.		83
3.9.		
3.9.		
3.10	THAI ACCOUNTING STANDARDS	
3.10		
3.10		
3.10	0.3 Existing Thai Accounting Standards	
3.10		counting
	ctitioners	
3.11	SUMMARY AND CONCLUSIONS	88
4 . A	ACCOUNTING FOR AGRICULTURE, ASPECTS OF IASC/	IASB
	NISATION AND DEFINITION OF DEVELOPING COUNT.	
UNGA		
4.1	INTRODUCTION	
4.2	INTERNATIONAL ACCOUNTING STANDARDS	
4.2.		
4.2.	5 0	
4.2.		
4.2.	8, 1	
<i>4.2</i> .	0, 5	
<i>4.2</i> .		
<i>4.2</i> .	7 The style of IASs	

4.3 <i>4.4</i>	ACCOUNTING FOR AGRICULTURE	
4.4 4.4.	IAS 41, AGRICULTURE <i>I IASC E65 Steering Committee</i>	
4.4. 4.4.		
4.4. 4.5	DEFINITION OF DEVELOPING COUNTRIES	103
4.6	SUMMARY AND CONCLUSIONS	
5. F	RESEARCH METHODS	
5.1 5.2		107
5.2 5.2	RESEARCH HYPOTHESES 1 Hypotheses associated with general research questions GQ1 and TQ1	107
5.2.	<i>Hypotheses associated with general research questions</i> GQ_1 and IQ_1 <i>Hypotheses associated with Thailand research questions</i> TQ_1 and TQ_2	107
5.2.	 Hypotheses associated with Thailand Research Questions TQ₁ and TQ₂ Hypotheses associated with Thailand Research Question TQ₃ 	109
5.2.	 Hypotheses associated with Thailand Research Question TQ₃ Hypotheses associated with Thailand Research Question TQ₄ 	110
5.2.	5 Summary	111
5.3	METHODOLOGY	112
5.3.		
5.3.		
5.3.		
- • • •	ure issues	
5.3.		
5.4	JUSTIFICATION OF RESEARCH METHODS	
5.5	DATA COLLECTION METHODS	
5.5.		
5.5.		
5.5.	•	
5.6	ETHICAL IMPLICATIONS	142
5.7	SUMMARY AND CONCLUSIONS	143
6. I	OBBYING ON IASC E65	146
6. I 6.1	OBBYING ON IASC E65	
		146
6.1	INTRODUCTION OBJECTIVES OF THIS CHAPTER DISCUSSION OF PARTICIPANTS IN THE STANDARD SETTING PROCESS	··· 146 ··· 146 ··· 147
6.1 6.2	INTRODUCTION OBJECTIVES OF THIS CHAPTER DISCUSSION OF PARTICIPANTS IN THE STANDARD SETTING PROCESS ANALYSIS OF COMMENT LETTERS ON IASC E65 BY RESPONDENT GROUPS	··· 146 ··· 146 ··· 147 ··· 148
6.1 6.2 6.3	INTRODUCTION OBJECTIVES OF THIS CHAPTER DISCUSSION OF PARTICIPANTS IN THE STANDARD SETTING PROCESS ANALYSIS OF COMMENT LETTERS ON IASC E65 BY RESPONDENT GROUPS <i>Question 1-Scope: further processing after harvest (paragraphs 4-7&36)</i>	··· 146 ··· 146 ··· 147 ··· 148 ··· 149
6.1 6.2 6.3 6.4	INTRODUCTION	··· 146 ··· 146 ··· 147 ··· 148 ··· 149 ··· 149
6.1 6.2 6.3 6.4 6.4 6.4 6.4	INTRODUCTION	146 146 147 148 149 149 150
6.1 6.2 6.3 6.4 6.4 6.4 6.4 6.4	INTRODUCTION	··· 146 ··· 146 ··· 147 ··· 148 ··· 149 ··· 149 ··· 149 ··· 150 ··· 151
6.1 6.2 6.3 6.4 6.4 6.4 6.4 6.4 6.4	INTRODUCTION	146 146 147 148 149 149 150 151 152
6.1 6.2 6.3 6.4 6.4 6.4 6.4 6.4 6.4	INTRODUCTION	146 146 147 148 149 149 150 151 152 153
6.1 6.2 6.3 6.4 6.4 6.4 6.4 6.4 6.4 6.4 6.4	INTRODUCTION	146 146 147 148 149 149 150 151 152 153 153
6.1 6.2 6.3 6.4 6.4 6.4 6.4 6.4 6.4 6.4 6.4	INTRODUCTION	146 146 147 147 149 149 150 151 152 153 153 154
6.1 6.2 6.3 6.4 6.4 6.4 6.4 6.4 6.4 6.4 6.4 6.4 6.4	INTRODUCTION	146 146 147 147 149 149 150 151 152 153 153 154 154
6.1 6.2 6.3 6.4 6.4 6.4 6.4 6.4 6.4 6.4 6.4 6.4 6.4	INTRODUCTION	146 146 147 148 149 149 150 151 153 153 154 154 155
6.1 6.2 6.3 6.4 6.4 6.4 6.4 6.4 6.4 6.4 6.4 6.4 6.4	INTRODUCTION	146 146 147 148 149 149 150 151 153 153 154 155 156
6.1 6.2 6.3 6.4 6.4 6.4 6.4 6.4 6.4 6.4 6.4 6.4 6.4	INTRODUCTION	146 146 147 148 149 149 150 151 151 153 153 154 155 156 157
$\begin{array}{c} 6.1 \\ 6.2 \\ 6.3 \\ 6.4 \\$	INTRODUCTION	146 146 147 148 149 149 150 151 153 153 154 155 156 157 157
6.1 6.2 6.3 6.4 6.4 6.4 6.4 6.4 6.4 6.4 6.4 6.4 6.4	INTRODUCTION	146 146 147 148 149 150 151 152 153 154 155 156 157 157 158
$\begin{array}{c} 6.1 \\ 6.2 \\ 6.3 \\ 6.4 \\$	INTRODUCTION.OBJECTIVES OF THIS CHAPTER.DISCUSSION OF PARTICIPANTS IN THE STANDARD SETTING PROCESS.ANALYSIS OF COMMENT LETTERS ON IASC E65 BY RESPONDENT GROUPS1Question 1-Scope: further processing after harvest (paragraphs 4-7&36).2Question 2-Biological assets: measure at fair value (paragraphs 21 and 36).3Question 3 - Reliability of fair value measurement (paragraphs 21-31).4Question 4-Reporting fair value change in net profit or loss (Paragraph 22).5Question 5-Definition of fair value (paragraph 24).6Question 6-Treatment for agricultural land: follow IAS 16 (paragraph 38).7Question 7-Government grants (paragraphs 41-44).8Question 9-Components of biological assets (Paragraphs 52-58).10Question 10-Guidance on components of change in fair value (Paragraphs 52-58).11Question 11-Analysis of expenses (Paragraphs 59-60).12Question 12-Disclosures in general (Paragraphs 44-67).13Question 13-Present value sensitivity disclosure (Paragraph 64(c)).14Question 14-Transition: follow IAS 8 (paragraph 69).	146 146 147 148 149 150 151 152 153 154 155 155 156 157 158 158 158
6.1 6.2 6.3 6.4 6.4 6.4 6.4 6.4 6.4 6.4 6.4 6.4 6.4	INTRODUCTION	146 146 147 148 149 150 151 152 153 154 155 155 156 157 157 158 158 158 159
6.1 6.2 6.3 6.4 6.4 6.4 6.4 6.4 6.4 6.4 6.4 6.4 6.4	INTRODUCTION. OBJECTIVES OF THIS CHAPTER. DISCUSSION OF PARTICIPANTS IN THE STANDARD SETTING PROCESS. ANALYSIS OF COMMENT LETTERS ON IASC E65 BY RESPONDENT GROUPS. 1 Question 1-Scope: further processing after harvest (paragraphs 4-7&36). 2 Question 2-Biological assets: measure at fair value (paragraphs 21 and 36). 3 Question 3 - Reliability of fair value measurement (paragraphs 21-31). 4 Question 5-Definition of fair value change in net profit or loss (Paragraph 22). 5 Question 6-Treatment for agricultural land: follow IAS 16 (paragraph 38). 7 Question 7-Government grants (paragraphs 41-44). 8 Question 8-Components of biological assets (Paragraphs 46-47). 9 Question 9-Components of change in fair value (Paragraphs 52-58). 10 Question 10-Guidance on components of change in fair value (Paragraphs 52-58). 10 Question 12-Disclosures in general (Paragraphs 59-60). 12 Question 12-Disclosures in general (Paragraphs 44-67) 13 Question 14-Transition: follow IAS 8 (paragraph 69). 14 Question 14-Transition: follow IAS 8 (paragraph 69). 15 Summary. ANALYSIS BY TYPE OF RESPONDENT 1 Question 1-Scope: further processing after harvest.	146 146 147 148 149 149 150 151 152 153 154 155 155 155 157 157 158 158 159 159 159 159
$\begin{array}{c} 6.1 \\ 6.2 \\ 6.3 \\ 6.4 \\ 6.4 \\ 6.4 \\ 6.4 \\ 6.4 \\ 6.4 \\ 6.4 \\ 6.4 \\ 6.4 \\ 6.4 \\ 6.4 \\ 6.4 \\ 6.4 \\ 6.4 \\ 6.4 \\ 6.4 \\ 6.4 \\ 6.4 \\ 6.5 \\ 6.5 \\ 6.5 \\ 6.5 \\ 6.5 \\ 6.5 \end{array}$	INTRODUCTION. OBJECTIVES OF THIS CHAPTER. DISCUSSION OF PARTICIPANTS IN THE STANDARD SETTING PROCESS. ANALYSIS OF COMMENT LETTERS ON IASC E65 BY RESPONDENT GROUPS. 1 Question 1-Scope: further processing after harvest (paragraphs 4-7&36). 2 Question 2-Biological assets: measure at fair value (paragraphs 21 and 36). 3 Question 3 - Reliability of fair value measurement (paragraphs 21-31). 4 Question 5-Definition of fair value change in net profit or loss (Paragraph 22). 5 Question 6-Treatment for agricultural land: follow IAS 16 (paragraph 38). 7 Question 7-Government grants (paragraphs 41-44). 8 Question 8-Components of biological assets (Paragraphs 46-47). 9 Question 9-Components of change in fair value (Paragraphs 52-58). 10 Question 10-Guidance on components of change in fair value (Paragraphs 52-58). 10 Question 12-Disclosures in general (Paragraphs 59-60). 12 Question 12-Disclosures in general (Paragraphs 44-67) 13 Question 14-Transition: follow IAS 8 (paragraph 69). 14 Question 14-Transition: follow IAS 8 (paragraph 69). 15 Summary. ANALYSIS BY TYPE OF RESPONDENT 1 Question 1-Scope: further processing after harvest.	146 146 147 148 149 149 150 151 152 153 154 155 155 155 157 157 158 159 159 159 159 159
$\begin{array}{c} 6.1 \\ 6.2 \\ 6.3 \\ 6.4 \\ 6.4 \\ 6.4 \\ 6.4 \\ 6.4 \\ 6.4 \\ 6.4 \\ 6.4 \\ 6.4 \\ 6.4 \\ 6.4 \\ 6.4 \\ 6.4 \\ 6.4 \\ 6.4 \\ 6.4 \\ 6.4 \\ 6.5 \\$	INTRODUCTION. OBJECTIVES OF THIS CHAPTER. DISCUSSION OF PARTICIPANTS IN THE STANDARD SETTING PROCESS. ANALYSIS OF COMMENT LETTERS ON IASC E65 BY RESPONDENT GROUPS 1 Question 1-Scope: further processing after harvest (paragraphs 4-7&36). 2 Question 2-Biological assets: measure at fair value (paragraphs 21 and 36). 3 Question 3 - Reliability of fair value measurement (paragraphs 21-31). 4 Question 5-Definition of fair value (haragraph 24). 5 Question 6-Treatment for agricultural land: follow IAS 16 (paragraph 38). 7 Question 8-Components of biological assets (Paragraphs 46-47). 8 Question 9-Components of change in fair value (Paragraphs 45-58). 10 Question 10-Guidance on components of change in fair value (Paragraphs 52-58). 11 Question 12-Disclosures in general (Paragraphs 59-60). 12 Question 13-Present value sensitivity disclosure (Paragraph 64(c)). 13 Question 1-Scope: further processing after harvest. 14 Question 1-Scope: in the processing after harvest. 15 Summary. 16 Question 1-Scope: further processing after harvest. 16 Question 1-Scope: further processing after harvest. 17 Question 1-Scope: further process	146 146 147 148 149 149 150 151 152 153 154 155 155 155 157 157 158 159 159 160
$\begin{array}{c} 6.1 \\ 6.2 \\ 6.3 \\ 6.4 \\ 6.4 \\ 6.4 \\ 6.4 \\ 6.4 \\ 6.4 \\ 6.4 \\ 6.4 \\ 6.4 \\ 6.4 \\ 6.4 \\ 6.4 \\ 6.4 \\ 6.4 \\ 6.4 \\ 6.4 \\ 6.4 \\ 6.5 \\$	INTRODUCTION	146 146 147 148 149 150 151 152 153 153 154 155 155 155 157 157 158 159 159 160 162 162
$\begin{array}{c} 6.1 \\ 6.2 \\ 6.3 \\ 6.4 \\ 6.4 \\ 6.4 \\ 6.4 \\ 6.4 \\ 6.4 \\ 6.4 \\ 6.4 \\ 6.4 \\ 6.4 \\ 6.4 \\ 6.4 \\ 6.4 \\ 6.4 \\ 6.4 \\ 6.4 \\ 6.4 \\ 6.5 \\$	INTRODUCTION OBJECTIVES OF THIS CHAPTER. DISCUSSION OF PARTICIPANTS IN THE STANDARD SETTING PROCESS. ANALYSIS OF COMMENT LETTERS ON IASC E65 BY RESPONDENT GROUPS I Question 1-Scope: further processing after harvest (paragraphs 4-7&36) Question 2-Biological assets: measure at fair value (paragraphs 21 and 36) Question 3 - Reliability of fair value measurement (paragraphs 21-31) Question 4-Reporting fair value change in net profit or loss (Paragraph 22) Question 5-Definition of fair value (paragraph 24) Question 6-Treatment for agricultural land: follow IAS 16 (paragraph 38) Question 7-Government grants (paragraphs 41-44) Question 8-Components of biological assets (Paragraphs 46-47) Question 10-Guidance on components of change in fair value (Paragraphs 52-58) Question 11-Analysis of expenses (Paragraphs 44-67) Question 12-Disclosures in general (Paragraphs 44-67) Question 13-Present value sensitivity disclosure (Paragraph 64(c)) Question 14-Transition: follow IAS 8 (paragraph 69) Summary ANALYSIS BY TYPE OF RESPONDENT Question 1-Scope: further processing after harvest. Question 2-Biological assets: measure at fair value Question 3-Reliability of fair value measurement Question 3-Reliability of fair value	146 146 147 148 149 149 150 151 155 153 154 155 155 156 157 158 158 159 160 163 164
$\begin{array}{c} 6.1 \\ 6.2 \\ 6.3 \\ 6.4 \\ 6.4 \\ 6.4 \\ 6.4 \\ 6.4 \\ 6.4 \\ 6.4 \\ 6.4 \\ 6.4 \\ 6.4 \\ 6.4 \\ 6.4 \\ 6.4 \\ 6.4 \\ 6.4 \\ 6.4 \\ 6.5 \\$	INTRODUCTION OBJECTIVES OF THIS CHAPTER. DISCUSSION OF PARTICIPANTS IN THE STANDARD SETTING PROCESS. ANALYSIS OF COMMENT LETTERS ON IASC E65 BY RESPONDENT GROUPS 1 Question 1-Scope: further processing after harvest (paragraphs 4-7&36). 2 Question 2-Biological assets: measure at fair value (paragraphs 21 and 36). 3 Question 3 - Reliability of fair value change in net profit or loss (Paragraph 21. 4 Question 5-Definition of fair value change in net profit or loss (Paragraph 22) 5 Question 6-Treatment for agricultural land: follow IAS 16 (paragraph 38). 7 Question 7-Government grants (paragraphs 41-44) 8 Question 9-Components of biological assets (Paragraphs 46-47). 9 Question 10-Guidance on components of change in fair value (Paragraphs 52-58). 10 Question 11-Analysis of expenses (Paragraphs 59-60). 12 Question 12-Disclosures in general (Paragraphs 44-67) 13 Question 14-Transition: follow IAS 8 (paragraph 69). 15 Summary. ANALYSIS BY TYPE OF RESPONDENT 1 Question 1-Scope: further processing after harvest. 2 Question 1-Scope: further processing after harvest. 2 Question 1-Scope: further processing after harvest.	146 146 147 148 149 149 150 151 155 153 154 155 155 156 157 158 158 159 160 163 164

6.5.8	Question 8-Components of biological assets	167
6.5.9	Question 9-Components of change in fair value	168
6.5.10	Question 10-Guidance on components of change in fair value	169
6.5.11	Question 11-Analysis of expenses	
6.5.12	Question 12-Disclosures in general	
6.5.13	Question 13-Present value sensitivity disclosure	
6.5.14	Question 14-Treatment for Transition: follow IAS 8	
6.5.15	Summary	
	DLARISATION OF OPINIONS ON FAIR VALUE (QUESTION 2)	
6.6.1	Conflict within countries	
6.6.2	Alliances among national standard setters	
	JMMARY AND CONCLUSIONS	
0.7 50	MMART AND CONCLUSIONS	
7. INT	TERVIEWS: IASs AND TASs	194
7.1 IN	TRODUCTION	
7.2 O	BJECTIVES OF INTERVIEWS	
7.3 FA	ACTORS INFLUENCING ADOPTING IASS	
7.3.1	Need for internationally accepted accounting standards	
7.3.2	Internal influence from the Thai government and regulators	
7.3.3	External influence from international organisations	
7.3.4	Cross-border listing	
7.3.5	Need for comparability of financial reports	
7.3.6	Comments	
	ELEVANCE OF IASS	
7.4.1	Perceptions of IASs.	
7.4.2	Perceptions of US GAAP relative to IASs	
7.4.3	Perceived benefits of adopting IASs	
7.4.4	Comments	
7.5 Is 21	SUES ASSOCIATED WITH INCORPORATING IASS AND IMPLEMENTING ADAPTED STA	ANDARDS
7.5.1	Standard setting process of TASs	
7.5.2	Problems of implementing TASs adapted from IASs	
7.5.3	Role of the accounting profession in developing TASs	
7.5.4	Enforcement of Thai Accounting Standards	
7.5.5	Comments	
	DNCLUSIONS	
8. INT	TERVIEWS: IAS 41	
8.1 IN	TRODUCTION	
8.2 O	BJECTIVES OF INTERVIEWS	
8.3 Is	SUES IN SETTING IAS 41	
8. <i>3</i> .1	Role of Thailand in Setting IAS 41	
<i>8.3.2</i>	Other issues arising during the working process of the steering committee	
<i>8.3.3</i>	Comments	
8.4 Pi	ERCEPTION OF IAS 41	
8.4.1	Relevance of IAS 41 to Thailand	
8.4.2	Problems in adopting IAS 41	
8.4.3	Comments	
	CCOUNTING FOR AGRICULTURE IN THAILAND	
8.5.1	Perceptions of current accounting practices for agriculture	
8.5.1 8.5.2		
	Incorporating IAS 41 in a TAS	
8.5.3	Comments	
8.6 C	ONCLUSIONS	

	NTRODUCTION	
	DBJECTIVES OF THIS CHAPTER	
	ACKGROUND INFORMATION ON THE QUESTIONNAIRE SURVEY	
	ACTORS INFLUENCING ADOPTING IASS IN THAILAND	
9.4.1	International factors	259
9.4.2	Perceived relevance of IASs rather than US GAAP	
9.4.3	Statistical analysis	
9.4.4	Comments	
9.5 I	RELEVANCE OF IASS TO THAILAND	
9.5.1	Discussion of findings	
9.5.2	Statistical analysis	
9.5.3	Comments	
	ACTORS INFLUENCING THE EXTENT OF ADOPTING IASS IN THAILAND	
9.6.1	Difficulties in using or preparing financial reports based on TASs	
9.6.2	Factors affecting the reliability of TASs modified from IASs	
9.6.3	Perceived accounting regulation and enforcement	
9.6.4	Statistical analysis	
9.6.5	Comments	
	Relevance of IAS 41 and factors influencing the extent of adopting IAS 4 $$	
THAILAI	۱D	
9.7.1	Views on current accounting practice for agriculture in Thailand	
<i>9.7.2</i>	Attitudes towards changing from current accounting practice	
<i>9.7.3</i>	Perceived importance of having accounting disclosure items	
9.7.4	Comments	286
9.8 (CONCLUSIONS	289
2.0	CONCLUSIONS	
10. AN	ALYSIS AND DISCUSSION OF COMBINED RESULTS	301
10. AN 10.1 I	ALYSIS AND DISCUSSION OF COMBINED RESULTS	301
10. AN 10.1 I 10.2 T	ALYSIS AND DISCUSSION OF COMBINED RESULTS NTRODUCTION 'HEORETICAL EXPLANATION OF COMBINED RESULTS OF THE RESEARCH FINDINGS	301 301 301
10. AN 10.1 I 10.2 T 10.2.1	ALYSIS AND DISCUSSION OF COMBINED RESULTS NTRODUCTION THEORETICAL EXPLANATION OF COMBINED RESULTS OF THE RESEARCH FINDINGS GQ_{1a} : How relevant are IASs to developing countries, in particular the case of	301 301 301
10. AN 10.1 I 10.2 T <i>10.2.1</i> <i>accou</i>	NALYSIS AND DISCUSSION OF COMBINED RESULTS NTRODUCTION 'HEORETICAL EXPLANATION OF COMBINED RESULTS OF THE RESEARCH FINDINGS GQ_{Ia} : How relevant are IASs to developing countries, in particular the case of nting for agriculture and the situation in Thailand?	301 301 301
10. AN 10.1 I 10.2 T <i>10.2.1</i> <i>accou</i> <i>10.2.2</i>	ALYSIS AND DISCUSSION OF COMBINED RESULTS NTRODUCTION THEORETICAL EXPLANATION OF COMBINED RESULTS OF THE RESEARCH FINDINGS GQ_{1a} : How relevant are IASs to developing countries, in particular the case of nting for agriculture and the situation in Thailand? GQ_{1b} : What is the extent of developing countries' influence on the internationa	301 301 301 303
10. AN 10.1 I 10.2 T 10.2.1 accou 10.2.2 accou	NALYSIS AND DISCUSSION OF COMBINED RESULTS NTRODUCTION. THEORETICAL EXPLANATION OF COMBINED RESULTS OF THE RESEARCH FINDINGS GQ_{1a} : How relevant are IASs to developing countries, in particular the case of nting for agriculture and the situation in Thailand? GQ_{1b} : What is the extent of developing countries' influence on the internationa nting standard setting process?	301 301 303 <i>l</i> 311
10. AN 10.1 I 10.2 T 10.2.1 accou 10.2.2 accou 10.2.3	NTRODUCTION. THEORETICAL EXPLANATION OF COMBINED RESULTS OF THE RESEARCH FINDINGS GQ_{1a} : How relevant are IASs to developing countries, in particular the case of nting for agriculture and the situation in Thailand? GQ_{1b} : What is the extent of developing countries' influence on the internationa nting standard setting process? TQ_1 : How relevant are IASs to Thailand?	301 301 303 l 311 313
10. AN 10.1 I 10.2 T 10.2 A accou 10.2 A 10.2 A	NTRODUCTION. THEORETICAL EXPLANATION OF COMBINED RESULTS OF THE RESEARCH FINDINGS GQ_{Ia} : How relevant are IASs to developing countries, in particular the case of nting for agriculture and the situation in Thailand? GQ_{Ib} : What is the extent of developing countries' influence on the internationa nting standard setting process? TQ_1 : How relevant are IASs to Thailand? TQ_2 : What factors influence the extent of adopting IASs in Thailand?	301 301 301 303 l 311 313 314
10. AN 10.1 I 10.2 T 10.2 T accou 10.2 T accou 10.2 T 10.2 T 10.2 T 10.2 T 10.2 T 10.2 T 10.2 T	NTRODUCTION. THEORETICAL EXPLANATION OF COMBINED RESULTS OF THE RESEARCH FINDINGS GQ_{1a} : How relevant are IASs to developing countries, in particular the case of nting for agriculture and the situation in Thailand? GQ_{1b} : What is the extent of developing countries' influence on the internationa nting standard setting process? TQ_1 : How relevant are IASs to Thailand? TQ_2 : What factors influence the extent of adopting IASs in Thailand? TQ_3 : What factors move Thailand towards adopting IASs?	301 301 301 303 l 311 313 314
10. AN 10.1 I 10.2 T 10.2 T accou 10.2 T accou 10.2 T 10.2 T	NTRODUCTION. "HEORETICAL EXPLANATION OF COMBINED RESULTS OF THE RESEARCH FINDINGS GQ_{1a} : How relevant are IASs to developing countries, in particular the case of nting for agriculture and the situation in Thailand? GQ_{1b} : What is the extent of developing countries' influence on the internationa nting standard setting process? TQ_1 : How relevant are IASs to Thailand? TQ_2 : What factors influence the extent of adopting IASs in Thailand? TQ_3 : What factors move Thailand towards adopting IASs? TQ_4 : What factors influence the extent of compliance with adopted accounting	301 301 301 303 <i>l</i> 313 314 318
10. A 10.1 I 10.2 T 10.2 A accou 10.2 A 10.2 A 10.2 A 10.2 A 10.2 A 10.2 A 10.2 A 10.2 A 10.2 A	NTRODUCTION. "HEORETICAL EXPLANATION OF COMBINED RESULTS OF THE RESEARCH FINDINGS GQ_{1a} : How relevant are IASs to developing countries, in particular the case of nting for agriculture and the situation in Thailand? GQ_{1b} : What is the extent of developing countries' influence on the internationa nting standard setting process? TQ_1 : How relevant are IASs to Thailand? TQ_2 : What factors influence the extent of adopting IASs in Thailand? TQ_3 : What factors move Thailand towards adopting IASs? TQ_4 : What factors influence the extent of compliance with adopted accounting Tds?	301 301 301 303 313 314 318 319
10. A 10.1 I 10.2 T 10.2.1 accou 10.2.2 accou 10.2.3 10.2.4 10.2.5 10.2.6 standa 10.2.7	NTRODUCTION. THEORETICAL EXPLANATION OF COMBINED RESULTS OF THE RESEARCH FINDINGS GQ_{1a} : How relevant are IASs to developing countries, in particular the case of nting for agriculture and the situation in Thailand? GQ_{1b} : What is the extent of developing countries' influence on the internationa nting standard setting process? TQ_1 : How relevant are IASs to Thailand? TQ_2 : What factors influence the extent of adopting IASs in Thailand? TQ_3 : What factors move Thailand towards adopting IASs? TQ_4 : What factors influence the extent of compliance with adopted accounting TQ_2 : How relevant is IAS 41 to Thailand?	301 301 301 303 l 313 314 318 319 320
10. A 10.1 I 10.2 T 10.2 A 10.2	NTRODUCTION. THEORETICAL EXPLANATION OF COMBINED RESULTS OF THE RESEARCH FINDINGS GQ_{1a} : How relevant are IASs to developing countries, in particular the case of nting for agriculture and the situation in Thailand? GQ_{1b} : What is the extent of developing countries' influence on the internationa nting standard setting process? TQ_1 : How relevant are IASs to Thailand? TQ_2 : What factors influence the extent of adopting IASs in Thailand? TQ_3 : What factors move Thailand towards adopting IASs? TQ_4 : What factors influence the extent of compliance with adopted accounting ards? AQ_1 : How relevant is IAS 41 to Thailand? AQ_2 : What is the attitude to changing current accounting practice in agricultur	301 301 301 303 l 313 314 319 320 re in
10. AI 10.1 I 10.2 T 10.2 A 10.2 A A A A A A A A	NTRODUCTION. THEORETICAL EXPLANATION OF COMBINED RESULTS OF THE RESEARCH FINDINGS GQ_{1a} : How relevant are IASs to developing countries, in particular the case of nting for agriculture and the situation in Thailand? GQ_{1b} : What is the extent of developing countries' influence on the internationa nting standard setting process? TQ_1 : How relevant are IASs to Thailand? TQ_2 : What factors influence the extent of adopting IASs in Thailand? TQ_3 : What factors move Thailand towards adopting IASs? TQ_4 : What factors influence the extent of compliance with adopted accounting TdS? AQ_1 : How relevant is IAS 41 to Thailand? AQ_2 : What is the attitude to changing current accounting practice in agricultur TQ_2 : What is the attitude to changing current accounting practice in agricultur TQ_2 : What is the attitude to changing current accounting practice in agricultur TQ_3 : What is the attitude to changing current accounting practice in agricultur TQ_3 : What is the attitude to changing current accounting practice in agricultur TQ_3 : What is the attitude to changing current accounting practice in agricultur TQ_3 : What is the attitude to changing current accounting practice in agricultur	301 301 301 303 313 314 318 319 320 re in 321
10. AI 10.1 I 10.2 T 10.2 A 10.2 A 10	NTRODUCTION. THEORETICAL EXPLANATION OF COMBINED RESULTS OF THE RESEARCH FINDINGS GQ_{Ia} : How relevant are IASs to developing countries, in particular the case of nting for agriculture and the situation in Thailand? GQ_{Ib} : What is the extent of developing countries' influence on the internationa nting standard setting process? TQ_1 : How relevant are IASs to Thailand? TQ_2 : What factors influence the extent of adopting IASs in Thailand? TQ_3 : What factors move Thailand towards adopting IASs? TQ_4 : What factors influence the extent of compliance with adopted accounting TQ_2 : What is the attitude to changing current accounting practice in agricultur AQ_3 : What factors influence the extent of adopting IAS 41 in Thailand? AQ_3 : What factors influence the extent of adopting IAS 41 in Thailand?	301 301 301 303 l 311 313 314 318 319 320 re in 321 322
10. A 10.1 I 10.2 T 10.2 A 10.2 A 10.3 B	NALYSIS AND DISCUSSION OF COMBINED RESULTS NTRODUCTION. CHEORETICAL EXPLANATION OF COMBINED RESULTS OF THE RESEARCH FINDINGS GQ_{1a} : How relevant are IASs to developing countries, in particular the case of nting for agriculture and the situation in Thailand? GQ_{1b} : What is the extent of developing countries' influence on the internationa nting standard setting process? TQ_1 : How relevant are IASs to Thailand? TQ_2 : What factors influence the extent of adopting IASs in Thailand? TQ_3 : What factors move Thailand towards adopting IASs? TQ_4 : What factors influence the extent of compliance with adopted accounting urds? AQ_1 : How relevant is IAS 41 to Thailand? AQ_2 : What is the attitude to changing current accounting practice in agriculture und? AQ_3 : What factors influence the extent of adopting IAS 41 in Thailand? AQ_3 : What factors influence the extent of adopting IAS 41 in Thailand?	301 301 301 303 l 311 313 314 318 319 320 re in 321 323
10. A 10.1 I 10.2 T 10.2 A 10.2 A 10.3 B 10.4 B	NALYSIS AND DISCUSSION OF COMBINED RESULTS NTRODUCTION. CHEORETICAL EXPLANATION OF COMBINED RESULTS OF THE RESEARCH FINDINGS GQ_{1a} : How relevant are IASs to developing countries, in particular the case of nting for agriculture and the situation in Thailand? GQ_{1b} : What is the extent of developing countries' influence on the internationa nting standard setting process? TQ_1 : How relevant are IASs to Thailand? TQ_2 : What factors influence the extent of adopting IASs in Thailand? TQ_3 : What factors influence the extent of compliance with adopted accounting ands? TQ_4 : What is the attitude to changing current accounting practice in agriculture and? AQ_2 : What is the attitude to changing current accounting practice in agriculture and? AQ_3 : What factors influence the extent of adopting IAS 41 in Thailand? AQ_3 : What factors influence the extent of adopting IAS 41 in Thailand? AQ_3 : What factors influence the extent of adopting IAS 41 in Thailand? AQ_3 : What factors influence the extent of adopting IAS 41 in Thailand? AQ_3 : What factors influence the extent of adopting IAS 41 in Thailand? AQ_3 : What factors influence the extent of adopting IAS 41 in Thailand? AQ_3 : What factors influence the extent of adopting IAS 41 in Thailand? AQ_3 : What factors influence the extent of adopting IAS 41 in Thailand? AQ_3 : What factors influence the extent of adoptin	301 301 301 303 l 311 313 314 318 319 320 321 321 323 325
10. A 10.1 I 10.2 T 10.2 T 10.2 A accou 10.2 A 10.2 A 10.3 H 10.4 H 10.4 H	NALYSIS AND DISCUSSION OF COMBINED RESULTS NTRODUCTION 'HEORETICAL EXPLANATION OF COMBINED RESULTS OF THE RESEARCH FINDINGS GQ_{1a} : How relevant are IASs to developing countries, in particular the case of nting for agriculture and the situation in Thailand? GQ_{1b} : What is the extent of developing countries' influence on the internationa nting standard setting process? TQ_1 : How relevant are IASs to Thailand? TQ_2 : What factors influence the extent of adopting IASs in Thailand? TQ_3 : What factors move Thailand towards adopting IASs? TQ_4 : What factors influence the extent of compliance with adopted accounting TdS? AQ_1 : How relevant is IAS 41 to Thailand? AQ_2 : What is the attitude to changing current accounting practice in agricultur TdQ_3 : What factors influence the extent of adopting IAS 41 in Thailand? AQ_3 : What factors influence the extent of adopting IAS 41 in Thailand? AQ_3 : What factors influence the extent of adopting IAS 41 in Thailand? AQ_3 : What factors influence the extent of adopting IAS 41 in Thailand? AQ_3 : What factors influence the extent of adopting IAS 41 in Thailand? AQ_3 : What factors influence the extent of adopting IAS 41 in Thailand? AQ_3 : What factors influence the extent of adopting IAS 41 in Thailand? AQ_3 : What factors influence the extent of adopting IAS 41 in Thailand? AQ_3 : What factors influence the extent of adopting IAS 41 in Thailand? AQ_3 : What factors influence the extent of adopting IAS 41 in Thailand? AQ_3 : What factors influence the extent of adopting IAS 41 in Thailand? AQ_3 : What factors influence the extent of adopting IAS 41 in Thailand? AQ_3 : What factors influence the extent of adopting IAS 41 in Thailand? AQ_3 : What factors influence the extent of adopting IAS 41 in Thailand? AQ_3 : What factors influence the extent of adopting IAS 41 in Thailand? AQ_3 : What factors influence the extent of adopting IAS 41 in Thailand? AQ_3 : What factors influence th	301 301 301 303 l 313 314 318 319 321 321 322 325 325
10. A 10.1 I 10.2 T 10.2 A accou 10.2 A 10.2 A 10.3 H 10.4 H 10.4 A 10.4 A	NTRODUCTION. NTRODUCTION. CHEORETICAL EXPLANATION OF COMBINED RESULTS OF THE RESEARCH FINDINGS GQ_{1a} : How relevant are IASs to developing countries, in particular the case of nting for agriculture and the situation in Thailand? GQ_{1b} : What is the extent of developing countries' influence on the internationa nting standard setting process? TQ_1 : How relevant are IASs to Thailand? TQ_2 : What factors influence the extent of adopting IASs in Thailand? TQ_3 : What factors influence the extent of compliance with adopted accounting TQ_4 : What factors influence the extent of compliance with adopted accounting TQ_2 : What is the attitude to changing current accounting practice in agricultur TQ_2 : What is the attitude to changing current accounting practice in agricultur TQ_3 : What factors influence the extent of adopting IAS 41 in Thailand? AQ_3 : What factors influence the extent of adopting IAS 41 in Thailand? AQ_3 : What factors influence the extent of adopting IAS 41 in Thailand? AQ_3 : What factors influence the extent of adopting IAS 41 in Thailand? AQ_3 : What factors influence the extent of adopting IAS 41 in Thailand? AQ_3 : What factors influence the extent of adopting IAS 41 in Thailand? AQ_3 : What factors influence the extent of adopting IAS 41 in Thailand? AQ_3 : What factors influence the extent of adopting IAS 41 in Thailand? AQ_3 : What factors influence the extent of adopting IAS 41 in Thailand? AQ_3 : What factors influence the extent of adopting IAS 41 in Thailand? AQ_3 : What factors influence the extent of adopting IAS 41 in Thailand? AQ_3 : What factors influence the extent of adopting IAS 41 in Thailand? AQ_3 : What factors influence the extent of adopting IAS 41 in Thailand? AQ_3 : What factors influence the extent of adopting IAS 41 in Thailand? AQ_3 : What factors influence the extent of adopting IAS 41 in Thailand? AQ_3 : What factors influence the extent of adopting IAS 41 in Thailand? AQ_3 : What factors influence the ex	301 301 301 303 l 313 314 318 319 320 re in 321 323 325 326
10. AI 10.1 I 10.2 T 10.2 A 10.2 A accou 10.2 A 10.2 A 10.3 B 10.4 A 10.4	NTRODUCTION. CHEORETICAL EXPLANATION OF COMBINED RESULTS OF THE RESEARCH FINDINGS GQ_{1a} : How relevant are IASs to developing countries, in particular the case of nting for agriculture and the situation in Thailand? GQ_{1b} : What is the extent of developing countries' influence on the international nting standard setting process? TQ_1 : How relevant are IASs to Thailand? TQ_2 : What factors influence the extent of adopting IASs in Thailand? TQ_3 : What factors move Thailand towards adopting IASs? TQ_4 : What factors influence the extent of compliance with adopted accounting trds? AQ_1 : How relevant is IAS 41 to Thailand? AQ_2 : What is the attitude to changing current accounting practice in agricultur trdd? AQ_3 : What factors influence the extent of adopting IAS 41 in Thailand? AQ_3 : What factors influence the extent of adopting IAS 41 in Thailand? AQ_3 : What factors influence the extent of adopting IAS 41 in Thailand? AQ_3 : What factors influence the extent of adopting IAS 41 in Thailand? AQ_3 : What factors influence the extent of adopting IAS 41 in Thailand? AQ_3 : What factors influence the extent of adopting IAS 41 in Thailand? AQ_3 : What factors influence the extent of adopting IAS 41 in Thailand? AQ_3 : What factors influence the extent of adopting IAS 41 in Thailand? AQ_3 : What factors influence the extent of adopting IAS 41 in Thailand? AQ_3 : What factors influence the extent of adopting IAS 41 in Thailand? AQ_3 : What factors influence the extent of adopting IAS 41 in Thailand? AQ_3 : What factors influence the extent of adopting IAS 41 in Thailand? AQ_3 : What factors influence the extent of adopting IAS 41 in Thailand? AQ_3 : What factors influence the extent of adopting IAS 41 in Thailand? AQ_3 : What factors influence the extent of adopting IAS 41 in Thailand? AQ_3 : What factors influence the extent of adopting IAS 41 in Thailand? AQ_3 : What factors influence the extent of adopting IAS 41 in Thailand? AQ_3 : What facto	301 301 301 303 l 313 314 318 319 320 re in 321 323 325 325 cts326 327
10. AN 10.1 I 10.2 T 10.2 A 10.2 A 10.4 A 10.4 A 10.4 A 10.4 A 10.4 A	ALYSIS AND DISCUSSION OF COMBINED RESULTS NTRODUCTION. CHEORETICAL EXPLANATION OF COMBINED RESULTS OF THE RESEARCH FINDINGS GQ _{1a} : How relevant are IASs to developing countries, in particular the case of nting for agriculture and the situation in Thailand? GQ _{1b} : What is the extent of developing countries' influence on the international nting standard setting process? TQ ₁ : How relevant are IASs to Thailand? TQ ₂ : What factors influence the extent of adopting IASs in Thailand? TQ ₃ : What factors move Thailand towards adopting IASs? TQ ₄ : How relevant is IAS 41 to Thailand? AQ ₁ : How relevant is IAS 41 to Thailand? AQ ₂ : What is the attitude to changing current accounting practice in agriculture md? AQ ₃ : What factors influence the extent of adopting IAS 41 in Thailand? VIDENCE ON THE PROBLEMS OF IASS FOR DEVELOPING COUNTRIES VIDENCE ON THE PROBLEMS OF IASS FOR DEVELOPING COUNTRIES VALUATION OF THEORIES Political nature of standard setting Financial consequences in terms of self-serving interests and cost-benefit aspec Legitimacy theory	301 301 301 303 l 313 314 318 319 320 re in 321 325 325 cts326 327 327
10. AI 10.1 I 10.2 T 10.2 A 10.2 A 10.4 A 10	NALYSIS AND DISCUSSION OF COMBINED RESULTS NTRODUCTION. "HEORETICAL EXPLANATION OF COMBINED RESULTS OF THE RESEARCH FINDINGS GQ_{1a} : How relevant are IASs to developing countries, in particular the case of nting for agriculture and the situation in Thailand? GQ_{1b} : What is the extent of developing countries' influence on the internationa nting standard setting process? TQ_1 : How relevant are IASs to Thailand? TQ_2 : What factors influence the extent of adopting IASs in Thailand? TQ_3 : What factors influence the extent of compliance with adopted accounting trds? AQ_1 : How relevant is IAS 41 to Thailand? AQ_2 : What is the attitude to changing current accounting practice in agricultur and? AQ_3 : What factors influence the extent of adopting IASs 41 in Thailand? AQ_2 : What is the attitude to changing current accounting practice in agricultur and? AQ_3 : What factors influence the extent of adopting IAS 41 in Thailand? AQ_3 : What factors influence the extent of adopting IAS 41 in Thailand? AQ_3 : What factors influence the extent of adopting IAS 41 in Thailand? AQ_4 : How relevant is IAS 50 FOR DEVELOPING COUNTRIES VIDENCE ON THE PROBLEMS OF IASS FOR DEVELOPING COUNTRIES VALUATION OF THEORIES Political nature of standard setting Financial consequences in terms of self-serving interests and cost-benefit aspec <td>301 301 301 301 303 l 311 313 314 318 319 320 re in 321 325 325 325 325 327 328</td>	301 301 301 301 303 l 311 313 314 318 319 320 re in 321 325 325 325 325 327 328
10. AN 10.1 I 10.2 T 10.2 A 10.2 A 10.4 A 10.4 A 10.4 A 10.4 A 10.4 A	NALYSIS AND DISCUSSION OF COMBINED RESULTS NTRODUCTION "HEORETICAL EXPLANATION OF COMBINED RESULTS OF THE RESEARCH FINDINGS GQ_{1a} : How relevant are IASs to developing countries, in particular the case of nting for agriculture and the situation in Thailand? GQ_{1b} : What is the extent of developing countries' influence on the international nting standard setting process? TQ_1 : How relevant are IASs to Thailand? TQ_2 : What factors influence the extent of adopting IASs in Thailand? TQ_3 : What factors move Thailand towards adopting IASs? TQ_4 : What factors influence the extent of compliance with adopted accounting TdS_2 : What is the attitude to changing current accounting practice in agricultur TdS_2 : What is the attitude to changing current accounting practice in agricultur TdS_2 : What factors influence the extent of adopting IAS 41 in Thailand? AQ_2 : What is the attitude to changing current accounting practice in agricultur TdS_2 : What factors influence the extent of adopting IAS 41 in Thailand? AQ_3 : What factors influence the extent of adopting IAS 41 in Thailand? AQ_3 : What factors influence the extent of adopting IAS 41 in Thailand? AQ_3 : What factors influence the extent of adopting IAS 41 in Thailand? AQ_3 : What factors influence the extent of adopting IAS 41 in Thailand? AQ_3 : What factors influence the extent of adopting IAS 41 in Thailand? AQ_3 : What factors influence the extent of adopting IAS 41 in Thailand? AQ_3 : What factors influence the extent of adopting IAS 41 in Thailand? AQ_3 : What factors influence the extent of adopting IAS 41 in Thailand? AQ_3 : What factors influence the extent of adopting IAS 41 in Thailand? AQ_3 : What factors influence the extent of adopting IAS 41 in Thailand? AQ_3 : What factors influence the extent of adopting IAS 41 in Thailand? AQ_3 : What factors influence the extent of adopting IAS 41 in Thailand? AQ_3 : What factors influence the extent of adopting IAS 41 in Thailand? A	301 301 301 301 303 l 311 313 314 318 319 320 re in 321 325 325 325 325 325 327 328 328 328

11.1 INTRODUCTION	
11.2 ACHIEVEMENT OF OBJECTIVES	
11.2.1 Relevance of IASs to developing countries	
11.2.2 The case of Thailand	
11.2.3 Discussion of theories	
11.3 POLICY IMPLICATIONS OF RESEARCH FINDINGS	
11.3.1 Implications for the IASB	
11.3.2 Implications for national standard setters	
11.4 CONTRIBUTION TO KNOWLEDGE	
11.5 LIMITATIONS	
11.6 SUGGESTIONS FOR FURTHER RESEARCH	
BIBLIOGRAPHY	

LIST OF TABLES

Table 1-1: Research objectives and research questions	8
Table 2-1: Evidence of the political nature of standard setting	. 13
Table 2-2: National and international lobbying studies	
Table 2-3: Reasons for international accounting differences	
Table 2-4: Studies related to accounting development in developing countries	. 40
Table 2-5: Research Questions (RQ): testing theories and exploring issues	
Table 3-1: No of listed companies by sector in the SET (2002)	
Table 3-2: List of Thai accounting regulations	
Table 4-1: IASB Board members effective from April 2001	96
Table 4-2: Members of the Steering Committee on E65: Agriculture	
Table 4-3: IASC Board members as of December 2000	
Table 5-1: Testing hypotheses and linked to prior literature	
Table 5-2: Relationships between research objectives, questions and methods	123
Table 5-3: Planned and actual interviewees by respondent groups	
Table 5-4: Respondent groups and Response rate	
Table 5-1: General objectives and chapter sections	
Table 6-2: Testing hypotheses where prior expectations have been stated	147
Table 6-3: Analysis of respondents by developed countries, developing countries and international	1 . /
organisations	
Table 6-4: Analysis of respondent groups' comment letters on IASC E65	1/8
Table 6-5: Scope and respondent categories	
Table 6-6: Measurement of biological assets and agricultural produce and respondent categories	
Table 6-7: Reliability of fair value and respondent categories	
Table 6-7: Renability of fair value and respondent categories	
Table 6-9: Definition of fair value and respondent categories	
Table 6-10: Measurement of agricultural land and respondent categoriesTable 6-11: The recognition of government grants related to biological assets and respondent	155
	152
categories Table 6-12: The description of components of biological assets and respondent categories	
Table 6-13: The description of components of change in fair value and respondent categories	
Table 6-14: Guidance on components of change in fair value and respondent categories	
Table 6-15: Analysis of expenses and respondent categories. Table 6-16: Displaying in general and respondent categories.	
Table 6-16: Disclosure in general and respondent categories Table 6-17: Discussion during the second decomposition of the second deco	
Table 6-17: Present value sensitivity disclosure and respondent categories	
Table 6-18: Transition: follow IAS 8 and respondent categories Table 6-18: Transition: follow IAS 8 and respondent categories	128
Table 6-19: Scope of the standard by type of respondent.	160
Table 6-20: The measurement of biological assets and agricultural produce by type of respondent .	
Table 6-21: Reliability of fair value measurement by type of respondent	
Table 6-22: Fair value change in net profit or loss by type of respondent	
Table 6-23: Definition of fair value by type of respondent	
Table 6-24: Agricultural land by type of respondent	
Table 6-25: Government grants by type of respondent	
Table 6-26: Components of biological assets by type of respondent	
Table 6-27: Components of change in fair value by type of respondent	
Table 6-28: Guidance on components of change in fair value by type of respondent	
Table 6-29: Analysis of expenses by type of respondent	
Table 6-30: Disclosures in general by type of respondent	
Table 6-31: Present value sensitivity disclosure by type of respondent	
Table 6-32: Transition: follow IAS 8 by type of respondent	
Table 7-1: General/ Thailand objectives, questions and chapter sections	
Table 7-2: Testing hypotheses where prior expectations have been stated	
Table 7-3: A list of interviewees, general background and date of interviews	
Table 7-4: Perception of factors influencing adopting IASs	
Table 7-5: Perceptions of IASs	
Table 7-6: Perceived benefits of IASs	209

Table 7-7: Issues associated with the standard setting process	213
Table 7-8: Perceived problems of TASs adapted from IASs	218
Table 8-1: Research objectives, research questions and chapter sections	234
Table 8-2: Testing hypotheses where prior expectations have been stated	234
Table 8-3: Research questions with no prior expectations	235
Table 8-4: Problems and suggested solutions by interviewees	247
Table 8-5: Interviewees' perceptions on adopting IAS 41 in Thailand	248
Table 9-1: General objectives and chapter sections	
Table 9-2: Testing hypotheses where prior expectations have been stated	256
Table 9-3: Research questions with no prior expectations	
Table 9-4A: International factors driving Thailand towards adopting IASs (1)	258
Table 9-4B: International factors driving Thailand towards adopting IASs (2)	258
Table 9-4C: Thai local factors influencing the development of TASs based mainly on IASs	258
Table 9-5A: Relevance of TASs adapted from IASs (1)	263
Table 9-5B: Relevance of TASs adapted from IASs (2)	263
Table 9-5C: Reasons for satisfaction/dissatisfaction with TASs	
Table 9-5D: Reasons for agreement/ disagreement with the adoption of all IASs	264
Table 9-6A: Problems of financial reports prepared in accordance with TASs	
Table 9-6B: Problems of TASs adapted from IASs	269
Table 9-6C: Perceived accounting regulation and enforcement	270
Table 9-7A: Questions to financial analysts about current accounting practice	274
Table 9-7B: Questions to agricultural companies on current accounting practice	276
Table 9-7C: Current accounting disclosure items	277
Table 9-7D: Questions to external auditors about current accounting practice	278
Table 9-7E: Difficulties in auditing financial reports of agricultural companies according to ext	ternal
auditors	278
Table 9-7F: Relevance pf IAS 41 to Thailand	282
Table 9-8: Level of importance having accounting disclosure items based on IASC E65 and IA	AS 41
	287
Table 10-1: Testing hypotheses where prior expectations have been stated: summary of research	h
questions, key results and where covered in this chapter	
Table 10-2: Research questions with no prior expectations	303
Table 10-3: Summary of issues relating to IASs and developing countries	324
Table 10-4: Summary of theories and research findings	

LIST OF FIGURES

Figure 1-1: Research objectives and research questions	9
Figure 2-1: Theoretical Framework on Accounting Standard Setting	12
Figure 2-2: Political nature of standard setting and interrelationship of factors influencing in the	
standard setting process	14
Figure 3-1: Distribution of the agricultural sector by type of business	62
Figure 3-2: Market capitalisation by sector as of May 2003	66
Figure 3-3: The Path to becoming an ICAAT membership and a CPA in Thailand	77
Figure 6-1: Country classification according to professional accountancy and national standard set	ting
bodies' responses on the measurement method issue	178
Figure 7-1: The consequences of the 1997 financial crisis and the adoption of IASs (with some	
modifications) in Thailand	201

APPENDICES

Appendix 3A: Comparing IASs and TASs	91
Appendix 4A: Comments on the Draft Statements of Principles	106
Appendix 5A: A list of questions in the 4 sets of questionnaires	144
Appendix 6A: χ^2 test	181
Appendix 6B: Issues on IASC E65, Agriculture	183
Appendix 6C: Respondents to IASC E65	185
Appendix 6D: Comparative table of IASC E65 and IAS 41	
Appendix 6E/1: Respondents grouped by answer to question 2	
Appendix 6E/2: A list of respondents by country or organisation and the number of letters	
Appendix 6F: Ranking GDP composition from agriculture sector	192
Appendix 9A: Distribution of answers to questions in the questionnaire	291
Appendix 9B: (1) Two-Sample t test and (2) Mann-Whitney test	
Appendix 9C: Characteristic of respondents	
Appendix 9D: Participation in the standard-setting process	300

ACKNOWLEDGEMENTS

There have been a large number of individuals without whom this Ph.D. research would have never finished successfully. At first, I acknowledge my sincere gratitude and special thanks to my supervisor, Professor Pauline Weetman, for allowing me the opportunity to work with her. She provided invaluable guidance, helpful comments, fruitful ideas, continuous encouragement, support and patience throughout the period of my study. I would also like to thank leading academics for their comments, discussions and criticism I had the pleasure to receive. Eminent among them were Professor Christine Cooper, Professor David Alexander, Professor Rob Gray, and Dr. Penny Ciancanelli.

I am greatly indebted to Associate Professor Jantana Sakhakorn for her encouragement and support to pursue my Ph.D. abroad. I would like to thank Associate Professor Saowanee Sitchawat for allowing me to undertake the pilot-test of the questionnaire in her taught class. I owe a debt of gratitude to all interviewees of my research, and to people who made this difficult endeavour easier for me. I would like to thank Ms. Woranart Thummapurit, a secretary in Department of Accountancy, Thammasat University for her assistance in the follow-up stage of the questionnaire survey when I was not in Thailand. I could not have completed this study without their assistance.

My greatest appreciation to my employer, Faculty of Commerce and Accountancy, Thammasat University, for giving me the opportunity to pursue this degree and for the financial assistance.

I would like to thank you my two Thai friends, namely Suntharee Lhaopadchan and Sarunya Limkeatcherdchoo for their generosity and allowed me to stay in their place and also gave me emotional support during the final working stage of the thesis.

Finally, I would like to express my absolute appreciation to my parents and my mother-in-law for their understanding and emotional support. Especially to my husband Somprasong Kosonboon, thank you for his support and love. I am very grateful for his willingness to comment on my work, for his helpful guidance and for pushing me forward.

ABSTRACT

This thesis reports a study of the relevance of international accounting standards for developing countries by investigating the introduction of IAS 41 (Agriculture) in Thailand. Thailand has a deep involvement in the international standard setting process, particularly in working on E65. Agriculture is a significant part of the Thai economy.

Theories of standard setting are examined in this thesis; namely the political nature of standard setting, the theory of economic and financial consequences, agency theory and institutional legitimacy theory. Theoretical considerations and particular institutional characteristics of Thailand are applied to formulate hypotheses for testing and to indicate exploratory issues having no prior expectation.

The contribution to knowledge is: (1) to contribute to the literature on international accounting harmonisation by examining the processes that make IASs relevant to developing countries, using the case of IAS 41 in Thailand; (2) to contribute to a more comprehensive understanding of factors influencing the extent of adopting IASs in a developing country; and (3) to contribute to the exploration of the relative applicability of standard setting theories in relation to international accounting standards and a developing country.

This study uses three research methods to allow triangulation of results: (1) it examines lobbying of the IASC to investigate the involvement of developing countries in setting IASs and it applies survey research obtained from (2) interviews and (3) questionnaires sent to those involved in setting Thai accounting standards and in using financial reports.

Key findings are: The political nature of standard setting and the nature of economic and financial consequences provide the dominant theoretical framework to explain the reported results. Developing countries are less effective in lobbying than are developed countries and self-interest is a strong factor. The thesis reports the tensions and dilemmas facing a national standard setter wishing to harmonise with international standard setting, whilst also having regard local needs.

ABBREVIATIONS

AASB	Australian Accounting Standards Board
AARF	Australian Accounting Research Foundation
AFA	ASEAN Federation of Accountants
AFET	Agricultural Futures Exchange of Thailand
ASEAN	Association of South East Asia Nations
BA	Biological Asset
BOT	Bank of Thailand
BSAP	Board of Supervision of Auditing Practices
DBD	Department of Business Development
DSOP	Draft Statement of Principles
EEC	European Economic Community
EU	European Union
FASB	Financial Accounting Standards Board
G100	Group of 100
GAAP	Generally Accepted Accounting Principles
GDP	Gross Domestic Product
IAS	International Accounting Standard
IASB	International Accounting Standards Board
IASC	International Accounting Standards Committee
ICAAT	Institute of Certified Accountants and Auditors of Thailand
ICANZ	Institute of Chartered Accountants in New Zealand
IFAC	International Federation of Accountants
IFRS	International Financial Reporting Standard
IMF	International Monetary Fund
IOSCO	International Organization of Securities Commissions
LOT	Letter of Intent
MOC	Ministry of Commerce
MOF	Ministry of Finance
OAE	Office of Agricultural Economic
OECD	Organisation for Economic Co-operations and Development
SEC/T	Securities and Exchange Commission/ of Thailand
SET	Securities Exchange of Thailand
TAS	Thai Accounting Standard

۱.

CHAPTER 1

1. Introduction, objectives and organisation of the thesis

1.1 Introduction

The forces of globalisation in trade and commerce, stock market trading and investment make much of the work of setting international accounting standards eminently important. The international accounting standards have been adopted by a considerable increasing number of professional accounting bodies in developing countries (Chamisa, 2000). Further, the question of the relevance of international accounting standards to developing countries has aroused considerable interest, notably among academic accountants (Samuels and Oliga, 1982; Hove, 1986, Perera, 1989; Larson, 1993). However, there are aspects of the harmonisation drive and process which raise concerns, especially with regard to developing countries and others outside the small core group of founder countries which have effectively controlled the agenda of setting international accounting standards until 2000. International accounting standards have been very closely dominated by a small number of what can be termed 'core countries', in almost every respect - numbers, voting power, senior officers, and, arguably, culturally and politically (Kapaya, 1995; Nobes, 1991). These studies display some concerns about the relevance of international accounting standards to developing countries. However, relatively little attention has been directed at ascertaining how international accounting standards have been made relevant to developing countries by examining the due process of international accounting standard-setting.

In this area of research, there is increasing attention paid to the political aspects and processes involved in setting international accounting standards (Rees, 2002). Lobbying of the standard setter has been studied (for example, Kenny and Larson, 1993; 1995, MacArthur, 1996; Larson and Brown, 2001; Brown and Tarca, 2001). Prior lobbying studies led to general conclusions about the motivation for lobbying standard setter and the constituent participation but they did not make a strong linkage relating to the relevance of IASs to developing countries. Theories of accounting standard setting have been employed. These theories are the political

nature of accounting standard setting, economic consequences and financial consequences, institutional legitimacy theory and agency theory. Other issues are raised in the international literature (for example, Anglo-American accounting influence, harmonisation of accounting standards), cultural studies and others concentrating on accounting education, the accounting profession, economic development to achieve an understanding of a national accounting environment.

The former international accounting standard-setter, the International Accounting Standards Committee (IASC) aimed to develop a set of universally accepted accounting standards for both domestic and cross-border financial reporting in order to satisfy demands for greater efficiency in global capital markets (IASC, 1994). The IASC was challenged continually to assess the relevance of its objectives, structure and process in the context of the international arena (Wallace, 1990b). During the period of this doctoral study, the process of setting international accounting standards was restructured in an attempt to enhance its legitimacy, and the International Accounting Standards Board (IASB) came into existence. As a result of this restructuring, the IASC constitution was revised and a Board of Trustees was appointed. The process of setting international accounting standards has continued with broadly the same consultation exercise. This research relates to the final standard issued by the former IASC. It investigates in particular the process used in setting that standard. To the extent that the IASB has continued the processes used by the IASC, the findings of this research have direct relevance. More generally, the findings offer insight into any process of international setting of standards.

This chapter is organised as follows. Section 1.2 provides an important terminology for understanding this study. The motivation for this study is described in 1.3. Section 1.4 outlines the general objectives of the study. Specific objectives are presented in 1.5. Research questions are reported in 1.6. Section 1.7 contains a summary of the research methods used. The contributions of this research study are outlined in 1.8. Finally, the organisation of the thesis is presented in 1.9.

1.2 Terminology

1.2.1 IASC/ IASB

In the thesis the use of 'IASC' is applied in the specific discussion of the case investigated. Where more general statements are made about future direction of standard setting, 'IASB' is used.

1.2.2 IAS/IFRS

The IASB replaced the IASC in 2001. Since then, the IASB has amended some IASs, proposed replacement of some IASs with new International Financial Reporting Standards (IFRSs), and certain new IFRS on topics for which there is no previous IAS. In this thesis, the use of 'IAS' is applied to standards existing with that title in the period of the study. Where more general statements are made about the future, 'IFRS' is used, following the convention of IAS 1 (revised 2003, see chapter 4).

1.3 Motivation

This section explains motivation in choosing Thailand and in using method of investigation. The adoption or adaptation of IASs is believed to be a less costly route and consumes less time for developing countries than preparing their own standards (Nobes and Parker, 2000). Amenkhienan (1986) indicated that the adoption of IASs is one of strategies for the standard setting process in developing countries. Belkaoui (1994) suggested that the best strategy available for developing countries is either joining the IASC or the other international standards setting bodies, and adopting their complete set of pronouncements. Adopting IASs has been suggested to provide an appropriate accounting system to facilitate the growth of capital markets and promote economic development (Belkaoui, 1988). However, Hove (1989), Perera (1989a), Briston (1990), and Larson (1993) argued that the strict adoption of IASs might be harmful to developing countries because the IASC mainly focused on developed countries' environments, cultures and needs when it promulgated standards, which differed from those of developing countries (Larson, 1993). Thailand was chosen as a case study because it uses IASs as a basis for setting Thai accounting standards and adapting them to the local accounting environment (ICAAT, 2002). In addition, Thailand has been deeply involved in the international

standard setting process, in particular, work on IASC E65. There were two Thai representatives on the IAC E65 steering committees. Moreover, agriculture is a significant part of the Thai economy, so using IAS 41 as a case study will provide useful information when examining the process of making this IAS relevant to developing countries. IAS 41 introduces fair value for measuring agricultural assets. However, the problem in a developing or immature market is that the market price level is not readily ascertainable (Praditsmanont, 2002). These issues will be explored further in this thesis. It is also interesting to investigate why Thailand did not adopt IASs wholesale as some other developing countries did. Thai accounting standards are a mixture of US GAAP (Generally Accepted Accounting Principles) and IASs. The national study is motivated in order to increase understanding of the relevance of IASs to a developing country. Using IAS 41 as a case study, this will provide further insight into IAS 41's relevance to Thailand. This study framework can also be used to examine the relevance of IASs to other developing countries.

Saudagaran and Meek (1997) suggested that most descriptive investigative work had focused on developed nations, and additional research addressing developing countries was needed. Whether the greater portion of existing studies is purely descriptive or not, it has served to increase the breadth of international accounting research and provide data upon which generalisable theory can be based (Carlson, 1997b). Watty and Carlson (1998) pointed to the paucity of studies critically exploring the process of adopting IASs in developing countries and called for further country-specific research in this area. The need for research at a national-specific level was also highlighted by Dahawy *et al.* (2002). There is not only a need to study the perception of people in the particular country, but also a need to understand the role and participation of developing countries during the due process of setting accounting standard which these standards will be developed as their own standards.

This study examines lobbying of the IASC in an attempt to investigate the involvement of developing countries in setting IASs. This includes examining the extent to which comments from developing countries have been considered in the final standard. These provide an overall picture of whether the needs of developing countries were matched with the final standard by the IASC.

1.4 General objectives

The objective of this research study is to make a contribution to knowledge in three main areas as follows.

1.4.1 Contribution to the debate on adopting IASs in a developing country and in a particular industry (General Objective 1)

To contribute to the literature on international accounting, this study examines the processes that make IASs relevant to developing countries, using the case of IAS 41 in Thailand.

1.4.2 Contribution to a more comprehensive understanding of factors influencing the extent of adopting IASs in a developing country (General Objective 2)

To contribute to a more comprehensive understanding of factors influencing the extent of adopting IASs in a developing country, Thailand was used as a case study for the exploration.

1.4.3 Contribution to the exploration of the relative applicability of standardsetting theories in relation to IASs and a developing country (General Objective 3)

Theories of standard setting have been used in prior studies. Most of them used one or two theories in explaining the process of setting accounting standards, this study's third objective is to contribute to the exploration of the relative applicability of these theories in relation to setting the accounting standard in Thailand.

1.5 Specific objectives

The specific research objectives aim to help achieve the aforementioned general objectives. The specific objectives are categorised into two levels: Thailand objectives and agricultural objectives. These objectives aim to assess the relevance of IASs to developing countries, factors influencing the extent of incorporating IASs in Thai accounting standards, and the relative applicability of standard setting theories.

1.5.1 Thailand objectives

The Thailand objectives of this study are as follows:

 TO_1 : To evaluate the relevance of IASs to Thailand.

TO₂: To investigate factors influencing the extent of incorporating IASs in Thai accounting standards.

 TO_3 : To explore the perceptions of participants in setting accounting standards regarding to the adoption of IASs in Thai accounting standards in order to provide further insights into the relevance of IASs to developing countries.

1.5.2 Agricultural objectives

Agricultural objectives of this study are as follows:

 AO_1 : To evaluate the relevance of IAS 41 and its applicability in the context of Thailand.

 AO_2 : To investigate influential factors to be considered in adopting IAS 41 in Thailand.

 AO_3 : To explore the perceptions of participants towards the accounting standard for agriculture in matters of accounting measurement and disclosure in order to provide further insights into the relevance of IAS 41 to Thailand.

1.6 Research Questions

The three general research objectives, reported in 1.4, are employed here to form three general research questions. The research questions can be separated into two main groups: those which lead to hypotheses for testing and those which are descriptive or exploratory questions (no prior expectation). A full presentation of the hypotheses is to be found in chapter 5, section 5.2.

1.6.1 Research questions for hypothesis testing

The research questions of this study are as follows:

 GQ_{1a} : How relevant are IASs to developing countries, in particular the case of accounting for agriculture and the situation in Thailand?

 GQ_{1b} : What is the extent of developing countries' influence on the international accounting standard setting process?

GQ₂: What factors influence the extent of adopting IASs in developing countries?

GQ₃: What are the standard setting theories that may be applicable to a developing country in forming expectations about setting an accounting standard incorporating IASs?

TQ1: How relevant are IASs to Thailand?

TQ₂: What factors influence the extent of adopting IAS in Thailand?

TQ₃: What factors move Thailand towards adopting IASs?

TQ₄: What factors influence the extent of compliance with adopted accounting standards?

1.6.2 Research questions for exploratory testing

 AQ_1 : How relevant is IAS 41 to Thailand?

AQ₂: What is the attitude to changing current accounting practice in agriculture in Thailand?

AQ3: What factors influence the extent of adopting IAS 41 in Thailand?

1.7 Summary of research methods

This study uses three research methods. These are: the primary sources of comment letters on IASC E65 available on the IASB's website and survey research obtained from interviews and questionnaires sent to people involved in setting Thai accounting standards and in using the financial reports. The combination of these different methods forms a triangulation, which helps the researcher to crosscheck conclusions from data gathered by different methods, and can overcome potential bias (Hussey and Hussey, 1997: 74) and lead to greater validity (Silverman, 2000) and reliability than a single methodological approach (Denzin, 1970). Triangulation, the antecedent to a mixed-methods approach was conceptualised by Denzin (1970) to encompass diverse methods and forms of data, as well as multiple investigators and the use of multiple theories. It allows full interpretation and explanation. Theories are discussed in chapter 10 after empirical results are brought together.

1.8 Contribution to knowledge

This study contributes to knowledge in the following aspects:

First, the paucity of studies critically exploring the process of adoption of IASs in developing countries has been noted by Watty and Carlson (1998) who called for

further country-specific research in this area. This study seeks to fill the gap in the literature, particularly relating to the relevance of IASs in developing countries by examining the international standard setting process that make IASs relevant to them.

Secondly, many cultural, political, and other environmental factors have been suggested as influential in the adoption of IASs in developing countries. This national study contributes to a better understanding of factors influencing adopting IASs in developing countries. In-depth studies of national accounting incorporating institutional factors are also helpful as building blocks for international comparative analysis and international classification (Gray and Roberts, 1991).

Finally, the study provides an understanding of the relative applicability of standard setting theories in explaining the process of setting international accounting standards and Thai accounting standards. Analysis of the institutional characteristics in relation to accounting provides fruitful insights on the explanatory power of theories.

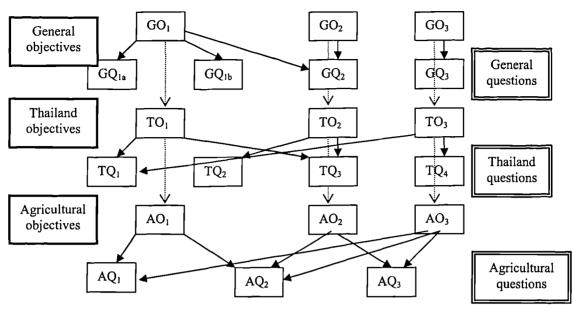
1.9 Organisation of the thesis

The thesis, including this introductory chapter, is organised in 11 chapters which follow the research objectives of this study, as viewed in Table 1-1. The general objectives generate research objectives at Thailand and agricultural levels in order to help achieve each general objective. The diagram in Figure 1-1 illustrates the overall development of research objectives and research questions.

Research Objectives	Research Questions	Chapters
GO1	GQ_{1a}, GQ_{1b}, GQ_2	6, 7, 8, 10, 11
GO ₂	GQ ₂	10, 11
GO3	GQ ₃	10, 11
TO ₁	TQ_1, TQ_3	7, 8, 9, 10, 11
TO ₂	TQ_2, TQ_3	7, 8, 9, 10, 11
TO ₃	TQ_1, TQ_4	7, 8, 9, 10, 11
AO ₁	AQ ₁ , AQ ₂	8, 9, 10, 11
AO ₂	AQ ₂ , AQ ₃	8, 9, 10, 11
AO ₃	$AQ_1 AQ_2 AQ_3$	8, 9, 10, 11

Table 1-1: Research objectives and research questions	Table	1-1:	Research	objectives	and	research	auestions
---	-------	------	----------	------------	-----	----------	-----------

Figure 1-1: Research objectives and research questions



Specifically, the contents of 11 chapters of this thesis are outlined below.

Chapter 1 provides an introductory outline of the thesis. It introduces the general objectives of this study and transforms them into Thailand and agricultural objectives and research questions. The motivation for this thesis is also presented. A summary of the research methods applied is provided. The study's contributions are discussed briefly. Finally, the organisation of the thesis is reported.

Chapter 2 discusses a theoretical framework and explains issues relating to setting accounting standards. It presents ideas for exploring international accounting standards in terms of the irrelevance and the problems, particularly for developing countries. This includes the adoption of IASs in developing countries. A theoretical framework is further discussed in relation to their applicability to developing countries.

Chapter 3 introduces Thailand and describes its main institutional characteristics. An analysis of these factors aligns this chapter with the theoretical framework.

Chapter 4 discusses the relevant aspects of the IASC/IASB and IASs/IFRSs. This chapter provides a background to discuss the relevance of IASs in a developing country.

Chapter 5 presents, explains and critically evaluates the research methods employed in this study. This chapter develops a set of research hypotheses to test the research questions and reviews the literature relating to methodology in the area of international accounting research. This includes a discussion of the methods for data collection employed in this study. It provides a detailed description of how data are gathered under each of the chosen methods and the tools for data analysis. The ethical implications of the research are also discussed.

Chapter 6 presents the results of analysing the standard setting process of IAS 41 and comment letters on IASC E65, Agriculture.

Chapter 7 presents the perceptions of all respondents regarding the adoption of IASs in setting national accounting standards, practical issues in implementing TASs adopted from IASs, and the relevance of IASs in Thailand in general.

Chapter 8 presents the results of the interviews, generating ideas from findings regarding particular issues related to IAS 41 and analysing them in terms of research questions. Respondents' opinions on the possibility of adopting IAS 41 in the case of Thailand are explored. The chapter provides some insights into how developing countries, such as Thailand, played roles in setting IAS 41.

Chapter 9 presents the results of the questionnaire survey. This chapter reports the perceptions of respondents on general issues of financial reports prepared in compliance with current TASs based mainly on IASs, and on particular issues concerning the adoption of IAS 41 to assist evaluation of the relevance for Thailand of International Accounting Standards, particularly IAS 41.

Chapter 10 draws upon the combined results of the three different research methods based on the research objectives and questions, and discusses the explanatory power of the theories.

Chapter 11 summaries the main research findings, and reports the main implications, contributions and limitations of this study. Finally, suggestions for further research are proposed and discussed.

CHAPTER 2

2. Literature review

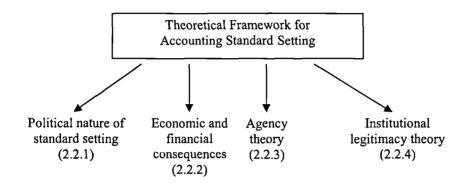
2.1 Introduction

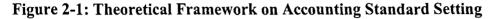
The purpose of this chapter is to respond to the general objectives of this study (1.4). It reviews a theoretical framework for accounting standard setting and examines issues relating to setting accounting standards. This chapter explores international accounting standards in terms of relevance and problems for developing countries. The involvement of developing countries in the process of setting international accounting standards and their adoption of IASs are investigated. In order to gain greater insight into issues related to the adoption of IASs, this chapter reviews prior research in international accounting in respect of international accounting differences, and desired harmonisation of accounting standards. This chapter also reviews theoretical and empirical studies that will assist the location of Thailand in terms of setting accounting standards or incorporating international accounting standards. The literature review supports justification of the research questions, research methodology design, and also interpretation of empirical findings.

This chapter is organised as follows. The following section (2.2) discusses a theoretical framework for accounting standard setting. Prior research in international accounting is discussed in 2.3 to provide some insight into the progress of research in this area. Issues related to international accounting standards are discussed in 2.4 in respect of the adoption of IASs as well as the benefits and limitations from adopting them. The development of accounting in developing countries is discussed in 2.5 in order to gain a better understanding of their accounting background and provide some insight into the applicability of theories to these contexts. The adoption of IASs in developing countries and issues on fair value accounting are presented in 2.6 and 2.7, respectively. Based on the above sections the implications of prior literature for a study of a developing country's adoption of IASs are critically evaluated in 2.8. Finally, conclusions are drawn and summarised in 2.9.

2.2 Theoretical Framework for Accounting Standard Setting

The purpose of this section is to discuss a theoretical framework for accounting standard setting in terms of four areas, namely the political nature of accounting standard setting, economic consequences and financial consequences, agency theory, and institutional legitimacy theory. The theoretical framework is presented diagrammatically in Figure 2-1.





The theoretical framework is discussed below.

2.2.1 Political nature of standard setting

The political nature of standard setting has long been acknowledged (Zeff, 1972; Horngren, 1972; Solomons, 1978; Taylor and Turley, 1986; Fogarty, 1992, 1998, Rahman, 1998, Fogarty *et al.*, 1994; McLeay *et al.*, 2000; Stoddart, 2000; Brown and Tarca, 2001). The setting of standards is a social decision (Horngren, 1972) and cannot remain politically neutral (Solomons, 1978; Rivera, 1989). Accounting standards reflect a social decision whereby regulatory bodies attempt to manage conflict between competing constituencies by selecting the most socially acceptable solution (Horngren, 1972; Zeff, 1978). Standards place restrictions on behaviour, therefore, they must be accepted by the affected parties (Horngren, 1973). These parties expend resources to influence the setting of accounting standards (Watts and Zimmerman, 1986). The setting of accounting standards is a political process and the standard setter may be viewed as a political body (Solomons, 1978; Sutton, 1984). A party, whether manager, investor, or auditor, who is affected by the accounting standards, will seek to persuade the standard setter to write the rules to his advantage (Mathews and Perera, 1996:117). Sutton explained that the actions which 'interested

parties' take to influence the rule-making body are collectively described as lobbying. A series of empirical studies have focused on written submissions to a standard setting body, and have characterised this kind of lobbying behaviour as 'political' (Walker and Robinson, 1994). To survive, the standard setting bodies have been forced to take account of and adapt to their highly politicised and generally changing social and economic environments (Gorelik, 1994). The role of the government in the domain of setting accounting standard has also been discussed (Brown and Tarca, 2001). Table 2-1 presents evidences of the political nature of standard setting from prior studies.

_	-
Evidence of the political nature of standard setting	Prior studies
Lobbying in the open due process	Taylor and Turley (1986); Saemann
	(1999); McLeay <i>et al</i> . (2000).
The standard setting process in most western countries exposed conflict between private-sector bodies, professional accounting organisations, and government bodies, each attempting to dominate the process to gain favour outcomes	Walker and Robinson (1994); Stoddart, (2000).
The standard setters were affected by political forces and to balance the needs of interested parties in a process.	Brown and Tarca (2001)
Political process in international accounting standard setting in order to pass a standard	Guenther and Hussein (1995)
The IASC was dominated by UK and US interests	Hove (1990); Kenny and Larson (1993)
Investor-oriented approach has dominated international standard setting to pass a standard of the IASC.	Alexander and Archer (2000)
Influence on IASC came from the source of funding	Kenny and Larson (1993)

Table 2-1: Evidence of the political nature of standard setting

In the international context, Guenther and Hussein (1995) described the political process involved in international accounting standard setting in the case of LIFO. The IASC was unable to achieve passage without embracing sufficient alternatives to obtain eleven favourable votes. In addition, there was criticism of the IASC as being dominated by UK and US interests (Hove, 1990). From an analysis of representatives from IASC Board member countries, Kenny and Larson (1993) provided some evidence of UK/US influence on the final standard. In response to objections from the US and UK, the IASC modified the ED so as to be acceptable to US and UK respondents (Kenny and Larson, 1995: 548). Alexander and Archer (2000) referred to the politics of the IASC as an Anglo-Saxon or Anglo-American Approach but they also questioned it.

The political nature of the standard setting process can be presented under two main headings (see Figure 2-2). These are influences on the standard setting process (2.2.1.1) and the role of government (2.2.1.2). These are discussed in the following sections.

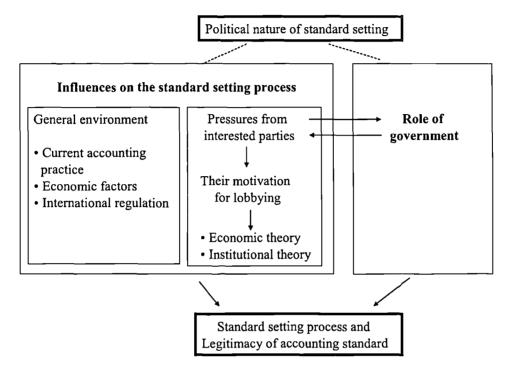


Figure 2-2: Political nature of standard setting and interrelationship of factors influencing in the standard setting process

2.2.1.1 Influences on the standard setting process

Taylor and Turley (1986) identified possible factors that may influence the standard setting process. These factors can be categorised into two groups, namely general environmental influences and pressure from interested parties (see Figure 2-2).

2.2.1.1.1 General environmental influences

The general environmental influences come from current accounting practice, economic factors and international regulation or international influences (Nobes, 1992) such as the IASC. Existing practice provides an input to, and influence on the standard setting process (Larson and Brown, 2001; Taylor and Turley, 1986). For example, Nobes (2003:101) pointed out that the IASC begins projects with studies of existing rules.

Economic factors may also be relevant to the assessment of accounting choice for an accounting standard (Kelly, 1982; Francis, 1987; Ndubizu *et al.*, 1993). The possible economic effects from an accounting standard are likely to influence the attitudes and the lobbying behaviour of interested parties (Kelly, 1982; Deakin, 1989). The issue of economic factors is discussed further in section 2.2.2 in terms of economic consequences and financial consequences. The diversity of accounting systems internationally provides a source of information on alternative practices and regulations and experiences with their use and application. The existence of international standards provides another consideration in developing accounting standards (Taylor and Turley, 1986). In particular, this will contribute to the worldwide harmonisation attempts of the IASC (Nobes, 1992; Collett *et al.*, 2001).

2.2.1.1.2 Pressure from interested parties

The particular interest groups are (1) auditors (McLeay *et al.*, 2000); (2) company management as producers of information (Larson, 1997; McLeay *et al.*, 2000; Hill *et al.*, 2002); (3) users of accounts (Nobes, 1992; Taylor and Turley, 1986; Tandy and Wilburn, 1992; Weetman *et al.*, 1996); (4) government (Walker and Robinson, 1994a, 1994b); and (5) academics (Tandy and Wilburn, 1996; McLeay *et al.*, 2000). The influence of special interest groups in accounting standard setting has been evident for many years (Brown and Tarca, 2001).

(2.1) Auditors

Auditors have an important role in the implementation and enforcement of accounting standards (Taylor and Turley, 1986). The nature of auditors' relationships with company management is important in assessing their influence on accounting standards. To some extent, auditors have an advisory role. This means they are able to influence management views on an accounting policy but, equally, this position can put auditors under pressure to see things from a management point of view (Taylor and Turley, 1986). Watts and Zimmerman (1986) indicated that audit firms have incentives to lobby for standards that increase audit firms' value; an increase in value will be expected if audit fees rise due to increased audit services. They also suggested that an agency relationship encourages auditors to align with their clients. Puro (1984) argued that the extent of preference alignment between preparer and

auditor lobby groups may also differ according to the nature of the accounting issue. Preparers and auditors are more likely to adopt similar lobby positions in relation to proposals designed to standardise accounting treatments whereas they tend to adopt competing positions in relation to issues of disclosure (Puro, 1984).

(2.2) Management

In general, it may be expected that management will have a natural reluctance to support increased disclosure and more rigid regulation of accounting practice (Taylor and Turley, 1986). Management is likely to seek to influence standard setters in their choice of accounting standards (Ang *et al.*, 2000; Hill *et al.*, 2002), and will constitute a very important potential influence because of its control over the production of accounts. The possibility of non-compliance gives management a very significant and powerful role in standard setting as observed by Ang *et al.* (2000) in Australia. Prior studies (e.g. Solomons, 1983) illustrate the situations in various countries where industry groups have successfully lobbied accounting standard setters. The lobbying behaviour of management has been subject to a significant amount of research.

(2.3) Users

Prior research (Saemann, 1999) suggested that users of financial statements favoured uniformity and full disclosure in accounting standards or as much disclosure as possible (Mian and Smith, 1990). This is because users cannot readily obtain additional information when needed. Users have an incentive to support mandated disclosures, even if they do not have an immediate demand for the information (Saemann, 1999). Users of accounting statements seldom responded to exposure drafts (Sutton, 1984; Tutticci *et al.*, 1994; Weetman *et al.*, 1996; Van Lent, 1997). Low user involvement could be explained by a perceived absence of economic consequences for this group (Rahman, 1994). Gavens *et al.* (1989) argued that constituents' perceptions of their ability to influence standard setters will impact on their decision to make submissions on proposed standards. For example, Weetman *et al.* (1996) found the reason for non-response in written submissions from users was their lack of expectation of being influential in the lobbying process since the preparers of accounts hold the key to consensus. Sutton (1984) found wealthy

investors more likely to lobby than rational consumers of financial statements, while Weetman *et al.* (1996) reported they welcomed more disclosure in order to allow them to ask more specific questions for clarification. Comparatively, Tandy and Wilburn (1992) and McLeay *et al.* (2000) suggested that preparers were more active lobbyists than users.

(2.4) Government

The government is clearly in a position to influence the choice of standard accounting practice in informal ways, but it can also do so by more explicit formal action. The role of government is discussed in more detail in section 2.2.1.3.

(2.5) Academics

The final group likely to influence accounting standard setting are those involved in the academic accounting community. The academic community can also have a role in the supply of theories or of empirical research as inputs to the choice of standard practice (Taylor and Turley, 1986). In addition, this community is economically independent and should have the theoretical understanding necessary to evaluate issues (Tandy and Wilburn, 1996). Tandy and Wilburn (1996) observed that in the US few academicians submitted comment letters to the standard setting body. Their finding indicated that the participation of the academic community in due process procedures was deterred by the low probability of success, lack of time or resources, inadequate rewards for this activity at their universities, and the narrow scope of some issues. The low levels of lobbying observed for US accounting academics have been partly attributed to the lack of a significant wealth effect for them. McLeay *et al.* (2000) reported that in Germany the academic community appeared to have exerted relatively little influence over the decisions of the standard setter while the industry group exerted the greatest level of relative power.

2.2.1.2 Lobbying in the standard setting process and motivation for lobbying

The political process provides a channel for constituent participation (Rahman, 1992). Tandy and Wilburn (1992) stated that participation in the standard-setting process is necessary to ensure the legitimacy of the standards (Johnson and Solomons, 1984). Zeff (1978) observed an increasing influence of interested parties

in the standard setting process. Interested parties have the opportunity to lobby through formal channels, by contributing a proposed standard for approval, submitting comments on published exposure drafts or attending public hearings held by the standard setters (Tutticci et al., 1994). Lobbying has been seen as an action justified by political and social factors but with different consequences for different lobbying groups (Weetman et al., 1996, Weetman, 2001). Prior literature (e.g. Francis, 1987; Deakin, 1989 etc.) has viewed lobbying accounting standard setters as a subset of accounting choice research. Accounting choice research is concerned with identifying economic incentives associated with management's choice of accounting methods (Ball and Foster, 1982). Accounting choice research on lobbying behaviour has examined whether lobbying significantly influences standard-setters' activities, and whether lobbyists get what they want in the process. Given the existence of due process, constituents (e.g. shareholders, preparers, managers, auditors) who are economically disadvantaged by the introduction of a proposed standard have been found to utilise due process in an attempt to influence the regulators (Tutticci et al., 1994).

A large body of literature has examined the lobbying of standard-setting organisations in developed countries (see, for example, Ang *et al.* (2000); McLeay at al. (2000); Hill *et al.* (2002), etc.) and other studies have examined lobbying efforts directed towards the IASC (see, for example, Kenny and Larson (1993, 1995); Larson and Brown (2001), etc). Ang *et al.* (2000) suggested that country specific lobbying study conclusions were not always generalisable in different institutional contexts. Table 2-2 provides a comprehensive list of authors, however, comparatively little research has investigated lobbying efforts directed towards the IASC as the major international accounting standard setting organisation.

Larson (1997) and Vietze and Chatham (1998) examined lobbying of the IASC by US and Australian companies and reported various attempts by interest groups to influence the setting of IASs. For example, Brown and Tarca (2001) found Australian companies had submitted comments on IASs, but the relatively small number and size of these firms suggested they would have less influence on an international standard in the future, as more countries adopting IASs were taking part in the IASC and the US had become more heavily involved. In addition, the IASC's process would be less transparent, given the large number of countries with an interest in international standards and the various coalitions and interest groups that would emerge within the IASC.

Respondent lobbying on accounting standards has been extensively researched (Ryan *et al.*, 1999). It has been found generally that potential economic consequences and financial consequences motivate responses to Exposure Drafts. Responses can be explained in terms of economic consequences and financial consequences (see 2.2.2) and agency theory framework (see section 2.2.3). In addition, institutional legitimacy theory or legitimacy of accounting standards can complement other theories in explaining lobbying behaviour and motivation (see section 2.2.4).

National studies	International studies	
Ang et al. (2000); Brown and Tarca (2001);	Australia	Guenther & Hussein (1995);
Deegan et al. (1990); Tutticci et al. (1994);		Kenny & Larson (1993,
Walker and Robinson (1994); Klumpes (1994)		1995); Larson (1997);
McLeay et al. (2000)	Germany	Larson &Brown (2001);
Rahman et al. (1994)	New Zealand	MacArthur (1996, 1999)
van Lent (1997)	The Netherlands	
Grinyer and Russell (1992); MacArthur (1988a);	U.K.	
Weetman et al. (1996)		
Deakin (1989); Dechow et al. (1996); Francis	U.S.	
(1987); Hill et al. (2002); Kelly (1982, 1985);		
Lindahl (1987); McEnroe (1993); McKee et al.		
(1991); Ndubizu et al. (1993); O'Keefe and		
Soloman (1985); Puro (1984); Saemann (1995,		
1999); Schalow (1995); Tandy and Wilburn		
(1992, 1999); Watts and Zimmerman (1978)		
Sutton (1984)	U.K & U.S.	

Table 2-2: National and international lobbying studies

2.2.1.3 Role of the Government

There are differences in the accounting standard setting process among countries. Some countries, such as the UK, the US and Australia, have standard setting bodies that are independent from their governments. Although the standard setting process in many English-speaking countries has a strong private sector tradition, a degree of state intervention in regulatory initiatives remains a distinct possibility (Wyatt, 1991). In other countries, the standard setting process is driven by the commercial laws (Munter, 2001). In countries where a capital market exists, the involvement of government in setting accounting standards results from a form of market failure (Brown and Tarca, 2001). Market force alone does not generate the quality or quantity of information required for the greatest benefit to society. Stigler's (1971) 'public interest' explanation for government's regulation of the market for information is that it does so in response to demands from community interest groups.

As regards developing countries, Perera (1985:63-66) indicated that heavy government involvement in economic activity is a common phenomenon in such developing countries. As a result, the government becomes an important or, in many cases, the most important user of accounting information, in addition to its role as the regulator of the economy (Perera, 1989a). Further, the accounting standards of developing countries may have to be fashioned to achieve political objectives. Since accounting influences economic behaviour, it should be able to assist in achieving the government's economic development policies.

2.2.2 Economic consequences and financial consequences in terms of costbenefit aspects and self-serving interests

The accounting standard setting process has been presented as a political process in which the various constituencies lobby for their positions (Zeff, 1978, 2002; Watts and Zimmerman, 1986). While the standard-setting agency should be neutral among competing groups in terms of providing information which is useful for helping to predict cash flows and to assess managerial performance, standard setting often entails benefiting one group at the expense of another (Wolk *et al.*, 2001). The economic consequences of proposed accounting policies have been defined as "*The impact of accounting reports on…business, government, unions, investors, and creditors.*" (Zeff, 1978).

More specifically, self-interest may motivate individuals and groups to participate in it. It focuses upon self-serving motivations for constituent participation (Watts and Zimmerman, 1986; Kenny and Larson, 1995). Cost-benefit analysis sets the framework for the decision making process. In deciding whether to support for any alternative, lobbyists weigh the costs and benefits involved and support when the benefits exceed the costs. This study will focus more narrowly on financial

consequences for individuals and companies. The term of 'financial consequences' is explained in two aspects, which are cost-benefit aspects and self-serving interests.

• Cost-Benefit Aspects

The types of costs and benefits are economic, political, social and ethical. Parties may be affected by both costs and benefits (Elliot and Jacobson, 1994). The benefits of accounting information are represented primarily by the utility of the information for the various user groups-centering on investors and creditors- in the decision-making process. The direct costs of information pertain to gathering, preparation, and dissemination of information. There are two indirect costs of information. Published information may create a competitive disadvantage. Another indirect cost pertains to the understandability of information. Another problem concerns information overload (the ability of individuals and the market to absorb and use information) (Wolk *et al.*, 2001).

In the US, the FASB is very sensitive to producer costs and whether or not there are sufficient benefits (to external users) to warrant the imposition of new, costly accounting standards (Wolk *et al.*, 2001). Smaller, nonpublicly listed firms (and their auditors) argue that accounting standards are formulated mainly for larger, publicly traded firms that can afford the costs of accounting regulation and for the benefit of financial analysts who trade in these firms. For smaller, non-public firms, the compliance costs are disproportionately higher and the benefits smaller since the firms' securities are not traded (Wolk *et al.*, 2001).

Overall, cost-benefit analysis involves an accounting framework in which benefits and costs associated with decisions are set out for purposes of information and discussion. While cost-benefit analysis does not directly determine decisions, it sets the framework for the decision making process. Therefore, it should be recognised that within a policy context, cost-benefit analysis provides information for decision makers and not as the decision itself. Direct and indirect costs of information, compliance cost and other costs exceeding the benefits may be used as reasons to support for or argue against the proposed standards.

• Self-serving interests

Several papers have applied a term of 'self-interest' to explain the lobbying motivation of different lobby groups. Puro (1984) suggested that audit firms may pursue their own interests when they lobby on accounting rules. Watts and Zimmerman (1986) pointed out that management lobbied on accounting standards based on its own self-interests. Dechow *et al.* (1996) reported that the management opposed the expensing of stock options because of their concerns with public scrutiny of their compensation. However, management may be reluctant to provide economic consequences arguments, since these may be viewed as self-serving interests (Holthausen and Leftwich, 1983). Watts and Zimmerman (1979) suggested that the lobbyists will say anything in the public interest or theoretically sound in order to support their position. O'Keefe and Soloman (1985) indicated that respondents may present positions that do not reflect their true beliefs if these are considered socially or politically unacceptable.

Some authors (e.g. Francis, 1987; Deakin, 1989; Kenny and Larson, 1993; Larson, 1997; Ang et al., 2000 etc.) focused upon the characteristics of lobbying corporations. Large corporations will lobby standard-setting organisations (Watts and Zimmerman, 1978) because: (1) lobbying is too costly for small entities to afford; (2) large organisations are likely to have an influence on standard-setting institutions; and (3) positively affecting the direction of accounting standards can reduce firms' political costs (Watts and Zimmerman, 1986; Francis, 1987; Kenny and Larson, 1993). Economic self-interest motivated lobbying behaviour (Hill et al., 2002). Brown and Tarca (2001) indicated that the politics of standard setting often led to excuses being preferred rather than self-interest being admitted openly. Other studies (e.g. Watts and Zimmerman, 1978; Francis, 1987) have used the concept of economic consequences in terms of economic disadvantage resulting from the introduction of a proposed standard to explain why some members of a constituent group lobby while others do not. To the extent that economic consequences and financial consequences of accounting practices vary by country and to the extent that they are considered in the standard-setting process this acts as an important obstacle to global harmonisation.

In the international context, several previous studies have examined the lobbying behaviour of public accounting firms and multinational corporations or corporations listed on foreign stock exchanges. These studies are discussed in the following sections.

2.2.2.1 Public Accounting Firms

Prior studies (e.g. Taylor, 1987; Rahman *et al.*, 2002) indicated that international accounting firms were the main supporters of the IASC. They have played a role in harmonisation of accounting practice. Puro (1984) used the economic theory of regulation and the agency theory of Jensen and Meckling (1976) to explain the lobbying behaviour of public accounting firms. International accounting firms supported the IASC from a self-interest perspective in order to (1) enhance their own prestige; (2) enhance their own competitive advantage over local national firms; (3) reduce training costs; (4) generate greater demand for their audit services; and (5) maintain private control over the accounting standard-setting process (Taylor, 1987; Chandler, 1992; Choi *et al.*, 1999). These firms are strongly interested in and seek to influence the IASC (Wallace, 1990b).

2.2.2.2 Multinational Corporations/ Corporations listing on foreign stock exchanges

Larson (1997) stated that all corporations desiring to list on foreign stock exchanges should be interested in IASs for two reasons. First, the use of IASs by multiple stock exchanges reduces the cost of multiple stock exchange listings, therefore, corporations may want to support and promote IASs. Second, because corporations listing on multiple stock exchanges may have to comply with IASs, they should be interested in lobbying the standard setter to influence the substance of IASs. These ideas are consistent with the assumption of self-interest common in the lobbying literature.

Kenny and Larson (1995) examined the lobbying of the IASC. In response letters to the IASC, relatively few corporations lobbied the IASC. The lobbying firms were primarily from countries in which lobbying is an accepted practice, such as the US, UK, and Australia, while there was a lack of constituent participation by non-AngloSaxon MNCs in letters of response to IASC EDs. This lack of response may have been more of a cultural phenomenon than a lack of interest. Overall lack of participation may not have been so much indicative of a lack of interest on the part of constituents, but rather reflected the differences in international attitudes towards participation in accounting standard setting. In other words, attitudes and approaches to accounting standard setting were not harmonised.

2.2.2.3 IASC member bodies and national accounting standard setting bodies

The accounting profession was the primary constituent of the pre-2001 IASC (Larson, 2002). The IASC's members were professional accountancy societies. Kenny and Larson (1995) found IASC members were frequent lobbyists of the IASC and provided 31% of the comments for the 14 EDs examined.

The IASC viewed national accounting standard setters as a key part of its long-term success and took steps to increase contact and cooperation with them (Larson, 2002). The first IASB Chairman stated that "the goal of high-quality global standards cannot be achieved without the active co-operation of national standard-setters" (Tweedie, 2001).

2.2.3 Agency theory

In agency theory, the organisation is regarded as a 'set of contracts' between principal (s) and agent(s) (Fama, 1980). Jensen and Meckling (1976: 5) define an agency relationship as a contract under which one or more persons (the principal(s)) engage another person (the agent) to perform some service on their behalf which involves delegating some decision making authority to the agent. If both parties to the relationships are utility maximisers, there is a good reason to believe that the agent will not always act in the best interests of the principal. In the principal/agent relationship, the agents are perceived as serving the principals through self-interested activity (Kirsch and Day, 2001). Prior studies have used an agency theory framework (Jensen and Meckling, 1976) as a basis for deriving economic motivations for managements' choices in preparing firms' financial reports and their reactions to accounting standards. This framework can explain management lobbying behaviour.

Puro (1984) took a particular view of agency theory in the auditor/client relationship in that the auditor's role is that of an agent and the stockholders of client firms are the principals. The auditors are expected to lobby for rules which benefit their clients and, in the process, benefit the audit firms (Puro, 1984). Agency theory emphasises the ways in which the interests of clients and auditors can overlap. The effect from changes in accounting rules on company's wealth may affect the wealth of both auditor firm and management. According to Watts and Zimmerman (1983), audit firms' wealth is a function of their clients' wealth. Anything which decreases clients' wealth will reduce audit fees and audit firm wealth. McKee et al. (1991) reported a case study of SFAS No. 86 that there was a very strong association between positions advocated by clients and their respective accounting firms when the clients positions are weighted by a measure of lobbying effort. MacArthur (1988b) tested for a client effect using accounting firms' and their client submissions on 22 proposed accounting standards in the UK. The results did not indicate that auditor and client relationship took place. MacArthur's (1988b) findings contradicted the findings of Puro (1984) and Watts and Zimmerman (1983) and McKee et al. (1991) in the studies of accounting firm lobbies.

Other studies (Fama and Jensen, 1983b; DeAngelo and DeAngelo, 1985) applying agency theory to family-controlled business found that family members provided good monitoring in family-controlled firms, resulting in lower agency costs. Family members have the incentive to increase the family firm's value and be good monitors because their wealth, such as benefits derived from having control over the firms, is linked to the continuation of the company. The implicit contract among family members, i.e. the responsibility towards the family, may discourage owner-managers from abusing their power and transferring corporate funds to themselves (Wiwattanakantang, 2001).

2.2.4 Institutional legitimacy theory

Institutional theory (Scott, 1987) places organisations within a social setting and explicitly recognises the influences and interactions of the external social environment on the internal activities of the organisation. A key element of institutional theory is that an organisation strives to be legitimised by becoming or remaining acceptable within the social environment (Scott, 1987). A major concept within institutional theory is legitimacy (Larson, 2002). Legitimacy is the result of a positive judgement by individuals and organisations in a society of the appropriateness of an organisation (Zimmerman, 1998). Legitimacy theory is based upon the notion that business operates in society via a social contract where it agrees to perform various socially desired actions in return for approval of its objectives, other rewards and its ultimate survival (Guthrie and Parker, 1989; Suchman, 1995; Larson, 2002). Moreover, institutional theory can complement economic theory in explaining institutional pressures exerted on the standard setter (Carpenter and Feroz, 2001).

Kenny and Larson (1993) also reported an interesting relationship between international stock exchanges, professional accounting organisations, and multinational corporations as the IASC's targeted constituents. Based upon this relationship, MNCs and organisations representing MNCs were highly inclined to respond to IASC exposure drafts. Institutional theory also predicts that the IASC/IASB will try to accommodate the strongest wishes of its perceived constituents when doing so enhances the organisation's acceptability without seriously impairing its integrity. This process results in at least some flexibility in accounting standards in order to accommodate the wishes of as many of its constituents as possible.

Standard setting is a social institution; to survive it must maintain its legitimacy (Baylin *et al.*, 1996). The need for institutional legitimacy is particularly salient for the IASC (Wallace, 1990b). Wallace (1990b) maintained that to achieve its goal of harmonisation, the IASC has to legitimise itself within both the professional accountancy community and the multinational corporate arena. Legitimacy through participation with the standard setter may be seen as desirable (Kenny and Larson, 1995). Institutional theory predicts that organisations (e.g. standard setters) will seek to legitimise themselves by seeking constitution participation and by taking actions to enhance their own visibility in the environment. The only means of participation available to most constituents in the IASC's due process is by providing written commentary to IASC EDs (Kenny and Larson, 1993). These two theories can

complement each other in explaining the standard setting. Therefore, this present study uses a term of 'institutional legitimacy theory' or 'legitimacy of accounting standards' as representing these two theories.

Wallace (1990b) and Falk (1994) also suggested that the legitimacy of the IASC is also related to the involvement of individuals and organisations from developing countries and countries with emerging economies. Previous studies (Wallace, 1993; Larson and Kenny, 1996) have found limited involvement from individuals and organisations outside the world's developed countries.

2.2.5 Comments

This section has presented a theoretical framework useful for further examining and explaining the development of IASs and their relevance to developing countries. This theoretical framework comprises the political nature of accounting standard setting, economic consequences and financial consequences, agency theory, institutional legitimacy of the standard and the process. It will help to formulate the research hypothesis and assist in interpretation of empirical findings.

2.3 Prior Research in International Accounting

This section aims to provide insight into the progression of research in the international accounting field in respect of accounting standards and practices in national and cross-national contexts. In order to obtain a better understanding of accounting diversity, this section presents a review of previous studies examining the importance of various factors explaining existing accounting diversity worldwide which will assist assessment of developing countries, particularly Thailand in terms of current accounting standards and practices. This section discusses studies exploring the harmonisation of accounting standards (2.3.2). Finally, section 2.3.3 provides a summary of how prior research has assisted planning of the present study.

2.3.1 Causes of international accounting differences

Accounting differences across countries are to be expected because every nation's accounting standards and practices are the results of a complex interaction between economic, historical, institutional and cultural factors (Choi *et al.*, 1999; Saudagaran

and Meek, 1997; Schultz and Lopez, 2001). These factors have had a significant influence on accounting development and contributed to accounting diversity. Differences in environment will lead to different accounting objectives and also different standards, so not only are there differences between developing and developed countries but differences also exist among these groups of countries (Samuels and Oliga, 1982). Many reasons have been suggested in the previous literature for international differences in financial reporting (see Table 2-2) but no general theory links the factors (Nobes, 1998). To enhance the understanding of international accounting development have been synthesised to form a general model of accounting development have been synthesised to form a general model of international accounting development (e.g. Gray, 1988; Doupnik and Salter, 1995). Carlson (1997b) concluded that analysis of accounting diversity led to the recognition that an accounting system is shaped by its environmental circumstances.

Nobes and Parker (2000) reviewed prior studies (e.g. Choi and Muller, 1992; Radebaugh and Gray, 1997; Belkaoui, 1985, etc.) of the causes of international differences and reported causal factors seemed to be linked to the differences in accounting systems. They categorised these factors into two main groups based on the external environment (e.g. historical background, political system, economic development, legal system, taxation system and providers of finance etc.) and culture. Culture appeared to be interrelated with other environmental factors. The following section will discuss the earlier studies of these factors.

2.3.1.1 Studies of environmental factors influencing accounting differences

If environmental factors play an important role in the development of accounting concepts and practices, and if these environmental factors differ significantly between countries, their accounting concepts and practices in use in various countries will also differ (Frank, 1979). Previous studies have identified several factors important in shaping the accounting principles and practices in various countries (see Table 2-3).

2.3.1.2 Cultural studies

Culture is an important factor influencing accounting development internationally (Gray, 1988; Doupnik and Salter, 1995). A number of studies have explored the effect of cultural variables on accounting development (see Table 2-3). Culture has been used as an explanatory factor in classification studies based on environmental variants (e.g. Nobes, 1983; Belkaoui, 1985) and in trying to explain, empirically, variations in accounting patterns (e.g. Nair and Frank, 1980; Belkaoui, 1989). Jaggi (1975) found culture was a factor shaping accounting and disclosure practices.

Chow *et al.* (1995) used Hofstede's and Gray's model to compare in explaining the culture of China and the Anglo-American country group. They pointed to the difficulty in practically adopting accounting standards from other countries due to absolute differences in accounting values. MacArthur (1996, 1999) empirically investigated the impact of cultural factors on the lobbying of the IASC on E32. His findings suggested that cultural factors influenced the international accounting preferences of accounting member bodies and corporate management.

Gray (1988) proposed a framework and developed hypotheses linking culture with the development of accounting values and accounting systems, based on Hofstede's (1980, 1983) model of cultural dimensions. Several studies (e.g. Perera, 1989b; Baydoun and Willett, 1995; Chow *et al.*, 1995; Fechner and Kilgore, 1994; Doupnik and Salter, 1995; Salter and Niswander, 1995; Sudarwan and Fogarty, 1996 etc.) have used Gray's model to explore the influence of cultural factors on accounting practices in the national context. All of these studies have concluded that accounting was highly affected by national culture. Following Gray's hypotheses, Perera (1989b) contended that accounting standards based on the cultural environments of Anglo-American countries encounter problems of relevance in countries with different cultural environments. However, because Hofstede's and Gray's studies were conducted many years ago, it may be questioned whether their work can be used for analysing the country's accounting value at the present time. This present study will examine the explanatory power of the cultural factors in the case of Thailand.

Reasons for international accounting differences		Previous Studies	
1.	Taxation system	Meek and Saudagaran (1990); Salter and Niswander (1995); Doupnik and Salter (1995)	
2.	Inflation	Meek and Saudagaran (1990); Doupnik and Salter (1995); Saudagaran (2001:3)	
3.	Level of education	Meek and Saudagaran (1990); Doupnik and Salter (1995); Saudagaran (2001:3)	
4.	Accounting profession	Radebaugh (1975); Meek and Saudagaran (1990); Doupnik and Salter (1995); Nobes and Parker (2000:25); Saudagaran (2001:3)	
5.	Level of enforcement	Saudagaran (2001:3)	
6.	Level of economic development	Mueller (1968); Choi and Mueller (1992); Salter&Niswander (1995); Doupnik and Salter (1995); Saudagaran&Meek (1997)	
7.	Capital markets	Adhakari and Tondkar (1992); Doupnik and Salter (1995); Salter (1998); Saudagaran (2001:3)	
8.	Legal systems	Meek and Saudagaran (1990); Doupnik and Salter (1995); Jaggi and Low (2000); Saudagaran (2001:3); Salter and Doupnik (1992)	
9.	Culture	Gray (1988); Perera (1989b, 1994); Meek and Saudagaran (1990); Doupnik and Salter (1995); Salter and Niswander (1995); Gray and Vint (1995); Baydoun and Willett (1995); Hussein (1996); Saudagaran and Meek (1997); MacArthur (1996, 1999); Secord and Su (1994)	
10.	History	Saudagaran and Meek (1997)	
11.	Political systems, social climate	Choi and Mueller (1992); Meek and Saudagaran (1990); Doupnik and Salter (1995);	
12.	Nature of the relationship between business enterprises and providers of capital	Meek and Saudagaran (1990)	

Table 2-3: Reasons for international accounting differences

2.3.1.3 Other factors

The previously mentioned studies identified reasons at a macro level likely to cause differences in the accounting practices and systems of various countries. At a micro (firm) level, a number of studies examining voluntary disclosure practices and accounting policy choice in a single country context (e.g. Chow and Wong-Boren, 1987) have indicated that firm characteristics can influence accounting practices. Rahman *et al.* (2002) found accounting practice harmony was associated with both accounting regulation harmony and firm characteristics. Another influential factor is financial globalisation. Saudagaran and Meek (1997) stated that international capital

market pressures are likely to be a primary cause of accounting diversity moderation in the future.

2.3.1.4 Comments

From the above literature, it is reasonable to conclude that cultural factor, external environmental factors, and other factors may explain the current accounting practice differences and assist understanding of why a country may have the accounting systems and practices that are different from those of other countries. These differences arise from specific variations in users requirements of accounting information. Thus, it would be most useful to analyse the impact of those factors influencing national accounting practices. Prior studies suggested a range of influential factors. These factors will be taken forward to discuss in chapter 3 the particular factors related to the Thai accounting environment.

2.3.2 Standardisation and Harmonisation

Tay and Parker (1990) defined the distinction between 'standardisation' and 'harmonisation'. Standardisation is a movement towards uniformity and harmonisation is a movement away from total diversity of practice. This terminology is intended for both national and international contexts. In the international context, Mc Leay *et al.* (1999) used Tay and Parker's (1990) definition to explain international standardisation and harmonisation. International standardisation implies a movement towards global uniformity and international harmonisation implies a movement towards similarity in the choice between alternative treatment methods.

The use of the same accounting method by different firms will improve financial statement comparability (Archer *et al.*, 1996). McLeay *et al.* (1999) argued that the universal application of a uniform accounting method does not necessarily enhance comparability. Rather, it is the availability of alternative accounting treatments and the use by individual firms of the appropriate method that produces financial statements which are comparable (van der Tas, 1992). The broad definition of 'harmonisation' given by Nobes and Parker (1981) is that harmonisation is a process of increasing the comparability of accounting practices by setting bands to their degree of variation.

2.3.3 Harmonisation of accounting standards

It has been recognised that harmonisation of accounting standards may be viewed as a political process (Tang, 1994; Hoarau, 1995). Harmonisation of accounting standards is, in fact, harmonisation of the interests of affected parties. Harmonisation must be achieved which sustains the legitimacy of the national standard setting body. However, harmonisation of accounting standards, even among the G4 countries has proved somewhat difficult (Hora *et al.*, 1997; Street and Shaughnessey, 1998; Robb *et al.*, 2001). Baylin *et al.* (1996) suggested that in a country committed to the harmonisation of accounting standards, it would require slow and careful change in a process.

Users, such as investors and financial analysts, are concerned about the reliability and comparability of financial statements prepared in countries other than their own. As companies increasingly tap foreign sources of capital, this is also a reason for preparers of financial statements to support the harmonisation effort. Regulators face higher costs with the growth in cross-border listings by companies since they now need to monitor compliance not just by domestic firms but also by foreign firms that are listed in their jurisdiction (Saudagaran and Meek, 1997). This section reviews the benefits of and obstacles to harmonisation of accounting standards and reports harmonisation progress at global and regional levels.

2.3.3.1 Benefits of harmonisation

Harmonisation of accounting standards may facilitate internationalisation of capital markets and multinational businesses because it can provide comparable financial information for international users (Choi and Levich, 1991; Nobes, 1990). Harmonisation is intended to facilitate world trade and economic growth by making financial information of organisations located in different countries comparable (Larson, 1993; Purvis *et al.*, 1991). It is also a means of making it easier for businesses to seek foreign investment capital by overcoming the need to provide different financial statements to meet disclosure requirements of stock exchanges around the globe (Collins, 1989; Howieson, 1998).

The pressure for international harmonisation comes from those who regulate, prepare, and use financial statements (Saudagaran and Meek, 1997). Multinationals will be greatly facilitated in preparing or using the accounting information. In addition, Nobes and Parker (2000) pointed out that governments in developing countries might find it easier to understand and control the operations of multinationals if financial reporting is harmonised, particularly as this will imply greater disclosure in some cases. International credit grantors, such as the World Bank, may encourage the use of IAS because it will eliminate the difficulties of comparison.

2.3.3.2 Obstacles to harmonisation

Nobes and Parker (2000) indicated that obstacles to harmonisation come from differences in the objective of financial reporting. Stolowy and Jeny-Cazavan (2001) suggested that the lack of international homogeneity arose from a lack of national homogeneity. They highlighted the advent of IAS 38 could be a sign of the failure of international harmonisation (Stolowy *et al.*, 2001). The lack of professional accountancy bodies in some countries is also mentioned as another obstacle. This means that any body, such as the IASC or the IASB cannot operate effectively through the private sector in these countries. Another difficulty is the effect of 'economic consequences and financial consequences' on accounting standards. To the extent that the economic consequences and financial consequences of standards vary by country and to the extent they are taken into account by those who set standards, this can be a force for deharmonisation. Perera (1989a) also pointed to problems that practical harmonisation efforts are likely to encounter, particularly in developing countries.

2.3.3.3 Harmonisation at a global level

Hoarau (1995) argued that international accounting harmonisation is predominantly harmonisation with the Anglo-Saxon accounting model and disregards the economic, social and cultural environment of other accounting systems. Flower (1997) identified the major problem of international harmonisation as the IASC being dominated by the Anglo-American approach to financial reporting which is fundamentally different from the continental European approach followed in EU directives. In addition, IASs have been heavily influenced by practices in the UK and US (Saudagaran and Diga, 2000a; Craig and Diga, 1996a), although this influence has been decreasing (Nobes and Parker, 2000). Progress by the IASC in some areas of the world is difficult because of an underdeveloped accountancy profession or because the rules for financial reporting are made by governments. Other studies (e.g. Doupnik, 1987; Nair and Frank, 1981; and Street and Gray, 1999) have assessed harmonisation by comparing accounting standards across nations or with IAS. Overall, these studies have reported increasing similarities between IASs and accounting standards in both developed and developing countries (Chen *et al.*, 2002).

2.3.3.4 Harmonisation at a regional level

A development in favour of global harmonisation and against regional harmonisation was the EU's decision in 1995 to accept rather than continue its efforts at regional accounting harmonisation (Saudagaran and Diga, 2003). For ASEAN countries, the Asian Federation of Accountants Council decided against "reinventing the wheel" and instead encouraged its members to go for harmonisation of standards and practices based on issuance of the International Accounting Standards Committee and the IFAC (AFA, 2003). The Asian Federation of Accountants (AFA) concentrates on promoting regional co-operation on issues such as accounting education and the development of training and professional standards for accountants in ASEAN countries. Developing countries can use their regional organisations, such as the AFA, to make their collective voice heard in the IASB deliberations in order to ensure that the views and concerns of developing countries are considered in any new international accounting standards (Saudagaran and Diga, 2003).

2.3.3.5 Comments

Prior literature has indicated not only the benefits but also the obstacles to harmonisation. In particular, problems encountered in practical harmonisation efforts in developing countries and the lack of professional accounting bodies in some countries are mentioned as obstacles to harmonisation. At a global level, IASs are outcomes of harmonisation attempts, although IASs have been criticised for their neutrality and domination by an Anglo-American accounting model (see also 2.4.1). At a regional level, developing countries use regional organisations to make their

collective voice heard in IASB deliberations. These attempts provide evidence of harmonisation progress and a move towards harmonisation of accounting standards.

2.4 Studies on International Accounting Standards

The magnitude of cross-border financing, securities trading and direct foreign investments shows the need for a single set of rules for recognising and measuring assets, liabilities, and income. El-Gazzar *et al.* (1999) stated that IASs provided the best answers to this issue because financial disclosures prepared in compliance with IASs can facilitate comparison across firms of different nationalities as well as be indicative of greater reliability. Another perceived benefit of IASs is that the adoption of IASs will greatly enhance the credibility of financial statements produced by domestic companies to a largely international audience (Larson, 1993). Several researchers (e.g. Samuels and Oliga, 1982; Perera, 1989a, 1994; Briston, 1978) have questioned the applicability and acceptability of IASs across diverse environments, particularly in the case of developing countries. This section reviews the previous literature on IASs and discusses their neutrality (2.4.1), flexibility of IASs (2.4.3).

2.4.1 Neutrality of IASs and the Anglo-American influence

The neutrality of IASs has been questioned in the literature. Some maintain the Anglo-American influence has strongly influenced IASs (Kikuya, 2001; Wallace, 1990b; Craig and Diga, 1996b; Flower, 1997). Hove (1990) examined the extent of the significant influence of the UK and US on IASs by comparing selected disclosure standards of IASs with those of the UK and US. His study revealed significant levels of influence by these two countries on the selected IASs generating reluctance in other countries, especially other European countries, to adopt IASs (Doupnik and Taylor, 1985).

Rivera (1989) referred to criticism of the IASC's standard-setting process in that it has not paid sufficient attention to the objectives of financial accounting and reporting in an international context. Some researchers have reported the IASC is generally reluctant to issue a standard that conflicts with US or UK principles (Benson, 1981). This implies that the task of standard setting cannot remain politically neutral (Rivera, 1989). Nevertheless, it is important to maintain the neutrality of IASs and, at the same time, consider their relevance to developing countries.

However, Larson (1993), Perera (1989a) and Amenkhinan (1986) argued that the complete implementation of IASs in developing countries was virtually impossible. They contended that the IASC mainly focuses on developed nations' cultures and needs when they promulgate standards. Kenny and Larson (1993) studied lobbying of the IASC, the case of IASC's joint venture project, and their research findings supported criticisms of the IASC which claim it is dominated by the US and UK influence. While other studies suggested the Anglo-American influence, particularly from UK and US, on IASC, the study of Alexander and Archer (2000) highlighted the differences between UK and US financial reporting were taking on an increased significance. They demonstrated that the belief in Anglo-American approach to financial accounting and its regulation was of a mythical nature. A myth may still form an effective basis for a coalition provided that the myth is sustained and it may not be sustainable in the future (Alexander and Archer 2000). Alexander and Archer (2003) indicated this difference had guite fundamental implications for the whole approach to standard setting and its enforcement. US and UK are on opposite sites. FASB standards are significantly more detailed and prescriptive (rule based) than either UK standards or existing IASs (principle based).

The former structure of the IASC Board was studied by Alexander and Archer (2000) who found most members of the IASC Board, as of January, 1999 were representatives of developed countries both Anglo-Saxon and Continental European groups. This finding is similar to that of Rivera (1989) and, therefore, both studies lead to the question whether IASC standards are the best practices for and relevant to developing countries.

The new structure of the IASB has also been criticised. This structure is favoured by the US and originally opposed by continental European countries (McGregor, 1999; Oliverio, 2000). Buchanan (2003) suggested there was pressure exerted by the US on the IFRS. Europeans feel the US is pulling strings behind the scenes, particularly in

respect of the SEC's influence on the appointment of the trustees of the IASC Foundation. The current chairman of the trustees is the former chairman of the Board of Governors of the US Federal Reserve Board. The European Community has sought a more balanced European representation on the IASB Board (European Commission, 2003b). Buchanan (2003) indicated the EU's needs to balance the American influence.

2.4.2 Flexibility of IASs, Nationalism and Sovereignty concerns

Although technically the US GAAP are generally based on more extensive and indepth research compared to IASs (Saudagaran and Diga, 1997b), many countries prefer the perceived flexibility and neutrality of IASs to the national accounting standards of those of another country. Although some researchers have criticised the neutrality of IASs, when compared with some other country's standard, IASs issued by a supranational organisation rather than by any one country were perceived to be more neutral. Flexibility means IASs incorporate allowable accounting methods in two or more countries, rather than the more standardised accounting requirements of any one country (Rivera, 1989). They engender less resistance from financial statement preparers in adopting countries. The ready availability of accounting alternatives under IASs provide considerable flexibility (Saudagaran and Diga, 1997b). Moreover, IASs are perceived to be easier to adopt because they do not raise the nationalism and sovereignty concerns that accompany the adoption of another country's standards.

In the period pre-1990, some IASs allowed users the option of alternative accounting principles that followed different national standards. In order to enhance the comparability of statements, in the 1990s the IASC launched the Comparability/Improvements Project, which significantly reduced the number of acceptable alternatives allowed under existing IASs (Hora *et al.*, 1997:180). However, as a result of tightening IASs in order to obtain the IOSCO endorsement, IASs may lose their ease of implementation (Saudagaran and Diga, 2003).

The majority of developing countries as IASC members have adopted IASs (Cairns, 1990; Gernon et al., 1990) with little or no amendments as their national standards (IASC, 2000a). The EU and other supranational bodies (e.g. the World Bank) recognise, and many stock exchanges and regulators accept, financial statements that are in accordance with IASs (Choi et al., 1999). IASs have been adopted by laws in some countries (e.g. Malta) and by accounting bodies (e.g. Malaysia and Singapore). More importantly, a growing number of companies are voluntarily adopting IASs, including multinationals (Street et al., 1999). This means IASs are currently being accepted and observed by companies in practice. Nevertheless, while compliance is an issue of substantial importance, IASC is concerned that companies claiming compliance may not in fact be complying with all the requirements of IASs (Street et al., 1999). Intergovernmental Working Group of Experts on International Standards of Accounting and Reporting (ISAR) reviewed the published financial statements of corporations and banks in five East Asian countries (Korea, Thailand, Indonesia, Malaysia, and the Philippines). The results reveal that compliance with IAS-required disclosures was problematic (UNCTAD, 1998). In this regard, the President of the IFAC criticised auditors for asserting that financial statements complied with IASs when the accounting policies and other notes showed otherwise (Cairns, 1997b). This was supported by Street et al.'s (1999) findings of high levels of non-compliance with IASs by companies claiming to follow IASs. This also suggests that while many companies appear anxious to seek the international investment status that comes with the adoption of IASs they are not always willing to fulfil all of the requirements and obligations involved.

2.4.4 Comments

This section has reviewed prior studies on IASs that have provided broad discussion of the neutrality and flexibility of IASs, nationalism and sovereignty concerns, and observance of IASs. Anglo-American influence on the neutrality of IASs has been discussed by many researchers. IASs are perceived to be flexible. Although in the 1990s, IASs reduced alternative accounting principles, allowing other methods in some cases can be viewed as flexible. IASs are also perceived as being easier to adopt because they do not raise nationalism and sovereignty concerns. IASs have been widely accepted by many stock exchange regulators and national accounting bodies and observed by companies in practice in order to achieve international investment status. However, previous studies have revealed high levels of noncompliance with IAS requirements. This suggests a need to further explore how this affects the relevance of IASs to developing countries or points to potential problems in adopting IASs.

2.5 Accounting in developing countries

This section reviews previous studies of accounting development in developing countries and their accounting infrastructure, to assist critical evaluation of accounting standard setting theories and other research perspectives on international accounting and their implications for establishing a study to examine a developing country's adoption of IASs, specifically in the case of Thailand.

2.5.1 Diversity among developing countries

According to the definition by the World Bank (2002), developing countries are countries that are low-income and middle-income as measured by gross national product (GNP) per capita. Wallace (1990a) described developing countries as countries in the midstream of economic development. After World War II, developing countries received foreign aid from developed countries offered in two major forms: (1) capital transfers by grants or loans; and (2) technical assistance and training (Encyclopaedia Britannica, 2000). Moreover, many developing countries were historically colonised by some developed countries. These may particularly explain why some developing countries have accounting systems that are influenced by particular developed countries.

Developing countries are diverse in several aspects. The range of selected economic and social indicators is much wider among developing than among developed nations (Chamisa, 2000). This underscores the diversity among developing countries. Each country has faced different problems in accounting aspects (Chamisa, 2000). Other studies have explicitly recognised the magnitude of the differences that exist between and among developing countries. For example, Scott (1968) pointed out that the generalised conclusions reached in his article may need to be radically modified to fit the unique environment of a particular developing country, and some of the conclusions may have no validity for some developing countries. Peasnell (1993) warned of the dangers of making generalised conclusions about accounting in developing countries because national environments and accounting needs differ greatly from country to country.

2.5.2 National studies

As discussed in 2.5.1, developing countries are diverse in many aspects so each country necessitates study of particular issues or aspects that may be important or of interest to that country and researchers. This section reviews national studies related to accounting development in developing countries in order to identify underlying ideas or issues highlighted by prior literature. Table 2-4 presents a list of studies related to accounting development in developing countries.

Accounting profession	Accounting education	Transfer of accounting technology	Accounting Standards & enforcements IAS adoption	Culture	Economic development
Seidler (1969);	Briston (1978);	Seidler (1969);	Samuels &	Baydoun &	Larson (1993);
Radebaugh (1975);	Enthoven (1981);	Briston (1978);	Oliga (1982);	Willett	Larson and
Juchau (1978);	Akathaporn et al.	Hofstede (1983);	Han (1994);	(1995);	Kenny (1995);
Ninsuvannakul	(1993);	Hove (1986);	Al-Basteki	Chow et al.	Ndzinge and
(1988); Adams &	Wijewardena &	Perera (1989a);	(1995); Joshi	(1995);	Briston
McMillan (1998);	Yapa (1998);	Tang & Tse	& Ramadhan	Sudarwan &	(1999);
Saudagaran & Diga	Yapa (2003)	(1986); Hagigi	(2002); Abd-	Fogarty	Rahman
(1997b);	-	and Williams	Elsalam &	(1996);	(2000)
Xiang (1998);		(1993)	Weetman	Dahawy et	
Chamisa (2000)			(2003)	al. (2002)	

Table 2-4: Studies related to accounting development in developing countries

2.5.2.1 Accounting profession

Radebaugh (1975) pointed to a major problem in Peru in that accounting was not recognised as a profession. Because of the relatively low status of the profession, it is difficult to attract high-quality students. The government has heavy influenced accounting development because of a relatively weak and unsophisticated accounting profession. According to Radebaugh (1975), if the accounting profession in a country is relatively less sophisticated and does not appear to achieve the needs of the users, the government is likely to interfere a great deal. Juchau (1978) reported a shortage

of manpower as a problem of Fiji and Papua New Guinea. Moreover, large sections of local communities have very confused and unclear perceptions of the role of accountants and significance of accountancy's contribution to economic development. Ninsuvannakul (1988) conducted a comparative study of the development of accounting profession in five ASEAN countries: Indonesia, Malaysia, the Philippines, Singapore and Thailand. He concluded that although each of these countries had followed a similar pattern of professional accounting development, they had not achieved similar results because of their varying levels of economic business development. Favere-Marches (2000) examined audit quality in ASEAN and suggested Brunei, Thailand, and Vietnam should enhance audit quality by instituting requirements that will mandate rigorous continuing professional education.

Adams and McMillan (1997) studied internationalisation of financial economy in Poland. They indicated that Polish accountants had traditionally been trained to follow detailed instructions and were not able to cope adequately with a system requiring professional judgement. Chamisa (2000) pointed to accounting development problems in developing countries suffering from a shortage of financial and manpower resources and lack of experience in developing their own accounting standards. The study of accounting standards of China by Xiang (1998) also highlighted problems due to the lack of independent or professional auditing. Xiang (1998) noted that the implementation of IASs, primarily from an Anglo-Saxon approach, required professional judgement from management and from auditors.

Saudagaran and Diga (1997b) indicated that ASEAN countries lacked a welldeveloped and resource-laden agency capable of undertaking research into accounting regulatory issues. While government regulators perceived accounting standards as being important for regulating companies, resources were generally not available to develop even a modest research capability patterned after those of standard-setting bodies in the UK and US.

2.5.2.2 Accounting education

Previous studies of accounting education and training have revealed the inability of educational institutions in developing countries to provide the needed quantity and quality of accountants (Enthoven, 1981). Briston (1978) also pointed out that most developing countries have had little change to evolve accounting systems that truly reflect the needs and circumstances of their own societies. Their existing systems are largely extensions of those in developed countries. He noted that in Indonesia, as a result of the influence of multinational companies, international firms of accountants, and US aid, university accounting courses have become strongly biased towards American texts. Akathaporn *et al.* (1993) studied accounting education and practice in Thailand. They pointed to a shortage of accounting textbooks written in the Thai language as a significant problem. Translating foreign accounting textbooks, and professional standards, without adapting them to the domestic needs and the environment, is not a useful practice.

Wijewardena and Yapa (1998) studied colonialism and accounting education in developing countries and that if a developing country continues to depend very heavily on foreign accounting bodies to produce its accountants locally, the consequences are often less than desirable. Yapa (2003) also studied accounting education and training in Singapore, Malaysia, Indonesia, and Brunei. He found some developing countries, which were formerly colonies of Western countries, were still following the same colonial system of accounting education, which is irrelevant and inadequate for producing accountants suitable for their economies.

In general, this section has highlighted problems of accounting education in developing countries and pointed out that accounting education in developing countries that is influenced by developed countries may be irrelevant to their needs and therefore it may be considered an obstacle to the development of accounting.

2.5.2.3 Transfer of accounting technology

Prior studies have provided evidence of accounting transfer from developed to developing countries in various ways. Seidler (1969) indicated that the transfer of accounting skills in written form (e.g. accounting texts), language problems and difficulties of translation present major problems. Accounting terminology is difficult to translate. Translations must be made by translators skilled in accounting. Moreover, such translations are very time-consuming, and they usually require the allocation of large amounts of time spent on them by accounting professors in developing countries. Hofstede (1983) indicated that the skills transferred from Anglo-American countries might not work because they are culturally irrelevant in the receiving countries' context. To the extent that accounting skills are culturally specific, these differences are certain to create gaps in virtually any such transfer which includes accounting standards and practices (Perera, 1989a).

Other studies have indicated that a significant problem in current accounting practices arises from the fact that existing accounting practice in almost all developing countries is imposed by developed countries, initially through colonialism and then through the operations of transnational corporations, professional accounting institutes, and special conditions in economic aid agreements, rather than in response to the social needs of these countries (Briston, 1978; Hove, 1986). Multinational corporations require their subsidiaries to adopt the accounting systems of the parent company's home country. Further, international accounting firms and the forms of exchange of staff are other important factors strongly influencing accounting systems in developing countries (Briston, 1978).

2.5.2.4 Accounting standards, accounting enforcement and IAS adoption

Choi and Mueller (1992) suggested external auditors might encourage their clients to adopt IASs in order to enhance their audit revenue potential while Al-Basteki (1995) found evidence supporting the hypothesis that external auditors influence their clients' decisions to adopt IASs in Bahrain. Al-Basteki (1995) argued that the IASC/IASB could promote acceptance for its standards in various countries through close cooperation with auditors practising in these countries, highlighting the important role of external auditors on the adoption of accounting standards. Sucher and Alexander (2004) indicated the Big-Five audit firms played a key role in the export of IAS/IFRS to large local companies in the case study in a transitional economy and suggested rigorous application of IASs required not only real effort by preparers and auditors, but also an understanding of cultural and economic realities by standard-setters themselves.

Amenkhienan *et al.* (1999) used a macro approach to study for accounting infrastructure in Third world economies. They concluded that the development of accounting standards in Third world economies should be consistent with the socioeconomic-political environment of these countries in order to serve the developmental needs of their economies. In other words, when establishing accounting standards, each country's unique environment should be considered. Thus, countries' adoption of established accounting standards, such as IASs, may require modification of their accounting systems to reflect and meet the needs of their local environment (Briston and Wallace, 1990a; Larson and Kenny, 1996).

In Egypt, Dahawy *et al.* (2002) studied the IASB and global business attention to the problems developing countries faced when they adopt IASs. They pointed out that the imposition of foreign standards generates resistance. They also indicated pressure exerted from international bodies, like the World Bank and the IMF, and the economic problems led to changes in a country's economic/political system. The external capital needed required adopted IASs to gain external credibility for financial reports (Dahawy *et al.*, 2002). Abd-Elsalam and Weetman (2003) studied the introduction of IASs to Egypt and found the problems associated with their unfamiliarity and language translation from English into the national language. Moreover, such difficulties were greater in countries where the IAS approach was very different from the domestic tradition. Han (1994) also pointed out that the English-language glossary when translated into another language might not carry the same connotation.

Rahman (2000) reported there seemed to be inadequate emphasis on the enforcement mechanism in East Asian countries that is very important for sound accounting practices.

2.5.2.5 Cultural studies

Chow et al. (1995) analysed issues encountered in China's accounting reforms from a cultural perspective. They concluded that moving towards an Anglo-Saxon model of financial reporting, which emphasises professional self-regulation and judgement will be very difficult to achieve in practice. Dahawy *et al.* (2002) suggested that in the case of Egypt, accounting offers detailed rules on how to record accounting transactions and prepare financial statements. Accountants are technicians who apply the rules whereas IASs require accountants to exercise professional judgement and increase transparency, directly conflicting with Egyptian culture. Baydoun and Willett (1995) argued that separating problems of accounting measurement from those of accounting disclosure would assist assessment of what aspects of Western accounting systems fail to meet the test of relevance to developing countries. They contended that the specific rules of disclosure inherent in Western accounting systems rather than accounting measurement are most likely to fail the needs of users in developing countries.

2.5.2.6 Economic development and economic growth

Cooke and Wallace (1990) found accounting not only affects economic growth but is also affected by economic growth and each country's unique combination of environmental factors in an interactive relationship. Larson (1993) empirically examined the adoption of IASs in developing countries and provided evidence to support IASs as an appropriate accounting system to facilitate economic growth. The higher economic growth of developing countries that have adopted or modified IASs, presumably reflects local environmental conditions. However, his sample was limited to African countries, few of which have equity markets. Sedaghat *et al.* (1994) found a positive relationship between securities market development and economic growth in developing countries and suggested the developing countries to undertake a credible educational program aimed at promoting the reliability of accounting information and disclosure. Larson and Kenny (1995) empirically studied IASs, equity markets and economic growth in developing countries; they found adoption of IASs alone did not guarantee greater equity market development or greater economic growth.

According to Ndzinge and Briston (1999), to construct a system which will encourage accounting to achieve its potential contribution to economic development, it is necessary for developing countries to search for a system which is relevant to their economic, social, political and legal environments and then provide suitable education, training, and professional development in order to ensure its successful implementation. Each country faces a different situation and has different emerging accounting issues depending on its stage of economic development (Hove, 1989). Adopting IASs as a framework for setting national standards or as a solid framework for reference, standard setters need room to manoeuvre in order to adapt to changing economic conditions.

2.5.2.7 Comments

The review of prior literature shows studies on accounting in developing countries point to the need to take into account the particular problems for each country. These studies focused on accounting profession, accounting education, transfer of accounting technology, accounting standards, enforcement and IAS adoption, cultural studies, as well as economic development and economic growth. These issues will be further examined for relative applicability in evaluating the relevance of IASs to the particular institutional characteristics of Thailand (chapter 3).

2.6 Adopting IASs in developing countries

The adoption or adaptation of IASs by developing countries is believed to be a less costly route and consumes less time than preparing their own standards. It has great advantages in facilitating foreign investments and access to global capital markets (Nobes and Parker, 2000: 75). However, the relevance of IASs becomes questionable (Samuels and Oliga, 1982). Enthoven (1973, cited in Hove, 1986) states that we must not assume that what might be good accounting for the developed countries "will automatically be economically relevant and good for the emerging nations and the process of development". Each country should develop its own accounting standards in response to needs of the society.

This section reviews the adoption of IASs in developing countries, and their relevance to these countries, in order to critically evaluate how IASs can be made relevant to such countries.

2.6.1 Motivation for adopting IASs

Many developing countries have adopted IASs because they want to develop their capital markets and encourage potential foreign investors to enter into trade in their capital markets and also directly invest in the form of multinational corporations (Saudagaran, 2001). Many foreign investors operate their businesses in developing countries because they can gain access to natural resources not available in their home countries and employ a work force with lower wages compared to wages in their own countries. This may help maximise profit or expand their markets (Nobes and Parker, 2000). In doing so, developed countries may transfer accounting thought to developing countries. In addition, motivations for complying with IASs are linked to being listed outside the home region, and being audited by an international accounting firm is also an important factor in promoting compliance (Street and Gray, 2002b).

2.6.2 Pressure for adopting IASs

During the Asian economic crisis, most Asian countries received help from international development organisations, such as the World Bank or International Monetary Fund (IMF). Obtaining help from international development organisations is based on certain conditions (Rahman, 2000). As reported by Chamisa (2000), the World Bank and IMF are increasingly insisting on the use of IASs by recipients of their finance. Hove (1986) also demonstrated how accounting practices in developed countries have been imposed on the third world by international development organisations giving economic aid. Noticeably, the degree of adopting IASs after the Asian economic crisis has rapidly increased (Rahman, 2000). These findings indicated the effect of obtaining help from those organisations and how they influence developing countries' accounting systems.

2.6.2.1 Relevance of IASs

Several studies have been carried out to assess the relevance of IASs, in particular to developing countries. Joshi and Ramadhan (2002) tested empirically the relevance of IASs to Bahrain. They suggested that there were a few IASs judged to have no relevance to the economy of Bahrain. They found the adoption of IASs was not

costly nor did they face any major difficulty interpreting them. External auditors helped clarify any problems interpreting the standards. Akathaporn *et al.* (1993) indicated that perceived lack of relevance of accounting standards to domestic needs was the main reason for low usage of accounting information for decision-making in Thailand. More attention should be given to domestic users' needs and their sophistication level when accounting systems are developed. Using a case study of Zimbabwe, Chamisa (2000) argued IASs as relevant to developing countries, in which the private sector dominates the economy and a capital market exists.

Larson (1997) examined the relationship between the adoption of IASs and economic growth in developing countries using data covering 35 African countries. He found those countries that had adopted and modified IASs experienced significantly higher rates of economic growth than those countries that had either not adopted IASs or had adopted them without modifications.

Briston (1978) and Hove (1989) suggested that political, economic, and cultural factors should be considered when determining accounting standards. Accounting practices must be responsive to the financial information needs in the country (Hove, 1989).

2.6.3 Comments

Prior studies have indicated the motivation and pressure for developing countries to adopting IASs. Motivation to adopting IASs is linked to a country's economic development in relation to globalisation. Pressure to adopt IASs comes from international organisations giving financial and economic aid to developing countries. Based on national studies, the relevance of IASs to developing countries may depend on each country's accounting environment. Adopting IASs with modifications to suit domestic needs has been suggested.

2.7 Fair Value Accounting

The concept of fair value has emerged gradually in IASC standards over a couple of decades, not always consistently and certainly without analytical foundation. IAS 39, 40 and 41 all place heavy reliance on the fair value concept, but not consistent with

each other (Alexander, 2003). A number of the IASC Board's projects raise questions about whether or not fair value should be used for assets and liabilities measurement. This can be seen as part of a growing trend in the accounting literature. In December 2000, the IASC Board decided that fair value measurements should be a continuing focus for the new Board (IASC, 2001a; *Accountancy*, 2002). Sir David Tweedie, IASB chairman says that he aims to move towards fair value in the long term, but it will be a lengthy process. FASB added a fair value measurement project to its agenda in June 2003. Bob Herz, FASB chairman views on this issue that income should be measured by change in value or net worth. FASB has been working on appropriate valuation techniques and a fair value hierarchy to priorise the required market inputs for all fair value estimates (Sayther, 2004).

The desirability of measuring assets and liabilities at fair values is apparent from the conceptual frameworks of various standard setters. These emphase the view that a major objective of financial reporting is to help its users assess future cash flows for the reporting entity. One of the major IAS concepts is to enable users of financial statements to arrive at economic decisions based the evaluation of assets and liabilities of the company.

However, Alexander (2003) suggested that over the years, the IASC has given a number of slightly different definitions of fair values in IAS 36, 38, 40 and 41. For example, he noted that careful consideration of the precise definitions and requirements of IAS 40 (Investment Properties) and IAS 41 (Agriculture) revealed significant differences, if not potentially significant confusion. Since the fair value under IAS 40 is explicitly stated to be identical for both buyer and seller, and the fair value "of cattle at a farm" under IAS 41 is explicitly stated not to be identical for both buyer and seller (being different by the transport, etc. cost to the market). The second point is that, IAS 40 requires the relevant properties to be measured at fair value. IAS 41, in contrast, requires the relevant agricultural or biological assets to be measured at fair value as defined less point-of-sale costs as defined. This required carrying value under IAS 41 is effectively identical to the more traditional concept of net realisable values (NRV), which defined in IAS 2, *Inventories*. IAS 40 under the

fair value option requires the arm-length exchange price, but not NRV, because it ignores transaction costs (Alexander, 2003).

Moreover, there is an issue of fair value in a non-IAS context. There seems to be a tendency to use the phase "fair value" as a loose term for market or current value, as for example in Richard (2002). US usages of the "fair value" term are worth exploring, especially because early stage (early 1980s) did not necessarily seem to equate with the IASC use of the term, and considerable confusion could result (Alexander, 2003). US usage was essentially net realisable value and IAS usage in the same period was not.

Alexander (2003) also suggested that no real attempt to sort out exactly what fair value is, and how it fits into the wider scheme of things, seems to have been made. IAS 39 indicates if the market is not an active market, then the market price may not be a reliable measure of fair value and may have to be adjusted. IAS 40 seems consistent that it is only an active market that can be relied on to provide the best evidence of fair value. IAS 41 is more complicated. It is important to distinguish between what IAS 41 says about the fair value concept, on one hand, and what IAS 41 actually requires as its practical valuation basis, on the others. The practical valuation basis under IAS 41 is fair value less estimated point-of-sale costs. Fair-value based carrying value under IAS 41 is not the same as the fair-value based carrying value under IAS 39 and 40. Therefore, there has been still unclear about usage of fair value by IASC/IASB.

2.7.1 Discussion of fair value

The main thrust of the arguments for fair value is the relevance of market value as a more accurate and timely price for a financial instrument than a traditional cost base figure, which only reflects the conditions at the time a transaction takes place. Market value would allow greater comparability of balance sheets (Campbell, 2000). In addition, financial disclosures that use fair value provide investors with insight into prevailing market values, further helping to ensure the usefulness of financial reports. The reported profits reflect changes in economic condition and it brings

financial reporting in line with current risk-management policies (Fargher and Gustafson, 2000).

A valuation of a financial instrument depends on management's intentions, rather than the current value of the instruments. Fair value accounting creates the potential for either unintentional or intentional bias. Companies could significantly manage earnings with slight changes to valuation procedures. Fair value model requires a number of assumptions, and minor changes can substantially affect the results (Connolly, 2003; Menelaides, 2003).

Banks and European continental preparers are strongly opposed to valuing all financial instruments at full fair value, fearing uncontrollable volatility (*Accountancy, 2002*). The concerns include the practice introduces volatility into reported profits that may bee misunderstood by users of accounts and that reliable and independent valuations are impossible to obtain for some products (Fargher and Gustafson, 2000). The EU objects to large parts of the rules, saying they will introduce volatility into banks' and insurers' financial results. The IASB argues that a fair-value approach is needed because it best reflects reality. Some experts say that full fair value does not guarantee accurate measurement, and can obscure assets' real worth in some cases (Reilly, 2004).

2.7.2 Problem of fair value

The fair value may be measured as a price in an active market, where such a market exists, and the price can be assumed to represent a kind of consensus view of the present value of future cash flows. The use of unreliable measurement opens up opportunities for management in financial statements of earnings to manipulate the usefulness of the information. If a current price for an asset or liability can be obtained from data about an active market, reliability can be high and a strong case exists for using the fair value measurement. However, often assets and liabilities are not traded in an active market and other possibilities for measuring fair value may be such that high reliability cannot be achieved (IASC, 2001a). The statement by the IASC Board (IASC, 2001a) indicated that when deciding whether or not fair values should be used in an IAS, consideration must be given to the characteristics of

markets all over the world and reliability must be assessed in relation to assets traded in all such markets.

Critics for fair value accounting point to the reduced reliability of fair value estimates relative to historical cost (Barth, 1994). Historical cost information can be based on internally available information about prices in past transactions, without references to outside market data. In contrast, fair value is based on current prices, which may require estimation and can lead to reliability problems. Khurana and Kim (2003) examined whether fair value is more informative than historical cost in explaining equity values in the banking industry. They suggested that simply requiring fair value may not improve the quality of information for Bank holding companies unless appropriate estimation methods or guidance for financial instruments, that are not traded in active markets, are used by firms with less sophisticated information.

2.7.3 Implications of fair value for this study

The problems related to the determination of fair value are still under discussion, and they involve not only considerable discretionary judgement but also much disagreement on the concepts and the basis of measurement. Therefore, it would be difficult to any countries who want to adopt international accounting standards. Some of those standards require using fair value in accounting measurement. There have been inconsistencies of defining a term of 'fair value', that may make the countries adopting IASs and people may misunderstand the concept of fair value and how to estimate fair value, in particular many developing countries where active market does not exist and it would be more difficult to arrive at fair value.

2.8 Implications of prior literature to develop a theoretical basis for a study of a developing country's adoption of IASs

A serious issue emerging when theories are adopted to explain research observations, is the relative applicability of these theories. This is particularly true when theories have been introduced and developed based on the specific characteristics of certain countries. The relative applicability of several theories to developing countries where there are different institutional and cultural characteristics then becomes less straightforward (Wallace and Naser, 1995). Agency theory based on the

management/shareholder relationship proposed by Jensen and Meckling (1976) may be less relevant to some developing countries where certain families have substantial equity holdings, and there is generally little separation between ownership and management of capital (Adhikari and Tondkar, 1992). In the particular case of Thailand, most businesses in Thailand are family-owned businesses (see chapter 3). Family members provide good monitoring in firms, resulting in lower agency costs (Wiwattanakantang, 2001). External auditors, particularly international accounting firms, work very closely with their clients. In these circumstances agency theory based on the auditor/client relationship may be more relevant. It is suggested by Puro (1984) that the auditor's role is that of an agent and the stockholders of client firms are the principals. The auditors are expected to lobby for rules which benefit their clients and, in the process, benefit the audit firms (Puro, 1984).

The political nature of standard setting, economic consequences and financial consequences, and institutional legitimacy theory have been introduced and explained in many research studies on standard setting in developed countries. The theoretical basis may be quite different for a study of international accounting standard setting because not only developed countries but also developing countries have participated in the process of international standard setting. The majority of these theories are based on strong assumptions that may not hold for developing countries, thus affecting the explanatory power of these theories. For example, with the limited financial resources of developing countries, companies or other accounting practitioners based in these countries may have lower participation than those from developed countries. This may not provide strong grounds for political-based theory. Developing countries cannot afford to lobby. In addition, in developing countries the government is heavily involved in setting accounting standards because this will assist in achieving the government's economic development policies (Perera, 1989a).

The theories previously discussed in section 2.2 will be applied in this study to examine how an IAS can be made relevant to developing countries. Previous studies suggest that environmental factors (e.g. cultural factors, legal system, political system, level of education, etc.) contribute to accounting differences and may affect

the relevance of IASs to each country. These factors should be considered in research design. The factors discussed in this chapter are relevant to Thai institutional characteristics as will be shown in chapter 3.

2.9 Summary and conclusions

This chapter has presented underlying issues relating to accounting standard setting to justify the main research questions (Table 2-4), develop research hypotheses, design the research methodology (chapter 5), and interpret empirical results (chapter 10), based on the presumption that international accounting standards help to achieve convergence in the accounting principles used by businesses and other organisations for financial reporting around the world (IASB, 2003). However, each country's accounting system is shaped and determined by a variety of factors (2.3). International accounting standards have been criticised for their flexibility and lack of neutrality (2.4). Previous studies of accounting in developing countries and adopting IASs in developing countries are in 2.5 and 2.6.

A review of the literature has been undertaken to locate the area of study of the present study. This chapter has discussed theories to form testing hypotheses and indicated issues to investigate. It assists in forming the themes for investigation. These theories are the political nature of standard setting as lobbying, economic consequences and financial consequences, agency theory and legitimacy of accounting standards. There are two more aspects of political process which are harmonisation of accounting standards and the government influence. The particular issues to investigate are discussed in relation to the extent of influence in adopting IASs in developing countries. These issues are level of economic development, level of capital market development, level of education and culture. Moving towards the adoption of IASs in developing countries also raised issues on harmonisation of accounting standards, concerns about the benefits of IASs, neutrality of IASs and Anglo-American influence on the IASs. Other interesting issues for developing countries in adopting IASs are issues on accounting education, accounting profession, accounting regulation and enforcement. Chapter 3 will provide further discussion on particular interesting issues for the case of Thailand.

A review of the literature has highlighted the theories and issues necessary to answer the main research questions (see Table 2-5).

RQ	Theories and issues discussed in chapter 2	Section
GQ _{1a} ,	Cause of international accounting differences	2.3.1
GQ _{1b}	Harmonisation of accounting standards	2.3.3
	• Studies on international accounting standards: Neutrality of IASs, Anglo- American influence, flexibility of IASs, observance of IASs	2.4
	 Accounting in developing countries 	2.5
	 Adopting IASs in developing countries 	2.6
GQ ₂	Cause of international accounting differences	2.3.1
	Accounting in developing countries	2.5
GQ3	• Theories of accounting standard setting: Political nature of standard setting, economic consequences and financial consequences, agency theory, legitimacy of accounting standards	2.2

Table 2-5: Research Questions (RQ): testing theories and exploring issues

This study examines the applicability of IASs to the Thai accounting environment. Theories of accounting standard setting with reference to prior studies, Thai institutional characteristics (chapter 3) and the accounting standard for agriculture industry (chapter 4) rely upon the development of research questions, hypotheses and expectations (chapter 5) as well as interpretation of empirical findings (chapter 6-10) and the overall study conclusions presented in chapter 11.

CHAPTER 3

3. Background to Accounting in Thailand

3.1 Introduction

It has been suggested that accounting standards and practices are influenced by institutional, cultural and historical factors (see chapter 2). The main purpose of this chapter is to provide insights into the relative applicability of accounting standard setting theoretical frameworks to, and the implications of prior literature on international accounting for the adoption of IASs in Thailand. These will help to form the research questions, guide research planning, and interpret the results.

This chapter introduces Thailand (3.2) and describes its political system (3.3), legal system (3.4) and economic system (3.5), particularly, the importance of the agriculture sector. The influence of the capital market on Thai accounting development is discussed in section 3.6. Section 3.7 introduces accounting regulation and auditing requirements in Thailand. Section 3.8 describes Thai accounting development in terms of the accounting system, accounting profession and accounting education. The local cultural values in Thailand are discussed in 3.9. Section 3.10 discusses the influences on Thai accounting standards (TASs). Summary and conclusions are presented in 3.11.

3.2 The country

Thailand has existed as a country for over 800 years. A unified Thai kingdom was established in the mid 13th century, known as Siam until 1939. Thailand is the only one of the Southeast Asia countries which has never been colonised by a European power. A bloodless revolution in 1930s turned Thailand from an absolute monarchy to a constitutional monarchy. Thailand has had a good relationship with the West since after World War II. In 2004, Thailand had a population of 64,238,000 with ethnic background in Thai 75%, Chinese 14% and other 11%. The main religions are Buddhism 95%, Muslim 3.8%, Christianity 0.5%, Hinduism 0.1% and other 0.6% (National Statistic Office, 2004; The CIA World Fact Book, 2003). From these statistics, Thailand is quite a homogeneous society by ethnic and religious

background. However, Chinese, the second largest group, has a very strong influence in Thailand in many aspects. Notably, within 75% of the Thai population who declare themselves as Thai by their nationality, many of them are a second and third generation of Chinese stock who no longer identify themselves as Chinese.

Thailand is distinct from many of its neighbours in that it is much less diverse with respect to ethnic and religious differences. This is especially the case in comparison to the other rapidly growing economies in the region (i.e. Malaysia, Indonesia, and Singapore). Unlike Malaysia, where 32 per cent of the population is Chinese, the Chinese in Thailand are highly assimilated into Thai society. As a consequence, the inter-ethnic conflicts experienced in Malaysia and Indonesia between Chinese and non-Chinese groups, coupled with employment discrimination (especially in the case of Chinese in Malaysia), are largely absent in Thailand (Lawler, 1996).

Thailand is almost unique among developing nations. The lack of a colonial past has had important positive effects on Thailand's present development and financial reporting environment. Thailand is a rapidly developing country. The environmental circumstances affecting the accounting profession and practices have changed considerably, particularly after the Asian economic crisis in 1997. The economic and social systems also have implications for, and effects on, the nature of financial reporting system in Thailand (Jaikengkit, 2002).

Until the economic crisis, the Thai economy had performed exceptionally well. Economic growth had been averaging 7.6 percent over two decades from 1977-1996 (Siamwalla, 1998). The agricultural sector has played a major role in economic growth in Thailand over the centuries. In recent decades, GDP Indexes of Thailand show agriculture around 12% of GDP (Bank of Thailand, 2002). These figures come predominantly from rice, grain, fishery products, and frozen seafood. From 1980 to 1996 agriculture's share of GDP fell by almost half, declining from 23% to 11%. However, this was offset by the manufacturing and non-traded sectors of construction and real estate. Credit data point to a rapid increase in loans to the real estate and housing sectors, especially among finance companies, at a time when overall credit was already growing rapidly. In the end, many of these loans were to turn non-performing, and finance companies closed, giving clear evidence of the

over expansion of property sector credit. That caused Thailand's economic crisis in 1997 (Jelatianranat, 2000; Phongpaichit and Baker, 2000).

Thailand's economic problems are mirrored in the underlying weaknesses of both its corporate sectors and regulatory sectors (IMF, 2000). One of the main sources of the problems is the perceived low quality of financial reporting (Jelatianranat, 2000). The financial statements did not reflect the current financial position and performance at the time of Asian Economic Crisis and so users of accounting information could not use it effectively to make decisions. After Thailand received help from the IMF, the Thai government agreed to improve the quality of TASs in compliance with IASs, including strict regulation by the regulatory bodies.

3.3 Political system

3.3.1 Background information

Thailand is the only one of the Southeast Asian countries states to escape formal western political control in the nineteenth century, and is governed by a constitutional monarchy with the King as the head of the state, while the Prime Minister empowers the government. The Thai constitution is the highest law and governs Thailand through a centralised system. Legislative power is exercised through a bicameral National Assembly in the Parliament. The Parliament must approve all matters before passing to the King for his approval to become the Law of Thailand. Judicial power is exercised through three courts of law including the Court of the first instance, the Court of Appeal, and the Supreme Court. The executive power is exercised through a cabinet headed by a Prime Minister. The government includes the Prime Minister and a Council of Ministers who control each ministry (Jaikengkit, 2002).

Many countries around the world have been colonised at some time by the US and other European power. The colonial influence persisted for long time so they mostly have been influenced strongly in education, business practice, commercial and legal system, accounting practice and so on. Although Thailand was not historically colonised by the western countries, the influences of these countries on Thai accounting has existed both in a direct way (e.g. transfer of accounting technology in accounting education) and an indirect way (such as through the economic development and the development of capital market). These are discussed in the following sections.

3.3.2 Role of the government in accounting development

According to the government's policy on economic development, the Thai capital market has played a pivotal role in the country's economic system. The Second National Economic and Social Development Plan of Thailand (1967-1971) proposed for the first time that an orderly securities market should be established in order to mobilise additional capital for national economic development. A growing trend towards globalisation, increased competition among stock exchanges, greater investor interest in new investments and products apart from traditional securities, and the 1997 crisis (Lauridson, 1998) have combined to produce a major impact on capital markets (Warr, 1999). The government through the securities regulators has implemented international standards of enforcement and corporate governance to ensure the quality of its products and provide effective investor protection (SET, 2003). The government supports IAS-based accounting standards. Official recognition is provided particularly by securities regulators. According to officials with the SET, attempts to raise disclosure standards are typically due to internal pressure as the government attempted to push the Thai stock market to a high level, rather than in response to external pressure from investors (Narktabtee et al., 2002). The government passed the Accounting Act B.E. 2543 (2000), which gives legal force to Thai accounting standards (see section 3.9.2.2). In addition, the government has regulated through the Securities Exchange Commission of Thailand (SECT) in registration and monitoring of the work of auditors who audit listed companies' financial statements as well as serious sanctions for those auditors who fail to meet auditing standards (Trairatvorakul, 2001).

3.4 Legal system

The legal system in Thailand is primarily a code law system but there are influences of common law (Sathitsuksomboon, 2003). No historical incidents like other developing countries, Thailand modelled its commercial laws upon selected Eastern and Western legal systems, including those of Britain, Japan and Germany, reflecting its important trading links with these major economic powers during the late 1800s and early 1900s (Lyman, 1975; Maolanond and Nobuyuki, 1985; Yasuda, 1993).

Craig and Diga (1996) indicated that Thailand's company laws have adopted a mixed approach. The financial reporting provisions in the laws are less detailed because they specify only that certain accounting records be kept. This gives government agencies and private sector bodies the flexibility to provide separately detailed rules for adoption of the financial reporting regulations. The accounting profession has contributed significantly to specification of the detailed rules necessary, particularly development of the accounting standards (Craig and Diga, 1996).

3.5 Economic system

3.5.1 Background information

Thailand is an agricultural country. The Thai economy has traditionally been selfsufficient (Tay, 1994). More than 50% of Thailand's labour force is employed in agricultural production (OAE, 2002). The agricultural sector has played a major role in economic growth in Thailand over the centuries (Phongpaichit and Baker, 2000). However, from 1980 to 1996 agriculture's share of GDP fell by almost half, declining from 23% to 11%. Until the economic crisis in 1997, the manufacturing sector and non-traded sectors of construction and real estate were outstripping agriculture in relative importance (Phongpaichit and Baker, 2000; Ryan, 2000). The crisis forced Thailand to take out massive loans from the IMF and other funding agencies, such as the World Bank, and Asian Development Bank (ADB), etc. After obtaining foreign loans, these international lenders took advantage of their position to play an influential role indicating the direction of planning for the economic and social development of the whole country. They encourage capitalism emphasising foreign investment and export-oriented production (Rojjanapo, 2000).

Thailand's economic problems are mirrored in the underlying weaknesses of its corporate and regulatory sectors (IMF, 2000). One of the main sources of these problems is the low quality of financial reporting (Jelatianranat, 2000; Charoenseang and Manakit, 2002). The financial statements did not reflect the current financial position and performance at that time so users of accounting information could not

use them effectively to make decisions. A President of the World Bank, Mr. Wolfensohn, criticised the accounting profession for not doing enough to enhance the accounting capacity and capabilities in developing and emerging nations (ACCA, 2001). After Thailand received help from the IMF, the Thai government agreed to improve the quality of TASs in compliance with IASs, including strict regulation by the regulatory bodies (IMF, 1998).

3.5.2 Thai businesses

Most large-scale businesses in Thailand began as family enterprises and many still operate as such (Lawler *et al.*, 1997). Moreover, small and medium enterprises provide more than 70% of the country's total employment and produce 40% of GDP. Most of them are also run by family members (The Office of SMEs' promotion in Thailand, 2001).

Witwattanakantang (2001) indicated that while foreign investors are certainly involved in listed companies in the Stock Exchange of Thailand (SET), the vast majority are controlled by Thai interests. About 80% of non-financial companies trading on the SET are family-owned (Wiwattanakantang, 2001) or controlled by majority shareholders (Lawler *et al.*, 1997). These companies need to raise capital to support rapidly expanding business activities. Despite being publicly traded, most of these companies continue to be controlled by the founding families (Lawler *et al.*, 1997; Wiwattanakantang, 1999; Pitiyasak, 2002).

3.5.3 Agriculture

3.5.3.1 Background information


Despite the rapid growth of the manufacturing sector, the agricultural sector is still very important, principally as a supplier of inputs to many of the industrial activities (OAE, 2002). In last ten years, GDP indexes of Thailand show agriculture around 12% of GDP (BOT, 2002). Although the growth of employment in non-agricultural activities has exceeded that of agriculture for several years, more than 50 percent of Thailand's population is involved in the agricultural sector (OAE, 2002). Ninety

percent of them are small farmers scattered around the country and owning less than 10 acres of land (Rojjanapo, 2000).

The Thai government has identified the agriculture sector as a top priority for development (OAE, 2002; Agri-Food Trade Service, 2001). The government plans to increase efficiency in both agricultural production and the food processing industry. In the meantime, as a member of the WTO, the Thai government is committed to move towards greater liberalisation of farm products by phasing out all forms of subsidies (*Bangkok Post*, 2001). The impact of these decisions has been to reduce the number of small farmers, while promoting the interests of big farmers and agribusiness corporations. These corporations will soon be able to set up their own management systems and establish a relationship with small farmers as contract growers within a complete circuit. This is called the contract farming system¹, This direction is considered by the government to be an effective management method enabling these agribusinesses to centralise production at low cost, which will help the country become more competitive in the world market (Rojjanapo, 2000).

3.5.3.2 Agricultural produce

Figure 3-1: Distribution of the agricultural sector by type of business



Source: OAE (2002)

Thai agriculture has diversified, although crops are the mainstay and generate 60% of the agricultural revenue. The rest is derived from fisheries, livestock, forestry, simple processing and agricultural services. The major agricultural activities are: 1) farming,

¹ In the contract farming system small farmers have the opportunity to invest capital and labour in the production process on their own land. Companies provide inputs on credit and direct loans for hired labour for a given quota of production, and purchase the farmer's crop at a stated price (Benziger, 1996). These companies take the role of decision-makers and supervise the production process and marketing.

2) fisheries, and 3) forestry. The main products from farming are crops (e.g. cassava, maize, natural rubber, rice and sugar cane) and livestock (OAE, 2002). Figure 3-1 shows the distribution of the agricultural sector by type of agricultural business.

3.5.3.3 Characteristics of Thai agricultural companies

Relatively few companies have invested in the agricultural business. From data published by the Ministry of Commerce (2002), registered companies in this sector make up 1% of total or 2,584 out of about 427,961 companies. Typically, Thai agriculture has been a small-scale activity. This means many agricultural activities are performed by small farmers with their families, which do not operate in the form of business or firm, leading to underestimation of the distribution of the agricultural sector. Thai farmers are poor and have little specific capital invested in a particular line of activity (Schultz, 1964; Siamwalla, 1992). Some agricultural companies have used contract farming to attract farmers by providing them with a complete package of support measures, including risk sharing (Benziger, 1996).

There are two kinds of company in the agriculture sector. One is the agricultural company involved in agricultural activities from the early stage of growth of agricultural produce until maturity or until ready to be sold or processed. The other is the processing company which buys agricultural produce from small farmers and produces it as processed agricultural products. Some of these firms are listed on the SET since they need more capital to expand their businesses, including advanced technology from foreign investors to improve cultivation process and the quality of products.

Twenty-four agricultural companies were listed on the SET in December 2003 (SET, 2003). Out of 24 companies, 20 companies were agricultural companies in nature covered by the accounting standard for agriculture as indicated in IAS 41. Other companies are food-processing companies but they are grouped under the agricultural sector because their products are related to agricultural produce.

3.5.3.4 Agricultural markets and the price of agricultural produce

Agricultural markets in Thailand are scattered across produce regions. The price of agricultural produce is determined by the demand and supply mechanism with reference to the world market price (OAE, 2002). The Office of Agricultural Economics (OAE) collects the market price of each product from all regional markets and announces official prices throughout the country on a daily, weekly or monthly basis, depending on how important the product is to the economy and the liquidity of trading in each agricultural produce. This means only the price of an agricultural produce that is regularly traded in the market is announced by the OAE. There is no available market information for any biological assets which are not traded in the market.

3.5.3.5 Role of the government in price intervention and risk management

The World Bank (1999b) has suggested that commodity price instability undermines economic growth and skews the distribution of income. Moving towards the liberalisation of agricultural markets, the Thai government has had to reduce its role in price intervention where agricultural products are concerned. Thus market-based commodity risk management instruments which have become increasingly popular in many developing countries have also been considered helpful to Thailand. Using risk management instruments improves local price discovery and more closely links domestic and international prices (World Bank, 1999b).

In Thailand, the government has been establishing the Agricultural Futures Exchange of Thailand (AFET) under the Agricultural Futures Trading Act B.E. 2542 (1999) as the exclusive marketplace to trade agricultural futures in Thailand, an innovative price risk management instrument for farmers and agricultural-related businesses (AFET, 2003). The issue on accounting for agricultural future is too new for the present project but could be of interest in future study.

3.5.3.6 Comments

This section has described the importance of agriculture to the Thai economy. Financial reporting on agriculture is important in order to provide useful and relevant accounting information for macro and micro levels of economic decisions. Accounting for agriculture has increased in importance due to the development of the Thai economy, and particularly since Thailand adopts the policy of the liberalisation of agricultural markets. Section 3.5.3.4 referred to the problem of unavailability of market information for any biological assets not traded in the market. Only the price of an agricultural produce regularly traded in the market is announced by the OAE. In terms of accounting, this may create an asset valuation problem, particularly when determining the fair value of assets during biological transformation where fair value information has not existed. The need for sound financial reporting on agriculture will increase.

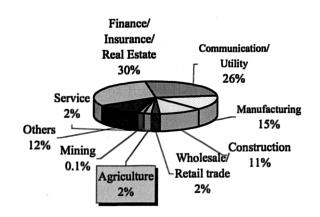
3.6 Capital market development

3.6.1 Background information on Thailand's capital market

The first Stock Exchange of Thailand, namely, the Bangkok Stock Exchange (BSE), failed due to lack of knowledge and internal and external support for equity investment (SET, 2003). Its failure demonstrated the need for the Thai government to direct and accelerate the development of a capital market. A former chief economist of the US SEC, Professor Robbins, was hired to study and report on the existing financial markets and to make suggestions for the reorganisation of the BSE. He proposed several influential recommendations, including changes in Civil and Commercial Laws (Priebjrivat, 1992). The second Securities Exchange of Thailand began operations in 1975 with 30 member firms and 15 securities issued by eleven quoted companies. It is both a stock exchange and a regulatory body. Its trading operations are based on practices in Hong Kong and Australia, while its regulations are based on those of the US SEC (SET, 2001).

On 1 January 1991 "The Securities Exchange of Thailand" officially changed its name to "The Stock Exchange of Thailand" (SET). The Securities and Exchange Act B.E. 2535 (1992) stipulates the Securities Exchange Commission of Thailand (SECT), a single unified supervisory agency with the status of a public agency, as regulator of the Thai Capital Market (see 3.6.2). While the SECT oversees the development of the capital market, the Bank of Thailand (BOT) is responsible for the country's money market.

Figure 3-2: Market capitalisation by sector as of May 2003



Source: SET (2003)

As of December 2002, there were 389 companies listed on the SET with a total market capitalisation of GBP 28.4 billion or THB 1,986 billion, approximately. Figure 3-2 shows the total market capitalisation of Thailand by sector. However, in Figure 3-2 the market capitalisation of agriculture and the relative importance of agriculture for the Thai economy is understated as discussed in 3.5.3.3. The average market capitalisation per company is GBP 73 million (SET, 2003b).

3.6.2 The Stock Exchange of Thailand and The Securities Exchange Commission of Thailand

The development of the equity market has probably been the most important factor in the development of financial reporting in Thailand (Tay, 1994). Thailand emulated the regulatory model of the US SEC (Saudagaran, 2001: 181; Craig and Diga, 1996; Graham *et al.*, 2000). The SECT regulates financial reporting requirements under the powers granted by the SEC Act, and also acts through MOC, which monitors compliance by all companies with legal and professional reporting requirements, and the Institute of Certified Accountants and Auditors of Thailand (ICAAT), which has developed a number of accounting and auditing standards. However, the SECT has tried to limit the requirements, because it has not wanted to discourage companies from seeking quoted status through the imposition of significantly heavier reporting requirements for quoted companies (Tay, 1994). In its efforts to promote more widespread ownership and foreign investment, the SET has encouraged the development of financial reporting along investor-oriented lines, in particular in the provision of consolidated accounts and more detailed information in the notes. In addition, as a result of the Asian economic crisis, the importance of good corporate governance has been paid greater attention by the Thai government. The SET required existing listed companies to establish an audit committee in 1999 and new applicants listed after that date have to have an audit committee as a mandatory qualification.

Sectors	No. of listed companies	Sector	No. of listed companies
Agribusiness	21	Rehab Co	45
Banking	14	Jewellery	2
Building	24	Machinery	4
Chemical	13	Mining	1
Commerce	12	Packaging	14
Communication	10	Pharmaceutical	2
Electrical	10	Printing	8
Electronics	8	Professional services	2
Energy	9	Property	27
Entertainment	8	Pulp	5
Finance	21	Textile	25
Food	22	Transportation	8
Health	11	Vehicle	8
Hotel	12	Warehouse	4
Household	7	Others	10
Insurance	22	Total	389

 Table 3-1: No of listed companies by sector in the SET (2002)

3.6.2.1 Stock Market Regulation

In May 1992, the SET Act of 1984 (No. 2) was replaced by 'the Securities and Exchange Act BE 2535 (1992)' which also established the Securities and Exchange Commission of Thailand (SECT). The enactment of the SEC Act empowered the Office of the Securities and Exchange Commission to be established as an independent state agency responsible for the supervision and development of the capital market under the direction and guidance of the SECT.

The SET is a full self-regulatory organisation, which with the SECT ensures all individuals and institutions abide by the established laws, regulations and standards of Thailand's capital market. It is considered an important secondary market for trading securities initially issued and offered for sale to the public in the primary market. As regards the relationship between the SECT and the SET's Board of Governors, the SECT plays an important role in setting out policies and approving main regulations for the SET (SECT, 2003).

In its efforts to promote more widespread ownership and to attract foreign investors, the SET has encouraged the development of financial reporting, in particular in the provision of consolidated accounts and more detailed information in the notes (SET, 2002). On this point, there may be criticism that accounting standards are unfair in treating listed and non-listed companies differently. To give auditor opinions on the financial statements of listed companies, auditors are required to obtain the approval of the Office of the Securities and Exchange Commission (SET, 2002).

3.6.2.2 Stock Market Accounting Requirements

Listed companies' accounting systems must accord with the SET requirements. The SECT allows foreign listed companies to follow TASs, IASs, or the US GAAP, whereas domestic listed companies must follow TASs, or IASs if there is no Thai standard on the subject (SET, 2002).

3.6.3 Comments

The effective enforcement of the reporting rules requires a regulatory agency, the SECT. This helps to maximise the use of scarce qualified professional accounting personnel, facilitates compliance with extant requirements, and educates enterprises regarding the need to provide adequate financial and non-financial information. The enforcement mechanism may differ from that of other countries which have a greater number of well-trained accounting professionals so that regulators can allow the private sector (e.g. stock exchanges and professional accounting bodies) to play a more active role in setting and enforcing financial reporting policies. This section shows the strong US influence on the stock market regulation in Thailand, although there was no formal occupation or colonial history by any country.

3.7 Accounting Regulation

3.7.1 Background information

Accounting in Thailand can be distinguished as two stages of development. The first development stage was prior to the accounting reform in 2000. The second stage of development started from the enforcement of the Accounting Act 2543 (2000), including the Draft of the Accounting Profession Act that was approved by the

House of Representatives on 15 October 2003 and forwarded for consideration by the Senate. The Senate resolved to approve it in principle on 27 October 2003 (Nukbunchee, 13 November 2003). The crisis has also influenced the reform of Thailand's accounting structure.

The principal agencies for regulating accounting practices in Thailand are the ICAAT, Board of Supervisory of Auditing Practices (BSAP) of Ministry of Commerce, SECT, SET, and BOT. Before reforming accounting regulation by promulgating the Accounting Acts, the Department of Business Development (DBD) had duties and responsibilities related to business accounting. These responsibilities were control of business accounting, issue of licenses for certified auditors, improvement of accounting and auditing techniques and amendment of the laws and regulations in line with the situation, training in accounting, auditing and consultation, and giving advice on accounting to auditors and accountants (DBD, 2002). Table 3-2 presents a list of accounting regulations and the main purpose of each.

Name	Main purpose	Date
Proposed Accounting Profession Act (Draft 2003)	 Will establish the "Accounting Profession Council" Will allow the professional community to take care of its professionals 	Draft
Civil and Commercial Code, Book III (1914 amended in 1929)	Private Companies Law	1914/1929
Public Companies Limited Act B.E. 2535 (1992)	Public Companies lawFinancial reporting requirements	1992
Auditor Act B.E. 2505 (1962)	• Established the BSAP which has the power to regulate the auditing profession.	1962
Accounting Act B.E. 2543 (2000)	 Defines the responsibilities of accounting preparers and management. Gives legal force to accounting standards Qualifications of accountants Sets greater penalties for any involvement in malpractice, both fines and imprisonment Sets out financial statement requirements 	2000

 Table 3-2: List of Thai accounting regulations

3.7.2 Accounting laws

3.7.2.1 Prior to the Accounting Act B.E. 2543 (2000)

The first promulgated accounting law in Thailand was the Accounting Act B.E. 2482 (1839). The objectives of this Act were: (1) to harmonise accounting practices for the different kinds of company sectors (2) to protect shareholders' interest; and (3) to facilitate and enhance justice in levying a tax. This Act was first adjusted in 1843 and later revised in 1972 by promulgating the Revolutionary Council's Announcement No. 285: Accounting (RCA 285). Change in accounting law are relatively infrequent in Thailand. Detailed rules are set separately but within the law and called 'Ministerial Regulation'.

However, this announcement was considered inappropriate due to the significant changes in the accounting environment and internationally current practices. Therefore, in order to upgrade Thai accounting laws, the new Accounting Act B.E. 2543 (2000), was promulgated and superseded the RCA 285.

3.7.2.2 The Accounting Act B.E. 2543 (2000)

This Act attempts to make clear the responsibilities of accounting preparers and management. The clarification is expected to bring about better disclosure of information. The Act requires financial statements to be prepared in accordance with accounting standards. The Act also gives legal force to the accounting standards as pronounced by the ICAAT and approved by the MOC. The qualifications of accountants are also tightened under the new law. It provides for greater penalties for any involvement in malpractice, both fines and imprisonment. This is expected to help the financial systems of Thailand to become more transparent and meet international accounting standards. The former accounting objective of the formal Act was only a procedure to meet legal requirements or tax calculations. The main objectives of the Accounting Act BE 2543 (2000) are to help improve financial standards and business management. Company executives can make better business policy decisions as well as attract foreign investors.

3.7.2.3 Draft of the Accounting Profession Act

The Draft of the "Accounting Profession Act" was approved by the House of Representatives on 15 October 2003 and has been under consideration by the Senate (ICAAT, 2003). The government has approved in principle the institutional framework for setting standards and regulating the profession. The early Draft of this Act proposes transfer of power to enforce professional standards from the government to professional bodies (Trevellato, 2002). But, this Act has been considered important to the country's economy as a whole so cannot be independently self-regulated like other professions (Prachachart, 12-15 June 2003). The latest Draft of this Act approved by the House of Representatives proposes establishing the "Accounting Profession Council" as a legal entity. This will allow the professional community to take care of its own professionals. However, the Accounting Profession Council will be monitored and supervised by the "Regulatory and Supervisory Board", which is the governmental authority. Members of the Board will consist of representatives from the government, private sector, and accounting profession, and will be chaired by the Permanent Secretary of the Ministry of Commerce (in the Draft of the Accounting Profession Act, 27 October 2003).

Under the Accounting Profession Act, the Accounting Profession Council will appoint the members of its own Management Board, the Thai Accounting Standards Board, Ethical Standards Board, and the Boards for each branch of accounting services for considering or operating in special accounting issues. It will also have the full power to grant, revoke or suspend licenses of certified auditors who fail to uphold required professional standards; and it will oversee professional accountants.

3.7.3 Companies and Company Law

3.7.3.1 Companies

Limited companies can be categorised as private or public. Private companies are either locally owned, or have international connections. The majority of locally owned businesses, even very substantial businesses, are still family-owned or controlled by a relatively small number of shareholders (Lawler *et al.*, 1997). Corporate financing has thus been mainly through borrowing, and, in the main, borrowing from banks (Tay, 1994).

3.7.3.2 Company Law

Private companies are subject to the Civil and Commercial Code, Book III (1914 as amended in 1929) which contains some evidence of the influence of the UK. To a lesser extent, the Code draws upon elements of Japanese and German code law (Craig and Diga, 1996). Public companies are subject to the Public Companies Limited Act B.E. 2535 (1992). Both laws are administered by the MOC. The Public Companies Limited Act B.E. 2535 (1992) is a part of the government's efforts to develop the Thai equity market.

3.7.3.3 Financial Statement Requirements

Ministerial Regulation No. 2 B.E. 2519 (1976) contains the minimum disclosures to be made in the balance sheet and profit and loss account of various enterprises. It was the first Thai legislation to have a direct impact on financial reporting. But, currently, financial statements are required by the Accounting Act (2000). Under the Accounting Act B.E. 2543 (2000), the DBD has introduced new formats for financial statements and requires mandatory financial reports, which are effective for accounting periods subsequent to December 31, 2001. These reports consist of twoyear Comparative Balance Sheets, two-year Comparative Income Statements, twoyear Comparative Statements of Change in Equity or a Comprehensive Income Statement, and two-year Comparative Cash Flow Statements, only in case of Public Companies (The Accounting Act, 2000). The financial reports of companies including companies' annual reports, and other reports, are kept by the DBD of Ministry of Commerce, and are available to the public (DBD, 2002).

3.7.3.4 Publication Requirements

(1) Annual reports

The Public Companies Act (1995) requires the production of an annual report together with a disclosure report of additional information (Form 69-1) and information on operational and financial structures that is price sensitive and/or affects shareholders.

(2) Quarterly reports

Listed companies in the SET must submit reviewed quarterly financial statements, including a consolidated statement if there are subsidiary companies, to the SET within forty-five days of the end of each quarter. The quarterly reports must be reviewed by the certified auditor (SET, 2003).

(3) Additional information

For listed companies, the SET has also instituted requirements for financial statements to be audited by CPAs who are approved by the SET and disclosures of various matters (disclosure requirements: form 56-1) to investors (SET, 2002). In principle, disclosures are required at almost the same level as in the US (Praditsmanont, 2002). Financial disclosure in Thailand is a recent development when compared with financial disclosure in the US. Further, while there have been developments in financial disclosure requirements, there are few specific requirements for non-financial disclosure. However, the SECT, SET, and BOT have shown an interest in this area by providing guidelines, instructions and policies for corporate government and reports (Jaikengkit, 2002).

3.7.4 Tax Law

The Revenue Code outlines regulations for the imposition of taxes on income. Accrual accounting is used for tax purposes in Thailand. The resulting tax profit may differ from the accounting profit because the tax code is intended to generate revenue for the government in a manner consistent with specific social and economic goals, while financial accounting information is intended to be useful to investors, lenders, creditors and shareholders. The starting point is the reported accounting profit modified by specific aspects of tax law.

Overall, tax legislation has not affected financial reporting directly. There is no requirement that tax-reporting procedures be followed for financial reporting purposes. In contrast, company laws and securities laws directly address financial reporting for companies (Craig and Diga, 1996).

3.7.5 Audit

The government enacted the Auditor Act B.E. 2505 (1962). The Auditing Act established the Board of Supervision of Auditing Practice (BSAP) which has the power to regulate the auditing profession. The BSAP is a governmental agency under the MOC. The BSAP determines the qualifications of persons seeking registration as public accountants. Statutory auditors are appointed by shareholders at their annual general meeting and must be approved by the SECT for publicly listed companies and by the BOT for banks and finance institutions. The ICAAT promulgates auditing standards, practices and procedures. The pronouncement must be approved by the BSAP to become generally accepted by the accounting profession. Most auditing standards follow the ISA (ICAAT, 2002). Under the Draft of the Accounting Profession Act, its duties and responsibilities will transfer to the Accounting Profession Council (The Draft of the Accounting Profession Act, 27 October 2003).

3.8 Thai Accounting Development

To date, outside knowledge of accounting development in Thailand has been very limited. Only a few studies can be seen to date such as the study of accounting education and the accounting profession (e.g. Ninsuvannakul, 1973, 1988; Akathaporn *et al.*, 1993), governmental accounting (Henry and Attavikamtorn, 1999), accounting disclosures (Priebjriwat, 1992), social accounting disclosure (Kuasirikun, 1998). Most accounting research publicly available about Thailand is capital market-oriented, which usually causes problems since accounting numbers do not reflect the real picture of companies (Sitchawat and Pongwan, 2000). Sitchawat and Pongwan (2000) suggested that these problems should be given more attention and accounting research should be more focused on the problems of rules or standard setting and implementation.

More recently, several researchers (e.g. Saudagaran and Diga, 1997a, 1997b, 1997c) have paid more attention to studying accounting in Thailand rather than other developing or ASEAN countries with particular regard to accounting regulations. Although these provide a descriptive analysis of accounting in Thailand, empirical work on accounting standards and practices in Thailand is still needed.

3.8.1 Accounting systems: from a macro to a micro approach

Saudagaran and Diga (1997c) indicated that accounting in Thailand has adopted a macro-user-oriented approach. Moreover, accounting regulations in Thailand have traditionally preferred a more conservative, creditor-oriented, and tax-driven accounting system broadly similar to the accounting system in Japan and Germany.

However, in recent decades, the securities market has gained in importance as a source of capital in Thailand and corporate financial reporting has become a key policy issue. Tay (1994) suggested that the main factor which has influenced financial reporting in Thailand has been the development of the equity market. This has been an important part of the government's overall economic strategy. The evolution of the Thai financial environment has also led to the accounting system in Thailand gradually coming to resemble a micro-user oriented accounting system. The growth of securities in Thailand has spurred direct government involvement in regulating the market to respond to increasing demands for greater transparency in financial reporting. The development in accounting regulation indicates that Thailand has moved towards a regime requiring more extensive financial disclosures based on standards widely accepted in the UK and US (Saudagaran and Diga, 1998). The strong regulatory endorsement of standards set by the IASC for domestic use affirms further the decisive shift towards a micro-user oriented accounting system.

3.8.2 Accounting Profession

3.8.2.1 Professional accounting body

The accounting profession was only formally recognised in 1962, when the Auditor Act B.E. 2505 (1962) was passed. However, it has a relatively high standing in Thailand, especially since the important role of accounting and auditing in the development process has become acknowledged. Established in 1948, the Institute of Certified Accountants and Auditors of Thailand (ICAAT) was the first professional body of accountants and auditors (ICAAT, 2002). ICAAT is an incorporated association similar to a club but in practice it wields a lot of power over the conduct of accountants and auditors. Its executives normally sit in the BSAP. All Thai

accounting and auditing standards and ethics are initiated by the ICAAT and routinely supported by the BSAP (Praditsmanont, 2002).

The ICAAT is responsible for developing TASs and soliciting public hearings (ICAAT, 2002). The ICAAT also organises conventions and seminars for the general public, and publishes a quarterly journal called the *Accountants Journal* (ICAAT, 2002). Membership of the ICAAT is open to those who possess either a degree in Accountancy or some other diploma or certificate which the ICAAT recognises as being equal in status to a Bachelor degree in accountancy with Thai nationality. In December 2003, the ICAAT has about 8,400 members working in both the public and private sectors (ICAAT, 2003). Only a few are authorised auditors (Praditsmanont, 2002). This may be because the ICAAT membership is not a requirement for practice in Thailand. The lack of incentive for qualified persons to join the ICAAT is a part of the obstacle hindering development of the accounting profession.

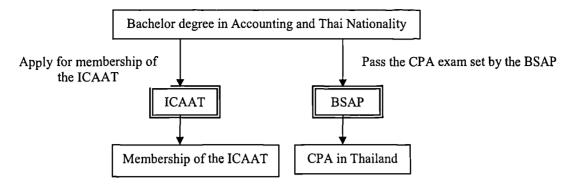
3.8.2.2 Professional accounting education and training

An accounting course was first offered at Thammasat University in the Master of Science in Economics programme in 1935. Three years later, the Department of Accountancy was established in that university (Ninsuvannakul, 1988). Since then almost every state university has a Department of Accountancy providing an accounting course.

Limited proficiency in English is another obstacle to developing national accounting standards and understanding the accounting literature. Many universities provide a Master programme in Accounting taught in English to assist understanding of complicated accounting knowledge and to stimulate accounting research. Currently, a Ph.D. programme in Accounting is operated in universities.

To become a Certified Public Accountant of Thailand, it is necessary to have a Bachelor degree in accounting, to have the practical auditing experience for a period of approximately two years and to have passed the exam of the BSAP of Ministry of Commerce (see 3.8.2.3). Figure 3-3 illustrates the path to becoming an ICAAT membership and a CPA in Thailand.

Figure 3-3: The Path to becoming an ICAAT membership and a CPA in Thailand



3.8.2.3 Role of the government

The Thai government plays an important role in the accounting profession through the MOC. Under the Auditor Act 1962, the MOC registers, issues, and revokes CPA licences. The BSAP sets the rules and CPA exams. This Act, however, is regarded as an obstacle to professional accounting development because some regulations are considered inappropriate for current economic expansion and growth of international trade. The Auditor Act sets only the rules for auditors while accounting services have various types of services (Finance and Banking, 2002). It will be repealed and replaced by the proposed 'Accounting Profession Act' (Sitchawat and Pongwan, 2000). This Act will allow the professional community to take care of its own professionals under regulation and supervision by the governmental authority (Krungthepturakij, 2003)

3.8.3 US influence on accounting concepts and practice

Accounting theory and practice in the US has had a major influence on accounting education in Thailand, perhaps because many Thai instructors have completed their graduate studies in the US (Akathaporn *et al.*, 1993). In addition, most universities in Thailand have arranged several cooperative programmes with American Universities but rarely with European Universities. Visiting professors from the US help to teach and design graduate programmes in business. Another reason is that many American companies have located branches and subsidiaries in Thailand, which have to apply US GAAP when preparing financial statements in order to report to parent companies in the US (Ninsuvannakul, 1988). The SGV's (1984) survey concluded

that Thailand was influenced to various degrees by US accounting regulations in a similar as were Indonesia and the Philippines. Financial reporting requirements by the Stock Exchange of Thailand follow the US practices (Praditsmanont, 2002).

3.8.4 Influence of international organisations on accounting

International organisations have been criticised for their influence on the accounting development of developing countries (Saudagaran and Diga, 1998). These included the influence on domestic policy exerted by multilateral lending institutions, such as the World Bank and the ADB and during the Asian financial crisis in 1997, the IMF. Each of these organisations requires greater transparency in financial reporting regulation and practices (Saudagaran and Diga, 1998). The World Bank requires its borrowers to use IASs (Nobes, 1998). Thailand is facing an increasing need for accountability to its people, investors, creditors and international agencies for the strategies it is pursuing during economic recovery (Henry and Attavitkamtorn, 1999; Saudagaran, 2001: 162). There has been a growing appreciation of the fact that financial reporting is a vital infrastructure requirement for the growth of the capital market and economic development (Saudagaran, 2001). Obtaining financial loans from the IMF, Thailand promised IMF to introduce transparency by developing accounting, external auditing and disclosure standards more in line with international best practices (IMF, 1998). The World Bank is involved in a long-term project to enhance accounting development in Thailand, in particular the development of accounting education (Saudagaran, 2001: 181). Moreover, the World Bank granted Economic and Financial Adjustment Loans (EFAL I and II) to Thailand to strengthen the competitive foundations of the economy and to track reforms in the financial and corporate sectors including setting sound accounting and auditing standards (World Bank, 2001). These may influence the Thai Accounting standard setting policy, which is based mainly on IASs.

3.9 Local Cultural Values in Thailand

Thailand has three main sets of indigenous values that more or less affect the attitudes and behaviour of Thai people. These are indigenous Thai values (3.9.1), Buddhism values (3.9.2), and Chinese business values (3.9.3). Moreover, to gain a

better understanding on the Thai culture, this section discusses the characteristics of Thai people (3.9.4) in terms of cultural values.

3.9.1 Thai values: Thai culture and behavioural patterns of individuals and groups of Thai people

Na Talang (1997), a scholar of Thai culture and head of the Thai government's National Cultural Commission, defines culture as *'the system of thought and behaviour of a particular society - something which is dynamic and never static'*. Talang and other world culture experts agree that it is paradoxical to try to protect a culture from foreign influences, realising that culture cannot exist in a vacuum. Culture evolves naturally as outside influences undergo processes of naturalisation. Rohitratana (1998) supports the view that Thai values shape and control the direction of working in Thai work places because no system is run in a vacuum and this system is run by people who are influenced by the perception and attitude from their own culture.

In an analysis of Asian cultures, Pye (1985) points out that the continuing strength and authority of family and lineage in Asia are a principal foundation of these attitudes so that Asian people continue to accept the obligations of deference towards paternal authority and sacrificing individual interests for collectivism. Boyle (1998) supports the view that to understand the Southeast Asian cultures there are at least three main sets of cultural characteristics, which influence the behavioural patterns of individuals and groups of people in Asia in general as following; (a) hierarchy and power, (b) patrons and client relationship, and (c) conflict and 'face'. To understand Thais in particular, specific characteristics of Thai culture are added to Boyle's framework by many Thai and foreign authors. These cultural characteristics are discussed as follows:

(a) Hierarchy and Power: 'Sakdina'

The first set of cultural characteristics relates to a strong desire for 'Paternalistic Authority' and a compulsion for dependency and loyalty to a group. These characteristics are reflected in the strongly hierarchical nature of society and, as a consequence, of social, political, and bureaucratic institutions. Thus, power and authority flow downward through a hierarchy of relationships, whereas deference to

authority flows upward. People are keenly aware of their relative place in the hierarchy and of their status vis-à-vis others, and deference is commonly accepted by and granted to people of higher status. Maintaining and enhancing one's status is a principal motivation factor, because a person's power and influence rises or falls in concert with it (Pye, 1985).

Many Thai and foreign scholars (Vichit-Vadakan, 1989; Nakata and Dhiravegin 1989; Wedel and Wedel, 1987; Girling, 1981) explain the patterns of contemporary social and political relations in Thailand. In many respects, these patterns were established over the seven centuries of absolute monarchy before the 1932 transition to a constitutional monarchy. The hierarchical 'Sakdina' system assigned stratified ranks to all males according to an individual's relationship by blood or service to the king, and determined each individual's rights, wealth, political power, and responsibilities to the state and the rest society. Status and deference remain strong and pervasive organisation principles in contemporary Thai social relationships. Thais are prone to exercise absolute power if they can; to defer, obey and submit to those in power; and to seek to belong to groups forming around a leader or patron with greater power or wealth. As a consequence in government, lower-ranking officials have difficulty standing up to higher-ranking officials, even those from another ministry, and special requests from higher-up for 'consideration' or 'cooperation' are difficult to refuse even though they evidently hide ulterior motives (Holmes and Tangtongtavee, 2003: 17).

(b) Patron-Client relationships

The second set of traits refers to the tendency to cultivate and rely on feelings of obligation and indebtedness in personal relationships. This is partly as a reflection of the urge for paternalistic authority, dependency, and loyalty to collectivism and partly because, in such structured societies, personal relationships are relied on for getting things done. These relationships often take a patron-client form where the patron provides protection, security of position and income, social connection, or economic and other opportunities in exchange for deference, loyalty, support gifts, or labour from a client. These relationships hold together and give structure to formally designated bureaus or offices, link together different principal figures along lines that

may or may not follow the formal hierarchy of an organisation, and create allegiances that can strongly influence decision-making and the distribution of power and its benefits. In addition to these relationships established and nurtured for specific functional reasons, family, religious, ethnic, and educational connections play a more diffuse but important role in establishing bonds of trust and goodwill, which facilitate communication, cooperation, and gaining personal opportunities and advantages (Boyle, 1998).

According to hierarchical and paternal '*sakdina*' system in the past, the modern form of the patron-client relationship is more limited and focused on specific services than the comprehensive '*sakdina*' system was several centuries ago. Clients may see various patrons, whose spheres of influence differ, and the patron-client exchange tends to be economic, although political loyalty and support can also be mobilised in times of need (Vichit-Vadakan, 1989). These relationships are established on a very personal basis, because familiarity is considered to bring goodwill and trustworthiness; people outside one's 'circle' tend not to be trusted, and those inside are protected (Nakata and Dhiravegin, 1989). More generally, 'personalism' is one principle by which favours are granted, requirements are waived, and tedious procedures are bypassed (Vichit-Vadakan, 1989). The reliance on personal relationships is also evident in the potential arena where groups coalesce around the initiative of certain personalities rather than around guiding systems, ideologies, or principles (Nakata and Dhiravegin, 1989).

(c) Conflict and 'Face'

The set of traits concerns the compulsion to contain inner feelings, to avoid any overt criticism, conflict, disagreement and controversy, and to conduct all interpersonal relations in a smooth, unthreatening manner. Self-control is considered a pre-eminent virtue. Personal emotions should be hidden with the social graces, flawless etiquette, and perfect manners. Therefore, the Southeast Asian style of dealing with unpleasant or even dangerous situations is avoidance and silence, repressing emotions in the hope that the problem will go away if matters are smoothed over. Related to maintaining self-respect and status, and to avoiding conflict and embarrassment, is the importance of saving or gaining face. When face is threatened, the substantive

matter at the heart of a disagreement can quickly raise importance as attention turns to avoiding embarrassment for all involved (Boyle, 1998).

Rungrengsuke and Chansuthus (1998) point out that face is very important to Thais. Komin (1990) supports the view that, for Thais, face is identical with ego. They indicate that the perceptions of conflict and face between Western and Thai people are different. The Western and Thai people evaluate their 'faces' in different degrees. Moreover, for Thais, face is related to conflict. French (1988) supports the view that face appear to be closer to a basic need in Thailand than in Western cultures. For Thais, face is the other value influencing relationships among Thais. Thais are generally keen to avoid conflict, not prone to violence, patient and tolerant towards injustices, and modest, considerate and averse to criticising others in their presence (Nakata and Dhiravegin, 1989). They strive to achieve interpersonal harmony, relying on the social graces to achieve smooth face-to-face interactions and disguising or suppressing true feeling, aggression, and disagreement with others (Vichit-Vadakan, 1989).

(d) Considerate: 'Krengjai'

'Krengjai' (think of other's feeling, considerate, to fear to approach, to be disinclined to disturb or offending) is the most frequent behaviour that Thais express in family, office, school and public. This set of actions is curious to many foreign managers because Thais rarely show assertive actions. The reason behind that calm behaviour is 'krengjai'. A well-socialised Thai is always afraid to annoy other persons. Traditionally, Thai children are taught to consider others' needs and feelings before their own. This makes Thais less assertive and in many cases seems to be passive and inactive. The persons who lack krengjai are regarded as aggressive and selfish. In a work place, Thanasankit and Corbitt (2002) explain that 'krengjai' behaviour can be observed by all superiors, equals and inferiors and includes intimate relationships between husband and wife and between close friends. The only differences are the degree of 'krengjai'.

3.9.2 Buddhism values

Approximately 95% of Thai citizens are Theravada Buddhists. To a large extent, Thai characteristics find their roots in Buddhist principles, which pervade Thai life, especially the 'middle path' as known as 'machima' (Pali) or 'sai klaang' (Thai), which prompts Thais to compromise rather than hurt another's feeling through criticism, disagreement, or a decisive act. Exercising 'sai klaang' requires achieving and maintaining balance between two central yet opposing social values- 'krengjai', being considerate or reluctant to impose on others, and 'jing jai', being sincere in one's relationships and straightforward in one's dealing with others. Balancing these two values requires self-control and maintaining the presence of mind, even under stress, to think first and consider all potential consequences before acting (Nakata and Dhiravegin. 1989).

3.9.3 Chinese business values

Lawler (1996) mentions that Thailand is distinct from many of its neighbours in that it is much less diverse with respect to ethnic and religious differences. This is especially the case in comparison to the other growing economy in the region (i.e. Malaysia, Indonesia, and Singapore). Pyatt (1996, 2003) supports the view that Chinese in Thailand or Chinese-Thai do not practise traditional Chinese Confucian concepts as Chinese do in other Southeast Asia countries. They are assimilated with Thais and practise local Thai values instead.

At present, Thais and Chinese have mixed in many ways. Basically, all those of Chinese descent go to Thai school and speak Thai in their daily life and identify themselves as Thai. Religiously, many of Chinese descents practise Buddhism and, for men, they also become monks temporarily or permanently in the same way as Thai men do by Thai tradition. Economically, persons of Chinese descent control major economic activities not only in Thailand but also join other overseas Chinese in Southeast Asian countries and establish an overseas Chinese network to control these regional economies. For these reasons, they also have sufficient power to take part in many political activities such as funding for local politicians, running an election for themselves or their representatives, becoming members of parliament or ministers or even prime ministers, and funding major political parties.

3.9.4 Characteristics of Thai People

Hofstede (1984) surveys different business cultures in various countries and finds that in the case of Thailand, Thai people are ranked high (21st out of 53rd countries)

in the *Power Distance* dimension, the extent which a society accepts the fact that power in institutions and organisations is distributed unequally. Thai people are also ranked very high (41st out of 53rd countries) in the dimension of *Collectivism*, which is characterised by a tight social framework in which people distinguish between ingroups and out-groups.

However, it is widely accepted that cultural contexts are dynamic and changing over time. In the latest cultural study by Klausner in 2000s (2002: 103), after his 40 years of experience in Thai cultural study, he concludes that 'the contours of Thai culture are being slowly but surely, reshaped. The traditional markers, signals and signposts that once so clearly pointed the way to social predictability and the acceptance of time-honoured hierarchical and authoritarian structures are now being shifted about, redrawn and, in some cases, obliterated.'

He points out that the Thai younger generation are westernised and socialised by either local or overseas education, including other informal social learning. They are more assertive and tend to believe in individualism and egalitarianism. It seems as if the basic patterns of Thai culture, such as conflict avoidance, collectivism and compliance with authoritarianism that were described during the 80s-90s by many writers (Cooper and Cooper, 1982; Hofstede, 1991; Vichit-Vadakan, 1989), as a set of guidelines for foreigners to understand Thai behaviour, are almost obsolete. This applies especially for the new generation, the educated and the middle-class, who live in Bangkok and other big cities.

It is unsurprising that Thai society has been changing. During the economic boom of the 80s-90s, many Thai parents sent their children to study abroad. These people came back with western education and also adopted and adapted western style in their work and lifestyles simultaneously, in Thailand, the country where the freedom of media is considered one of the highest in Asia. The new generation, therefore, who grew up in more recent years also shares the same so-called 'modern, westernisation, Americanisation and globalisation' experience with those in western countries. These reasons bring a new pattern of thought to a new generation, especially, the urban middle class (Klausner, 2002). Although forty years of industrialisation seems to be a long period in one's lifetime, for Thailand, in comparison with her 700 years history as a nation, it is not very long. At least, it is not long enough to change the ideology of 'all' Thais to be fully industrialised, materialised and capitalised. In fact, by geographical location, Thai culture is the result of mixing multi-cultures from the surrounding superpower countries year after year; (1) religion, adapted from the Indian continent since an early stage of the country, such as Buddhism and Hinduism; (2) local business practices, adapted from Chinese through its history; (3) large organisation management, public administration practices, governmental bureaucratic system, educational system, socio-economic and political formats and modern life styles, adopted and adapted from the West (i.e. Anglo-Saxon culture, mainly English during Victorian times and mostly American after the World War II until present); and finally (4) local values, developed from the regional and indigenous animism beliefs² (Klausner, 2002).

3.9.5 Comments

This section has described the Thai local cultural values, which are Thai values, Buddhism values, and chinese business values. The local values affect behaviour and attitude of local people. Understanding these values will assist in interpretation of findings. Particularly, these values also affect people's attitudes towards setting accounting standards, they will also explain the perception of people towards the adoption of IASs in Thailand.

3.10 Thai Accounting Standards

3.10.1 Influences on Accounting

Thailand is unique among ASEAN countries in that there has been no wholesale adoption of the accounting standards promulgated by other professional bodies, whether national or international (ICAAT, 2003). Gray *et al.* (1984: 23-4) indicated significant IASC influence, and moderate UK influence on Thai financial reporting

² Webster's 1913 Dictionary

Definition: \An"i*mism\, n. [Cf. F. animisme, fr. L. anima soul. See {Animate}.]

The belief that inanimate objects and the phenomena of nature are endowed with personal life or a living soul; also, in an extended sense, the belief in the existence of soul or spirit apart from matter. - Tylor.

practices, while Saudagaran and Diga (1997c) suggested that the Thai accounting system drew from various countries. Gaining widespread domestic acceptance to use the accounting standards of any one country would therefore be problematic. Further, ICAAT has considered FASB and AICPA pronouncements. As a consequence, audit reports are couched in terms of 'fair presentation', 'generally accepted accounting principles', and 'generally accepted auditing principles'. These signs indicate TASs, at least are firmly within the Anglo-American tradition of accounting, in contrast to the more Franco-Germanic disposition of Thai Laws (Tay, 1994).

Thailand first made use of IASs in 1987 when it issued TAS 6, 'Revenue recognition', based on IAS 18. Prior to this, accounting pronouncements by ICAAT were influenced by US and UK standards (Saudagaran and Diga, 1997c). As a result of the crisis, pressure for full adoption of IASs was made in 1998. In early 1998 the ICAAT critically and carefully reviewed its long-standing procedures for issuing accounting standards and decided that TASs should continue to be based on, but not totally adopt, IASs (ICAAT, 2002). TASs have been influenced by IASs and US GAAP (Graham and King, 2000). However, it was argued that it would be better to adopt either IASs or the US GAAP because this would make interpretation of financial statements easier for foreign investors. Many accounting issues are not covered by IASs, so the US GAAP is taken as a guide to treat the same issues. The US GAAP is only considered when an IAS does not provide for accounting solutions. Therefore, without considering the US GAAP as an alternative in certain situations, growth of the Thai accounting profession will be retarded (ICAAT, 2000). This will also undermine the country's capital market development by not providing reliable and credible financial information to both domestic and foreign users.

3.10.2 Setting Thai Accounting Standards

Thai accounting standards are formulated by the ICAAT. In 1999, the ICAAT issued ICAAT Announcement No. 010/2540-2542, "Policy of setting TASs" indicating that TAS would be based on IAS and if there is no IAS in that accounting topics, ICAAT would set up TAS in accordance with US GAAP. Under the Draft of the Accounting Profession Act (see 3.7.2.3), the formal Board for accounting standard setting (namely, the Thai Accounting Standards Board) will be set up and become

responsible for setting and developing national accounting standards and financial reporting. This Board will take over the responsibilities of the ICAAT.

3.10.3 Existing Thai Accounting Standards

Before the crisis in 1997, thirty-one TASs were issued. Most of those were based on IASs and US GAAP. Between 1998 through 2000, there were many issues of standards. The standards issued within these two years covered almost all of the IASs as then issued by the IASC. There were only a few standards missing, mostly not relevant to the Thai economy, e.g. standards on hyperinflation accounting and the effects of changing prices (Praditsmanont, 2002).

In December 2001, the ICAAT issued an announcement that exempted non-public companies from adopting the following seven accounting standards: TAS 24, *Segment Reporting;* TAS 25, *Cash Flows;* TAS 36, *Impairment;* TAS 44, *Consolidation;* TAS 45, *Equity Accounting;* TAS 47, *Related parties;* and TAS 48, *Financial Instruments.* Non-public companies could elect to adopt these accounting standards voluntarily for financial reporting purposes (IAS Plus, 2003b).

During 2002, the ICAAT issued a draft accounting standard for Agriculture. The exposure draft was based on IAS 41, *Agriculture*. This standard has not been finalised yet (ICAAT, 2004). By October 2003, the ICAAT had issued a total of 56 accounting standards, of which 29 were currently effective, nine standards were not yet required by Thai Law, and 18 standards had been superseded (IAS Plus, 2003). All nine unapproved TASs, awaiting MOC approval, were later withdrawn by the ICAAT from the MOC's consideration³. These accounting standards had been awaiting the outcome of a review by the ICAAT.

Overall, TASs are based on IAS updated versions at the time of consideration with some minor modifications. The minor modifications are in the area of limiting alternatives of choice (Jaikengkit, 2002). However, if there is no pronouncement by the IASC/IASB, TASs follow the US GAAP, such as accounting for trouble and restructured debts (Praditsmanont, 2002). The agenda of the ICAAT in setting TASs

³ Under the Accounting Act B.E. 2543, TASs must be approved by the Ministry of Commerce in Thailand and placed into law before companies are required to adopt such standards.

is based on the relative importance of the issues and the need for the standard. TASs will be revised in conformity with IASs where possible (ICAAT, 2002). Therefore, it is possible TASs may lag behind the IAS updated versions. Appendix 3A presents existing TASs issued in December 2003 by the ICAAT compared with existing IASs.

3.10.4 Opposition to new TASs incorporated from IASs / the US GAAP from accounting practitioners

After the financial crisis, many TASs were established. The ICAAT has faced problems in implementing these accounting standards because of opposition from accounting practitioners. Members of the Federation of Thai Industries, the Thai Chamber of Commerce, and the Thai Bankers' Association protested against the enforcement of the standards which they claimed were inflexible (*Bangkok Post*, 2000). These three industry associations asked regulators to delay implementation of the measure for two years and to review nine different standards. As a result, these standards were later withdrawn by the ICAAT for reconsideration (see also 3.10.3). Other complaints from business include difficulties in assessing the fair market value of assets and how they should be recorded in accounts (*Bangkok Post*, 2000).

3.11 Summary and Conclusions

This chapter has explained how the Thai accounting environment influences TASs and practices. Thailand has selectively adopted its legal system, rather than being influenced by historical incidents. This also applies to accounting because the Thai accounting standard setting policy is based on and similar to IASs. This policy provides some room for the Thai standard setter to choose what is suitable for local environment.

Economic development reveals how governmental policy influences accounting. There is close involvement of government in standard setting process. Agriculture is relatively important to the Thai economy. Financial reporting on agriculture is also considered important in order to provide relevant information for the macro and micro levels of economic decisions. In particular, liberalisation of agricultural markets has increased the need for more relevant accounting information and high quality financial reports. In addition, multinational corporations are paying more attention to investments in this sector. All these factors have created an urgent need to set an accounting standard for agriculture. However, development of the Thai capital market has probably been the most important factor in the development of Thai financial reporting.

In other developing countries, cultural factors have been viewed as obstacles to accounting development and Thailand is likely to face a similar problem on account of its accounting subculture. There may be resistance to Thai accounting standards incorporating IASs and accounting regulations under accounting law and Stock Market requirements that include many disclosure requirements and higher skills in accounting.

The influence of international organisations has also been important for Thai accounting, particularly that of the IMF after the Asian economic crisis in 1997. In return for financial assistance the Thai government was committed to improving the quality of TASs in compliance with international best practices. This may have affected the decision to base Thai accounting standards mainly on IASs in order to develop TASs in line with international best practices.

The discussion of Thai accounting development in terms of the accounting system, accounting profession and education, has provided insight into the external influences on Thai accounting development. The US seems to be the strongest influence on Thai accounting, in particular on the regulation of listed companies as a result of capital market development. Further, there is strong evidence that accounting education is based on US accounting principles and practice.

The IASB is the main influence on Thai accounting standards in order to move towards internationally accepted accounting principles. Accounting regulation has been changed to support capital market development. This includes the enactment of Accounting Act B.E. 2543 (2000), the Draft of the Accounting Profession Act, which is still under consideration by the Senate, and stock market accounting requirements. These have all assisted development of Thai accounting, leading to a higher quality of accounting information, aimed to facilitate investors in the SET.

The chapter has contributed information to assist examination of the applicability of accounting standard setting theories to the context of Thailand and supported formulation of the research questions (see chapter 1, section 1.6.1) in relation to the Thai accounting environment and planning of the research methods. The material in this chapter will be used for discussion and interpretation of the results in chapters 7 to 10.

		Appendix 3A	ix 3A		IAS	Subject	TAS	
Source	Comparing LAC Source: ICAAT (2003)	S and 14	SS and LASS (December 2003)		IAS 3(AS 30 Disclosures in the financial	TAS 27	
IAS	Subject	TAS	Subject	Effective Date		statements of banks and similar		
IAS	Conceptual framework	TAS	Accounting framework		IAS 31		TAS 46	
IAS 1	Presentation and Financial	TAS 35	Presentation and Financial	1 Jan 2002		in Joint Ventures		
IAS 2		TAS 31	Inventories	1 Jan 1997	IAS 32	[AS 32 [Financial instruments: Disclosure and presentation	TAS 48	
IAS 3					IAS 32	LAS 33 [Earning per share	TAS 38	1
LAS 4					IAS 34	AS 34 Interim financial reporting	TAS 41	1
LAS 5					IAS 35	AS 35 Discontinued operations	TAS 54*	1
145 0	-				IAS 36	AS 36 Impairment of assets	TAS 36	. 1
IAS /	_	TAS 25	Cash flow statement	1 Jan 1994	IAS 37	LAS 37 Provisions, contingent	TAS 53*	
TAS 8	Net Prolit or loss for the	1AS 39	Net Profit or loss for the period,	6661 ng 1		liabilities and contingent assets		- 1
	period, Fundamental errors and		Fundamental errors and changes		IAS 38	Intangible assets	TAS 51*	- 1
第一日二日	changes in accounting policies	TACIA	In accounting policies	1 1.000	IAS 39	IAS 39 Financial instruments:	TAS 48	
語の言		+1 CV1	Research and Development costs	1 Jail 1990		recognition and measurement		- 1
I SA I	neet date	TAS 21822	TAS 21 & 22* Events after the balance sheet date	31 Dec 1991	IAS 40	IAS 40 Investment property		
I SAI	IAS II Construction contracts	1AS 800491	1AS 80497 Construction contracts	1 Jan 1988	IAS 41	IAS 41 Agriculture		
I AS I	IAS 12 Incorne taxes	TAS 56*	Income taxes	1 Jan 2007	SFAS		TAS 34*	
I S VI	IAS 14 Segment renorting	TAS 24	Segment renorting	1 Ian 1994	15,114			
	acount coportino	TAS 50*	9 minutes manuages				I AS I	
IAS 1	IAS 15 Information reflecting the	•					TAS 26	1
	effects of changing prices ⁺							
IAS I	IAS 16 Property, plant and equipment (1998 revisions)	TAS 32*	Property, plant and equipment	l Jan 1999	AICP	AICPA AICPA Industrial Audit and Accounting Guide: Audit of	TAS 42	
IAS 17	7 Leases	TAS 7 TAS 70	Hire purchase	28 Feb 1987 1 Ian 1000		Investment companies		
IAS I	IAS 18 Revenue	TAS 37	Revenue recognition	1 Jan 1999		Tunapproved LASS, pending MUC approval.	roval.	
IAS 1	IAS 19 Employee Benefits				+ I A Sa	⁺ I A Se have not hear considered for incompanying S	al Accounti	- " ·
IAS 2	IAS 20 Accounting for government	TAS 55*	Accounting for government	1 Jan 2004	Ninetee	Nineteen TASs superseded are TAS 1-6, 9-10, 12-13, 15	9-10, 12-13	- m
	grants and disclosure of government assistance		assistance					
IAS 21		TAS 30	The effects of changes in	1 Jan 1996				
LACO	Ioreign exchanges rates	TAC 42	toreign exchanges rates	1 1 2000				
	A S 22 DUSILIESS COLLIGATIONS	TAC 22	Dominess collibilitations					
L A C 7	IAS 24 Belated marty disclosures	TASAT	Delated martic disalocuras	1 1 120 2000				
No. of Concession, Name	AS 25 (Suberseded built disclosures	TAS 40	Accounting for investments	1 Jan 1999				
IAS 2	AS 26 Accounting and reporting by retirement henefit alars							
IAS 2	IAS 27 Consolidated financial statements and accounting for	TAS 44	Consolidated financial statements and accounting for	1 Jan 2000				
IAS 2	IAS 28 Accounting for investments in	TAS 45	Accounting for investments in	1 Jan 2000				
	associates		associates					
C S V I	IAS 20 Financial renorting in							

LAS	Subject	TAS	Subject	Effective Date
S 30	S 30 Disclosures in the financial	TAS 27	Disclosures in the financial	1 Jan 1995
	statements of banks and similar		statements of banks and similar	
	financial institutions		financial institutions	
S 31	S 31 Financial reporting of interest	TAS 46	Financial reporting of interest in	1 Jan 2000
	in Joint Ventures		Joint Ventures	
S 32	S 32 Financial instruments:	TAS 48	Financial instruments:	1 Jan 2000
	Disclosure and presentation		Disclosure and presentation	
S 33	S 33 Earning per share	TAS 38	Earning per share	1 Jan 1999
S 34	S 34 Interim financial reporting	TAS 41	Interim financial reporting	1 Jan 1999
S 35	S 35 Discontinued operations	TAS 54*	Discontinued operations	1 Jan 2006
S 36	S 36 Impairment of assets	TAS 36	Impairment of assets	1 Jan 1999
S 37	S 37 Provisions, contingent	TAS 53*	Provisions, contingent liabilities	1 Jan 2004
	liabilities and contingent assets		and contingent assets	
S 38	S 38 Intangible assets	TAS 51*	Intangible assets	1 Jan 2004
S 39	S 39 Financial instruments:	TAS 48	Financial instruments:	1 Jan 2000
	recognition and measurement		Disclosure and presentation	
S 40	S 40 Investment property *			
S 41	Agriculture *			
AS		TAS 34*	Accounting for troubled and	30 Sep 1998
,114			restructured debts	
		TAS 11	Allowance for accounts	1 Jul 1989
			receivable and bad debts	
		TAS 26	Revenue recognition for real	1 Apr 1994
			state	
CPA	CPA AICPA Industrial Audit and	TAS 42	Accounting for investment	1 Jan 2000
	Accounting Guide: Audit of		companies	
	Investment companies			
napp	Inapproved TASs, pending MOC approval.	oval.		

ig Standard Board, ICAAT. 1 TASs. 3, 15-20, 22-23, and 28.

91

TAS 45 •

IAS 29 Financial reporting in Hyperinflationary economics ⁺

CHAPTER 4

4. Accounting for agriculture, aspects of IASC/IASB organisation and definition of developing countries

4.1 Introduction

The purpose of this chapter is to address the first and second general objectives of this study (1.2.1 and 1.2.2) relating to adopting IASs in the particular case of a developing country. This chapter will focus on IASs and IFRSs, the IASC prior to 2001, the IASB after restructuring, and the role of developing countries. To evaluate the relevance of IASs to a developing country, it is essential to understand the development of the IASC/IASB and IASs/IFRSs. This chapter therefore discusses the development of IAS 41 chosen as the case study, focusing on the standard-setting process and involvement of the international business community, including standard-setting bodies from both developed and developing countries. Insights gained from the discussion will assist the research design and interpretation of research findings.

This chapter is organised as follows. International accounting standards and accounting for agriculture are discussed in 4.2 and 4.3, respectively. Issues related to IAS 41 are explored in 4.4. A definition of 'developing countries' is given in 4.5. Summary of the chapter and conclusions are provided in 4.6.

4.2 International Accounting Standards

International accounting standards are accepted as representing global accounting standards. IASs have been adopted in many countries around the world as their own, either without amendment or minor additions or deletions (IASB, 2003; Garrido *et al.*, 2002). The following sections focus on the IASC prior to 2001 and the IASB after restructuring to assist evaluation of how development of the IASC makes IASs relevant to developing countries.

4.2.1 International Accounting Standards

International Accounting Standards (IASs) were issued by the IASC from 1973 to 2000. The IASB replaced the IASC in 2001. Since then, the IASB has amended some

IASs and proposed to replace some IASs with new International Financial Reporting Standards (IFRSs), and proposed certain new IFRS on topics for which there was no previous IAS. IAS 1 in Improvements to International Accounting Standards in December 2003 defined IFRS as follows.

International Financial Reporting Standards (IFRS) are standards and interpretations adopted by the International Accounting Standards Board (IASB). They comprise: (a) International Financial Reporting Standards; (b) International Accounting Standards; and (c) Interpretations originated by the IFRIC or the former SIC.

4.2.2 IASC before restructuring

This section describes the structure of the IASC before restructuring in 2001 in order to provide background information on the IASC during the process of setting IAS 41, which was completed in December 2000. The members of the IASC at that time were all those professional accountancy bodies that were members of the IFAC. The Board comprised thirteen country members, appointed by the Council of the IFAC and up to four co-opted members, appointed by the Board itself, and mutually agreed between the IFAC and IASC. At least nine of the member countries were most significant in terms of the status and the development of the accountancy profession, or international commerce and trade. Further, preferably not less than three were from developing countries. In addition to Board members, four organisations had observer status at IASC Board meetings but did not have a vote (IASC, 2001a).

4.2.3 Former Steering Committees

Steering Committees were chaired by a Board Representative and usually had around six to eight members (four from Board member countries, one from a Consultative group organisation, and one or more members from other organisations). Most steering committees members were neither Board representatives nor members of their national standard setter. In appointing steering committees, the Board sought both a geographical balance and a mix of accountants in public practice, preparers, and users. The Board also aimed to ensure that steering committees had sufficient specialist knowledge of the topic under consideration (IASC, 2000a).

4.2.4 Funding of the IASC prior to 2001

The IASC depended primarily on financial contributions from its constituents for its operating expenses. The primary funding sources for the IASC were the International Federation of Accountants (IFAC), professional accounting bodies, and other organisations on its Board (Kenny and Larson, 1993). Moreover, funds were also contributed by companies, financial institutions, accounting firms, and other organisations (IASC, 2000a). The IASC also generated revenue from sales of its publications (IASC, 2000a).

4.2.5 Restructuring of the IASC

Carlson (1997a) argued that true accounting harmonisation was unlikely to be achieved unless alterations were made to the structure and powers of the IASC. In 1997, the Strategy Working Party (SWP) was formed to consider what the IASC's strategy and structure should be upon completion of the work programme agreed with the IOSCO (Street, 2002a; IOSCO, 2000). In December 1998, the SWP issued a Discussion Paper, Shaping the IASC for the Future, acknowledging the need for major structural reform (IASC, 1998a). This Paper proposed that the IASC's existing structure was replaced with a standards development committee (SDC) that would include accounting standard-setters from various national bodies. The continued exclusion of major national standard-setting bodies from direct participation in the IASC process had created a climate of competition rather than co-operation. There was a fear that such exclusion might present an opportunity for a national standardsetter, namely the US FASB, to become dominant (Rees, 2002). In the restructuring process of the IASC, the SEC tried to gain greater control over the revised IASC structure (Zeff, 2000). In November 1999, the SWP published a further Discussion Paper, Recommendations on Shaping the IASC for the Future. Finally, in May 2000, the restructuring of the IASC and the new constitution were approved (IASC, 2001a).

4.2.6 The new IASC constitution

Effective from 1 April 2001, the 'International Accounting Standards Board' (IASB) assumed accounting standard setting responsibilities from its predecessor body, the

International Accounting Standards Committee (IASC). The IASB's structure has the following main features: the IASC Foundation is an independent organisation having two main bodies: (1) the Trustees and the IASB, as well as (2) a Standards Advisory Council (SAC) and the International Financial Reporting Interpretations Committee (IFRIC). The IASC Foundation Trustees appoint IASB Members, exercise oversight and raise the funds needed, whereas the IASB has sole responsibility for setting accounting standards (IASB, 2003). The new structure enhances the legitimacy of the IASB, as it provides a balanced approach to standard setting based upon representativeness among members of the Trustees, the IFRIC and the SAC, and technical competence and independence among Board Members. According to the IASB's due process, meetings of the IASB, the SAC and IFRIC are open to public observation (IASB, 2003).

4.2.6.1 The IASC Foundation Trustees

The IASC Foundation Trustees represent the world's capital markets and come from a diversity of geographic and professional backgrounds (IAS Plus, 2003). The first IASC Foundation Trustees as at 31 December 2001 consists of six from North America (5 from US and Canada), six from Europe (Denmark, France, German, Italy, the Netherlands, and UK), four from Asia-Pacific (Australia, Hong Kong, and 2 from Japan) and three from others (South Africa, International organisation based in Switzerland and Brazil). The majority of the Trustee members are from developed countries and only two are from developing countries.

4.2.6.2 IASB Board

The IASB Board comprises fourteen members, appointed by the Trustees, of whom twelve are full-time members and two part-time members. Qualification for membership of the Board is technical expertise. The selection of Board members is not based on geographic representation but comprises a group of people representing the best available combination of technical skills and background experience of relevant international business and market conditions. Seven of the full-time members of the Board are expected to have formal liaison responsibilities with national standard setters in order to promote the convergence of national accounting standards and IASs but are not voting members of the national standard setters (IAS Plus, 2003).

Seven national accounting standard setters have an IASB Member resident in their jurisdiction. The IASB Constitution envisages a partnership between the IASB and these national bodies as they work together to achieve the convergence of accounting standards worldwide. The seven national standard setters in the initial board are Australia and New Zealand together, Canada, France, German, Japan, the US, and the UK (IASB, 2003).

As at December 2003 (see Table 4-1), its 14 Board Members (12 of whom are full time) came from nine countries and had a variety of functional backgrounds (IASB, 2003). Thirteen of fourteen are from developed countries and one is from a developing country.

Country	Number	Background*
United States	5	1 Auditor, 1 Preparer, 1 User
		1 Other, 1 Academic
United Kingdom	2	1 Auditor, 1 User
Australia	1	1 Other
Canada	1	1 Auditor
South Africa	1	1 User
France	1	1 Auditor
Germany	1	1 Preparer
Japan	1	1 Auditor
Switzerland	1	1 Preparer
Total	14	

 Table 4-1: IASB Board members effective from April 2001

*Source from the IASB website (IASB, 2003)

4.2.6.3 Funding of the IASB

The IASB is an independent and privately funded accounting standard setter. It is funded through contributions collected by the IASC Foundation Trustees from both private and public sources in more than 30 countries, including major accounting firms, private financial institutions and industrial companies throughout the world, central and development banks, and other international and professional organisations (IASB, 2003).

4.2.7 The style of IASs

The statement by the IASC (IASC, 2001a) indicated that the IASC concentrated more on general principles and left to judgement in application of the principles. It is mentioned that an approach that relies on very detailed rules has dangers because it may obscure the underlying principles, make the requirements less easily assimilable, and encourage the attitude that an approach may be adopted if it is not prohibited by a specific rule. While recognising the need for standards to be detailed enough to avoid unintentionally giving choices, the IASC Board encouraged the new Board to continue its present practice in this regard (IASC, 2001a). The Board believed the style of its standards is more appropriate than another approach that producing detailed rules, leaving little to individual judgement (IASC, 2001a). In comparing IASs with US and UK standards, US standards were significantly more detailed and prescriptive than either UK standards or existing IASs because the litigious environment in the US calls for this (Alexander and Archer, 2003). However, there is currently a debate in the US over the merits of a principles-based rather than a rules-based approach. This may affect Thai accounting standards, which are taken from some US accounting standards. This issue will be further discussed in chapter 10.

4.3 Accounting for agriculture

Argiles and Slof (2001) indicated that prior to IAS 41 guidance for farm accounting could be found from the American Institute of Certified Public Accountants (AICPA, 1996) and the Canadian Institute of Chartered Accountants (CICA, 1986). These two provide an interesting definition and recommendations and valuations of agricultural assets. The French 'Plan Comptable General Agricole' (PCGA) from 1986 set up standards for certain agricultural assets and provided detailed guidelines for the accounting for agricultural transactions and the presentation of financial statements (Argiles and Slof, 2001).

The nature of farming makes an historical cost-based valuation of biological assets, and consequently also of agricultural produce, inherently difficult, because the physical state of biological assets typically changes over time. Although historical costs were indicated that are generally not very informative to users, and allocations to individual assets are necessarily very arbitrary in most cases (Argiles and Slof, 2001), agriculture has been the preference of standard setters for historical valuation. The French PCGA strictly adheres to the historical cost valuation. Also, the AICPA and CICA recommended the historical cost principle as the main reference for asset valuation, although these institutes also recognised there may be exceptional situations in which realisable value could be considered as an alternative. On the other hand, Australian accounting standard setters first introduced fair value measurement for agricultural assets: AASB 1037, *Self-generating and regenerating assets* in August 1998. AASB 1037 has provided the basis for IASC E65 on living assets (Cummings, 2000).

The IASC always began projects with studies of existing rules (Nobes, 2003). Nobes (2003) suggested that only Anglo-Saxon (ASA) countries had (were developing) detailed accounting rules, so there was little competition from non-ASA countries. From the media release of the AASB and PSASB (July 1999), the chairman of the AASB and the member of the IASC Board announced the IASC decision to approve an Exposure Draft 'Agriculture' for issue for public comment. He said:

'In drafting the Exposure Draft, the IASC drew heavily on the work we had already done in Australia in developing our self-generating and regenerating assets Standards. <u>Consistent with the Australian</u> <u>Standards, the IASC's Exposure Draft will propose</u> that living assets should be measured at current values and that changes in the current values of living assets should be recognised in the statement of financial performance in the year in which the changes occur...the <u>IASC's decision highlighted the ability of the Australian standard</u> <u>setters to play a leading role in improving international financial</u> <u>reporting.</u> The IASC's decision speaks for itself in responding to those who criticised the Australian Board for issuing a Standard on living assets ahead of the rest of the world.'

These statements provide indication of the use of AASB 1037 as a basis for IASC E65. The IASC E65 contained similar requirements to those required in AASB 1037 (G100, 1999).

4.4 IAS 41, Agriculture

The IASC showed its concern for developing countries. One of its concerns was the development of an IAS for agriculture (Cairns, 1997a). The standard for Agriculture

was mentioned by the IASC as being important, even though it dealt with specialised transactions and was not part of the core set of standards covered by the agreement with the IOSCO (IASC, 2000a). While the IASC is usually reluctant to deal with specific industries, agriculture warranted special attention because it involves a number of unique accounting problems (Cairns, 1997a). The World Bank provided funding of approximately £350,000 (IASC, 1996). It was planned that the IASC's project manager, along with members of the project steering committee, should visit various countries as part of the project's research phases and during the comment periods on the DSOP and exposure draft. A former Secretary-General of IASC, Cairns (1997a) commented:

'The IASC has also appointed a team of seven part-time research assistants from developing countries in south-east Asia, south Asia, the Middle East, east, central, and southern Africa, west Africa, the Caribbean and Latin America. The role of these research assistants is to identify accounting issues, possible solutions and implementation issues by region. While most of their work will be carried out in their home countries, they should have the opportunity to debate issues with the steering committee and the IASC Board.'

Regarding the agriculture project, the former Chairman of the IASC stated, 'The IASC had been working on the project for six years and this partly reflected the difficulty of the issues, particularly in deciding on the relative emphases to be given to fair-value-based measurements as opposed to cost-based measurements of agricultural assets (IASC, 2000a).

The Agriculture project was adopted in June 1994. The point outline was prepared in March 1996. The project was started by the project manager⁴ studying the current accounting practices on agriculture from various countries around the world and proposed a draft of accounting for agriculture for discussion in the steering committee. After broad discussion, the Draft Statements of Principles (DSOP) were revised and the questionnaire to the DSOP was produced. A DSOP was published in December 1996 and comments were due by April 1997. The IASC steering committee on Agriculture published a DSOP aiming to improve accounting for agriculture activities and reduce the range of practices currently used to account for these activities (Management Accounting, 1997). The DSOP proposed fair value

measurement (primarily net market value) for agricultural assets and the reporting of change in value of assets. Questions were asked about scope, definitions, biological assets, agricultural produce and agricultural land (IASC, 1996b). The change in carrying amount of a group of biological assets was to be allocated between the physical change reported in the income statement and changes in fair values reported in a statement of non-owner movements in equity (IASC Insight, 1998b). Comment letters on the DSOP were published by the IASC in March 1998. In Appendix 4A the researcher presents a summary of responses to the DSOP by country and the major comments made. All questions on the DSOP were based on the use of the fair value measurement with the use of fair value, some respondents indicated their agreement or disagreement with it, including the concern about the reliability of fair value measurement. The responses to the DSOP were submitted to the steering committee and used as the basis for the preparation of the Exposure Draft.

Appendix 4A shows the greatest participation from Australia (10 of 41 responses) among the various groups of respondents. However, the comment letters on the DSOP have not been used for analysis purposes in the present study because of small number of responses. There was no particular question on fair value and some respondents referred to this issue while others did not. Therefore, it could not be used for a systematic analysis. Notwithstanding, comment letters will be used to provide additional details or reinforce the findings in chapter 10.

In November 1997, the Board asked the Agriculture Steering Committee to consider extending the scope of its project to include wine and similar products sourced from agricultural produce which undergo a significant ageing or maturation process. However, the Steering Committee were unclear about how such products produced by enterprises, for example some distillers and wineries, with no agricultural activities could be brought into the scope of the agricultural project and asked the Board whether it should deal with this kind of product using a standard on Agriculture, a separate standard, or by amending IAS 2, Inventories (IASC Insight, 1998a). The Steering Committee considered the Board's response in preparing an

⁴ The project manager at that time was from New Zealand.

Exposure Draft for the Board to review. In March 1999, the Board considered the draft of an Exposure Draft (IASC Insight, 1999c). After approval by the Board, IASC E65 was published in July 1999 and distributed to professional accountancy bodies, members of the IASC Consultative Group, and other interested individuals and organisations for comment with a comment deadline of 31 January 2000. The ED asked the respondents to answer fifteen questions (see Appendix 6A). Sixty-two Comment letters on E65 received were from various international organisations and from 28 individual countries (see Appendix 6B).

The Board conducted a field test during the exposure period (IASC Insight, 1999c). In April 2000, the IASC staff sent a questionnaire to enterprises that undertake agricultural activity in an attempt to determine the reliability of fair value measurement proposed in IASC E65 (IASC, 2001b). Responses to the questionnaire were due by 15 May 2000 (IASC, 1999b). The IASC invited about 80 companies in both developed and developing countries, to participate. Only 20 companies from 11 countries responded to the questionnaire and only a few of those were from developing countries⁵(IASC, 2001b). The IASC was particularly interested in testing by companies based in emerging market countries, in addition to more developed countries (IASC Insight, 1999c). Responses to the questionnaire were provided to the IASC staff in confidence. A summary of the responses was prepared for the IASC and Steering Committee.

In December 2000 at the last meeting of the IASC Board, after considering the comments on E65 and responses to the questionnaire, the Board approved IAS 41, *Agriculture* (IASC, 2001b). The Standard became operative for annual financial statements covering periods beginning on or after 1 January 2003.

In the development of IAS 41, the IASC Board took a principles-based approach, expressing the hope that the IASB would provide implementation guidance on IAS 41. If implementation guidance were provided, a task force or other advisory group would be needed to identify and consider practical issues (IASB Insight, 2001c).

⁵ The researcher sent an email to the project manager in 2001, Ms. Rieko Yanou asking about the results of the field-test questionnaire. She could only reveal statistical information; the returned questionnaires were not available for examination.

4.4.1 IASC E65 Steering Committee

	U	
Country	Committee member	Organisation
Developed countri	ies	
France	1. Jean Allimant	Not applicable
The Netherlands	2. Jan van Ham	Not applicable
New Zealand	3. Bronwyn A. Monopoli	Chairperson of the Primary Sector Committee, ICANZ (ICANZ, 2003), the President of the largest government agribusiness in New Zealand
United Kingdom	4. Sandra Dedman	Chartered Accountant and Lecturer in the preparation and use of accounts in agriculture at the Department of Agricultural Sciences, Wye, Imperial College London
Developing count	ries	
India	5. Narendra P. Sarda	Partner in Deloitte Haskins & Sells Chartered Accountants and C.C. Chokshi & Co. and a former President of the Institute of Chartered Accountants of India 1993-1994.
Sri Lanka	6. Reyaz Mihular (Chairman)	Partner in KPMG Assurance, Sri Lanka, Former President, ICASL, 1995
Thailand	7. Kesree Narongdej	Chairperson of ICAAT, retired Professor, Thammasat University, Thailand
	8. Angkarat Priebjriwat	Chairperson of Thai Accounting Standard Board, Associate Professor, NIDA, Thailand
Zimbabwe <u>Two observers</u>	9. J.A. Atkinson	Not applicable
AASB	10. Robert Keys	Senior Project Manager, AASB
The World Bank	11. George Russell	The World Bank

Table 4-2: Members of the Steering Committee on E65: Agriculture

The Management Accounting Journal (1997) reported that in 1997 the IASC E65 steering committee comprised representatives of accountancy bodies in France, India, New Zealand, Sri Lanka, Thailand and Zimbabwe, a representative from the World Bank (IASC Annual Review, 1996), as well as observers representing the Netherlands Accounting Standards Board (NIVRA), Wye College, Imperial College of London, and Pacioli (a concerted action for the European Commission). From 1997 to 1999, the steering committee remained unchanged (IASC, 1999f). However, in 2000, observers from NIVRA and Wye College (UK) changed their status and became members of the Steering Committee and a representative from the AASB became a new observer along with the representative from the World Bank (IASC Annual Review, 2000b). These changes may have come about as a result of the IASC Board's failure to vote through an ED on agriculture at the meeting in March 1999 (Accountancy, 1999). The Journal of Accountancy (1999) reported the German member, J. Pape saying at one point, 'we are in danger here of adopting a

comprehensive fair value model on the basis of a discussion of a few minor issues'. It is possible that the AASB was invited to join the committee as an observer because IASC E65 was similar to AASB 1037. In 2000, the members of Steering committees are shown in Table 4-2. The Steering Committee was chaired by a representative from Sri Lanka.

4.4.2 IASC Board members

In December 2000 when the IASC considered finalising IAS 41, the business of the IASC was conducted by a Board comprising representatives of accounting bodies in thirteen country members as shown in Table 4-3. Co-opted members included representatives from the International Council of Investment Associations, the Federation of Swiss Industrial Holding Companies, and the International Association of Financial Executives Institutes (IAFEI), and one vacant seat. Board observers were from the European Commission, FASB, IOSCO, and the People's Republic of China (IASC, 2000a).

Country	No. of Board members
Developed countries	
Australia	1
Canada	1
France	1
Germany	1
Japan	1
The Netherlands	1
The Nordic federation of Accountants (Denmark, Finland, Iceland,	
Norway, and Sweden)	1
United States	1
United Kingdom	1
Total	<u>9</u>
Developing countries	
India and Sri Lanka	1
Malaysia	1
Mexico	1
South Africa and Zimbabwe	1
Total	4
Grand Total	13

Table 4-3: IASC Board members as of December 2000

4.5 Definition of developing countries

The country classification was defined by the International Monetary Fund (IMF) in the World Economic Outlook (IMF, 2002). It divides the world into three major groups, advanced economies, developing countries and countries in transition. The group of advanced economies would presumably also cover the following seven smaller countries of Andorra, Bermuda, Faroe Islands, Holy See, Liechtenstein, Monaco, and San Marino which are included in the more comprehensive group of "developed countries" in the CIA World Factbook (2003), although they were not included in the IMF database. The World Bank classifies economies by using GNP per capita. Low-income and middle-income economies referred as developing economies. The use of the term is convenience; it is not intended to imply that all economies have reached a preferred or final stage of development. Classification by income does not necessarily reflect development status. Economies are divided according to 2002 GNI per capita, calculated using the World Bank Atlas method. The groups are: *low income*, \$735 or less; *lower middle income*, \$736 - \$2,935; *upper middle income*, \$2,936 - \$9,075; and *high income*, \$9,076 or more (The World Bank, 2002).

In this study, adopting a term used by IMF, the researcher replaced 'advanced economies' with 'developed countries' to reflect some concerns on development status. That group included industrialised countries, Hong Kong, South Korea, Singapore and Taiwan. The term of 'developing countries' includes 'countries in transition' in order to facilitate the statistical analysis in chapter 6.

4.6 Summary and Conclusions

This chapter has provided information for the analysis of the process of setting IAS 41 and its relevance to developing countries. Information about the IASC will assist interpretation of the findings in chapters 6 to 9 and the implications for the future of international standard setting. Although the IASC no longer exists, many of its operations remained unchanged and are now undertaken by the IASB. A study of IAS 41 and its implementation is nevertheless still valid. Information concerning the restructuring of the IASC and the IASB will help to justify the findings and comments related to the future of the IASB. The majority of IASB Board members are from developed countries. Only one is from a developing country. Seven of the IASB Board members have formal liaison responsibilities with national standard

setters to promote the convergence of national accounting standards. Seventeen of the nineteen IASC Foundation Trustees are from developed countries and only two are from developing countries. In contrast, the former IASC had preferably not less than three developing countries on its Board. Developing countries seem to be given a lower degree of participation in the IASB's due process. The new development of the IASB seems to promote the convergence of standards primarily among liaison countries.

Appendix 4A Comments on the Draft Statement of Principles The letter in brackets after the organisation's name indicates the category to whichorganisation respondents belonged as grouped by the IASC in Published Commentletters on the Draft Statement of Principles. The letters represent the following.a) Member Bodies and Otherf) Industry Representative Groupsb) Standard Setting Bodiesg) Banks and Financial Institutionsb) Standard Setting Bodiesh) Industry and Commercec) Financial Analyst Groupsi) Public Sectord) Financial Regulators Sectorj) Academicse) Accounting Firms/ Accountantsk) Other

Comments related to the measurement	No mention of any fair value problem	 Historical cost should be applied for the 	 short life cycle of assets (less than 3 years). No need to mandate the use of fair value 	for activities with a short production cycle. • Generally agreed with the DSOP	 No mention of any problem using fair value but particular concern about 	reporting changes in fair value • Questioned the relevance of one year or	 The DSOP is too broad. Consideration 	should be given to issuing separate standards for long and shorter terms.	 No mention of agreement or disagreement but answered each question 	Generally agreed with the DSOP but	questioned the availability of an active market	Agreed with ICAA	 Commented on particular issue of 	accounting for stud horse	 Did not support fair value 	 Questioned appropriateness of the mark- 	to-market approach	 Supported fair value but not clear whether the measures are sufficiently 	reliable.	Answered each question but no further	Agricultural assets should be valued at cost.
Organisation	 Federation of professional Consultants in economic sciences (a) 	2. ASCPA (a)	3. ICAA (a)	4. AASF (b)		6. Broken Hill Proprietary (h)	7. North Limited (h)	R UNF(i)		9. Cooperative Research Centre	<u>0</u>	10. Australasian Council of Auditors-General (k)	11. Martin O'Connor (e)			13. CGA(a)				15. Danish Financial Supervisory	16. IDW (a)
Country.	Argentina	Australia													Canada					Denmark	Germany
	<u>-</u>	i,								_			_		ri.					÷	Ś

Country	Organisation	Comments related to the measurement
6 Malaysia	17 MIA (a)	Supported fair value
7. The Netherlands	18. NIVRA/CAR (b)	Fair value should not be mandatory. The relevance of the standard is very limited to small and medium enternrises.
8. New Zealand	19. ICANZ (a) 20. Landcorp Farming (h)	Generally agreed Supported fair value
9 Poland	21. Accounting Association (a)	No comments
10 Portugal	-	Supported fair value
11. South Africa	23. SAICA (a) 24. Sappi Limited (Forestry) (h)	Supported fair value Supported fair value
12 Sweden	25. FAR (a)	Did not support fair value
13. UK	26 British Bankers' Association (f)	FV is inappropriate for short-term assets and the standard should apply to small
	27. Barclays Bank (g)	 businesses. Historical cost is adequate. The DSOP
	28 Daleaty DI C (h)	e E
		 Did not support fair value generally Too academic and would not be understood by UK farmers and developing
	30. Edgar Albow (e)	 continues Answered each question but indicated Answered about reporting unrealised profit
14. US	31. AlMR (c) 32. Farm Financial Standards Council (j)	 Supported the DSOP Supported the DSOP Did not give any answer to the question but invited the LASC to comment on its financial guidelines for agricultural producers
15. Zimbabwe	33. ICAZ (a)	Supported fair value
16. Sweden and Finland	34. Swedish and Finnish Forest based Companies (f)	Totally opposed to fair value
17. Europe	35. European Commission (b)	Concerns about cost implications for many small enterprises and reliability of fair value
18. Europe	36. FEE (a)	In favour of applying the historical cost
	37. The World Bank (g)	Generally agreed with the DSOP
20. International 38.	38. Arthur Andersen (c)	Agreed with fair value
21. International 39.	39. Coopers & Lybrand (e)	Recommended accounting standards should be developed for each sector of agriculture. Historical cost would suit some whereas fair value appropriate for others
22. International	40. Deloitte Touche Tohmatsu (e)	Supported fair value but concern about nracticality of amblying fair value
23. International 41. IFAC (i)	41. IFAC (i)	Generally agreed with the DSOP

106

CHAPTER 5

5. Research Methods

5.1 Introduction

The purpose of this chapter is to present, explain and critically evaluate the research methods employed in this study. This study attempts to evaluate the relevance of international accounting standards to Thailand through the analysis of comment letters on IASC E65, an interview survey and a questionnaire survey.

This chapter is organised as follows. Section 5.2 develops a set of research hypotheses to test the research questions. Section 5.3 reviews the literature relating to methodology in the area of international accounting research. Section 5.4 justifies research methods to be used in this study. Section 5.5 discusses the methods for data collection employed in this study. It presents a detailed description of how data are to be gathered under each of the chosen methods. The ethical implications of the research are discussed in 5.6. Finally, a summary and conclusion are provided in 5.7.

5.2 Research Hypotheses

Hypotheses are formulated from prior literature to help answer the research questions.

5.2.1 Hypotheses associated with general research questions GQ₁ and TQ₁

Prior literature relating to accounting standard setting has suggested that parties interested in the accounting standard are motivated to lobby in the standard setting process in order to promote their self-interests. Most prior literature regarding lobbying activities in the development of accounting standards has studied the various levels of influence that different parties have on the standard-setters. These have been explained by theories of the political nature of standard setting, economic consequences and financial consequences, agency theory, institutional and legitimacy theory. The expectations from theoretical considerations and prior empirical evidence, as discussed in chapter 2, are that different groups of respondents

from the respective countries will lobby differently on international accounting standards.

Moreover, prior literature suggests that moving towards international accounting standards and the shift to whole adoption of IASs will leave national standard setters with a diminished role (Brown and Tarca, 2001). The role of a national standard setter is primarily to lobby the international standard setting body on behalf of the national perspective, while other interested parties will also lobby on their own behalf. Both developed countries and developing countries are expected to lobby on an IAS to promote their self-interests. However, as mentioned in the IASC (2001a) statement, IAS 41 was firstly developed since agriculture is considered important to developing countries. The majority of developing countries' economies are based mainly on agriculture. This consideration leads to the expectation that developing countries will be more likely to lobby this accounting standard than developed countries by participating in the international standard setting process.

Institutional legitimacy theory suggested that the IASC would try to accommodate the strongest wishes of its constituents to enhance the IASC's acceptability without seriously impairing its integrity. This process will result in at least some flexibility in the accounting standards in order to accommodate as many of its constituents and interested parties as possible. However, over the last few years, the IASC/IASB has made substantial efforts to increase the comparability and transparency of financial statements. Valuation treatments have been reduced and disclosure requirements have been extended (Garrido *et al.*, 2002). Therefore, it is interesting to test whether institutional legitimacy theory still offers an explanation of the IASC's decision on the final version of IAS 41.

The neutrality of IASs has been questioned in the literature. Some criticise the Anglo-American influence on international accounting standards (Kikuya, 2001; Wallace, 1990; Craig and Diga, 1996; Flower, 1997). More specifically, Hove (1990) pointed to very significant levels of influence by the US and the UK on selected IASs. It is supported by Kenny and Larson's (1993: 548) findings when studying the lobbying of the IASC. This may cause reluctance on the part of many countries, especially European countries, to adopt IASs (Doupnik and Taylor, 1985), raising the

question of how relevant IFRSs will be to developing countries in the future. IAS 41 was developed before restructuring of the IASC into the IASB. Thus, it is reasonable to expect that the UK and US had a strong influence on the setting of this accounting standard.

Kenny and Larson (1993) suggested that other influences on the IASC came from its source of funding. They found a relationship between funding of the IASC and its decisions. Therefore, in this study it is expected that source of funding for the IASC may influence its decision on the final accounting standard. Those having an interest in the process of setting an accounting standard will lobby.

Based on the above discussion, the research hypotheses are formulated as follows:

 H_1 : The parties interested in the accounting standard will lobby based on their self-interests.

H₂: IAS 41 will incorporate comments from as many respondents as possible.

H₃: Anglo-American countries, particularly the US and the UK, have exerted a strong influence on the final version of the international accounting standard.

 H_{4a} : Developing countries will have different attitudes to IAS 41 from those of developed countries.

 H_{4b} : Developing countries are more likely to lobby IAS 41 than developed countries.

 $H_{6:}$ The parties interested in the TASs will lobby TASs based on their self-interest.

These research hypotheses will help to answer the researcher questions relating to the relevance of IASs to developing countries (GQ_{1a}, GQ_{1b} and TQ_1).

5.2.2 Hypotheses associated with Thailand research questions TQ1 and TQ2

As discussed in chapter 2, there are accounting differences across countries because every nation's accounting standards and practices are the result of a complex interaction of factors. Different environments will lead to different accounting objectives and also different standards. These differences may lead to many specific differences in the requirements of users of accounting information and the relevance of IASs to Thailand. Based on the evidence of prior studies (chapter 2) and the particular Thai accounting environment (chapter 3), it is expected that stage of economic development, level of capital market development, level of education, and culture will be considered when adopting IASs in Thailand.

Theoretical explanations for accounting standard setting suggest that current accounting practice, economic factors (influences on the attitudes and lobbying behaviour of interested parties), and international regulation are influential in the standard setting process. Thus, these factors are expected to influence the extent of adopting IASs in Thailand. The research hypotheses are therefore formulated as follows:

H₅: IASs help Thailand to improve the quality of financial reporting.

H₇: TASs are based mainly on IASs with some modifications as a result of (a) level of economic development, (b) level of capital market development, (c) level of education and (d) culture.

 H_8 : (1) Current accounting practice influence and (2) economic factors influence the extent of adopting IASs in Thailand.

5.2.3 Hypotheses associated with Thailand Research Question TQ₃

Prior literature suggests various benefits from having global accounting standards or harmonisation of accounting standards. International accounting standards facilitate internationalisation of capital markets and multinational corporations, help increase the credibility of financial reporting, and facilitate foreign investment, as mentioned in chapter 2. Multinationals are greatly facilitated in preparing or using accounting information. Further, there is pressure from international organisations for IAS adoption by developing countries in order to obtain financial aid (Chamisa, 2000) and economic aid (Hove, 1986).

Prior studies indicate that the majority of IASC members from developing countries prior to 2001 adopted IASs (Cairns, 1990; Gernon et *etal.*, 1990; Chamisa, 2000). Many countries prefer IASs because of the perceived flexibility and neutrality of IASs, rather than the national accounting standards of some other countries, including US GAAP (Saudagaran and Diga, 1997b). In addition, IASs are perceived to be internationally accepted accounting principles. This makes it easier to accept IASs.

IASs issued by a supranational organisation rather than by any one country are perceived to be more neutral. As a result of the IASC's comparability project, IASs have been tightened in order to gain more acceptance from other countries and international organisations, in particular the IOSCO endorsement. Although this will reduce the flexibility of IASs, it is still expected that respondents will perceive their flexibility, neutrality and recognition as an internationally accepted accounting principle as reasons for moving towards them rather US GAAP. The research hypotheses are therefore formulated:

 H_{9a} : Thailand moves towards IASs because of (a) moving towards global capital markets, (b) the increased credibility of financial reporting, (c) facilitating foreign investment, (d) influence from international organisations. H_{9b} : Thailand moves towards IASs rather than US GAAP because IASs are (a) more flexible, (b) neutral and (c) internationally accepted accounting principles.

5.2.4 Hypotheses associated with Thailand Research Question TQ₄

Prior research provides empirical evidence of problems associated with incorporating and implementing IASs. These are related to the development of accounting education, the accounting profession, and accounting regulation and enforcement. Prior studies suggest that the level of education in a country or its accounting profession affect accounting practice. There are some concerns about the lack of an effective and efficient enforcement mechanism that may result in the low quality of financial reporting (Rahman, 2000). The weakness of enforcement mechanism including accounting regulation, is also expected to obstruct implementing IASs in Thailand. The following research hypothesis is therefore formulated:

 H_{10} : The development of (a) accounting education, (b) the accounting profession and (c) accounting regulation and enforcement are obstacles to incorporating IASs and implementing modified IASs in Thailand.

5.2.5 Summary

Prior literature helps to formulate 10 hypotheses that will be tested by three different research methods. Table 5-1 links hypotheses to relevant literature discussed previously in chapter 2.Chapters 6 to 9 report the results of using each research

method to answer research questions through hypothesis testing. Chapter 10 discusses the combined results where different findings are brought together. The research methods used in this study are discussed in the following section.

Hypotheses	Literature	Section covered
$H_{1}H_{6}$	Taylor and Turley (1986); McLeay <i>et al.</i> (2000); Larson (1997); Kenny and Larson (1993, 1995); Larson and Brown (2001); Zeff (1978); Watts and Zimmerman (1986)	2.2.1, 2.2.2, 2.2.3
H ₂	Zimmerman (1998); Suchman (1995); Larson (2002); Wallace (1990); Kenny and Larson (1995); Falk (1994); Fogarty (1992); Fogarty <i>et al.</i> (1994); Johnson and Solomons (1984)	2.2.1, 2.2.4,
H ₃	Kikuya (2001); Wallace, (1990b); Craig and Diga (1996); Flower (1997); Hoarau (1995); Saudagaran (2001); Craig and Diga (1996); Hove (1990); Benson, 1980; Alexander and Archer (2000)	2.2.1, 2.3.3.3, 2.4.1
H ₄	Larson (1993); Perera (1989a); Amenkhinan (1986)	2.4.1, 2.4.2, 2.5
H5	Choi and Levich (1991); Nobes (1989); Larson (1997); Purvis <i>et al.</i> (1991); El-Gazzar <i>et al.</i> (1999); Larson (1993); Samuels and Oliga (1982); Perera (1989b); Briston (1978)	2.3.3.1, 2.4
H ₇	Cooke and Wallace (1990); Larson (1997); Larson and Kenny (1995); Ndzinge and Briston (1999); Meek and Saudagaran (1990); Doupnik and Salter (1995); Jaggi and Low (2000); Saudagaran (2001: 3); Gray (1988)	2.3.1, 2.3.3.4, 2.5.2.6
H ₈	Taylor and Turley (1986); Larson and Brown (2001); Nobes (2003: 101); Kelly (1982); Francis (1987); Ndubizu <i>et al.</i> (1993); Kelly (1982); Deakin (1989)	2.2.2.1
H _{9a}	Nobes and Parker (2000: 75); Larson (1993); Dahawy et al. (2002); Rahman, (2000); Chamisa (2000); Hove (1986)	2.3.3.1, 2.5.2.4, 2.6
H _{9b}	Saudagaran and Diga (1997b); Rivera (1989a); Hora <i>et al.</i> (1997, p. 180); Saudagaran and Diga (2003)	2.4.1, 2.4.2
H ₁₀	Radebaugh (1968); Juchau (1978); Ninsuvannakul (1988); Adams and McMillan (1997); Chamisa (2000); Saudagaran and Diga (1997b); Wijewardena and Yapa (1998); Yapa (2003); Perera (1989); Rahman (2000); Chow <i>et al.</i> (1995); Dahawy <i>et al.</i> (2002); Baydoun and Willett (1995)	2.5.2.1, 2.5.2.2, 2.5.2.3, 2.5.2.4, 2.5.2.5

 Table 5-1: Testing hypotheses and linked to prior literature

5.3 Methodology

Several researchers argue that international accounting needs to be contextually or theoretically based (Wallace and Gernon, 1991; Carlson, 1997b). Theories of standard setting adopted in lobbying studies, and environmental determinism developed by Doupnik and Salter (1995) and other studies related to the understanding of a national accounting environment, are used here as the main conceptual framework. Interviews and a questionnaire survey will be employed to examine the perceptions of people regarding the relevance of IASs in Thailand. Using comment letters on IASC E65 as another source of information, greater insight will be derived into the relevance of IASs to Thailand and other countries.

5.3.1 Location of the work

This section describes the phases of research development in the area of international accounting, and discusses the philosophy underlying these studies. These will help locate the work of this study. A review of the literature indicates that research in international accounting has developed from descriptive studies to applying a social science or a statistical approach. With descriptive studies it is difficult to generate theory on international accounting. The development of a theory begins with a researcher seeking an explanation for a phenomenon/phenomena. Without a hypothesis formed by a theoretical framework the researcher does not know which facts or data to investigate (Carlson, 1997b).

Reviewing prior studies in international accounting, Carlson (1997b) divided the body of research literature into four phases: (1) The identification of international accounting (e.g. Mueller, 1965; Wirich *et al.*, 1971); (2) development of a descriptive literature base (most studies based on Price Waterhouse's survey in 1973, 1975 and 1979); (3) comparative financial reporting (environmental variables, harmonisation, the role of IASC, IASs, and developing countries) e.g. Doupnik and Salter, (1995); Meek and Saudagaran (1991), Street *et al.* (1999, 2000) and Street and Bryant (2000); and (4) the search for theories. Carlson (1997b) is used as a framework for this section in order to assist the location of this study.

International accounting is a vehicle to assist better understanding of financial reporting in all nations. Although previous studies had concerns on the fact that each country has its own accounting principles, moving towards a global set of accounting standards leads to the adoption of IASs, with some modifications to each country's accounting environment.

Jaggi (1973) evaluated international accounting literature and classified it into groups: descriptive, conceptual, and hypothesis testing. He concluded there was a critical lack of conceptual research. In this phase, research studies adopt a wider variety of research methods than previously used. Techniques, such as statistics, empiricism, hypothesis development, and testing have been adopted from other disciplines, in particular, the social sciences (Carlson, 1997b). However, Wallace and Gernon (1991) criticised research in this phase for its failure to provide generalisable explanations and theories for the problems confronting aspects of international accounting.

The most importance for this study is the search for theories. Carlson (1997b) acknowledged that the absence of sufficient theoretical frameworks, in conjunction with the adherence to methods recognised as limited, had prevented the growth of empirical work, which might lead to development of generalisable theory. However, researchers have responded to criticisms of inadequate research methods by adopting methods from other disciplines. The use of a broader range of research methods enabled researchers to look beyond the extant accounting systems of nations to examine accounting in its contexts. Cooke and Wallace (1990) raised the issue of accounting as a sociological phenomenon stating that accounting would be expected to reflect differences in economic and social progress. They then proceeded to develop and test hypotheses based on these arguments. Doupnik and Salter (1995) attempted to rectify prior methodology by synthesising several research frameworks (e.g. Mueller, 1968; Gray, 1988; Meek and Saudagaran, 1990) in order to help formulate a theoretical model of international accounting development. The model of Doupnik and Salter, which identifies environmental factors, is applied in this study in order to assist understanding of the current accounting system and practice in Thailand, and to help evaluate the relevance of IASs to Thailand.

Schoenfeld (1981) reviewed the international accounting literature and concluded that empirical research is restricted to a few areas and that analysis needs to extend to non-English nations. Consistent with the observations of Wallace and Gernon (1991) and Carlson (1997b), Saudagaran and Meek (1997) stated that most of the descriptive work to-date focuses on developed nations, and, therefore, additional research that addresses developing countries is needed. However, some researchers (e.g. Saudagaran and Diga, 1997a, 1997b, 1997c, 1998; Chamisa, 2000; Joshi and Ramadhan, 2002 etc.) have studied accounting in developing nations. Most studies are based on descriptive analysis. Whether the greater portion of the expansion of studies is purely descriptive work or not, it has served to increase the breadth of international accounting research (Gray, 1989) and provides data upon which

generalisable theory can be based (Carlson, 1997b). Previous studies note that the socio-economic environment (Enthoven, 1977) and other factors have a strong effect on accounting because accounting is a service function that operates within an accounting environmental framework. Thus, there is a need to understand how these factors affect a developing country's accounting needs and practices. The need exists for research at a national-specific level (Dahawy *et al.*, 2002). The need for testing theories in international accounting research has been mentioned generally (Falk, 1994; Gernon and Wallace, 1995) and in regards to the IASC (Kenny and Larson, 1993).

5.3.2 Discussion of theory

This study is based on the ontological assumption of historical realism that 'reality is assumed to be apprehensible...but...over time, is shaped by a set of social, political, cultural, economic, ethical and gender factors'. (Guba and Lincoln, 1998: 205). Accordingly, it is assumed knowledge is based not only on phenomena that can objectively be observed but also on phenomena that are intangible and subjective. This study therefore attempts to understand and evaluate the relevance of IASs, taking into account the fact that the system is affected by its contexts, including individual perceptions. The following sections discuss how the theory may apply to the study of Thailand. More specifically, cultural issues and implications of language (5.3.3) will be discussed in order to gain a better understanding of people's perceptions and assist the interpretation of the findings.

5.3.2.1 Criticism of Agency theory

In an agency relationship, the principal wants the agent to act in the principal's interest. However, the agent is expected to have his own interest and consequently, he may not act in the principal's best interests (Jensen and Meckling, 1976: 5). In general terms, this model may be applied to any situation in which one person, the principal, contracts with another person, the agent, to act on his or her behalf in return for some rewards (Ogden, 1993). The agency theory deals with agency problems resulting from conflicts of interest that may emerge in contractual relationships when parties are differently informed or uncertain.

Agency theory is accompanied by a set of criticisms. The criticism is focused on the main assumptions of agency theory, and issues related to ontology, epistemology and research procedures (Armstrong, 1991). Puxty (1985) challenged agency assumptions on human nature. Rational utility maximisers would never undertake actions of bravery, altruism, and offering, which are parts of social reality. Furthermore, agency theory ignores institutional background (Tinker et al., 1985).

The typical analysis framework of agency theory is supposedly a real-life world characterised by the existence of cost, risk, uncertainty and ignorance. In real life, agency theory observes that contractual relationships are not those that we would observe in a world where information would flow costlessly and perfectly. To summarise, agency models are content with introducing into their models distortions that these imperfections, which characterise the real-life world of agency theory, create in contractual relationships (Pratt and Zekhauser, 1985: 2).

The highly simplified model of organisational conflict and the contrasting complexity of the mathematics required to provide solutions to the agency problem have also been frequently cited as limitations of agency theory (Baiman, 1990). Ogden (1993) indicated agency theory oversimplified complex business relations. He drew attention to the agency model's simplistic conceptualisation of the conflict of interest inherent in employer-employee relations, and its inadequacy to cope with the complexities and contradictions surrounding the uses of accounting information encountered in evaluating and controlling employee performance. According to agency problems, the conflict of interest between owners and managers may have been overestimated in the agency literature. The conflict of interests between principal and agent discussed by the agency model arises from the assumption that both will act out of self interest. This by no means is meant to preclude there being a common interest amongst members of the firm or perfect control systems within the firm (Fama, 1980; Baiman, 1982). Puro (1984) looked at the agency relationship between client and auditor and argued that the interests of clients and auditors can overlap. A perfect agency relationship proposed by Jensen and Meckling (1976) does not allow for the possibility that changes in accounting rules can move audit firms away from their clients as they pursue their own. Puro's findings indicated a classic agency problem when an accounting rule promises more business to auditing firms that will more than compensate auditors for losses suffered because their client's wealth decrease because of the new rules (Puro, 1984).

5.3.2.2 Implications of agency theory for the case of Thailand

Understanding how introducing the institutional setting into the analysis framework will help agency theory to gain in realism and therefore in practical significance. According to a classic agency theory proposed by Jensen and Meckling (1976), there may have been the agency problem between stockholder (as the principal) and manager (as the agent). This study uses Thailand as a case study when considering the institutional framework, the agency relationship between managers and stockholders may not be worth to explore. This is because most businesses in Thailand are family-owned businesses and the managers are mainly from members of the family. Prior literature suggested that auditors played a main role in setting accounting standards. This study aims to understanding parties interested by the accounting standards and their perceptions in setting accounting standards. As Puro (1984) suggested another particular aspect of the agency relationship between auditors and clients, it would be useful to explore whether there is an agency relationship between the client and the auditor because both company and auditor are playing the role in setting the standards. This would also help to gain a better understanding how these parties relatively perceive and act in setting the accounting standard. In this particular agency theory perspective, the auditors are expected to lobby for new rules which require more disclosure which lead to expanded demand for their audit services and the companies are expected to lobby for fewer disclosure requirements or unspecifc disclosure rules which they can choose how much information to disclose.

5.3.3 Language and the implication of language: Translation problem and an aspect of culture issues

Accounting, like any other discipline has its glossary. The English-language glossary when translated into another language may not carry the same connotation and hence application in a dissimilar cultural environment (Han, 1994). Language has been indicated as a barrier to change in the case of the Baltic States where it has been

suggested (Alver *et al.*, 1998) that accounting in the context of a market economy may well remain a matter of puzzlement in the absence of an adequate informative literature in the official Estonian, Latvian and Lithuanian languages and with some Western accounting materials being accessible only in Russian or Polish languages. The 1996 'Know-How Fund' project to introduce IASs in Romania recognised from the outset the importance of having a reliable translation of IASs into the Romanian language (King and Beattie, 1999). Abd-Elsalam and Weetman (2003) suggested the accessibility of the IASs in the language of the country indicated the research design should consider conditions specific to the country under investigation.

The IASB has adopted English as its official language, which may cause problems for the use of standards where English is not the first language (Carlson, 1997a). The meaning of many words has not been entirely agreed upon within the English language itself; and therefore the transmission of real meaning to other languages is particularly difficult (Previts, 1975).

In Thailand, there are no equivalent Thai terms for some of the terms that are used in IASs. Therefore, the transmission of real meaning to other languages is particularly difficult. Although the accounting standard committee translated IASs from English into Thai language with caution, the English-language glossary when translated into another language may not carry the same connotation. A straight translation from English text into Thai language is almost never clearly achieved because of the different grammatical structures of the two languages. For example, in the case of IAS 41, IAS 41 uses a term 'should' (in paragraphs 10, 12-13, 26, 28, 30, 34-35, 39-41, 46-50, 54-58) but when it is translated into Thai language, the term used carries the meaning of 'must'. To undestand the different use of wording, it may be important to understand the country background and local cultural values. As explained in chapter 3, Thai people are generally keen to avoid conflict, not prone to violence, patient and tolerant towards injustices, and modest, considerate and averse to criticising others in their presence. 'Should' in Thai translation gives a meaning in term of recommendation to do something, therefore, if the Thai accounting standard were to use this meaning, it would be difficult for the Thai standard setter to enforce the standard. This may imply a different attitude towards giving people instructions.

Culture may affect people's understanding of the words. In English, using 'should' in the standard may provide a more polite meaning than using 'must'. However, in term of application of this word in Thailand, 'must' may be more appropriate.

Another translation issue is in the case where there are no equivalent Thai terms for some of the terms that are used in IASs. For example, in the case of IAS 41, the standard provides a definition of 'fair value' as follows:

IAS 41, paragraph 8,

'Fair value is the amount at which an asset could be exchanged, or a liability settled, between knowledgeable, willing parties in an arm's length transaction'.

The Draft of TAS on Agriculture (Dated 25 June 2002), paragraph 8, [In Thai]: (Translated by the Thai Accounting Standards Setter)

"มูลค่าขุติธรรม จำนวนเงินที่ผู้ซื้อและผู้ขายตกลงแลกเปลี่ยนสินทรัพย์กันในขณะที่ทั้งสองฝ่ายมีความรอบรู้และเต็มใจใน การแลกปลี่ยน และสามารถต่อรองราคากันได้อย่างเป็นอิสระในลักษณะของผู้ที่ไม่มีความเกี่ยวข้องกัน"

The Draft of TAS on Agriculture (Dated 25 June 2002), paragraph 8, Thai into English translated by the researcher:

'Fair value is the amount which knowledgeble and willing buyer and seller agree to exchange an asset; they are not related parties and independently negotiable'.

There is no equivalent Thai term for 'an arm's length transaction' so it is explained in simple Thai words to assist understanding of Thai people. However, this example did not indicate the translation problem, it shows another aspect of translation from English to another national language.

In this study, the researcher uses the wording in the Thai version of the draft of the Thai accounting standard on agriculture in providing the respondents with the definition of technical terms used in IAS 41, such as 'fair value', 'active market', biological assets' and 'agricultural produce'. The reason for this is it is an official Thai translation by the Thai standard setter and is expected to be best possible translation.

Although there may have not been a problem of translation from English words to Thai words, it is possible that there may be an issue of understandability of the meaning and interpretation when people apply the standards. Lack of understanding may lead to problems in implementing the accounting standards and misrepresenting the accounting figures in the financial statements. This issue will also be explored in this study.

5.3.4 Expectation of societal culture and accounting

Akathaporn *et al.* (1993) argued that cultural influences have obstructed the development of accounting in Thailand. Prior literature has suggested that culture is a significant determinant of accounting systems (Gray, 1988; Perera, 1989b). Societal values may be relevant to the country's accounting system (Gray, 1988). Hofstede (1980) classified Thailand in the group of Less Developed Asian countries. Gray (1988) linked societal values to accounting values at the level of the accounting subculture. He also contended that accounting values would impact on accounting systems. Linking Gray's (1988) accounting values to Hofstede's (1984) cultural dimensions in the manner proposed by Gray (1988), explains why the Thai accounting system is strong in statutory control, high in secrecy, is uniform rather than flexible, and is relatively conservative. This leads us to question the relevance of IASs to Thailand, as prior literature has indicated a strong Anglo-American influence on the IASC (Nobes and Parker, 2000: 72; Wallace, 1990b).

There has been a strong tradition of secrecy supported by the strength of familyowned businesses in Thailand as noted earlier in 3.5.2. However, there is greater pressure on listed companies to disclose more information according to stock exchange requirements. Moreover, Thailand is moving to different accounting values as a result of the Asian financial crisis and the enactment of the Accounting Act B.E. 2543 (2000) as well as consideration of the proposed Accounting Profession Act. Thus, the grouping of Gray (1988) based on Hofstede (1980) may no longer be relevant because the Thai accounting system has moved from a macro-oriented to micro-oriented accounting system as explained in section 3.8.1.

5.4 Justification of research methods

Carlson (1997b) suggested that new research methods employed in international accounting must be capable of simultaneously accommodating the many environmental factors that affect the development of accounting in a nation. He said that it is unlikely that statistical analyses will be capable of this task. The methods capable of accommodating such tasks are most likely to be found in other fields of research, such as the social sciences. Such methods require an in-depth study of nations.

This study chose Thailand as a case study, using interviews and a questionnaire survey following Wallace (1989); Akathaporn *et al.* (1993); Joshi and Ramadhan (2002) to elicit the perceptions of respondents in Thailand and analysing comment letters on IASC E65 to gather the views of other countries and the reaction of the IASC to these responses.

One of the main problems for research in the area of accounting in developing countries, as recognised in the study of Baydoun and Willett (1995), is access to data. Relevant data, which has the advantage of helping to build a general picture, is less easy to acquire in developing countries than in developed countries. Direct data from questionnaires is also less easy to obtain in developing countries. The researcher used the advantage of being a Thai national to gain access to relevant information. Moreover, the researcher has worked in the academia so used academic connections with businesses to facilitate the collection of data.

Another important area of international accounting is lobbying studies. Lobbying studies of IASs are an extension of national studies of standard setting in developed countries to the international accounting standards (Kenny and Larson, 1993). In order to assess the relevance of IASs to developing countries, the study of international accounting standard setting is helpful. In doing so, it is important not only to study the perception of people in the particular country, but also to understand the role and participation of developing countries during the IAS due process of setting an accounting standard which these countries will later develop as

their own standard. The theories of accounting standard setting will help formulate hypotheses relating to influences on international accounting standard setting.

However, these studies primarily examine lobbying activities in a particular country. Only few researchers have extended the lobbying literature into international accounting standard setting arena and investigated the role of lobbying in the IASC's due process (as discussed in chapter 2). Content analysis is widely used in lobbying studies which have led to general conclusions about motivation for lobbying of the IASC and the constituent participation. No investigation has been undertaken which made any strong linkage relating to the relevance of IASs to developing countries. The present study will therefore investigate lobbying of the IASC in an attempt to assess and discern the participation of developing countries in setting an international accounting standard. This includes examination of the extent to which comments from developing countries have been considered in the final standard.

As discussed in chapter 3, there is a lack of international accounting research relating to the adoption of IASs in Thailand. In particular, TASs have been based mainly on IASs. It is therefore useful to evaluate how relevant IASs are to Thailand, using IAS 41 as the case study.

5.5 Data Collection Methods

This study uses three different primary data sources: comment letters to IASC E65 available on the IASB's website, and data derived from interviews and questionnaires sent to people involved in setting TASs and in using financial information. The combination of these different methods allows triangulation. This helps the researcher crosscheck interpretation of data gathered by the different methods and to overcome potential bias (Hussey and Hussey, 1997, p.74), leading to greater validity (Silverman, 2000) and reliability than a single methodological approach (Denzin, 1970, cited in Hussey and Hussey, 1997). The effectiveness of triangulation is that the weakness in each single method will be compensated by the counter-balancing strengths of another (Jick, 1979).

Table 5-2 presents the relationships between the methods and the research questions as well as the research objectives.

 Table 5-2: Relationships between research objectives, questions and methods

Research Objectives	Research Questions	Methods
GO1	GQ _{1a}	Content Analysis of comment letters on E65, Interviews, Questionnaires
	GQ _{1b} _	Content Analysis of comment letters on E65, Interviews, Questionnaires
GO ₂	GQ ₂	TQ_2 , $TQ_{3 help}$ answer GQ2 in the particular case of Thailand
TO ₁		Interviews, Questionnaires
	TQ_3	Interviews, Questionnaires
TO ₂	TQ_2, TQ_3	Interviews, Questionnaires
TO ₃	TQ₄	Interviews, Questionnaires
AO ₁	AQ	Interviews, Questionnaires
AO ₂	AQ_{2} , AQ_{3}	Interviews, Questionnaires

5.5.1 Analysis of comment letters on IASC E65

In order to provide insights into what groups of respondents from many countries and various organisations thought about IASC E65 and the role of lobbying in an international accounting standard setting, respondents' letters were analysed using content analysis. This analysis approach is widely used in empirical studies on lobbying behaviour (Holsti, 1969:14).

5.5.1.1 Content analysis of comment letters

Submissions on exposure drafts are the most observable form of lobbying research (Tutticci *et al.*, 1994). Such research has addressed the factors motivating lobbyists to respond to exposure drafts and described the resultant impact on decisions made by standard setters (Deegan *et al.*, 1990; Francis, 1987; Lindahl, 1987; Puro, 1984; Sutton, 1984, and Watts and Zimmerman, 1986). Previous studies (e.g. Holsti, 1969; Sutton, 1984; McLeay, 2000; Kenny and Larson, 1993; 1995; MacArthur, 1988a, 1996, 1999; Larson, 1997; Guenther and Hussein, 1995; Larson and Brown, 2002; Puro, 1984; Francis, 1987; Tutticci *et al.*, 1994) have used a range of method of content analysis in analysing comment letters.

Following Kenny and Larson's (1993, 1995) studies, this research sought to analyse the development of IASs and lobbying behaviour of respondents. Data about respondents, such as country of origin, type of organisation and the level of country economic development, was combined with the results of the content analysis in order to perform tests analysing the existence of any patterns between the respondents. This study also applies in-depth analysis of comment letters on IASC E65 (McEnroe, 1993). This approach can help the researcher to gain more interesting issues. Fourteen individual issues were identified for specific comments and one open-ended question asking for other comments. This study analyses the responses to E65 on 14 separate issues. An open-ended question gave an interesting insight but cannot be analysed further in chapter 6. However, interesting facts providing more evidence to the individual question will be discussed where possible in chapter 6.

Finally, the comments and suggestions of respondents will be compared to the requirements in the final version of standard to see what influence, if any, the respondents had on the IAS. This last step is designed to test the IASC's adaptability and desire to be acceptable to its constituents, as well as to examine any significant influence of any one group on the IASC.

5.5.1.2 Characteristics of respondents

The comment letters on IASC E65 were from professional accounting bodies and standard setting bodies, international accounting firms, academics, multinationals and agricultural companies. Some special interest on accounting for agriculture groups also sent responses. Of the total number of 62 responses, only 53 responses were included in the statistical analysis because the other nine did not answer the separate questions specifically (see chapter 6, Appendix 6C). There was an administrative error by the IASC in the numbering of the comment letters⁶, in that numbers 32 and 53 were omitted. However, these general replies were also examined for perceived responses towards IASC E65 and are discussed in the relevant subsection.

Tables 6-3 and 6-4 in chapter 6 present the analysis of responses by group of countries to which they belong (categorised by level of economic development) and by type of organisation.

⁶ The researcher wrote the letter to the project manager to clarify the numbering of comment letters on E65 in 2001. The latter confirmed an administrative error in the number sequence. Letters were given numbers from 1 to 64 but 32 and 53 omitted so there were in total 62 responses.

5.5.1.3 Quantification of lobbying activity

Prior research has used a variety of techniques to quantify lobbying activity. There are two problems of quantification: how to count and categorise lobbyists, and how to count and categorise their responses. Lobbyists are commonly characterised by reference to groupings defined as seems appropriate to the particular set of comments and the method of quantitative analysis applied (Weetman *et al.*, 1996). The specific groupings vary from one paper to the next.

To categorise constituent participation by group, Tandy and Wilburn (1992), Briloff (1986), and Kenny and Larson (1995) categorised respondents in a similar way to facilitate comparability with prior literature. Their categorisations differ from IASC categorisations because IASC categorisations vary somewhat from ED to ED (Kenny and Larson, 1995). However, this study adopts the categorisations of Kenny and Larson (1995) and regroups some particular types of respondents, because IASC E65 is an industry standard that needs categorisation to reflect the comments from each group of respondents. For example, agricultural companies are grouped separately from general corporations, whereas IASC member bodies and standard setting bodies are grouped together because the majority of them represent both types of body.

Respondents were categorised by type of organisation and country of origin. Consistent with Tandy and Wilburn (1992), and Kenny and Larson (1995), responses were categorised by interest groups, such as professional accounting bodies, standard setting bodies, and so on, to facilitate comparability with prior literature. Then, all accounting organisations were aggregated into one large group to analyse responses because these organisations are more likely to interact with organisations whose interests are most closely aligned with their own (Kenny and Larson, 1995). International accounting firms were categorised as one group because they did not represent a particular country like other accounting organisations. Those committees specifically working on accounting for agriculture were also grouped together because they were specialists on this issue, and it would be useful to observe this group's responses separately. Finally, responses by categorisation of country, grouped as developed or developing, were analysed to see if there was a different pattern in responses.

5.5.1.4 Statistical analysis of data from the comment letters on IASC E65

The comment letters were downloaded from the IASC's website. All data from 14 issues of comment letters were coded and entered into SPSS format and categorised into groups (see chapter 6). One hypothesis in this study sought to test whether there was a difference of attitudes between respondent groups' responses to questions. An appropriate way to find out whether two variables are independent or associated is the chi-square test (γ^2) (Easterby-Smith *et al.*, 1991; Saunders *et al.*, 2000). MacArthur (1988a) indicated that testing for significant differences between different respondent groups is relatively basic, relying largely on descriptive analysis backed by χ^2 testing of contingency tables of frequency distributions. Therefore, the chisquare test was used in this study. The chi-square statistic is significant at p < 0.05. indicating significant differences between two groups. However, there are limitations to using the chi-square test. According to Bryman and Cramer (1997), the chi-square test can be used to compare the frequency of cases found in one variable in two or more unrelated samples or categories of another variable, and minimum expected frequency is larger than one. However, the test should not be used if any cell has an expected frequency of less than 1, or if 20 percent or more of the cells have an expected frequency of less than 5.

The result of this analysis is reported in chapter 6 and is included in the presentation of overall results in chapter 10. The issues discussed pertaining to IASC E65 were partly used to formulate the questions for interviews and the questionnaire survey, in particular to seek perceptions towards accounting for agriculture proposed in IASC E65.

5.5.2 Interview Survey

Content analysis alone is not sufficient to achieve all the research objectives, particularly relating to Thailand and accounting for agriculture, and cannot capture the perceptions and opinions of those involved in setting TASs and in using financial information. Of note, the study of comment letters on E65 did not provide any evidence of Thailand's view because there was no response from Thailand. An interview survey was therefore undertaken to elicit such information. Interviews also provide an added degree of confidence to findings, not available in questionnaires,

since interviewees can take their time answering questions, thus give more careful considered responses which, in turn, can be further explored and clarified if necessary. Interviews enable researchers to obtain deeply useful data since the researcher is able to clarify any misunderstanding in questions. The interviewer also has the opportunity to identify non-verbal clues which are present (Easterby-Smith *et al.*, 1991).

5.5.2.1 Sample selection

This study employed a non-random sampling technique to select interview respondents because respondents were required to have experience and in-depth knowledge of TASs, which are based mainly on IASs. Therefore, the sample was not representative in a statistical sense. However, the nature of the subject matter required people selected for the study to provide useful and meaningful information.

The sampling strategy employed is known as purposeful sampling (Patton, 1990; Saunders *et al.*, 2000). Under this strategy, criterion sampling was employed, i.e. only individuals that met pre-determined criteria were selected. The selection of respondents started with judgmental sampling in that the decision regarding whom to interview was made prior to the commencement of interviews. Once interviews had commenced, snowball sampling was used, which involved identifying more individuals to participate in the study from using other interviewees' recommendations.

Interview respondents were selected based on their position, experience and involvement in setting TASs or using financial information. They either influenced or were influenced by TASs directly and indirectly. Five categories of respondents were identified that could provide meaningful contribution and insights, namely, Thai standard setters, external auditors, regulators, preparers and users of financial reports.

5.5.2.2 Interview respondents

Respondents consisted of Thai standard setters, external auditors, regulators (stock market and company regulators), agricultural company directors, a banker and users of financial reports.

Originally, based on judgmental sampling, only 12 persons were selected for interview purposes (see Table 5-3). However, once the researcher was in Thailand and started the interviewing, more names were suggested by other interviewees. Interviews started at the end of December, 2001, and finished in early March 2002. In all, 15 interviews were conducted. Three targeted interview respondents refused to be interviewed. One worked in an international accounting firm that had been facing difficulties and the company was unwilling to give an interview or express his opinions to anyone. The other two were financial analysts who claimed it would be difficult for them to give an opinion or comment on issues related to accounting standards. They were more willing to help by answering the questionnaire. Therefore, the researcher sent the questionnaires to these two respondents. The researcher interviewed two academics as users of financial information instead of these two financial analysts.

The detailed analysis of interviewees is reported in chapters 7 and 8. The planned and actual number of interviewees in each group are presented in Table 5-3.

	No. of respondents			
	Planned	Actual		
Standard setters	2	3		
External auditors	4	4		
Regulators	2	3		
Agricultural company directors	2	2		
Bank financial director	-	1		
Users of financial reports	2	-		
Academics	-	2		
Total	12	15		

Table 5-3: Planned and actual interviewees by respondent groups

5.5.2.3 Interview Structure

Interview formats vary from the highly structured type to the unstructured type. Saunders *et al.* (2000) suggested that interviews might be categorised by the level of formality and structure. There are structured interviews, semi-structured interviews and unstructured interviews. Structured interviews have the disadvantages of being fairly rigid and unlikely to reveal insights to respondents' answers or perceptions. Thus, in this study semi-structured interviews were employed to provide more opportunities for interviewees to speak freely about their beliefs and allow the researcher to probe into respondents' reasoning and understanding. Although unstructured interviews may have provided more in-depth information (Fontana and Frey, 1998), the semi-structured approach was preferred because it gave the researcher control over time, content, and sequence of the interview. Moreover, this method was considered appropriate to conduct exploratory discussions in order not only to reveal the 'what' and the 'how', but also to place more emphasis on the 'why' (Saunders *et al.*, 2000: 245). Semi-structured interviews also give the potential for discovering issues that have not been considered before which are significant for understanding and help to address the research questions and objectives. Furthermore, semi-structured interviews allow the questions covered to vary from interview to interview and with the flow of the conversation. This was particularly suitable in the interview sets undertaken, since there was variation in the expertise and experience of interviewees.

5.5.2.4 Design of the interview guide

An interview guide was used to ensure that all issues intended for the research were covered in each of the interviews. The interview guide contained an outline or checklist of the topic and subtopics to be covered during interviews. An agenda of interview topics or a list of interview themes was sent in advance to each interviewee. This was intended to promote credibility through the supply of relevant information to participants before the interview and also validity and reliability through enabling interviewees to consider the information being requested and allowing them the opportunity to assemble supporting documentation from their files (Saunders et al., 2000). The interview themes were derived from the literature, the theories, and the information gained from the analysis of the comment letters on IASC E65, but with adjustments in order to take into account the institutional characteristics of Thailand (chapter 3) and particular issues related to accounting for agriculture (chapter 4). The questionnaires included open-ended questions to allow respondents to provide opinions and perceptions in their own words, and to avoid interviewer bias. Probes were used during the interview in order to seek further elaboration and clarifications.

5.5.2.5 Administration of the interview survey

This study conducted 'face to face' interviews with all respondents. Firstly, interview appointments were arranged through telephone calls made to the respective persons. As a lecturer in a University in Thailand, the researcher had developed personal relationships with some of the targeted interviewees. Once the researcher contacted them and asked for an interview, they were willing to be interviewed and recommended other key persons that should be interviewed to gain more insightful information. Through interviewees' recommendations, the researcher was able to gain access to other interviewees more easily than expected and they were willing to be interviewed.

All interview sessions were conducted in interviewees' offices. At the beginning of each interview session, the researcher explained the purpose of the study and the contributions that interviewees could make to the study.

Each interview lasted between two and three hours. All questions were covered in interviews. Although the researcher tried to adhere to the sequence of the interview themes, the contents of interviews were largely governed by the flow of thoughts of interviewees. Occasionally, the researcher would probe for more explanations and interrupt interviewees to ensure the interview session remained on track. Following the advice of Healey and Rawlinson (1993), sensitive issues were usually left until the end of the interview enabling a longer time for interviewees to build up trust and confidence in the researcher. During all interviews, the researcher made notes and tape recordings which interviewees allowed.

5.5.2.6 Reliability and Validity

The lack of standardisation in interviews may lead to concerns about reliability, which is related to issues of bias (Robson, 1993; Saunders *et al.*, 2000). There are two main types of bias:

1. *Interviewer bias*: The comments, tones or non-verbal behaviour of the interviewer creates bias in the way that interviewees respond to the questions being asked. It is also possible that the interviewer will demonstrate bias in the way s (he) interprets responses (Easterby-Smith *et al.*, 1991).

2. Interviewee or response bias: Interviewees may, in principle, be willing to participate but may be sensitive to the in-depth exploration of certain themes, which they do not wish, or are not empowered to discuss. The outcome of this may be that interviewees provide a partial picture of a situation which casts them in a socially undesirable role or the organisation they work for (Saunders *et al.*, 2000).

Validity is concerned with the extent to which 'the researcher has gained full access to the knowledge and meaning of informants' (Easterby-Smith *et al.*, 1991: 41). It refers to the extent to which the research findings accurately represent what is happening in the situation; in other words, whether the data collected is a true picture of what is being studied (Hussey and Hussey, 1997). During the interview process the researcher attempted to promote validity and reliability as discussed earlier in each subsection of the interview survey. Moreover, the researcher studied relevant available documents on issues relating to interview topics to assess the reliability of information given by respondents and ensure respondents were selected based on their experience and knowledge in relation to the objectives of this study.

5.5.2.7 Statistical analysis of data from the interview survey

The tape-recorded data were first transcribed. Then both the transcribed data and data from note taking were analysed and classified into similar categories. Descriptive analysis was undertaken using frequencies to make inferences about the results. The results are reported in chapters 7 and 8. Since this study comprised only 15 interviews and the amount of data was moderate, the researcher found it easier to do the coding and retrieval of data manually. Moreover, interviews were conducted in the Thai language and did not suit computer programs. This also gave the researcher the opportunity to discern more ideas or implications that had been mentioned during interviews while reading through the interview scripts repeatedly.

5.5.3 Questionnaire Survey

This section describes how the questionnaire survey was undertaken, starting with descriptions of targeted respondents, how the questionnaire was designed, tested, rationale for the questions, and how the questionnaire was administered.

Advantages of questionnaire surveys, according to Hussey and Hussey (1997), Saunders *et al.* (2000) and Babbie (2001), include the following:

- They enable the study of a larger population by making inferences about the population from the study of samples; this is cheaper and less time consuming than studying the whole population.
- They facilitate replication and comparative studies.
- Such surveys are transparent, since the methods and procedures can be made visible and accessible to others, so that the design and implementation can be assessed.

However, a questionnaire survey usually involves the use of structured questions which necessarily elicit a lesser depth and quality of information than an interview (Hakim, 1987: 49). In addition, a questionnaire survey may demand a lot of time and energy to obtain a good rate of return.

Questionnaire surveys can be conducted either by post, interview or telephone. For this study, all of the sample groups were contacted firstly by telephone to explain the purpose and content of the questionnaire. Because the questionnaire was quite long, they were also asked for their commitment to respond within a given time. The questionnaire was then posted to targeted respondents willing to answer it. Further advantages of postal questionnaires are the ability to reach respondents in widely dispersed locations, and they are reasonably inexpensive and easy to administer. However, postal questionnaire disadvantages include a low response rate, resulting in non-responses bias; no opportunity to correct misunderstandings or to probe; no control over the person who actually completes the questionnaire; and no check on incomplete responses or incomplete questionnaires (Oppenheim, 1992: 102).

The aforementioned disadvantages of using a postal questionnaire were acknowledged and attempts were made to reduce the limitations. Efforts to increase the response rate are discussed later when the administration of the survey is presented. The questionnaire was pilot-tested to reduce ambiguities. In order to deal with the inability to probe in the questionnaire survey, open-ended questions were included so that respondents could explain their answers if they felt the need to do so. Moreover, the interview survey elicits more in-depth information to supplement that derived from the questionnaire survey. Although there was no control over the person who completed the questionnaire, the analysis of respondents' backgrounds helped to confirm that the persons intended for the study had completed the questionnaire.

5.5.3.1 Questionnaire Respondents

One set of questions was used but modified to suit each group of respondents. The sequence of questions for each respondent group are different. Appendix 5A shows the detailed questions.

The questions focused on issues pertaining to the adoption of IAS 41 in Thailand. Questionnaires were distributed to four main categories of respondents: users, general preparers, preparers specific to agriculture, and auditors.

To help answer the research questions and to accomplish the research objectives, the questionnaire was designed to gather qualitative information. Inevitably, respondents would require relatively high skills and knowledge in accounting to cover all questions. In particular, there were specialist questions related to accounting for agriculture. Most questions focused on issues related to the adoption of IAS 41 in Thailand. The following sections explain how the researcher tried to obtain effective answers. The distribution of respondents and response rates is shown in Table 5-4.

	No. of j	firms	No. of	No. of	Response
	Population	Sample	Distribution	Responses	rate
Financial Analysts Firms	37	5	30	15	50%
Agricultural Companies	20	20	20	8	40%
Other Listed Companies*	300*	30	30	7	23.3%
Big Five Accounting Firms	5	5	30	17	56.7%
Total	474	60	110	47	42.7%

Table 5-4: Respondent	groups and	Response rate
-----------------------	------------	---------------

* Excluding 62 companies in the banking, financial services and insurance sectors.

5.5.3.2 Sample selection

As indicated previously, there were four groups of respondents. Each group is discussed, in turn, below. Having respondents who are highly qualified and experienced is more likely to lead to reliable and relevant responses.

• Financial Analysts

Analysts were selected, rather than the chief executives of analyst firms, because analysts were most involved as regular users of financial information. Analysts are an established user group of accounting information, and one that is more likely to be familiar with accounting than other groups (Harding and Mckinnon, 1997). Thus, the questionnaire to users was sent to financial analysts working with investment consultant companies.

From 37 investment consultant firms⁷, only 5 were selected to distribute the questionnaire to their employees. In order to obtain a high response rate, the researcher contacted the companies' chief executives by phone and asked them for permission to distribute the questionnaire. Only 5 companies were willing to respond to the questionnaire within the given time. Other companies said it would be inconvenient. Therefore, each of the five companies was sent 6 copies of the questionnaire to distribute to their equity analysts in order to achieve a similar total number of respondents from each group. Companies were asked to select financial analysts experienced in using agricultural companies' financial reports, if possible.

• Agricultural companies

The listed companies on the Stock Exchange of Thailand were selected as the population of preparers. The total 382 listed companies⁸ were classified into two main groups, the agribusiness group (20) and the non-agribusiness group (300). All 20 listed companies in the agribusiness group were sent the questionnaire. However, two company directors of two agricultural businesses were interviewed prior to questionnaire. During interview sessions, the researcher discovered these interviewees had no idea what IAS 41 was and had to explain to them the main issues of this standard. Therefore, when interviewing them, the researcher could only focus on the main issue of IAS 41, namely, using "fair value" to determine the value of an agricultural asset, while questions in the questionnaire were more specific about accounting for agriculture.

⁷ Source: From the list of the Office of the Securities Exchange Commission of Thailand as at January 2002.

⁸ Source: From the list of the Stock Exchange of Thailand as at January 2002.

In order to identify what kind of agricultural business respondents were in, they were asked to identify the main products of their companies. One was a company trading in agricultural produce, four produced livestock meat, poultry and living animals, and three had plantation of trees producing oil and rubber.

• Other listed companies

Although other listed companies were not directly affected by the accounting standard for agriculture, they might provide further information from another perspective about issues related to current accounting practices and possible problems arising from the adoption of IASs in general. A sample of 30 only other listed companies was selected randomly from the non-agribusiness group (300), excluding banking (14), financial services (27), and insurance (21). With time constraints, only 30 of 300 companies were randomly chosen. Companies in those sectors were not included in this study because they have specific business transactions and are required to comply with specific accounting standards.

• External auditors

Questionnaire was also distributed to all Big Five accounting firms⁹. Each accounting firm was first contacted by telephone to ask for co-operation in distributed to auditors who were experienced in auditing the financial reports of agricultural companies.

5.5.3.3 Response rate

A self-addressed, stamped envelope was provided with each questionnaire. Questionnaires were mailed out on 15 March 2002 and respondents asked to reply before the end of April 2002. However, only 40 responses had been received by the end of April. In early May 2002, follow-up telephone calls were made to obtain more responses. Most companies contacted asked for more time to complete questionnaires because during the previous period they had been busy completing the auditing of financial statements of listed companies as required by the SET.

⁹ When the researcher distributed the questionnaire there were Big Five international accounting firms. One of which was facing difficulties at that time.

Subsequently, seven further questionnaires were received, five from listed companies and two from auditors. All responses were returned by post.

Table 5-4 shows the overall response rate for the study was ultimately 42.7%. Of the 110 questionnaires initially sent out during the fieldwork, 53 were returned (see also section 5.5.3.7). Six questionnaires returned from financial analysts were not usable because they had not completed any part of the questionnaire. Therefore, the analysis of results in this study is based on 47 responses.

There was a 50% response rate from financial analysts. Questionnaires returned from financial analysts were collected by their firms and returned by post. As previously stated, six of the 30 questionnaires distributed to them were returned uncompleted. Two respondents who returned blank questionnaires indicated they were unable to answer questions because they had had no experience in analysing the financial reports of agricultural companies, providing a possible explanation for the incompletion of other questionnaires. Lack of experience made it difficult for respondents to answer questions.

All five financial analysts firms and the Big Five accounting firms returned at least one questionnaire each. The Big Five firms achieved the highest response rate, while the other listed companies had the lowest one. Big Five firms' high response rate may have been due to the auditors' work in both accounting and auditing. Therefore, accounting standard would be more relevant to their work. In addition, questionnaires' results revealed that, on average, those who worked for the Big Five firms had a higher level of education, in particular in the area of accounting (see Appendix 9C), perhaps explaining why they were more enthusiastic in their response than other groups. Other listed companies returned only seven of 30 distributed questionnaires, possibly because the questionnaire was too general and not particularly related to their work.

Surprisingly, although the questionnaire was directly related to their work, only 8 of 20 agricultural companies returned it, perhaps because they had a negative attitude towards the adoption of IAS 41 but they did not want to appear to be opposing the policy of the ICAAT. They may also have been reluctant to show they did not fully

understand it. When the researcher interviewed one company director of an agricultural company, he seemed to argue against the adoption of IAS 41 since he believed fair value accounting could not work effectively in the context of Thailand. After finishing the interview session with him, he and another company director were given a questionnaire each to complete, which elicited their views on issues related to IAS 41 not covered by interview questions. Their completed questionnaires were returned in a few days later. Analysis of questionnaire data revealed one company director considered IAS 41 differently from the view he had expressed during the interview. In the questionnaire, he was more supportive of the adoption of IAS 41 but he expressed some concerns about possible unreliability of fair value measurement and unavailability of fair value information. He was perhaps reluctant to express his disagreement with IAS 41 issues on paper. Another possible reason for his changed attitude may have been his careful study of the standard in the meantime and finding his own solutions to the problems he initially perceived. Another interviewee working on E65 steering committee commented that IAS 41 allows companies to value biological assets and agricultural produce at cost in cases where fair value information is unavailable. This solves the problem of unreliability and unavailability of fair value information.

Another reason for the low response rate may have been due to IAS 41's nonadoption in Thailand prior to and during the study period, thus respondents generally lack motivation to comment on it. External auditors were much more enthusiastic in their response due probably to their greater involvement in accounting standard setting, either directly or indirectly.

5.5.3.4 Questionnaire Design

In designing the questionnaire, previous literature related to IASs and the adoption of IASs in developing countries as well as the theoretical framework of standard setting were taken into consideration. In particular, factors mentioned in prior literature as influencing the adoption of IAS in developing countries and the extent of IAS adoption were considered relevant for inclusion in the questionnaire.

The Thai language was used in the survey questionnaire because although English is widely understood and presently used in international business in Thailand, using the Thai language would elicit higher responses from respondents. Most Thai universities teach in the Thai language so respondents may have found it difficult to respond to the questionnaire in its English version. Moreover, respondents might misinterpret the meaning of English words thus affecting the reliability of answers to questions. In order to avoid misunderstanding or ambiguity as a result of translating specific accounting terms from English into Thai, the researcher attached a note of terminology explanation to the questionnaire survey.

The questionnaire was divided into three sections. Section 1 contained general questions about TASs. All respondent groups answered this section. Section 2 (questions 26 to 51) asked specific questions about accounting for agriculture company directors, external auditors, and financial analysts. Questions 52 to 58 in section 2 asked other listed companies about fair value accounting. Section 3 elicited background details about respondents, for example, current profession and job description, level of education, professional qualifications and working experience.

The questionnaire contained both closed and open-ended questions. Closed questions give respondents a fixed number of choices while open-ended questions require respondents to provide answers in their own words. As far as possible, closed questions were utilised to ensure the questionnaire could be completed in a short time (Oppenheim, 1992). Respondents can perform with greater reliability the task of answering questions when response alternatives are given (Fowler, 1993). Moreover, closed questions are easy to process and analyse. However, disadvantages of closed questions were recognised, which include loss of spontaneous response and bias in answer categories. Thus, open-ended questions were included since they allowed an opportunity to probe, and obtain more detailed, unconstrained answers, and spontaneous answers (Oppenheim, 1992).

In order to obtain respondents' opinions on issues relating to factors influencing the adoption of IASs in Thailand, a 5-point Likert scale was used. The Likert scale allows participants to give more discriminating responses, and to state if they have no opinions, by providing them with a form of rating scale (Hussey and Hussey,

1997). Consistently throughout the questionnaire, the first rank score on the scale was set to mean a favourable attitude and a final rank score an unfavourable attitude. For example, a score of '1' represented for 'strongly agree' or 'very important' and '5' indicated 'strongly disagree' or 'of little importance'. Hussey and Hussey (1997) pointed to a further advantage of using a Likert scale in that a number of different statements can be provided in a list which does not take up much space, is simple for respondents to complete, and simple for the researcher to code and analyse.

5.5.3.5 Pilot testing

The purpose of a pilot test is to refine the questionnaire so that respondents will have no problems in answering the questions and there will be no problems in recording the data (Saunders *et al.*, 2000). According to Oppenheim (1992), "studies which have been inadequately piloted or not piloted at all, will find that a great deal of effort has been wasted on unintelligible questions producing unquantifiable responses and uninterpretable results" (p. 64). In addition, a pilot test will help to obtain some assessment of the questions' validity and the likely reliability of the data that will be collected (Saunders *et al.*, 2000). Hussey and Hussey (1997:163) suggested that, at the very least, the questionnaire should be tested among friends or colleagues, but as far as possible on people similar to those in the sample. Similarly, Babbie (2001) commented, "it is not usually essential that the pre-test subjects comprise a representative sample although you should use people to whom the questionnaire is at least relevant" (p. 250). The steps taken to test the questionnaire are described below.

As a lecturer in a university in Thailand, the researcher was allowed to pilot test the questionnaire among a class of Master degree students in professional accounting. The draft of the questionnaire was also sent to two lecturers in Accounting in the same university, and one professor in accounting in the UK to obtain their comments. The researcher received 15 responses, ranging from comments on wording and technical terms that required further explanation, to the sequencing of questions, greater clarification of some questions to avoid misunderstanding or ambiguity of meaning, and adjustments to others to make them more relevant to the research

objectives. After taking into consideration all comments and making necessary amendments and modifications, the questionnaire was finalised.

5.5.3.6 Rationale for the Questions

The main objective of a using questionnaire survey was to gain more insight into respondents' perceptions of and opinions on TASs, which are mainly based on IASs, as well as the adoption of IAS 41 in Thailand. Questions were divided into 3 sections (see a list of questions in Appendix 5A).

Section 1: Setting Thai Accounting Standards

Part 1 asked for general information about respondents' experience of preparing or using financial reports in accordance with TASs. These questions came from a review of academic journals or articles focusing on problems associated with setting TASs.

Part 2 asked about respondents' participation in the accounting standard-setting process to assist understanding of the development of Thai accounting. As interested parties in TASs, respondents were asked about their involvement in setting TASs.

Part 3 sought to identify factors influencing the setting of TASs. These factors were suggested from the review of literature in Chapter 2. The researcher also left space for respondents to identify other factors they considered influential but not previously mentioned.

In order to help evaluate the relevance and acceptability of TASs adapted from IASs, Part 4 first asked whether respondents were aware that TASs were based mainly on IASs and their opinions on the adoption of IASs. Respondents were asked whether they thought IASs helpful to Thailand to improve the quality of financial reporting. In order to identify whether the development of Thai accounting, in particular accounting education, affected the relevance and acceptability of IASs to Thailand, Question 16 asked respondents to indicate the extent identified factors affected the reliability of TASs incorporating IASs. Part 5 asked their opinions on accounting regulation and enforcement.

Section 2: Accounting for Agriculture

Part 1 focused on current accounting measurement and disclosure practice as regards accounting for agriculture in Thailand. Following the IASC's issuance of IAS 41, companies were allowed to apply IAS 41 voluntarily because there was no TAS yet for this issue. Respondents were asked their opinions on the relevance and acceptability of IAS 41 in Thailand. Part 2 concentrated on 14 issues discussed in IASC E65. The main principle of this standard is applying the 'fair value' method.

Section 3: Information about respondents

Part 1 elicited general information about respondents, including academic and professional qualifications. Part 2 asked for information about working experience.

5.5.3.7 Administration of the questionnaire survey

Suggestions from several authors (e.g. Hussey and Hussey, 1997; Oppenheim, 1992; Babbie, 2001) on how to maximise the response rate were followed. The response rate can be increased by keeping the questionnaire as short as possible and using closed questions. However, in this study the questionnaire contained a number of questions designed to help evaluate the perceptions of respondents towards issues relating to the adoption of IASs in setting TASs, in particular accounting for agriculture. Therefore, the questionnaire contained both general questions about TASs, since they are mainly based on IASs, and specific questions about accounting for agriculture. The researcher tried to probe respondents' perceptions and compare the consistency of answers to questions.

The questionnaire was mailed with a covering letter introducing the researcher and explaining the purpose of the questionnaire. To encourage a higher response, the researcher requested an interviewee who was working in the Office of the SECT to distribute the questionnaire to listed companies on the SET because a personal relationship may encourage more responses. As regards the questionnaire to financial analysts the researcher first contacted companies to assess their willingness to respond to the questionnaire. When they agreed to do so, the questionnaire was posted to them.

5.5.3.8 Statistical analysis of data from the questionnaire survey

Data collected from the questionnaire were coded and then analysed using SPSS for Windows. Descriptive analysis of the results was conducted to obtain the frequency, means, ranking, standard deviation and distribution of responses.

Data from the questionnaire survey was also tested for differences in responses based on four groups of respondents. It was hypothesised that different respondent groups would have different perceptions of issues relating to setting accounting standards and adopting IAS 41 in Thailand. Two alternative tests are available, parametric or non-parametric, to test statically for differences between respondent groups. The test employed depends on the distributional assumptions made regarding the population and the level of measurement of the variables, i.e., nominal, ordinal or interval (Diamantopoulos and Schlegelmilch, 1997). Silver (1997: 223) and Easton and McColl (2002) suggest that to test the differences between two populations, the Mann-Whitney test can be applied to quite small samples, where $n_1 > 10$ and $n_2 > 10$, with no assumption about normality, while a two sample t-test can also be used with the assumption that the underlying distributions are normal.

Since the study sample was small and the variables in the questionnaire were measured on ordinal (ranked) and nominal (classificatory) scales, a Mann-Whitney Test and a two-sample *t*-Test were utilised to determine whether differences between the groups were statistically significant. A 5% level of significance was used in this study as in studies in the social sciences (Silver, 1997). The results of the analysis are reported in chapter 9.

5.6 Ethical Implications

Possible ethical issues of this study may arise from data collection methods, the respondents, and the dissemination of research reports. In the present study, interview and questionnaire survey procedures were carefully considered beforehand to ensure ethical conduct was maintained throughout the study stages. In the negotiating process, the researcher had to ensure people were not deceived and coerced into participating in the surveys. The objectives and purpose of the research were clearly stated and any implications for the person and the organisation were

pointed out to enable them to give their informed consent to participation in the study (Oppenheim, 1992). Saunders *et al.* (2000) referred to the importance of not intruding on the participant's privacy; the researcher never asked respondents to participate in any action that intruded on their privacy and went beyond the scope of the access agreed.

During the data collection stage, the researcher strictly maintained confidentiality of the information given by interviewees and questionnaire respondents. In the analysis stage, the researcher avoided being selective about which data to report and where appropriate, avoided misrepresenting its statistical accuracy (Zikmund, 1997). In the dissemination of the results of this study, anonymity and confidentiality are maintained. Names and positions of respondents are not revealed; instead they are identified by a coding system using the alphabet (e.g. Financial analyst A/B/C, External auditor A/B/C etc.).

5.7 Summary and conclusions

This chapter first formulated a set of research hypotheses to help answer the research questions (5.2). A review of the literature relating to methodology in the area of international accounting research (5.3) was presented to assess the status of research in this area. The review revealed little evidence of empirical studies focusing on the adoption of IASs in developing countries. Moreover, a review of existing literature examining the relevance of IASs to developing countries indicated a lack of studies investigating the role of developing countries in setting IASs during the lobbying process of IASs, and developing countries' influence on the final IASs, in particular the accounting standard for agriculture. Such paucity highlights a gap in the literature and the need to examine the relevance of IASs to developing countries, in particular the adoption of IAS 41 in Thailand. The chapter also described and evaluated the research methods employed in this study (5.4). After discussing the methods employed and how each method was administered, this chapter explained how data would be analysed. Finally, as with other research in the social sciences, there was a need to reflect on the ethical implications of this study (5.6). This chapter has outlined the main techniques and procedures to collect and analyse data as well as to test research hypotheses. These will be empirically demonstrated in chapters 6 to 9.

Appendix 5A The list of questions in the 4 sets of questionnaires

Numbers 1-4 at the top of the column on the right hand side of the table represent

following. ---

Other listed companies External auditors П II ŝ 4 Financial analysts II

Agricultural companies u 2

GI GI<	(<u>7</u>)	3	(†)
Ports? G1 ug/preparing financial G2 considered as difficult G3.1 issues G3.1 issues G3.2 n come issues n cg4.1 decisions G4.1 decisions G4.2 n cg4.2 n cg4.2 decisions G4.3 decisions G5.1 decisions G5.3 decisions G5.3 decisions G5.3 decisions G5.3 decisions G5.3 decisions G5.6	+	3	(4)
ports? G1 g/preparing financial G2 considered as difficult G3.1 issues G3.1 above issues G3.2 n come issues above issues G4.1 constraint G4.2 n G4.3 n G4.3 n G4.3 come issues G4.3 come issues G4.3 dot G4.3 dot G4.3 filom G4.3 of G5.3 G5.3 dot G5.3 dot G5.3 dot G5.3 dot G5.3 dot G5.3 dot G5.3 constraints of G5.3 dot G5.3 dot G5.3 dot G5.3 dot G5.5 dot G5.6 dot G5.6	· 5		
<i>nrt 1: General information</i> G1 Do you verteriene and difficulties in using/preparing financial G2 Do you verteriene and difficulties in using/preparing financial G2 Please tick any of the following you have considered as difficult G3 Please tick any of the following you have considered as difficult G3 Please tick any of the following you have considered as difficult G3 when using/preparing financial reports G3.1 • Comparability of financial reports G3.2 • Lack of sufficient information to make decisions G3.2 • Lack of sufficient information to make decisions G3.2 • Too many accounting standards in some issues - • Too many accounting requirements G4.1 • Too many accounting requirements G4.1 • Consult the ICAAT G4.3 • Consult the Company's auditor G4.3 • Consult the Company's auditor -	· 5		
For what purposes do you use financial reports? G1 Do you experience any difficulties in using/preparing financial G2 Please tick any of the following you have considered as difficult G3.1 when using/preparing financial reports G3.1 • Comparability of finagrial information G3.3 • Taxo unanise for finangrial information G3.3 • Too many accounting standards in some issues - • Too many accounting requirements G3.3 • Too many accounting requirements - • Too many accounting requirements G4.3 • Too many accounting requirements - • Too many accounting requirements G4.3 • Too many accounting requirements - • Too want the Office of the SECT G4.3 • Consult the ICAAT - • Consult the company's auditor - • Consult the recomp	· 5		
Do you experience any difficulties in using/preparing financial G2 Peports in accordance with TASs? Pease tisk any of the following you have considered as difficult when using/preparing financial reports G3.1 • Comprehension of technical words or issues G3.1 • Comprehension of technical words or issues G3.1 • Comprehension of exclinagial information G3.2 • Lack of sufficient information to make decisions G3.2 • Availability of accounting standards in some issues - • Too many accounting requirements - How do you solve such a problem? G4.2 • Onsult the ICAAT G4.2 • Consult the Contrantion G4.2 • Consult the Contrant's auditor G4.2 • Consult the contrant's auditor - • Consult the contrant'	5	·	·
reports in accurate with 1.735% reports in accurate with 1.735% ergonts in accurate with reports G3.1 • Comprehension of the following you have considered as difficult G3.1 • Comprehension of technical words or issues G3.1 • Lack of sufficient information G3.2 • Lack of sufficient information G3.2 • Lack of sufficient information G3.2 • Comparability of finagral information G3.2 • Availability of accounting standards in some issues - • Too many accounting requirements - How do you solve such a problem? G4.1 • Ask companies for additional information G4.3 • Ask companies for additional information G4.3 • Consult the ICAAT G4.3 • Consult the company's auditor G4.3 • Consult the company's auditor - • Consult the academic processor - • Inderstandability G5.3		ธ	5
Prease for any of the totolowing you have considered as unicounter the any of the information to make decisions G3.1 • Comparability of finangial information G3.3 • Lack of sufficient information to make decisions G3.3 • Lack of sufficient information to make decisions G3.3 • Comparability of finangial information G3.3 • Comparability of accounting standards in some issues - • Availability of accounting requirements G4.1 • Consult the ICAAT G4.3 • Consult the Company's auditor - • Consult the company's auditor - • Consult the company's auditor - • Consult the academic professor - • Inderstandability - • Consult reporting based on TAS?? G5.3 • Relevance G5.3 • Constency G5.5 <		T	
Comparability of fanageial information to make decisions Comparability of fanageial information Comparability of fanageial information Comparability of accounting standards in some issues Availability of accounting requirements Availability accounting requirements Consult the ICAAT Consult the Company's auditor Consult the company's auditor			
Comparability of finagrial information to make decisions contractions of transmissions of sufficient of transmissions contractions of sufficient of transmissions contractions contracting contractions contracting contractions contracti	1 60	1 20	5
Comparability of finagral information Comparability of finagral information Too many accounting standards in some issues Too many accounting requirements Tingersan do you solve such a problem? Timelines Timelines	+	; ;	
Compatibution of numeration Availability of accounting standards in some issues Too many accounting requirements How do you solve such a problem? Ask companies for additional information Ask companies for additional information Consult the ICAAT Consult the ICAAT Consult the Company's auditor Consult the company's auditor Consult the academic professor Consult the academic professor In general how do you evaluate qualitative characteristics of financial reporting based on TASs? Consult the company's auditor Consult the academic professor In general how do you evaluate qualitative characteristics of financial reporting based on TASs? Constructed Constituty Constructed CONSTRUCT Constructed Con		1	-
Avanantity or accounting standards in some issues Too many accounting standards in some issues How do you solve such a problem? Ask companies for additional information Ask companies for additional information Consult the ICAAT Consult the ICAAT Consult the ICAAT Consult the CIAAT Construct Const	5	5	
 Too many accounting requirements How do you solve such a problem? How do you solve such a problem? Accommanies for additional information Consult the ICAAT Consult the ICAAT Consult the Company's auditor Consustantity Consult the company's auditor Consult the company's auditor Consult the company's auditor Consult the constantility Constantility	-	1.1	775
now do you solve such a pronemi G4.1 • Ask companies for additional information G4.1 • Consult the LCAAT G4.3 • Consult the Office of the SECT G4.3 • Consult the company's auditor G5.1 • Consult the profinit based on TASs? G5.1 • Understandability G5.3 • Relevance G5.3 • Comparability G5.3 • Comparability G5.3 • Comparability G5.3 • Comparability G5.3	67.5	677	67.4
Consult the ICAAT Consult the ICAAT Consult the Office of the SECT Consult the Office of the SECT Consult the company's auditor Consult the company's auditor Consult the academic professor Constant the academic professor Co	•	,	
Consult the Office of the SECT Consult the Company's auditor Consult the company's auditor Consult the academic professor In general, how do you evaluate qualitative characteristics of financial reporting based on TASs? Constant the profiting the characteristics of Academic professor Constant the company's auditor Comparability	G3.1	G3.1	5
Consult the company's auditor Consult the academic professor In general. how do you evaluate qualitative characteristics of financial reporting based on TASs? Cunderstandability Constrainty Constrainty Constrainty Consistency Consistency Consistency Constrainty Con	•		
Consult the academic professor In general, how do you evaluate qualitative characteristics of financial reporting based on TASs? Conderstandability Constant reporting Consistency Consistency Consistency Consistency Constant reported by	G3.2	G3.2	
In general. how do you evaluate qualitative characteristics of financial reporting based on TASs? Inderstandability Reliability Comparability Consistency Inderstands	G3.3	G3.3	
inancial reporting based on TASs? Understandability Relevance Relability Comparability Consistency Timeliness			
Understandability Relevance Reliability Comparability Consistency Timeliness			
Relevance Reliability Comparability Consistency Timeliness			
Reliability Comparability Consistency Timeliness			
Comparability Consistency Timeliness			•
Consistency Timeliness			
Timeliness			
 Are there any differences in the quality of financial reporting of MNCs and locat companies? 	•	•	•
•	•	•	5
 If your company applies a global audit programme, please explain how you adjust this programme to confirm with TASs. 	•	•	G5*
Part 2: Puricipation in accounting standard setting 9. How are you aware of all new TASs?			
	G4.1	G4, 1	G6.1
the DBD	G4.2	G4.2	G6.2
•	G4.3	G4.3	G6.3
10. Do you take part in the Thai accounting standard setting process			
• No	G5.1	GS.1	G7.1
As a member of the working group on the ED G7.2 G	-	G5.2	G7.2
-	G5.3	<u>G5.3</u>	G7.3
As a consultant of the ICAAT G7.4 G:	G5.4	G5.4	G7.4

Questions		Ì		ł
Indirectly. are you involved in any stage of the Thai accounting standard setting process?				
No	G8.1	G6.1	G6.1	G8.1
As a commentator on the ED	G8.2	C6.2	G6.2	G8.2
As an attendant at public hearings	G8.3	G6.3	G6.3	<u>G</u> 8.3
Are you satisfied with the responses by the ICAAT?	8	67	5	ΰ
Are you satisfied with established TASs?	G10	G8	80	GIO
1.3. Influences on Thai accounting standards Do you believe that international influences have played a major				
role in the development of TASs?	GH	69	6	GII
If you believe in international influences please indicate your level				
agreement/disagreement with the tottowing Role of LASs in harmonisation of accounting standards	G12.1	G10.1	G10.1	G12.1
Multinational corporations	G12.2	G10.2	G10.2	G12.2
Acceptance of IASs by international lenders	G12.3	G10.3	G10.3 G12.3	G12.3
Acceptance of IASs by global capital markets	G12.4	G10.4	G10.4	G12.4
Financial assistance by international organisations	G12.5	G10.5	G10.5	G12.5
Transferred accounting technology and education	G12.6	G10.6	G10.6	G12.6
Which of the following internal influences do you think has				
influenced the development of TASs?		1.1.0		
Local companies influence	013.1			1.00
Local users' needs	G13.2	<u>GH.2</u>	GII.2	G13.2
Part 4: Relevance and acceptability of IASS' adaptation from IASS	20	615	210	25
Are you aware that 1 Abs are used that you 1 Abs?				
policy based mainly on IAS?	G15	G13	GI3	GIS
Should Thailand adopt all the IASs?	G16	GI4	G14	G16
Which of the following do you think may affect the reliability of				
1 ASs adapted from 1ASs? Transformer for the transformer	1 1 1	0151	1510	1210
I ranstation tanguage providits	C112	<u>6152</u>	G15.2	617.2
	2110	2 2 2 2	15.2	17.12
1 tme constraints	11/10	2151		
 Lack of expertise To what extend to you parse with the following statements? 	†. 10	+	+	
o what extent to you agree what the following statements: In general, has are helpful to Thailand to improve the quality	1819	פועד	6161	G18 1
The use of TASs based on IASs in preparing financial reporting				, ei
could help you to better use financial reports	U18.2	210.2	7.015	010.2
If there were no TASs, which accounting standard would you				
consider following? I A Se	'	G17.1	G17.1	G19.1
US GAAP	•	G17.2	G17.2	G19.2
Part 5: Accounting regulation and enforcement				
orner the new Accounting Act (2000) indicating serious permanes for companies who do not comply with the requirements of TASs.	G19	G18	G18	G20
do you think it would force companies to follow those				
requirements?				
To what extent do you agree with the following statements? The Office of the SECT has strictly monitored listed companies'	G20.1	G19.1	G19.1	G21.1
compliance with TASs				
Rigorous penal provisions of the SECT Act induce companies to comply with the standards	G20.2	G19.2	G19.2	G21.2
The quality of the financial reporting of listed companies is	G20.3	G19.3	G19.3	G213
higher than that of non-listed companies			-	

144

Circonous			-	
• The amounts of commitments for the development or acquisition	,	A10.7	ı	•
of BAS.		0 0 0 0		
 Forward contracts to set of buy Au and break business of the set of set of the set of	,	A10.8		•
 Risks related to the nature of BAs and AP 	ŗ	A10.9	•	'
 Agricultural land valuation method 	·	A10.10	•	•
ļ.	•	A11.1	•	•
 Using commodity contracts to hedge price risks 		A 11 7		1
Other risk management ·	·	7117		
How do you report the risk management transactions in FS? • Price risks	,	A12.1	•	·
Other risks	,	A12.2	•	
Regarding the definition of FV used in IAS 41, do you believe that	A5	A13	-	Α7
with an exercise of the second statements? All of these are What extend do you agree with following statements? All of these are hered on the content of IAS 41. E65 and CLs on E65 (Table 9-7F).	A6	A14	•	A8
	Α7	AIS		A9
Do you expect any problems with accounting measurement and disclosure or other issues if Thailand adopts IAS 41 using FV?	•	A16*	-	
Do you think an accounting standard for agriculture should include Do you think an accounting standard for agriculture should include accounting for commodity contracts?		A17	•	A 10
In general, do you agree that for investors and creditors, all BAs should be measured at fair value and that, at the point of harvest, all AP should be measured at its fair value?	A8	A18	1	AII
How do you define 'fair value'?	•		F2*	•
If you apply fair value, how do you obtain information about FV?			F3*	•
Please explain any difficulties in measuring the FV of assets		·	F4*	·
For what purposes do you use FV measurement to account for? • For compliance with TASs	,		F5.1	•
For management decisions	.	•	F5.2	•
 For providing additional information for investors, creditors or other users 	,		F5.3	1
Do you believe using fair value measurement can provide more meetiul information to users than historical cost?	•		F6	'
Do you believe FV can be measured reliably on a consistent basis?	•	•	F7	•
In general, do you agree with fair value measurement?	•	'	F8	•
Section 3: Information about respondents Part 1: General information				
What is your nationality?	= !	=	=	= 2
	2	2	17	71
 Please inuicate the level of study. sherify subject and country of study. 	13	13	13	B
62. Are you a member of the ICAAT?	4	I4	14	4
63. What professional qualifications have you obtained?	15.1	15.1	15.1	15.1
	15.2	I5.2	15.2	I5.2
CPA of another country	15.3	I5.3	15.3	I5.3
	15.4	I5.4	I5.4	15.4
Part 2: Working experience	16	16	16	2
65. How many years have you worked of in area of accounting?	2	17	17	1
	18	18	18	18

CHAPTER 6

6. Lobbying on IASC E65

6.1 Introduction

This chapter aims to contribute to the research objectives by analysing the standard setting process of IAS 41 and comment letters on IASC E65. In particular, the chapter reports the perceptions of respondents towards E65 and issues relating to the adoption of IAS 41 from different countries' views as well as the potential roles of developing countries in setting IAS 41. This chapter also links changes between E65 and IAS 41 to the strength of respondents' views to assist evaluation of the relevance of IAS 41 to developing countries and also provide some evidence of how participating countries have influenced the standard-setting process. This study permits conclusions on areas which have not previously been studied but which are significant for a better understanding of the relevance of IAS 41 to developing countries problems mentioned in the comment letters.

This chapter is organised as follows. Section 6.2 outlines the objectives of this chapter, while section 6.3 briefly discusses preparation of the standard for agricultural activity and participants in the standard setting process, in particular members of the Steering committee and commentators on E65. Comment letters on IASC E65 are analysed by respondent groups and by type of respondent in sections 6.4 and 6.5, respectively. Section 6.5 compares changes between IASC E65 and the final version of IAS 41, and discusses these changes. Section 6.6 provides some indication of a polarisation of opinions on fair value. Finally, a summary of the chapter's content and conclusions drawn are presented in section 6.7. Theoretical explanations are discussed in chapter 10.

6.2 Objectives of this chapter

This chapter reports the perceptions of respondents towards E65 and issues relating to IAS 41 from the views of commentators across a range of countries as well as the potential role of developing countries in setting IAS 41. Table 6-1 outlines the objectives in relation to the research questions and sections located in this chapter.

Table 6-1: General objectives and chapter sections

Objectives	Questions	Chapter Sections
GO ₁	GQ _{1a} , GQ _{1b}	6.3, 6.4, 6.5, 6.6

To help answer the research questions, research hypotheses where prior expectations are stated, are set out in Table 6-2. The links between testing hypotheses and theoretical perspectives are discussed in chapter 10 where different findings are brought together.

 Table 6-2: Testing hypotheses where prior expectations have been stated

RQ	Testing hypotheses	Section covered
GQ _{1a}	H_1 : The parties interested in the accounting standard will lobby based on their self-interests.	6.5.15
GQ _{1a}	H ₂ : IAS 41 will incorporate the comments from as many respondents as possible.	6.5.15
GQ _{1a}	H ₃ : Anglo-American countries, particularly the UK and the US have exerted a strong influence on the final version of the international standard.	6.6
GQ1b	H_{4a} : Developing countries will have different attitudes to IAS 41 from those of developed countries.	6.4.15
GQ _{1b}	H_{4b} : Developing countries are more likely to lobby IAS 41 than developed countries.	6.4.15

6.3 Discussion of participants in the standard setting process

Sixty-two comment letters on E65 received were from various international organisations and from 28 individual countries. Appendix 6B presents the issues relating to IASC E65 and Appendix 6C shows the list of respondents to IASC E65. In order to gain insights into the views of respondents from developed and developing countries on the proposed standard for agriculture, the comment letters on E65 are used for analytical purposes in this chapter. Comment letters were provided on the public record at <u>www.iasb.org.uk</u>.

The comment letters were categorised into 3 groups: from developed countries, developing countries, and international organisations. Table 6-3 presents the number of respondents in each group. The analysis in this chapter is carried out based on 14 specific questions in E65. Fifty-three comments were statistically analysed by each specific question. Although the remaining nine gave general answers and did not provide answers to each specific question, they were nevertheless included in this analysis where possible. Five of them supported and four of them strongly opposed

the use of fair value measurement. E65 and conclusions drawn from the comment

letters are then compared with a final version of the standard, IAS 41.

From ^a	No. of respondents ^b	Percentage of total
Developed countries	39 (31)	62.9% (58.5%)
Developing countries	15 (14)	24.2% (26.4%)
International organisations	<u>8 (8)</u>	<u>12.9% (15.1%)</u>
Total	<u>62 (53)</u>	<u>100.0% (100%)</u>
^a Grouping respondents from develop	ed or developing countries is base	d on the definition given by
the World Bank (2002).		
^b Numbers in brackets mean the numb	er of countries included in the statis	stical analysis.

Table 6-3: Analysis of respondents by developed countries, developing countries and international organisations

Table 6-4: Analysis of	respondent groups'	comment letters on IASC E65
24010 0 10 11441 010 01	- oppondent Broups	

Nature	Group	No. of respondents*	Percentage of total
1. Professional accountancy bodies	Developed countries	21 (16)	······································
and Standard Setting bodies,	Developing countries	12 (11)	
Accounting Regulators, and Public	International Organisations	2 (2)	
Sectors on Accounting	Total	35 (29)	<u>56.5% (54.7%)</u>
2. Academics	Developed countries	4 (3)	
	Developing countries	1(1)	
	Total	5 (4)	8.1% (7.5%)
3. Committee working on	Developed countries	2 (2)	
Agricultural accounting	Total	2 (2)	3.2% (3.8%)
4. Agricultural companies	Developed countries	5 (4)	
	Developing countries	2 (2)	
	Total	7 (6)	_11.3% (11.3%)
5. Investment Associations/	Developed countries	3 (3)	
Financial Analyst Groups	International Organisations	2 (2)	
	Total	5 (5)	8.1% (9.4%)
6. International Accounting Firms	International Organisations	4 (4)	
	Total	4 (4)	6.5% (7.5%)
7. General multinationals	Developed countries	4 (3)	
	Total	4 (3)	6.5% (5.7%)
Total		<u>62 (53)</u>	<u>100.0%</u>

* Numbers in brackets mean the number of countries included in the statistical analysis.

6.4 Analysis of comment letters on IASC E65 by respondent groups

The purpose of this section is to test the hypothesis of the relationship of answers between developed and developing countries. This is carried out by using the chisquare test where possible (see Appendix 6A). Further discussion on respondents' comments will be presented in section in 6.5. Of the 62 published responses, only 53 are included in the statistical analysis because the remaining did not provide comments to each specific issue. Sub-sections report findings on the fourteen questions. Each heading indicates each question asked in E65 and the wording in brackets shows where it is located in E65.

6.4.1 Question 1-Scope: further processing after harvest (paragraphs 4-7&36)

This section reports the analysis of responses to E65 concerning the scope of the Standard whether it should address further processing of agricultural produce after harvest or not.

		Category		_	Percentage
Scope	Developed Countries	Developing Countries	International Organisations	Total	of total
No comment	1			1	1.9%
a) Should not address	28	14	5	47	88.7%
b) Should address	2			2	3.8%
Other views			3_	3	5.6%
Total	31	14	8	53	100.0%

Table 6-5: Scope and respondent categories

Table 6-5 shows the proportion of respondents who agreed that the Standard should not address further processing (88.7%) was much greater than those who agreed that the standard should address further processing (3.8%). A small percentage (5.6%) did not agree with any of the options given. The overall result indicates the majority of both developed and developing countries agreed with option a). Because of small cells, χ^2 was not used.

6.4.2 Question 2-Biological assets: measure at fair value (paragraphs 21 and 36)

This section reports the analysis of responses to E65 concerning the question of whether all biological assets should be measured at each balance sheet date at fair value, and agricultural produce should be measured at fair value at the point of harvest.

Table 6-6 shows the distribution of answers to this question. Just over half of respondents (54.7%) agreed that all biological assets should be measured at each balance sheet date at fair value, and agricultural produce should be measured at fair value at the point of harvest. Eight of the nine who did not agree with fair value measurement (17%) were from developed countries. Some viewed fair value

measurement as impractical and questionable. Four developing countries believed all biological assets and agricultural produce should be measured at cost (c) but they did not indicate they disagreed with fair value measurement.

			Davaantaga		
	Developed Countries	Developing Countries	International Organisations	Total	Percentage of total
Agree with a)	16	7	6	29	54.7%
Agree with b)	1	2		3	5.7%
Agree with c)	5	4	1	10	18.9%
Disagree with fair value	8	0	1	9	17.0%
Cost should be an alternative	1	1		2	3.8%
Total	31	14	8	53	100.0%

 Table 6-6: Measurement of biological assets and agricultural produce and respondent categories

A chi-square test showed that the proportion of those who agreed with a) and those who held other views was not significantly different between developed and developing countries.

6.4.3 Question 3 - Reliability of fair value measurement (paragraphs 21-31)

This section reports the analysis of responses to E65 concerning the question of whether a reliable estimate of fair value can be determined for biological assets and agricultural produce at point of harvest.

	Category				
	Developed Developing International		Total	Percentage	
	Countries	• Countries	Organisations		of total
No comment	1		1	2	3.8%
a) Fair value can be determined	6	3	3	12	22.6%
b) Fair value can usually be determined	6	2	1	9	17.0%
c) Fair value cannot be determined reliably	9	8	2	19	35.8%
Other views	9	11	1	11	20.8%
Total	31	14	8	53	100.0%

Table 6-7: Reliability of fair value and respondent categories

Table 6-7 shows that 35.8% of respondents believed fair value sometimes cannot be determined reliably, and cost basis should be used. "Other views" means those respondents who did not state a preference, but required the Standard to provide additional guidance or viewed fair value as unreliable measurement method. Some of these mentioned that a reliable estimate of fair value only exists if there is an active market. Some had major concerns about the reliability of fair value measurement and

difficulties implementing the requirements, and recommended that comprehensive field-testing be undertaken to understand the practicality of the proposals and the nature of additional guidance that would be necessary if implementation took place. A very small percentage of respondents (3.8%) made no comments on this issue because one did not consider fair value to be reliable and the other was not in the agricultural industry. Eight of fourteen responses from developing countries thought fair value could not be determined reliably and 9 of 31 from developed countries chose this option (c) too. Nine of 31 responses from developed countries held other views. Findings indicate both developed and developing countries were concerned about the reliability of fair value measurement.

A chi-square test revealed no significant difference between developed and developing countries' attitudes to determining fair value.

6.4.4 Question 4-Reporting fair value change in net profit or loss (Paragraph 22)

This section reports the analysis of responses to E65 regarding reporting change in fair value of biological assets.

			Percentage		
	Developed Countries	Developing Countries	International Organisations	Total	of total
No comment	1			1	1.9%
Agree with a)	11	8	3	22	41.5%
Agree with b)	12	3	3	18	34.0%
Agree with c)	2	2	1	5	9.4%
Agree with d)	3			3	5.7%
Agree with e)		1		1	1.9%
Other views	2		1	3	5.7%
Total	31	14	8	53	100.0%

 Table 6-8: Reporting of change in fair value of biological assets and respondent categories

Table 6-8 shows most respondents selected either a) or b). The number of respondents from developed countries who agreed with option a) was similar to those who agreed with b). Most developing countries agreed with a) that change in fair value should be reported entirely in net profit or loss for the period. Only a few from both developed and developing countries chose other options. Three respondents did not agree with any of the given options. "Other views" means some respondents did

not agree with fair value measurement and others suggested that change in fair value should be reported in comprehensive income or should be consistent with the final standard of E64.

Table 6-8 shows the number of respondents from developed countries who agreed with b) was slightly more than those who agreed with a) (12 and 11, respectively). In contrast, the number of respondents from developing countries who agreed with a) was more than those agreed with b) (8 and 3, respectively). Of the twelve developed countries who agreed with b), two were from Australian agricultural companies, one is from the Australian Business Association (G100), and three were from multinational firms based in Switzerland. Thus, comments from developed countries supporting b) were mainly from company respondents in Australia and Switzerland. A chi-square test revealed no significant difference between developed and developing countries' attitudes to change in fair value reporting.

6.4.5 Question 5-Definition of fair value (paragraph 24)

This section reports the analysis of responses to E65 concerning the best measure of fair value if an active market exists for biological assets at the reporting date in the location in which the asset is intended to be sold or used.

		Category			
	Developed Countries	Developing Countries	International Organisations	Total	Percentage of total
No comment	2		1	3	5.7%
Agree with a)	20	8	7	35	66.0%
Agree with b)	7	4		11	20.8%
No active market	2	1		3	5.7%
Other views	0	1		1	1.9%
Total	31	14	8	53	100.0%

Table 6-9: Definition of fair value and respondent categories

Table 6-9 shows that most commentators, both from developed and developing countries, agreed with (a) that if an active market exists, then the asset's intended location of sale or use is always the best measure of fair value. They opposed any adjustment in determining fair value because it would be arbitrary. Those who agreed with b) indicated that market prices of biological assets have cyclical patterns with high volatility so adjustment to the market price is necessary. Some suggested that if there are any pre-disposal costs, such as brokerage or auctioning costs and point-of-

sale costs, net market value should be used to determine fair value of the asset. Three respondents two from developed and one from a developing country claimed no active market exists. One respondent from a developing country did not agree with any of the given options. A chi-square statistical test was not completed due to small cells.

6.4.6 Question 6-Treatment for agricultural land: follow IAS 16 (paragraph 38)

This section reports the analysis of responses to E65 as regards the recognition and measurement of agricultural land and whether IAS 16 should be applied.

	Category				Percentage
_	Developed Countries		International Organisations	Total	of total
No comment	3			3	5.7%
a) IAS 16 should apply	22	9	4	35	66.0%
b) all agricultural land at fair value.	1	2	2	5	9.4%
c) only as part of a combined group of biological asset and agricultural produce	3	1		4	7.5%
d) encouraged not required at fair	1		2	3	5.7%
e) all at cost		1		1	1.9%
Other views	1	1		2	3.8%
Total	31	14	8	53	100.0%

Table 6-10: Measurement of agricultural land and respondent categories

Table 6-10 shows the majority of respondents (66%) chose (a), agreeing that IAS 16 should apply to agricultural land. Because of small cells, χ^2 was not calculated.

6.4.7 Question 7-Government grants (paragraphs 41-44)

This section reports the analysis of responses to E65 concerning the issue of accounting for government grants.

Table 6-11: The recognition of government grants related to biological assets and respondent categories

	-		International Organisation	Total	Percent
No comment	3			3	5.7%
a) Income immediately	20	6	3	29	54.7%
b) Income over the life IAS 20	7	7	5	19	35.8%
c) Reduce the carry amount of the asset		1		1	1.9%
Other views	1			1	1.9%
Total	31	14	8	53	100.0%

Table 6-11 shows that the number of respondents who supported the recognition of unconditional government grants as income immediately (a) was more than those who believed grants should be amortised into income over the life of biological assets.

The number of respondents from developing countries who agreed with b) was slightly more than those who agreed with a) (7 and 6, respectively). In contrast, far more respondents from developed countries agreed with a) more than b) (20 and 7, respectively). Because of small cell, χ^2 was not completed.

6.4.8 Question 8-Components of biological assets (Paragraphs 46-47)

This section reports the analysis of responses to E65 concerning the issue of the quantified measurement of components of carrying amount of biological assets.

		Category		Percentage		
	Developed Countries	Developing Countries	International Organisations	Total	of total	
No comment	2		2	4	7.5%	
Agree with a)	18	10	6	34	64.1%	
Agree with b)	4			4	7.5%	
Agree with c)	5			5	9.4%	
Agree with a)-c)		2		2	3.8%	
Other views	2	2		4	7.5%	
Total	31	14	8	53	100.0%	

 Table 6-12: The description of components of biological assets and respondent categories

Table 6-12 shows that 64.1% of respondents agreed that the proposal set out in this ED is the appropriate way to accomplish the objective of providing information about the nature, and stage of production of biological assets. The majority of respondents from developing countries and over half of respondents from developed countries agreed with a). Four and five respondents from developed countries agreed with b) or c), respectively, while none of respondents from developing countries agreed with them.

6.4.9 Question 9-Components of change in fair value (Paragraphs 52-58)

This section reports the analysis of responses to E65 as regards the question of whether enterprises should be encouraged or required to report the amount of physical and price changes separately if the production cycle is longer than one year.

		Category		Percentage	
	Developed	Developing	International	Total	of total
	Countries	Countries	Organisations		0) 10141
No comment	4			4	7.5%
Agree with a)	9	2	1	12	22.6%
Agree with b)	9	10	7	26	49.1%
Agree with c)	2	1		3	5.7%
Fair value is unable to reliably measure	1	1		2	3.8%
Other views	6			6	11.3%
Total	31	14	8	53	100.0%

Table 6-13: The description of components of change in fair value and respondent categories

Table 6-13 shows that 49.1% of respondents believed that an enterprise should be encouraged, but not required, to disclose separately the physical and price components of change in fair value of its biological assets. "Other views" represent those who did not agreed with any of the given options. Five from developed countries did not believe that an enterprise should be required to disclose separately the components of change in fair value; disclosure should be optional at the discretion of management. The other also from a developed country argued that the split could be misleading and is not required for any other type of asset in current accounting standards.

Respondents from developing countries seemed to prefer b) that the description should be encouraged but not required, while an equal number of respondent from developed countries supported a) and b). One possible interpretation is that developing countries preferred the Standard to indicate encouragement not requirement because they were concerned the practical problem arising from separating the physical and price components in their countries. If the Standard indicated as encouragement, it would be better for the standard setter or the preparer of accounts when incorporating or implementing the standard. A chi-square statistical test was not completed due to small cells.

6.4.10 Question 10-Guidance on components of change in fair value (Paragraphs 56-58)

This section reports the analysis of responses to E65 on the question of whether the guidance for making the split in paragraphs 56-58 is adequate.

		Category				
	Developed Countries	Developing Countries	International Organisations	Total	Percentage of total	
No comment	8		1	9	17.0%	
a) Adcquate	17	12	5	34	64.1%	
b) Inadequate	2	1	2	5	9.4%	
No guidance	4			4	7.5%	
Not applicable		1		1	1.9%	
Total	31	14	8	53	100.0%	

Table 6-14: Guidance on components of change in fair value and respondent categories

Table 6-14 shows that 64.1% of respondents believed guidance for making the split was adequate, whereas 9.4% believed it to be inadequate, and 17% had no comments to make on this issue. Based on answer to question 9, 7.5% indicated guidance should depend on the discretion of management and should be thoroughly evaluated through field-testing before being incorporated into a final standard. The majority of developing countries agreed with a), while more than half of developed countries also agreed with a) and a few felt there was no need for guidance.

6.4.11 Question 11-Analysis of expenses (Paragraphs 59-60)

This section reports the analysis of responses to the question of whether an enterprise with significant agricultural activities should be required or encouraged to present an analysis of expenses classified by nature of expenses or by function.

	-	Category	, 		Percentage
			International Organisations	Total	of total
No comment	2			2	3.8%
a) require classification by nature	2	2		4	7.5%
b) encourage but not require classification by a)	11	3	2	16	30.2%
c) allow each enterprise to decide whether to classify	15	8	6	29	54.7%
Other views	1	1		2	3.8%
Total	31	14	8	53	100.0%

Table 6-15: Analysis of expenses and respondent categories

Table 6-15 shows that 54.7% of respondents thought each enterprise should be allowed to decide whether to classify by nature or function, 30.2% agreed with b), that an enterprise should be encouraged but not required to classify by nature of expense. Only a small percentage (7.5%) of respondents agreed that an enterprise should be required to classify by nature of expenses (a).

A chi-square test of the major view (c) against the rest indicated no significant difference between developed and developing countries' attitudes to the analysis of expenses.

6.4.12 Question 12-Disclosures in general (Paragraphs 44-67)

This section reports the analysis of responses to the question of whether the disclosures proposed in paragraphs 44-67 were about right.

		_	Percentage		
	Developed Countries	Developing Countries	International Organisations	Total	of total
No comment	3		1	4	7.5%
a) About Right	17	7	3	27	50.9%
b) Excessive	8	6	4	18	34.0%
c) Insufficient	1			1	1.9%
Both excessive and insufficient	2	1		3	5.7%
Total	31	14	8	53	100.0%

Table 6-16: Disclosure in general and respondent categories

Table 6-16 shows that more than half of developed countries agreed that the proposed disclosures were about right (a). A similar number of respondents from developing countries thought were just about right (7) and excessive (6). A chi-square statistical test was not completed due to small cells.

6.4.13 Question 13-Present value sensitivity disclosure (Paragraph 64(c))

This section reports the analysis of responses to the question of whether sensitivity disclosure should be required if net present values have been used to determine the fair value of biological assets or agricultural produce.

		Category				
	Developed Countries	Developing Countries	International Organisations	Total	Percentage of total	
No comment	5			5	9.4%	
a) Should be required	7	3		10	18.9%	
b) Should not be required	19	11	8	38	71.7%	
Total	31	14	8	53	100.0%	

 Table 6-17: Present value sensitivity disclosure and respondent categories

Table 6-17 shows the majority of respondents from both developed and developing countries agreed that sensitivity disclosure should not be required (b). A chi-square statistical test was not completed due to small cells.

6.4.14 Question 14-Transition: follow IAS 8 (paragraph 69)

This section reports the analysis of responses to the question of whether the benchmark treatment and the allowed alternative treatments under IAS 8 should be allowed when an enterprise adopts this standard.

		Category	,		
	Developed	Developing	International	Total	Percent
	Countries	Countries	Organisations		
No comment	5			5	9.4%
a) Both Benchmark and allowed alternative treatment	18	9	4	31	58.5%
b) Only Benchmark should be allowed	3	1	3	7	13.2%
c) Only allowed alternative should be allowed	1	1		2	3.8%
e) Proposed method	4	1	1	6	11.3%
Other views		2		2	3.8%
Total	31	14	8	53	100.0%

Table 6-18: Transition: follow IAS 8 and respondent categories

Table 6-18 shows that 58.5% of respondents believed that both the benchmark and the allowed alternative treatment under IAS 8 should be permitted. Respondents who chose e) proposed a method different from that under IAS 8. Two of them indicated that transition should be consistent with IAS 40 and one believed there was a need for specific transitional provisions, such as those in IAS 39. Two respondents did not agree with any of the given options. One thought this ED should never be adopted while the other stated that the transitional provision should be as flexible as possible.

6.4.15 Summary

Overall, the results of statistical analysis by chi-square test revealed no significant differences between developed and developing countries' attitudes. However, due to the small numbers in some response categories, the test could not be applied in full. This, based on statistical results, there is *no evidence to support* H_{4a} *that developing countries will have different attitudes to IAS 41 from those of developed countries.* The null hypothesis cannot therefore be supported.

The number of comment letters from developing countries was fewer than from developed countries¹⁰. Only twelve of 77 developing countries (15.6%) provided 15 comments, while 17 of 27 developed countries (63%) gave 39 comments on E65 (see

details in chapter 6, appendix 6F). Both developed and developing countries provided more than one response but from different organisations. Some countries gave more than one response but from different organisations. This finding contradicts the assumption that *developing countries are more likely to lobby IAS 41* than developed countries are (H_{4b}) . This is because this accounting standard was considered by the IASC to be relatively more relevant for developing countries (section 4.4). With relatively low participation from developing countries, IASB may be asked about the effectiveness of its policy for distributing the exposure draft to developed countries and developing countries and encouraging them to reply. The discussion in this section will take forward for further discussion in section 10.2.2.1.

6.5 Analysis by type of respondent

The purpose of this section is to evaluate respondents' perceptions towards IASC E65 and to analyse the pattern of comments on specific questions by type of respondent. It also seeks to explore the reasons why respondents may have had similar or different views on particular issues. This section includes the researcher's analysis of changes from E65 to the final version of the standard. The comparative study of E65 and IAS 41 is presented in Appendix 6D.

6.5.1 Question 1-Scope: further processing after harvest

Table 6-19 presents the analysis of responses to E65 concerning the scope of the standard.

The majority of respondents agreed with a), that the Standard should not address further processing after harvest. One academic from Japan did not agree with a) in the particular case of wine. Other respondents who did not agree with the scope of E65 included respondents from IAA, Ernst & Young, and European Commission. They argued there were logical inconsistencies. One Australian agricultural company did not comment on this issue because it was not involved in further processing after harvest.

¹⁰ Developing and developed countries in this context mean the countries having GDP contribution from agriculture sector and being a member of the IASC at that time.

Comparing IASC E65 and IAS 41: The final Standard confirmed the proposed scope of the Standard and met the majority of respondents' demand that it should not address further processing after harvest.

			Scoj	Scope		
Type of organisation	Category	No Comment	No a) b) Others	Total		
Professional accountancy	Developed Countries		16			16
Bodies, Standard Setting	Developing Countries		11			11
Bodies, and Accounting	International Organisations		1		1	2
Regulators and Public	Total		28		1	29
Accounting academics	Developed Countries		2	1		3
	Developing Countries		1			1
	Total		3	1		4
Committee working on	Developed Countries		2			2
Agricultural accounting	Total		2			2
Agricultural	Developed Countries	1	3			4
companies	Developing Countries		2			2
-	Total	1	5			6
Investment	Developed Countries		3			3
Associations	International Organisation		1		1	2
	Total		4		1	5
International	International Organisation	_	3		1	4
Accounting Firms	Total		3		1	4
General multinationals	Developed Countries		3			3
	Total		3			3
	Grand total	1	48	1	3	53

Table 6-19: Scope of the standard by type of respondent

6.5.2 Question 2-Biological assets: measure at fair value

Table 6-20 presents the analysis of responses to E65 concerning the measurement of biological assets.

Table 6-20 shows that respondents can be classified into four groups. The first group agreed with fair value measurement (a). The second group agreed with the historical cost approach (c) or disagreed with fair value measurement. The third group suggested that cost measurement should be an alternative treatment in the Standard. The final group supported using fair value in measuring agricultural produce at point of harvest and measuring biological assets at cost until harvested (b).

The different types of respondents tended to have different views on this issue. All five investment associations and financial analyst groups and three of the four international accounting firms supported using fair value measurement to value

biological assets. While two of the six agricultural companies agreed with fair value measurement, two disagreed, and the remaining two believed that all biological assets and agricultural produce should be measured at cost. Two committees working on accounting for agriculture did not agree with fair value. Even general multinationals did not support using fair value measurement. The majority of professional accountancy bodies and standard setting bodies agreed with fair value.

Table 6-20 shows there were two respondents who believed that a cost measure should be an alternative treatment. One was the South African Institute of Chartered Accountants indicating problems in using fair value and the need to be consistent with IAS 2, Inventories. The other was the Netherlands Council for Annual Reporting which believed that the character differences between the various categories of biological assets might have been insufficiently explored to require measurement at fair value for all categories.

			Fai	r valı	ie measurei	ment	
Type of organisation	Category	a)	b)	c)	Disagree with fair value	fair alternative 1 1 0 1 1 2 2 2 2 2 2 2 2 2 2 2 2 2 2 2 2 2 2 2 2 2 2 2 2 2 2 2	Total
Professional accountancy	Developed Countries	12		2	1	1	16
Bodies, Standard Setting	Developing Countries	5	2	3	0	1	11
Bodies, and accounting	International Organisations	1			1		2
Regulators and Public	Total	_18	2	_5	2	2	29
Accounting academics	Developed Countries	1			2		3
	Developing Countries	1					1
	Total	2			2		4
Committee working on	Developed Countries		_	1	1		2
Agricultural accounting	Total			1	1		2
Agricultural companies	Developed Countries	1		1	2		4
	Developing Countries	1		1			2
	Total	2		2	2		6
Investment Associations	Developed Countries	2	1				3
Financial Analysts	International Organisations	2					2
	Total	4	1				5
International	International Organisations	3		1			4
Accounting Firms	Total	3		1			4
General multinationals	Developed Countries			1	2		3
	Total			1	2		3
	Grand total	29	3	10	9	2	53

 Table 6-20: The measurement of biological assets and agricultural produce by type of respondent

Comparing IASC E65 and IAS 41: The final Standard recognised a major concern of respondents regarding the lack of availability of fair value (see further discussion in 6.6). Therefore, it allows enterprises to have an alternative in the case that fair

value cannot be measured reliably. However, IAS 41 confirmed fair value as the measurement method to be applied.

6.5.3 Question 3-Reliability of fair value measurement

Table 6-21 presents the analysis of responses to E65 concerning the issue of reliability of fair value measurement.

		Rei	liabili	ty of fa	ıir valu		
Type of Organisation	Category	No comment	a)	b)	<i>c</i>)	Others	Total
Professional accountancy	Developed Countries	1	5	4	4	2	16
Bodies, Standard Setting	Developing Countries		3	1	6	1	11
Bodies, and accounting	International Organisations		2				2
Regulators and Public	Total	1	10	5	10	3	29
Accounting academics	Developed Countries				1	2	3
-	Developing Countries			1			1
	Total			1	1	2	4
Committee working on	Developed Countries				1	1	2
Agricultural accounting	Total				1	1	2
Agricultural companies	Developed Countries			1	1	2	4
0	Developing Countries				2		2
	Total			1	3	2	6
Investment Associations	Developed Countries		1	1	1		3
Financial Analysts	International Organisations	1	1				2
-	Total	1	2	1	1		5
International	International Organisations			1	2	1	4
Accounting Firms	Total			1	2	1	4
General multinationals	Developed Countries				1	2	3
	Total				1	2	3
	Grand total	2	12	9	19	11	53

Table 6-21: Reliability of fair value measurement	t by type of responde	nt
---	-----------------------	----

Agricultural companies, general multinationals, committees working on accounting for agriculture, international accounting firms, and academics showed much concern about a reliable of fair value. Professional accountancy bodies and standard setting bodies took various views on the reliability of fair value estimate. Table 6-21 shows that although 20 of 29 professional accountancy and standard setting bodies agreed with the measurement of biological assets at fair value, only 10 of 29 believed that a reliable estimate of fair value could be determined for biological assets and agricultural produce at point of harvest and 10 of 29 believed that sometimes fair value could not be determined reliably, and the cost basis should be used. This may be because they agreed in principle with IASC E65 but were also concerned about the problems in practice if fair value were applied. In particular, six of eleven

professional accountancy and standard setting bodies in developing countries mentioned that when fair value cannot be determined reliably, the cost basis should be used, while only three believed that a reliable estimate of fair value could be determined. Those who agreed with cost measurement frequently referred to the lack of an active market for biological assets to support their arguments.

Comparing IASC E65 and IAS 41: The IASC Board admitted that disagreement related to reliability of fair value measurement was valid. The final Standard allows for the case of inability to measure fair value reliably. But, the Board did not accept the cost approach as an alternative treatment.

6.5.4 Question 4-Fair value change in net profit or loss

Table 6-22 presents the analysis of responses to E65 regarding reporting fair value change in net profit or loss.

		Rep	orti	ng fa	ir va	lue c	chan	ge _	
Type of organisation	Category	No comment	a)	<i>b)</i>	c)	d)	e)	Others	Total
Professional accountancy	Developed Countries	1	9	3	2	1			16
Bodies, Standard Setting	Developing Countries		7	2	1		1		11
Bodies, and accounting	International Organisations		2						2
Regulators and Public	Total	1	18	5	3	1	1		29
Accounting academics	Developed Countries			2	_	1	_		3
-	Developing Countries				1				1
	Total			2	1	1			4
Committee working on	Developed Countries			1				1	2
Agricultural accounting	Total			1				1	2
Agricultural companies	Developed Countries			2		1		1	4
	Developing Countries		1	1					2
	Total		1	3		1		1	6
Investment Associations/	Developed Countries		2	1					3
Financial Analysts	International Organisations		1	1					2
2	Total		3	2					5
International Accounting	International Organisations			2	1			1	4
Firms	Total			2	1			1	4
General multinationals	Developed Countries			3					3
	Total			3					3
	Grand total	1	22	18	5	3	1	3	53

It shows that 18 of 29 professional accountancy bodies and standard setting bodies agreed with a), that a change in fair value should be reported in net profit or loss for the period. No accounting academics, committees working on accounting for agriculture, international accounting firms, or general multinationals agreed with a).

Comparatively, the proportion of respondents who agreed with a) (22/53) and b) (18/53) was not significantly different. However, most respondents who chose option a) were from professional accountancy and standard setting bodies, while those who selected b) were from a mixture of respondent types.

The findings show evidence of different views between professional accountancy bodies and standard setting bodies and other types of respondents. In some particular cases, the findings revealed different views among different types of respondents in a country. Appendix 6E/2 presents a list of countries responding to E65 and the number of comment letters received by the IASC. For example, in the case of Australia, comments from industry differed from those of the professional accountancy body. They strongly opposed to reporting changes in the fair value of biological assets in net profit or loss because this would create a presumption on the part of many equity holders that the gains were available for distribution as dividends. The comment from an academic in Japan differed from comments from the Japanese Security Analyst Association and the professional accountancy body differed from that of the standard setting body.

Comparing IASC E65 and IAS 41: The Standard reinforced IASC E65's proposal to report changes in fair value in net profit or loss. IAS 41 ignored the substantial number of comments that recommended the Standard to report fair value changes in equity until the asset is sold or consumed. The final outcome provides evidence that in the case where other groups of respondents expressed different opinions, the views of the professional accountancy bodies and standard setting bodies prevailed.

6.5.5 Question 5-Definition of fair value

Table 6-23 presents the analysis of responses to E65 regarding definition of fair value. The comments to this question among the different types of respondents were quite similar. Thirty-five of 53 respondents agreed with the definition of fair value (a). Two of six agricultural companies still insisted there was no active market for biological assets. Of eleven respondents who indicated that sometimes price in such a

market should be adjusted (b), eight were from the professional accounting bodies and standard setting bodies.

		D	efinit.	ion of	[°] Fair value		
Type of organisation	Category	No comment	a)	b)	No active Market	Others	Total
Professional accountancy	Developed Countries	1	9	5	1		16
Bodies, Standard Setting	Developing Countries		7	3		1	11
Bodies, and accounting	International Organisations		2				2
Regulators and Public	Total	1	18	8	1	1	29
Accounting academics	Developed Countries		2	1			3
-	Developing Countries		1				1
	Total		3	1			4
Committee working on	Developed Countries	1	1				2
Agricultural accounting	Total	1	1				2
Agricultural companies	Developed Countries		2	1	1		4
	Developing Countries			1	1		2
	Total		2	2	2		6
Investment Associations/	Developed Countries		3				3
Financial Analysts	International Organisations	1	1				2
-	Total	1	4				5
International Accounting	International Organisations		4				4
Firms	Total		4				4
General multinationals	Developed Countries		3				3
	Total		3				3
	Grand total	3	35	11	3	1	53

Table 6-23: Definition of fair value by type of respondent
--

Comparing IASC E65 and IAS 41: The final Standard provided further explanation on the definition of fair value if an active market exists. Also, it recognised that sometimes price should be adjusted to reflect the differences in quality of asset and the material risk in the case of no active market. This recognition reflected the IASC's acknowledgment of the concern expressed by those who answered (b).

6.5.6 Question 6-Treatment of Agricultural land: follow IAS 16

Table 6-24 presents the analysis of responses to E65 concerning the issue of agricultural land. Professional accountancy bodies and standard setting bodies, committees working on accounting for agriculture, and general multinationals agreed with a) that IAS 16 should apply to agricultural land.

Comparing IASC E65 and IAS 41: The final Standard reinforced IASC E65's proposal that no special accounting principle for agricultural land should be established. However, the final standard proposed agricultural land should be

accounted for not only under IAS 16 but also under IAS 40, depending which standard is appropriate in the circumstances.

			Ag	riculi	tural	land			
Type of organisation	Category	No comment	a)	b)	c)	d)	e)	others	Total
Professional accountancy	Developed Countries	1	12	1	2				16
Bodies, Standard Setting	Developing Countries		8	1	1		1		11
Bodies, and accounting	International Organisations		1			1			2
Regulators and Public	Total	1	21	2	3	1	1		29
Accounting academics	Developed Countries	1	1			1			3
	Developing Countries							1	1
	Total	1	1			1		1	4
Committee working on	Developed Countries		2			_			2
Agricultural accounting	Total		2						2
Agricultural companies	Developed Countries	1	1		1			1	4
с .	Developing Countries		1	1					2
	Total	1	2	1	1			1	6
Investment Associations/	Developed Countries		3						3
Financial Analyst	International Organisations		1	1					2
Groups	Total		4	1					5
International accounting	International Organisations		2	1	-	1			4
Firms	Total		2	1		1			4
General multinationals	Developed Countries		3						3
	Total		3						3
	Grand total	3	35	5	4	3	1	2	53

Table 6-24: Agricultural land by type of respondent

6.5.7 Question 7-government grants

Table 6-25 presents the analysis of responses regarding the issue of government grants. There were two main groups of comments. The first group supported IASC E65's proposal that the grant should be recognised as income immediately if it is unconditional (a). The others believed that the grant should be amortised into income over the life of the biological assets in accordance with IAS 20 (b). Four of six agricultural companies, all three general multinationals, and 18 of 29 professional accountancy bodies and standard setting bodies agreed with a). One committee working on accounting for agriculture also supported a) while the other committee agreed with a) and c). On the other hand, all four international accounting firms, three of five investment associations, and two of four academics agreed with b), thus supporting IAS 20.

Comparing IASC E65 and IAS 41: The IASC Board reinforced the E65's proposal that agricultural land required a different treatment from IAS 20 (a) and also

acknowledged respondents' views that the grants should be amortised into income over the life of the biological asset (b) in accordance with IAS 20. It specified the circumstances where IAS 20 is applied. In addition, the IASC Board acknowledged that the proposed method in E65 might be a more appropriate approach than IAS 20, but concluded that a review of IAS 20 would be beyond the scope of the project on agriculture.

		(Fover	nmei	nt grants		
Type of organisation	Category	No comment	a)	b)	a) or b)	a) or c)	Total
Professional accountancy	Developed Countries	1	11	4			16
Bodies, Standard Setting	Developing Countries		5	5	1		11
Bodies, and accounting	International Organisations		2				2
Regulators and Public	Total	1	18	9	1		29
Accounting academics	Developed Countries	1	1	1			3
-	Developing Countries			1			1
	Total	1	1	2			4
Committee working on	Developed Countries		1			1	2
Agricultural accounting	Total		1			1	2
Agricultural companies	Developed Countries	1	3				4
	Developing Countries		1	1			2
	Total	1	4	1			6
Investment Associations	Developed Countries		1	2			3
Financial Analysts	International Organisations		1	1			2
-	Total		2	3			5
International	International Organisations			4			4
Accounting Firms	Total			4			4
General multinationals	Developed Countries		3				3
	Total		3				3
	Grand total	3	29	19	1	1	53

Table 6-25: Government grants by type of respondent

6.5.8 Question 8-Components of biological assets

Table 6-26 presents the analysis of responses regarding the issue of components of biological assets. Table 6-26 shows that 22 of 29 professional accountancy bodies and standard setting bodies, two of four academics, and three of four international accounting firms agreed with a). Other types of respondents took various views.

Comparing IASC E65 and IAS 41: The final Standard affirms but is not so strict as the ED. The IASC Board also acknowledged respondents' comments by encouraging enterprises to provide a quantified description of each group of biological assets, distinguishing between consumable and bearer biological assets or between mature or immature biological assets, as appropriate but not requiring.

		Сотр	onent	s of E	Riolog	gical As	sets	
Type of organisation	Category	No comment	a)	<i>b)</i>	c)	a)-c)	Others	Total
Professional accountancy	Developed Countries	1	12	3				16
Bodies, Standard Setting	Developing Countries		8			2	1	11
Bodies, and accounting	International Organisations		2					2
Regulators and Public	Total	1	22	3		2	1	29
Accounting academics	Developed Countries		1		2			3
_	Developing Countries		1					1
	Total		2		2			4
Committee working on	Developed Countries				1		1	2
Agricultural accounting	Total				1		1	2
Agricultural companies	Developed Countries	1	1		1		1	4
0	Developing Countries		1				1	2
	Total	1	2		1		2	6
Investment Associations/	Developed Countries		1	1	1		-	3
Financial Analyst	International Organisations	1	1					2
-	Total	1	2	1	1			5
International	International Organisations	1	3					4
Accounting Firms	Total	1	3					4
General multinationals	Developed Countries		3					3
	Total		3					3
	Grand total	4	34	4	5	2	4	53

Table 6-26: Components of biological assets by type of respondent

6.5.9 Question 9-Components of change in fair value

Table 6-27 presents the analysis of responses to E65 regarding the issue of components of change in fair value.

Table 6-27 shows that 18 of 29 professional accountancy bodies and standard setting bodies and all four International accounting firms agreed with b), that an enterprise should be encouraged but not required to disclose separately the physical and price components. However, 11 of 29 professional accountancy bodies and standard setting bodies who did not agree with b), so the IASC may seek to persuade them to increase support for this option. Nine of eleven professional accountancy and standard setting bodies from developing countries agreed with 'encouraging not requiring'. However, two of four academics, three of five Investment associations and financial analyst groups believed that an enterprise should be required to disclose separately the components of change in fair value.

Comparing IASC E65 and IAS 41: The final Standard retained the wording of the ED to 'encourage but not require' separate disclosure of physical and price changes

in fair value, particularly when there is a production cycle of more than one year, reflecting the views of the majority comments.

		Сотро	ner	its o	f fai	ir value cha	inge	
						fair value		
Type of organisation	Category	No				is unable		Total
Type of orgunisation		comment	a)	b)	c)	to	Others	10141
						measure		
						reliably		
Professional accountancy	Developed Countries	2	5	7	1		1	16
Bodies, Standard Setting	Developing Countries		1	9	1			11
Bodies, and accounting	International Organisations			2				2
Regulators and Public	Total	2	6	18	2		1	29
Accounting Academics	Developed Countries		1	1			1	3
	Developing Countries		1					1
	Total		2	1			1	4
Committee working on	Developed Countries	1					1	2
Agricultural accounting	Total	1					1	_2
Agricultural companies	Developed Countries	1	1			1	1	4
	Developing Countries			1		1		2
	Total	1	1	_ 1		2	1	6
Investment Associations	Developed Countries		2	1				3
Financial Analysts	International Organisations		1	1				2
	Total		3	2				5
International Accounting	International Organisations			4				4
Firms	Total			4				4
General multinationals	Developed Countries				1		2	3
	Total				1		2	3
	Grand total	4	12	26	3	2	6	53

6.5.10 Question 10-Guidance on components of change in fair value

Table 6-28 presents the analysis of responses to E65 concerning the issue of guidance on components of change in fair value. Table 6-28 shows that 23 of 29 professional accountancy bodies and standard setting bodies and four of five investment associations and financial analyst groups agreed with a), that the guidance for making the split is adequate.

Those who believed that disclosure of the components of change in fair value should be left to the enterprises (question 9) indicated that the standard should include no guidance thereon.

Comparing IASC E65 and IAS 41: The final Standard did not require separate disclosure of components of change in fair value so it did not provide guidance in the Standard thereon.

		Guidanc	e on	сотр	onents of c	hange	
Type of organisation	Category	No comment	a)	b)	No guidance	Others	Total
Professional accountancy	Developed Countries	5	11				16
Bodies, Standard Setting	Developing Countries		10	1			11
Bodies, and accounting	International Organisations		2				2
Regulators and Public	Total	5	23	1			29
Accounting Academics	Developed Countries		1	2			3
2	Developing Countries		1				1
	Total		2	2			4
Committee working on	Developed Countries	1			1		2
Agricultural accounting	Total	1			1		2
Agricultural companies	Developed Countries	1	2		1		4
	Developing Countries		1			1	2
	Total	1	3		1	1	6
Investment Associations/	Developed Countries		3				3
Financial Analysts	International Organisations		1	1			2
	Total		4	1			5
International Accounting	International Organisations	1	2	1			4
Firms	Total	1	2	1			4
General multinationals	Developed Countries	1	_		2		3
	Total	1			2		3
	Grand total	9	34	5	4	1	53

Table 6-28: Guidance on components of change in fair value by type of respondent

6.5.11 Question 11-Analysis of expenses

Table 6-29 presents the analysis of responses to E65 concerning the issue of analysis of expenses.

Table 6-29 shows that committees working on accounting for agriculture, international accounting firms, general multinationals, three of five investment associations and financial analyst groups agreed with c) that the Standard should allow each enterprise to decide whether to classify by nature or function. Seven of eleven professional accountancy and standard setting bodies from developing countries also supported c). The group of professional accountancy and standard setting bodies supported two main options, either b) or c). Three of six agricultural companies agreed with encouraging but not requiring a classification by nature of expense (b).

Comparing IASC E65 and IAS 41: The IASC decided not to mention analysis of expenses in IAS 41 because it was covered by IAS 1 (Paragraph 77). IAS 1 stated that an enterprise should present, either on the face of the income statement or in the notes to the income statement, an analysis of expenses using a classification based on

either the nature of expenses or their function within the enterprise (IASC, 1999g). This decision reflected comments from the majority of respondents, although commentators did not say this issue should follow IAS 1.

			Inalys	is of ex	penses		
Type of organisation	Category	No comment	a)	b)	c)	Others	Total
Professional accountancy	Developed Countries	1	1	7	6	1	16
Bodies, Standard Setting	Developing Countries		1	2	7	1	11
Bodies, and accounting	International Organisations			1	1		2
Regulators and Public	Total	1	2	10	14	2	29
Accounting Academics	Developed Countries		1	1	1		3
_	Developing Countries		1				1
	Total		2	1	1		4
Committee working on	Developed Countries				2		2
Agricultural accounting	Total				2		2
Agricultural companies	Developed Countries	1		2	1		4
	Developing Countries			1	1		2
	Total	1		3	2		6
Investment Associations/	Developed Countries			1	2		3
Financial Analysts	International Organisations			1	1		2
-	Total			2	3		5
International Accounting	International Organisations				4		4
Firms	Total				4		4
General multinationals	Developed Countries		-		3		3
	Total				3		3
······································	Grand total	2	4	16	29	2	53

Table 6-29: Analysis of expenses by type of respondent

6.5.12 Question 12-Disclosures in general

Table 6-30 presents the analysis of responses regarding the issue of disclosures in general. Table 6-30 shows that 18 of 29 professional accountancy and standard setting bodies agreed with a) that the disclosures proposed were about right. Two of six agricultural companies believed they were about right, while three believed that the proposed disclosures were excessive (b). Three general multinationals also indicated they thought the disclosures were excessive.

Comparing IASC E65 and IAS 41: The final Standard eliminated some disclosure requirements and specified additional disclosures for biological assets where fair value cannot be measured reliably. Comparatively, IAS 41 is written more concisely and gives more examples or guidance than E65. These changes reflected respondents' comments, in particular concerning inconsistencies in disclosure requirements across industries. The elimination was also due to the revision of earlier issues.

		D_{i}	isclosi	ıres in	gener	ral	
Type of organisation	Category	No comment	a)	b)	c)	b) and c)	Total
Professional accountancy	Developed Countries	1	11	2	1	1	16
Bodies, Standard Setting	Developing Countries		6	4		1	11
Bodies, and accounting	International Organisations		1	1			2
Regulators and Public	Total	1	18	7	1	2	29
Accounting Academics	Developed Countries		2			1	3
Ū.	Developing Countries		1				1
	Total		3			1	4
Committee working on	Developed Countries	1		1			2
Agricultural accounting	Total	1		1			2
Agricultural companies	Developed Countries	1	2	1			4
5	Developing Countries			2			2
	Total	1	2	3			6
Investment Associations/	Developed Countries		2	1			3
Financial Analysts	International Organisations	1		1			2
5	Total	1	2	2			5
International Accounting	International Organisations		2	2		_	4
Firms	Total		2	2			4
General multinationals	Developed Countries			3			3
	Total			3			3
<u></u>	Grand total	4	27	18	1	3	53

Table 6-30: Disclosures in general by type of respondent

6.5.13 Question 13-Present value sensitivity disclosure

Table 6-31 presents the analysis of responses to E65 concerning the issue of present value sensitivity disclosure.

		Present val	ue sensitivi	ity disclosure	
Type of organisation	Category	No comment	a)	b)	Total
Professional accountancy	Developed Countries	3	2	11	16
Bodies, Standard Setting	Developing Countries		2	9	11
Bodies, and accounting	International Organisations			2	2
Regulators and Public	Total	3	4	22	29
Accounting Academics	Developed Countries		2	1	3
	Developing Countries		1		1
	Total		3	1	4
Committee working on	Developed Countries	1		1	2
Agricultural accounting	Total	1		1	2
Agricultural companies	Developed Countries	1	1	2	4
0	Developing Countries			2	2
	Total	1	1	4	6
Investment Associations/	Developed Countries		2	1	3
Financial Analysts	International Organisations			2	2
-	Total		2	3	5
International Accounting	International Organisations			4	4
Firms	Total			4	4
General multinationals	Developed Countries			3	3
	Total			3	3
	Grand total	5	10	38	53

Table 6-31 shows that 22 of 29 professional accountancy and standard setting bodies, four of six agricultural companies, three of five investment associations and financial analyst groups, all four international accounting firms, and all three general multinationals agreed with b) that sensitivity disclosure should not be required. Three of four academics believed that such sensitivity disclosure should be required.

Comparing IASC E65 and IAS 41: The IASC decided not to require present value sensitivity disclosure. This result is consistent with the majority of respondents' comments.

6.5.14 Question 14-Treatment for Transition: follow IAS 8

Table 6-32 presents the analysis of responses to the issue of reporting transition.

		Tra	insitio	on: F	ollow	IAS	8	
Type of organisation	Category	No comment	a)	b)	c)	e)	Others	Total
Professional accountancy	Developed Countries	2	10	2		2		16
Bodies, Standard Setting	Developing Countries		8		1	1	1	11
Bodies, and accounting	International Organisations		1			1		2
Regulators and Public	Total	2	19	2	1	4	1	29
Accounting Academics	Developed Countries	2	1					3
	Developing Countries		1					1
	Total	2	2					4
Committee working on	Developed Countries			1		1		2
Agricultural accounting	Total			1		1		2
Agricultural companies	Developed Countries	1	2			1		4
	Developing Countries			1			1	2
	Total	1	2	1		1	1	6
Investment Associations/	Developed Countries		2		1			3
Financial Analysts	International Organisations		1	1				2
-	Total		3	1	1			5
International Accounting	International Organisations		2	2				4
Firms	Total		2	2				4
General multinationals	Developed Countries		3					3
	Total		3					3
	Grand total	5	31	7	2	6	2	53

Table 6-32: Transition: follow IAS 8 by type of respondent

Table 6-32 shows that 19 of 29 professional accountancy and standard setting bodies and all three general Multinationals agreed with a) that both treatments under IAS 8 should be allowed. They believed the treatments under IAS 8 were adequate and there was no need to provide any other option. **Comparing IASC E65 and IAS 41:** The final Standard reaffirmed IASC E65's proposal that there should be no specific transitional provision. Therefore, in the case of transition, IAS 8 should be followed.

6.5.15 Summary

The analysis by type of respondent aims to contribute to GQ_{1a} and GQ_{1b} . Sections 6.5.1 to 6.5.14 have discussed comments from respondents by type. Sections 6.5.2 and 6.5.4 provided evidence that the different groups of respondents had different perspectives on particular issues. The discussion in this section will be continued in chapter 10, section 10.2.1.

The group of Investment Associations and Financial Analysts frequently supported the ED, possibly because the ED is likely to require the enterprise to provide more information.

The preparers of accounts, such as agricultural companies and general multinationals, preferred the Standard to 'encourage but not require the provision of information, since they claimed that some information might give competitors or customers an unfair advantage, and it would not be cost effective to provide such information.

The group of academics expressed various views on each issue. Three of four international accounting firms supported the fair value measurement, while only one argued that the ED was inconsistent with current accounting practices in Canada and the US. However, in some cases, international accounting firms did not support the ED if it was inconsistent with existing IASs. They would prefer to comply with the existing IASs on specific issues. They were likely to go for the options that proposed more conservative accounting principles. For example, responding to question 7, *government grants*, all of them agreed that the grant should be amortised into income over the life of the biological assets (6.5.7).

Committees working on agricultural accounting seldom supported the ED. These committees consisted of preparers of accounts and management of agricultural companies. It is possible they may have studied agricultural accounting issues thoroughly or experienced difficulties in various aspects. One possible interpretation is they grouped together to put pressure on the standard setter because they did not want to have to change their current accounting practices. IASC E65 required more disclosure items and completely changed the measurement method. This may be considered another way to lobby on the accounting standard. Interestingly, the Australian companies submitted comment letters themselves with supporting the comment from the G100. They were against the Australian standard for agriculture, in which fair value is required to measure agricultural produce and biological assets. They may have held the view that if they lobbied successfully on the international level, they would be exempted from applying fair value measurement. This is because Australia agreed to fully adopt IASs. These findings provide some evidence to support H_1 : that the parties interested in the accounting standard will lobby based on their self-interests.

Overall findings show the final standard reflected the majority of views on IASC E65. However, within the supported views, those of the professional accountancy bodies and standard setting bodies were most strongly supported. In particular, IAS 41 allowed cost measurement in the case where fair value could not be measured reliably. Possibly, the Board wanted to satisfy the remaining professional accountancy bodies and standard setting bodies. Findings therefore support H_2 : that IAS 41 will incorporate comments from as many respondents as possible.

It is also evident that comments from the group comprising the professional accountancy bodies and standard setting bodies matched the revision of the ED. In the case where other groups of respondents had different opinions, the views of the professional accountancy bodies and standard setting bodies prevailed (see sections 6.5.2 and 6.5.4). It is possible that this group may have exerted stronger influence on the final Standard. The reason for this group's importance may be because accounting member bodies represent members of professional accountants in the country as stated by MacArthur (1999):

'Comments from accounting member bodies are examined because they represent member professional accountants in various organisational settings throughout the world who would be directly affected by the implementation of the ED proposals. Therefore, member bodies are an important subset of the lobbyist on IASC exposure drafts, and their influence could increase in the near future.'

6.6 Polarisation of opinions on fair value (Question 2)

Question 2 is considered a key question for this ED because this question suggested the measurement method. Based on professional accountancy and national standard setting bodies' answers to question 2, respondents can be classified into four groups of countries who had similar views on the measurement method of biological assets and agricultural produce (see Figure 6-1). The first group comprises those who completely supported fair value measurement. The second group includes those who supported biological assets measured at cost until harvested and agricultural produce at fair value at point of harvest. The third group agreed with cost measurement or disagreed with fair value measurement. The last group proposed cost measurement as an alternative treatment. This classification is based on the assumption that the comments from professional accountancy bodies represented those of professional accountants in the country (MacArthur, 1999).

6.6.1 Conflict within countries

However, there were some countries whose respondents held significantly different views. These countries were Australia, Japan, the Netherlands, South Africa, Switzerland, and the US. Comments from professional accountancy bodies and national standard setting bodies in these countries differed from those of preparers of accounts. Section 6.5 showed that different types of respondents could hold different perspectives. It seems that the national accounting bodies in these countries may not have represented or recognised comments from all groups of parties interested in the accounting standard.

In some cases, professional accountancy and standard setting bodies agreed with the ED but practitioners commented adversely. This problem was observed in the case of comments from Australia. Australian business enterprises had formed an association of Australia's senior Financial Executives called the "Group of 100" or "G100". The comment from the G100 represented comments from its members, who are the preparers of accounts in Australia. The G100 and Australian agricultural companies would address the problems in practice if the Standard were applied. Their comments

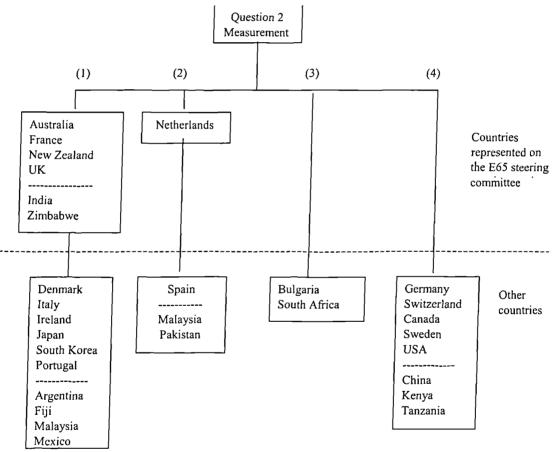
reflected the experience of their members in preparing to implement the Australian Standard AASB 1037, *Self-Generating and Regenerating Assets*, which contains similar requirements to those proposed in E65. In drafting E65, the IASC drew heavily on the Australian accounting standard for self-generating and regenerating assets (AASB and PSASB Media Release, 1999). This may also explain why the accounting bodies of Australia and New Zealand supported the ED.

6.6.2 Alliances among national standard setters

A comparative analysis of the answers to questions on E65 and IAS 41 in Appendix 6C, revealed IFAC answers were most similar to 13 of 14 results in the final Standard. The comment letter from IFAC was prepared by a sub-committee of the Public Sector Committee. This committee was chaired by a person who had a strong accounting background in New Zealand and subsequently became the Chief Executive of the New York-based IFAC. The Federation of Swiss Industrial Holding Companies, the Institute of Chartered Accountants of Zimbabwe, the Joint International Committee of CNDC and CNR gave 12 of 14 responses similar to the result of the Standard. The AASB and PSASB for the AASF (Australia), the ICANZ, and the Institute of Chartered Accountants in Australia gave 11 of 14 answers. The PSASB for the AARF was chaired by a person, who later became a chairman of the Public Sector Committee, IFAC. These facts provide some evidence of the influence from Australia and New Zealand on this Standard. Moreover, the South African Institute of Chartered Accountants, the Fiji Institute of Accountants, the International Association of Financial Executives Institutes, PricewaterhouseCoopers, and the National Board of Accountants and Auditors of Tanzania also gave 11 of 14 answers similar to the final Standard. The Australasian Council of Auditor-Generals, the ICAEW, the Federation Argentina, the Security Analysts Association of Japan, Arthur Andersen, one South African agricultural company, and one Swiss general multinational gave 10 of 14 answers similar to the final Standard.

The above comparative results provide some tentative indication that New Zealand and Australia may have had a strong influence on setting IAS 41. In addition, these countries had a further influence by way of their working as representatives in international organisations. This may also be circumstantial evidence of their influence on the final Standard. Comments from professional accountancy bodies, such as those in France, India, New Zealand, the UK, and Zimbabwe, indicated they supported fair value measurement as proposed in E65. This is not surprising because they worked on the steering committee on E65. It is more interesting that the Netherlands' accounting body also represented on the steering committee on E65 proposed cost measurement as an alternative treatment to fair value measurement. The forgoing discussion therefore does not show any evidence to *support* H_3 : that UK and US have a strong influence on the final standard whereas circumstantial evidence suggests strong influence from Australia and New Zealand.

Figure 6-1: Country classification according to professional accountancy and national standard setting bodies' responses on the measurement method issue



(1) Fully support fair value measurement

(2) Biological assets measured at cost until harvested and agricultural produce at fair value at the point of harvest.

(3) Cost should be an alternative treatment.

(4) Cost measurement or disagreed with fair value measurement

6.7 Summary and Conclusions

Findings in section 6.4 show no significant differences between developed and developing countries' comments.

The opinions of respondents were shown to vary (6.5). Different groups may have different perspective towards financial reports or different purposes for using the financial information (see Appendix 6E/1). Overall findings show that the IASC Board attempted to acknowledge comments in the final Standard. IAS 41 reflected the majority views of respondents. However, most comments received (see Table 6-3) came from professional accountancy bodies and standard setting bodies. Therefore, comments from this group would have a very strong influence on the overall result. Other groups of respondents, such as academics, financial analysts and companies, submitted comments but the number of these responses was relatively low. Therefore, it is possible that the Board did not pay much attention to comments from these groups.

Section 6.6 showed professional accountancy bodies and standard setting bodies could be classified into four groups of countries with regard to their thinking about the measurement method for biological assets and agricultural produce because there are different accounting systems across countries (Figure 6-1) and these affected their attitudes towards a particular issue of measurement and disclosure for agricultural industry. This finding also suggests alliances among national standard setters.

Availability of fair value was a major concern of respondents, particularly from developing countries. Fair value should provide more relevant information. However, if fair value cannot be reliably determined, applying fair value may reduce the quality of financial reports. The reaction to fair value shows the Board paid particular concern to problematic issues. One possible conclusion is that by allowing the enterprise to apply cost measurement in the case of inability to measure fair value reliably, a solution is found for developing countries where an active market seldom exists. It is also possible that the IASC wanted to satisfy the other respondent groups (groups 2, 3, 4 in Figure 6-1) who supported cost measurement. Notably, member

countries in group four in Figure 6-1, include Canada and the US, Germany, Sweden, and South Africa (see 4.4.2) who were members of the IASC Board at that time. This finding suggests possible political pressure on setting the accounting standard.

The ultimate Standard also reduced the disclosure requirements in IASC E65 and was revised to be consistent with other existing IASs for other industries. It is possible that in order to gain support from the relevant interest groups, the Standard compromised by only 'encouraging but not requiring' the enterprise to comply with the Standard in many issues.

The subsequent chapter reports the outcomes of interviews with standard setters, external auditors, regulators, company directors and academics eliciting their views on the adoption of IASs and practical issues regarding their implementation.

| Af the transmission to convert out have been framily and the function of the transmission of the second s
 | rane o-to aujusta: Agricultural tand and the degree of development of the respondent's home country
 |

 |
 | Trub 2 Annual and free free free free free free free fre
 |
 | Total 30 14 44
 | | 14 45 | 77 / CI
 | | 10ial 30 14 | 30 14
 | | 24 16 40 Other views 19 6
 | es untiner processing 2 1 3 Countries Countries | | 21 15 36 Developed Developing |
 | Countries Countries

 |
 | | | | Annendix (A
 | | - |
 | |
 | | | |
 | | |
 | | |
 | | |
 | | |
 | | |
 | | |
 | |
 | ent's home country | |

--
--
--
--
--
--

--
--
--
--
---|---|--
--|--

--|--
--|---|--

--
--
--
--
--
--
--
--
--
--
--
---|---
---	---	---
---	---	
--	---	---
---	--	---
--	--	---
---	--	--
--	--	--
--	--	
---	---	
--	---	--
---	--	
---	--	--
minimum expected frequency is useful when the degree of freedom islarger than one, it will be used		
 | Developed Developing
 | Degree of developed Leveloped L

 | Degree of development
Developed Developing
 | respondent's home country
Degree of development
Developed Developing
 |
 |
 | Total 30 14 Total 30 14 d Cramer (1997) suggest that the chi-square test can be used to compare the frequency of in one variable in two er more unselved correction of antiper correction of the | rouped as 'other views'.
0.05
asurement and the degree of
asurement and the degree of
<i>development</i>
<i>Countries</i>
17
1
14
14
14
14
14
15
17
17
17
17
17
17
17
17
17
17 | 14 45 rouped as 'other views'. 0.05 0.05 0.05 asurement and the degree of asurement and the degree of <u>development</u> of development 0.01 0.05 0.05 0.05 0.05 0.06 0.07 0.08 0.09 0.09 0.09 0.010 0.010 0.011 0.011 0.011 0.011 0.011 0.011 0.011 1 1 1 1 1 1 1 1 1 1 0.011 1.4 0.011 0.01 | 14 45 14 45 100ped as 'other views'. 0.05 asurement and the degree of asurement and the degree of contries 1 17 1 17 1 17 1 17 1 17 1 17 1 17 1 17 1 17 1 17 1 17 1 17 1 17 1 17 1 17 1 17
 1 17 1 17 1 17 1 17 1 17 1 17 1 10 1 10 1 10 1 10 1 10 1 10 1 10 1 10 1 10 1 10 | have an expected frequency of less
luency less than one so χ^2 is not
gical assets and agricultural
espondent's home country
tereforment
respondent's home country
tereforment
$\frac{ereforment}{23}$
14 4512 2314 4514 $450.05asurement and the degree ofasurement and the degree of\frac{of dereforment}{2} Total\frac{of dereforment}{2} Total\frac{1}{2} \frac{1}{2}\frac{1}{2} \frac{1}{2}\frac{1}{2} \frac{1}{2}\frac{1}{2} \frac{1}{2}\frac{1}{2} \frac{1}{2}\frac{1}{2} \frac{1}{2}\frac{1}{2} \frac{1}{2}\frac{1}{2} \frac{1}{2} \frac{1}{2}\frac{1}{2} \frac{1}{2} \frac{1}{2}\frac{1}{2} \frac{1}{2} \frac{1}{2} \frac{1}{2}\frac{1}{2} \frac{1}{2} \frac{1}{2$ | have an expected frequency of less
uency less than one so χ^2 is not
iteal assets and agricultural
espondent's home country
evelopment
<i>Evelopment</i>
<i>Cutries</i>
14
32
14
32
14
32
14
44
14
14
22
14
32
17
12
14
32
17
12
14
32
17
12
14
32
17
12
14
17
12
14
17
12
14
17
12
14
17
12
14
17
12
14
17
12
14
17
12
14
17
12
14
17
12
14
17
12
14
17
12
14
17
12
14
17
14
17
14
17
14
17
14
17
14
17
12
14
17
12
14
17
14
17
14
17
12
14
17
12
14
17
14
17
14
17
12
14
17
12
14
17
12
14
17
17
14
17
17
14
17
17
14
17
17
17
17
18
17
17
17
17
17
17
17
17
18
17
17
17
17
17
17
17
17
17
17
 | have an expected frequency of less
prency less than one so χ^2 is not
field assets and agricultural
respondent's home country
respondent's home count | have an expected frequency of less
juency less than one so χ^2 is not
jical assets and agricultural
espondent's home country
terelipment
Countries
14, 2314 , 4514 , $450.05asurement and the degree of14$, 4417 , 1014 , 4414 , $44Countries14$, 4414 , 4414 , 4414 , 4414 , $44Countries14$, 4414 , $44Countries14$, 1714 , 1714 , 1714 , 1714 , 1714 , 1714 , 1714 , 1714 , 1714 , 14 , 1714 , 171 | $\frac{0}{16} \frac{1}{40}$ have an expected frequency of less
uency less than one so χ^2 is not
giral assets and agricultural
espondent's home country
erelopment
Developing Total
countes
0.05
0.05
0.05
0.05
0.05
0.05
0.05
0.05
0.05
0.05
0.05
0.05
0.05
0.05
0.05
0.05
0.05
0.05
0.05
0.05
0.05
0.05
0.05
0.05
0.05
0.05
0.05
0.05
0.05
0.05
0.05
0.05
0.05
0.05
0.05
0.05
0.05
0.05
0.05
0.05
0.05
0.05
0.05
0.05
0.05
0.05
0.05
0.05
0.05
0.05
0.05
0.05
0.05
0.05
0.05
0.05
0.05
0.05
0.05
0.05
0.05
0.05
0.05
0.05
0.05
0.05
0.05
0.05
0.05
0.05
0.05
0.05
0.05
0.05
0.05
0.05
0.05
0.05
0.05
0.05
0.05
0.05
0.05
0.05
0.05
0.05
0.05
0.05
0.05
0.05
0.05
0.05
0.05
0.05
0.05
0.05
0.05
0.05
0.05
0.05
0.05
0.05
0.05
0.05
0.05
0.05
0.05
0.05
0.05
0.05
0.05
0.05
0.05
0.05
0.05
0.05
0.05
0.05
0.05
0.05
0.05
0.05
0.05
0.05
0.05
0.05
0.05
0.05
0.05
0.05
0.05
0.05
0.05
0.05
0.05
0.05
0.05
0.05
0.05
0.05
0.05
0.05
0.05
0.05
0.05
0.05
0.05
0.05
0.05
0.05
0.05
0.05
0.05
0.05
0.05
0.05
0.05
0.05
0.05
0.05
0.05
0.05
0.05
0.05
0.05
0.05
0.05
0.05
0.05
0.05
0.05
0.05
0.05
0.05
0.05
0.05
0.05
0.05
0.05
0.05
0.05
0.05
0.05
0.05
0.05
0.05
0.05
0.05
0.05
0.05
0.05
0.05
0.05
0.05
0.05
0.05
0.05
0.05
0.05
0.05
0.05
0.05
0.05
0.05
0.05
0.05
0.05
0.05
0.05
0.05
0.05
0.05
0.05
0.05
0.05
0.05
0.05
0.05
0.05
0.05
0.05
0.05
0.05
0.05
0.05
0.05
0.05
0.05
0.05
0.05
0.05
0.05
0.05
0.05
0.05
0.05
0.05
0.05
0.05
0.05
0.05
0.05
0.05
0.05
0.05
0.05
0.05
0.05
0.05
0.05
0.05
0.05
0.05
0.05
0.05
0.05
0.05
0.05
0.05
0.05
0.05
0.05
0.05
0.05
0.05
0.05
0.05
0.05
0.05
0.05
0.05
0.05
0.05
0.05
0.05
0.05
0.05
0.05
0.05
0.05
0.05
0.05
0.05
0.05
0.05
0.05
0.05
0.05
0.05
0.05
0.05
0.05
0.05
0.05
0.05
0.05
0.05
0.05
0.05
0.05
0.05
0.05
0.05
0.05
0.05
0.05
0.05
0.05
0.05
0. | $\frac{0}{16} \frac{1}{40}$ have an expected frequency of less
uency less than one so χ^2 is not
uency less than one so χ^2 is not
gical assets and agricultural
espondent's home country
tereforment
Developing Total
Countries 23
14 45
0.05
asurement and the degree of
asurement and the degree of
$\frac{2(development)}{1}$ Total
$\frac{2(development)}{1}$ Total
$\frac{2(development)}{1}$ Total
$\frac{2(development)}{1}$
Total
$\frac{2(development)}{1}$ Total
Countries Total
$\frac{2(development)}{1}$ Total
$\frac{2(development)}{1}$ Total
$\frac{2(development)}{1}$ Total
Countries Total
$\frac{2(development)}{1}$ Total | $\frac{1}{16} \frac{3}{16}$ have an expected frequency of less
uency less than one so χ^2 is not
uency less than one so χ^2 is not
$\frac{1}{16}$ $\frac{1}{16}$ $\frac{1}{16}$
$\frac{1}{16}$ $\frac{1}{16}$
$\frac{1}{16}$
$\frac{1}{16}$ $\frac{1}{16}$
$\frac{1}{16}$
$\frac{1}{16}$ $\frac{1}{16}$
$\frac{1}{16}$
$\frac{1}{16}$ $\frac{1}{16}$
$\frac{1}{16}$
$\frac{1}{16}$
$\frac{1}{16}$
$\frac{1}{16}$
$\frac{1}{16}$
$\frac{1}{16}$
$\frac{1}{16}$
$\frac{1}{16}$
$\frac{1}{16}$
$\frac{1}{16}$
$\frac{1}{16}$
$\frac{1}{16}$
$\frac{1}{16}$
$\frac{1}{16}$
$\frac{1}{16}$
$\frac{1}{16}$
$\frac{1}{16}$
$\frac{1}{16}$
$\frac{1}{16}$
$\frac{1}{16}$
$\frac{1}{16}$
$\frac{1}{16}$
$\frac{1}{16}$
$\frac{1}{16}$
$\frac{1}{16}$
$\frac{1}{16}$
$\frac{1}{16}$
$\frac{1}{16}$
$\frac{1}{16}$
$\frac{1}{16}$
$\frac{1}{16}$
$\frac{1}{16}$
$\frac{1}{16}$
$\frac{1}{16}$
$\frac{1}{16}$
$\frac{1}{16}$
$\frac{1}{16}$
$\frac{1}{16}$
$\frac{1}{16}$
$\frac{1}{16}$
$\frac{1}{16}$
$\frac{1}{16}$
$\frac{1}{16}$
$\frac{1}{16}$
$\frac{1}{16}$
$\frac{1}{16}$
$\frac{1}{16}$
$\frac{1}{16}$
$\frac{1}{16}$
$\frac{1}{16}$
$\frac{1}{16}$
$\frac{1}{16}$
$\frac{1}{16}$
$\frac{1}{16}$
$\frac{1}{16}$
$\frac{1}{16}$
$\frac{1}{16}$
$\frac{1}{16}$
$\frac{1}{16}$
$\frac{1}{16}$
$\frac{1}{16}$
$\frac{1}{16}$
$\frac{1}{16}$
$\frac{1}{16}$
$\frac{1}{16}$
$\frac{1}{16}$
$\frac{1}{16}$
$\frac{1}{16}$
$\frac{1}{16}$
$\frac{1}{16}$
$\frac{1}{16}$
$\frac{1}{16}$
$\frac{1}{16}$
$\frac{1}{16}$
$\frac{1}{16}$
$\frac{1}{16}$
$\frac{1}{16}$
$\frac{1}{16}$
$\frac{1}{16}$
$\frac{1}{16}$
$\frac{1}{16}$
$\frac{1}{16}$
$\frac{1}{16}$
$\frac{1}{16}$
$\frac{1}{16}$
$\frac{1}{16}$
$\frac{1}{16}$
$\frac{1}{16}$
$\frac{1}{16}$
$\frac{1}{16}$
$\frac{1}{16}$
$\frac{1}{16}$
$\frac{1}{16}$
$\frac{1}{16}$
1 | $\frac{1}{16}$ $\frac{3}{16}$ have an expected frequency of less
have an expected frequency of less
uency less than one so χ^2 is not
gical assets and agricultural
espondent's home country
tereforment
$\frac{Developing}{Countries}$ Total
$\frac{1}{23}$
rouped as 'other views'.
0.05
asurement and the degree of
$\frac{1}{2}$
$\frac{1}{2}$
$\frac{1}{2}$
$\frac{1}{2}$
$\frac{1}{2}$
$\frac{1}{2}$
$\frac{1}{2}$
$\frac{1}{2}$
$\frac{1}{2}$
$\frac{1}{2}$
$\frac{1}{2}$
$\frac{1}{2}$
$\frac{1}{2}$
$\frac{1}{2}$
$\frac{1}{2}$
$\frac{1}{2}$
$\frac{1}{2}$
$\frac{1}{2}$
$\frac{1}{2}$
$\frac{1}{2}$
$\frac{1}{2}$
$\frac{1}{2}$
$\frac{1}{2}$
$\frac{1}{2}$
$\frac{1}{2}$
$\frac{1}{2}$
$\frac{1}{2}$
$\frac{1}{2}$
$\frac{1}{2}$
$\frac{1}{2}$
$\frac{1}{2}$
$\frac{1}{2}$
$\frac{1}{2}$
$\frac{1}{2}$
$\frac{1}{2}$
$\frac{1}{2}$
$\frac{1}{2}$
$\frac{1}{2}$
$\frac{1}{2}$
$\frac{1}{2}$
$\frac{1}{2}$
$\frac{1}{2}$
$\frac{1}{2}$
$\frac{1}{2}$
$\frac{1}{2}$
$\frac{1}{2}$
$\frac{1}{2}$
$\frac{1}{2}$
$\frac{1}{2}$
$\frac{1}{2}$
$\frac{1}{2}$
$\frac{1}{2}$
$\frac{1}{2}$
$\frac{1}{2}$
$\frac{1}{2}$
$\frac{1}{2}$
$\frac{1}{2}$
$\frac{1}{2}$
$\frac{1}{2}$
$\frac{1}{2}$
$\frac{1}{2}$
$\frac{1}{2}$
$\frac{1}{2}$
$\frac{1}{2}$
$\frac{1}{2}$
$\frac{1}{2}$
$\frac{1}{2}$
$\frac{1}{2}$
$\frac{1}{2}$
$\frac{1}{2}$
$\frac{1}{2}$
$\frac{1}{2}$
$\frac{1}{2}$
$\frac{1}{2}$
$\frac{1}{2}$
$\frac{1}{2}$
$\frac{1}{2}$
$\frac{1}{2}$
$\frac{1}{2}$
$\frac{1}{2}$
$\frac{1}{2}$
$\frac{1}{2}$
$\frac{1}{2}$
$\frac{1}{2}$
$\frac{1}{2}$
$\frac{1}{2}$
$\frac{1}{2}$
$\frac{1}{2}$
$\frac{1}{2}$
$\frac{1}{2}$
$\frac{1}{2}$
$\frac{1}{2}$
$\frac{1}{2}$
$\frac{1}{2}$
$\frac{1}{2}$
$\frac{1}{2}$
$\frac{1}{2}$
$\frac{1}{2}$
$\frac{1}{2}$
$\frac{1}{2}$
$\frac{1}{2}$
$\frac{1}{2}$
$\frac{1}{2}$
$\frac{1}{2}$
$\frac{1}{2}$
$\frac{1}{2}$
$\frac{1}{2}$
$\frac{1}{2}$
$\frac{1}{2}$
$\frac{1}{2}$
$\frac{1}{2}$
$\frac{1}{2}$
$\frac{1}{2}$
$\frac{1}{2}$
$\frac{1}{2}$
$\frac{1}{2}$
$\frac{1}{2}$
$\frac{1}{2}$
$\frac{1}{2}$
$\frac{1}{2}$
$\frac{1}{2}$
$\frac{1}{2}$
$\frac{1}{2}$
$\frac{1}{2}$
$\frac{1}{2}$
$\frac{1}{2}$
$\frac{1}{2}$
$\frac{1}{2}$
$\frac{1}{2}$
$\frac{1}{2}$
$\frac{1}{2}$
$\frac{1}{2}$
$\frac{1}{2}$
$\frac{1}{2}$
$\frac{1}{2}$
$\frac{1}{2}$
$\frac{1}{2}$
$\frac{1}{2}$
$\frac{1}{2}$
$\frac{1}{2}$
$\frac{1}{2}$
$\frac{1}{2}$
$\frac{1}{2}$
$\frac{1}{2}$
$\frac{1}{2}$
$\frac{1}{2}$
$\frac{1}{2}$
$\frac{1}{2}$
$\frac{1}{2}$
$\frac{1}{2}$
$\frac{1}{2}$
$\frac{1}{2}$
$\frac{1}{2}$
$\frac{1}{2}$
$\frac{1}{2}$
$\frac{1}{2}$
$\frac{1}{2}$
$\frac{1}{2}$ | 15 36 1 3 16 1 16 1 16 1 16 1 16 1 17 23 17 23 17 23 17 23 17 23 17 23 17 23 13 1 14 45 0.05 9.05 Burelopment Total 0.05 9.05 Burelopment Total 0.05 9.05 Burelopment Total 0.05 17 1 10 1 10 1 10 1 10 1 10 1 10 1 10 1 10 1 10 1 10 1 10 1 10 1 10 1 <td>the degree of development of the
$\frac{1ere(tyning)}{\frac{1}{15} \frac{1}{36}}$ and $\frac{1}{15} \frac{1}{36}$ and $\frac{1}{15} \frac{1}{36}$ between expected frequency of less
$\frac{1}{15} \frac{1}{36} \frac{1}{36}$ have an expected frequency of less
uency less than one so χ^2 is not
uency less than one so χ^2 is not
$\frac{1}{16} \frac{1}{3} \frac{1}{3}$ by
$\frac{1}{12} \frac{1}{23} \frac{1}{3}$ by
$\frac{1}{12} \frac{1}{23} \frac{1}{3}$ by
$\frac{1}{12} \frac{1}{23} \frac{1}{3}$ by
$\frac{1}{12} \frac{1}{12} \frac{1}{3}$ by
$\frac{1}{12} \frac{1}{12} \frac{1}{12}$ by
$\frac{1}{14} \frac{1}{14} \frac{1}{14}$ by
compare the frequency of
the used to compare the frequency of
$\frac{1}{16} \frac{1}{16} \frac{1}{12}$ by
$\frac{1}{16} \frac{1}{16} \frac{1}{12}$ by
$\frac{1}{12} \frac{1}{12} \frac{1}{12} \frac{1}{12}$ by
$\frac{1}{12} \frac{1}{12} \frac{1}{12} \frac{1}{12}$ by
$\frac{1}{12} \frac{1}{12} \frac{1}{1$</td> <td>the degree of development of the
<u>tevelopment</u> of the
<u>tevelopment</u> and
<u>tevelopment</u> Total
<u>Development</u> Total
<u>Countries</u> 36
15 <math>36
15</math> <math>36
15</math> <math>36
1</math> 3 <math>3
have an expected frequency of less
uency less than one so χ^2 is not
have an expected frequency of less
uency less than one so χ^2 is not
1</math> 3 0 1 3 1 3 1 2 3 1 1 2 3 1 1 2 3 1 1 3 3 3 1 3 3 1 3 3 1 3 3 3 1 3 3 1 3 3 1 3 3 3 1 3 3 3 1 3 3 3 1 3 3 3 3 3 1 3 3 3 3 3 3 3 3 3 3</td> <td>the degree of development of the
$\frac{\frac{\frac{1}{2} \frac{1}{2} \frac{1}{$</td> <td>the degree of development of the
<u>tevelopment</u> of the
<u>tevelopment</u> and
<u>tevelopment</u> Total
<u>Development</u> Total
<u>Countries</u> 36
15 <math>36
15</math> <math>36
15</math> <math>36
1</math> 3 <math>3
have an expected frequency of less
uency less than one so χ^2 is not
have an expected frequency of less
uency less than one so χ^2 is not
1</math> 3 0 1 3 1 3 1 2 3 1 1 2 3 1 1 2 3 1 1 3 3 3 1 3 3 1 3 3 1 3 3 3 1 3 3 1 3 3 1 3 3 3 1 3 3 3 1 3 3 3 1 3 3 3 3 3 1 3 3 3 3 3 3 3 3 3 3</td> <td>the degree of development of the
$\frac{\frac{1}{2} \frac{1}{2} \frac{1}{2}$</td> <td>the degree of development of the the degree of development and the degree of development and a country less than one so χ^2 is not have an expected frequency of less under the spondent's home country less than one so χ^2 is not the used of the degree of the degree of the degree of the degree of the base of the degree of the used to compare the frequency of the the degree of the the the degree of the the degree of the the the the degree of the the the the degree of the the the degree of the the the the the the the the the the</td> <td>the degree of development of the the degree of development and the degree of development and a country less than one so χ^2 is not have an expected frequency of less under the spondent's home country less than one so χ^2 is not
the used of the degree of the degree of the degree of the degree of the base of the degree of the used to compare the frequency of the the degree of the the the degree of the the degree of the the the the degree of the the the the degree of the the the degree of the the the the the the the the the the</td> <td>the degree of development of the the degree of development $Total$ $\frac{tevelopment}{Countries}$ <math>Total $\frac{1}{10}$ $\frac{3}{3}$ $\frac{3}{60}$ $\frac{1}{10}$ thave an expected frequency of less uncorrect less than one so χ^2 is not have an expected frequency of less than one so χ^2 is not $\frac{1}{10}$ $\frac{1}{10}$ $\frac{3}{10}$ $\frac{1}{10}$ 1</math></td> <td>A the degree of development of the the degree of the none so χ^2 is not have an expected frequency of less than one so χ^2 is not have an expected frequency of less than one so χ^2 is not the degree of the degree of the degree of the degree of the the degree of the degree of the the degree of the the degree of the the the degree of the the the degree of the the degree of the the degree of the the degree of the the the degree of th</td> <td>the degree of development of the the degree of development and the degree of development and a country less than one so χ^2 is not have an expected frequency of less under the spondent's home country less than one so χ^2 is not the used of the degree of the degree of the degree of the degree of the base of the degree of the used to compare the frequency of the the degree of the the the degree of the the degree of the the the the degree of the the the the degree of the the the degree of the the the the the the the the the the</td> <td>the degree of development of the
$\frac{\frac{\frac{1}{2} \frac{1}{2} \frac{1}{$</td> <td>the degree of development of the
<u>tevelopment</u> of the
<u>tevelopment</u> and
<u>tevelopment</u> Total
<u>Development</u> Total
<u>Countries</u> 36
15 <math>36
15</math> <math>36
15</math> <math>36
1</math> 3 <math>3
have an expected frequency of less
uency less than one so χ^2 is not
have an expected frequency of less
uency less than one so χ^2 is not
1</math> 3 0 1 3 1 3 1 2 3 1 1 2 3 1 1 2 3 1 1 3 3 3 1 3 3 1 3 3 1 3 3 3 1 3 3 1 3 3 1 3 3 3 1 3 3 3 1 3 3 3 1 3 3 3 3 3 1 3 3 3 3 3 3 3 3 3 3</td> <td>the degree of development of the
$\frac{\frac{1}{2} \frac{1}{2} \frac{1}{2}$</td> <td>the degree of development of the
$\frac{\frac{\frac{1}{\frac{1}{\frac{1}{\frac{1}{\frac{1}{\frac{1}{\frac{1}{$</td> <td>the degree of development of the
$\frac{\text{trethinment}}{\frac{\text{Development}}{1}}$ $\frac{\text{Total}}{\frac{\text{Development}}{2}}$ $\frac{1}{56}$ $\frac{1}{5}$ $\frac{3}{56}$ $\frac{1}{5}$ $\frac{1}{5}$ $\frac{3}{56}$ $\frac{1}{5}$ $\frac{1}{5}$ $\frac{1}{5}$ $\frac{3}{56}$ $\frac{1}{5}$ $\frac{1}{5}$</td> <td>the degree of development of the
$\frac{ferethymen}{\frac{ferethymen}{2}}$ Total
$\frac{ferethymen}{2}$ Total
$\frac{ferethymen}{2}$ Total
$\frac{ferethymen}{2}$ Total
$\frac{15}{3}$, $\frac{3}{6}$, $\frac{1}{3}$
have an expected frequency of less
uency less than one so χ^2 is not
$\frac{1}{16}$, $\frac{3}{4}$, $\frac{1}{3}$
$\frac{1}{2}$, $\frac{2}{3}$, $\frac{1}{3}$
field assets and agricultural
espondent's home country
$\frac{ferethymen}{2}$ Total
$\frac{1}{2}$, $\frac{2}{3}$, $\frac{1}{3}$, $\frac{2}{3}$, $\frac{1}{3}$
for uped as 'other views'.
0.05
asurement and the degree of
$\frac{oldevelopment}{2}$ Total
$\frac{oldevelopment}{2}$ Total
$\frac{oldevelopment}{2}$ Total
$\frac{1}{3}$, $\frac{1}{4}$, $\frac{4}{4}$, $\frac{1}{3}$
contries
$\frac{1}{3}$, $\frac{1}{4}$, $\frac{1}{4}$, $\frac{1}{4}$, $\frac{1}{4}$
control of contrare the frequency of
$\frac{1}{3}$, $\frac{1}{4}$, $\frac{1}$</td> <td>the degree of development of the
$\frac{ferethymen}{\frac{ferethymen}{2}}$ Total
$\frac{ferethymen}{2}$ Total
$\frac{ferethymen}{2}$ Total
$\frac{ferethymen}{2}$ Total
$\frac{15}{3}$, $\frac{3}{6}$, $\frac{1}{3}$
have an expected frequency of less
uency less than one so χ^2 is not
$\frac{1}{16}$, $\frac{3}{4}$, $\frac{1}{3}$
$\frac{1}{2}$, $\frac{2}{3}$, $\frac{1}{3}$
field assets and agricultural
espondent's home country
$\frac{ferethymen}{2}$ Total
$\frac{1}{2}$, $\frac{2}{3}$, $\frac{1}{3}$, $\frac{2}{3}$, $\frac{1}{3}$
for uped as 'other views'.
0.05
asurement and the degree of
$\frac{oldevelopment}{2}$ Total
$\frac{oldevelopment}{2}$ Total
$\frac{oldevelopment}{2}$ Total
$\frac{1}{3}$, $\frac{1}{4}$, $\frac{4}{4}$, $\frac{1}{3}$
contries
$\frac{1}{3}$, $\frac{1}{4}$, $\frac{1}{4}$, $\frac{1}{4}$, $\frac{1}{4}$
control of contrare the frequency of
$\frac{1}{3}$, $\frac{1}{4}$, $\frac{1}$</td> <td>the degree of development of the
$\frac{1ere(tyning)}{\frac{1}{15} \frac{1}{36}}$ and $\frac{1}{15} \frac{1}{36}$ and $\frac{1}{15} \frac{1}{36}$ between expected frequency of less
$\frac{1}{15} \frac{1}{36} \frac{1}{36}$ have an expected frequency of less
uency less than one so χ^2 is not
uency less than one so χ^2 is not
$\frac{1}{16} \frac{1}{3} \frac{1}{3}$ by
$\frac{1}{12} \frac{1}{23} \frac{1}{3}$ by
$\frac{1}{12} \frac{1}{23} \frac{1}{3}$ by
$\frac{1}{12} \frac{1}{23} \frac{1}{3}$ by
$\frac{1}{12} \frac{1}{12} \frac{1}{3}$ by
$\frac{1}{12} \frac{1}{12} \frac{1}{12}$ by
$\frac{1}{14} \frac{1}{14} \frac{1}{14}$ by
compare the frequency of
the used to compare the frequency of
$\frac{1}{16} \frac{1}{16} \frac{1}{12}$ by
$\frac{1}{16} \frac{1}{16} \frac{1}{12}$ by
$\frac{1}{12} \frac{1}{12} \frac{1}{12} \frac{1}{12}$ by
$\frac{1}{12} \frac{1}{12} \frac{1}{12} \frac{1}{12}$ by
$\frac{1}{12} \frac{1}{12} \frac{1}{1$</td> <td>the degree of development of the
$\frac{freeforment}{\frac{freeforment}{15}}$ <math>Total $\frac{freeforment}{15}$ $Total \\ \frac{freeforment}{15}$ $Total \\ \frac{15}{15}$ $\frac{36}{36}$ $\frac{1}{36}$ </math></td> <td>the degree of development of the
$\frac{ferelopment}{Development}$ <math>Total $\frac{ferelopment}{Development}$ <math>Total $\frac{ferelopment}{Development}$ <math>Total $\frac{15}{00}$ $\frac{3}{00}$ than ence so χ^2 is not
thave an expected frequency of less
uency less than one so χ^2 is not
$\frac{1}{10}$ $\frac{3}{0}$ $\frac{1}{10}$ $\frac{1}{1$</math></math></math></td> <td>the degree of development of the
$\frac{ferelopment}{Development}$ <math>Total $\frac{ferelopment}{Development}$ <math>Total $\frac{ferelopment}{Development}$ <math>Total $\frac{15}{00}$ $\frac{3}{00}$ than ence so χ^2 is not
thave an expected frequency of less
uency less than one so χ^2 is not
$\frac{1}{10}$ $\frac{3}{0}$ $\frac{1}{10}$ $\frac{1}{1$</math></math></math></td> <td>the degree of development of the
$\frac{ferelopment}{Development}$ <math>Total $\frac{ferelopment}{Development}$ <math>Total $\frac{ferelopment}{Development}$ <math>Total $\frac{15}{00}$ $\frac{3}{00}$ than ence so χ^2 is not
thave an expected frequency of less
uency less than one so χ^2 is not
$\frac{1}{10}$ $\frac{3}{0}$ $\frac{1}{10}$ $\frac{1}{1$</math></math></math></td> <td>the degree of development of the
$\frac{ferelopment}{Development}$ <math>Total $\frac{ferelopment}{Development}$ <math>Total $\frac{ferelopment}{Development}$ <math>Total $\frac{15}{00}$ $\frac{3}{00}$ than ence so χ^2 is not
thave an expected frequency of less
uency less than one so χ^2 is not
$\frac{1}{10}$ $\frac{3}{0}$ $\frac{1}{10}$ $\frac{1}{1$</math></math></math></td> <td>the degree of development of the
$\frac{ferelopment}{Development}$ <math>Total $\frac{ferelopment}{Development}$ <math>Total $\frac{ferelopment}{Development}$ <math>Total $\frac{15}{00}$ $\frac{3}{00}$ than ence so χ^2 is not
thave an expected frequency of less
uency less than one so χ^2 is not
$\frac{1}{10}$ $\frac{3}{0}$ $\frac{1}{10}$ $\frac{1}{1$</math></math></math></td> <td>the degree of development of the
$\frac{ferelopment}{Development}$ Total $\frac{ferelopment}{Development}$ Total $\frac{ferelopment}{Development}$ Total $\frac{1}{15}$ $\frac{3}{36}$ $\frac{1}{15}$ $\frac{3}{36}$ thave an expected frequency of less than one so χ^2 is not ucury $\frac{1}{15}$ $\frac{1}{23}$ $\frac{1}{24}$ $\frac{4}{45}$ $\frac{1}{44}$ $\frac{1}{44}$</td> <td>the degree of development of the
$\frac{ferelopment}{Development}$ Total $\frac{ferelopment}{Development}$ Total $\frac{ferelopment}{Development}$ Total $\frac{1}{15}$ $\frac{3}{36}$ $\frac{1}{15}$ $\frac{3}{36}$ thave an expected frequency of less than one so χ^2 is not ucury $\frac{1}{15}$ $\frac{1}{23}$ $\frac{1}{24}$ $\frac{4}{45}$ $\frac{1}{44}$ $\frac{1}{44}$</td> <td>the degree of development of the
$\frac{\text{development}}{\frac{\text{development}}{15}}$ Total
$\frac{\frac{\text{development}}{2}}{\frac{15}{200}}$ Total
$\frac{15}{200}$ $\frac{36}{20}$ $\frac{1}{30}$ $\frac{36}{20}$ $\frac{1}{30}$ $\frac{1}{30}$ $\frac{3}{20}$ $\frac{1}{30}$ $\frac{1}{30}$ $\frac{3}{20}$ $\frac{1}{30}$ $\frac{1}{$</td> <td>the degree of development of the
the degree of development of the
$\frac{\frac{ferelopment}{Countries}}{\frac{ferelopment}{13}}$ $\frac{Total}{36}$
$\frac{13}{36}$ $\frac{36}{36}$
have an expected frequency of less
$\frac{13}{36}$ $\frac{36}{40}$
have an expected frequency of less
$\frac{13}{36}$ $\frac{3}{40}$
$\frac{13}{23}$ $\frac{23}{33}$
$\frac{13}{23}$ $\frac{23}{33}$
$\frac{13}{23}$
$\frac{23}{33}$
$\frac{13}{23}$ $\frac{23}{33}$
$\frac{14}{2}$ $\frac{45}{45}$
$\frac{14}{44}$ $\frac{17}{44}$
contraries $\frac{17}{6}$ $\frac{17}{44}$
$\frac{17}{14}$ $\frac{17}{44}$
$\frac{17}{14}$ $\frac{17}{44}$</td> <td>the degree of development of the
the degree of development of the
$\frac{\frac{ferelopment}{Countries}}$ <math>Total $\frac{15}{Countries}$ $\frac{36}{15}$ $\frac{1}{15}$ $\frac{36}{36}$ $\frac{1}{15}$ $\frac{36}{36}$ $\frac{1}{15}$ $\frac{36}{36}$ $\frac{1}{15}$ $\frac{36}{36}$ $\frac{1}{15}$ $\frac{1}{36}$ $\frac{3}{20}$ $\frac{1}{16}$ $\frac{1}{20}$ $\frac{1}{20$</math></td> <td>the degree of development of the
$\frac{levelopment}{Development}$ Total
$\frac{Development}{Development}$ Total
$\frac{Development}{Development}$ Total
have an expected frequency of less
$\frac{15}{36}$ $\frac{36}{6}$ $\frac{1}{3}$ $\frac{36}{6}$ $\frac{1}{3}$ $\frac{3}{6}$ $\frac{1}{3}$ $\frac{1}{3}$ $\frac{3}{6}$ $\frac{1}{3}$ $\frac{3}{6}$ $\frac{1}{3}$ $\frac{1}{3}$ $\frac{3}{6}$ $\frac{1}{3}$ $\frac{1}{3}$ $\frac{3}{6}$ $\frac{1}{3}$ $\frac{1}{3}$ $\frac{3}{6}$ $\frac{1}{3}$ $\frac{1}{3}$ $\frac{1}{3}$ $\frac{3}{6}$ $\frac{1}{3}$ $\frac{1}$</td> <td>the degree of development of the
$\frac{\text{tevelopment}}{\frac{\text{Development}}{\text{Countries}}}$ Total
$\frac{\text{Development}}{\frac{\text{Development}}{\text{Countries}}}$ Total
have an expected frequency of less
$\frac{15}{36}$, $\frac{36}{10}$
have an expected frequency of less
$\frac{15}{36}$, $\frac{36}{10}$
have an expected frequency of less
$\frac{15}{36}$, $\frac{36}{10}$
$\frac{1}{3}$, $\frac{36}{36}$
$\frac{1}{3}$, $\frac{1}{3}$, $\frac{23}{33}$
$\frac{1}{3}$, $\frac{23}{33}$
$\frac{1}{3}$, $\frac{23}{33}$
$\frac{1}{3}$, $\frac{23}{33}$
$\frac{1}{3}$, $\frac{23}{33}$
$\frac{1}{3}$, $\frac{23}{33}$
$\frac{1}{3}$, $\frac{23}{33}$
$\frac{1}{3}$, $\frac{23}{33}$
$\frac{1}{3}$, $\frac{23}{33}$
$\frac{1}{3}$, $\frac{1}{3}$, $\frac{23}{33}$
$\frac{1}{3}$, $\frac{1}{3}$, $\frac{23}{33}$
$\frac{1}{3}$, $\frac{1}{3}$, $\frac{23}{3}$
Burenent and the degree of
$\frac{1}{3}$, $\frac{1}{3}$, $\frac{1}{3}$, $\frac{1}{3}$
$\frac{1}{3}$, $\frac{1}{3}$, $\frac{1}{3}$,</td> <td>Development Total Developming Total $Countries$ 3 1 3 1 1 1 1 1 1 1 23 1 23 1 23 1 45 1 45 1 45 1 45 1 17 2005 17 21 17 1 44 1 17 21 17 21 17 22 11 1 45 1 10 1 10 1 10 <t< td=""><td>Comment Total Developing Total Developing Total $Commes$ 36 1 3 1 4 1 4</td><td>development Total Developming Total Developming Total 13 36 15 36 16 40 have an expected frequency of less uency less than one so χ^2 is not uency less than one so χ^2 is not 16 40 16 40 14 45 17 23 17 23 17 23 17 23 17 23 0.05 asurement and the degree of 16 17 16 17 19 17 19 17 19 100 14 44</td><td>development Total Developming Total $Countries$ 36 15 36 10 1 10 10</td></t<></td> | the degree of development of the
$\frac{1ere(tyning)}{\frac{1}{15} \frac{1}{36}}$ and $\frac{1}{15} \frac{1}{36}$ and $\frac{1}{15} \frac{1}{36}$ between expected frequency of less
$\frac{1}{15} \frac{1}{36} \frac{1}{36}$ have an expected frequency of less
uency less than one so χ^2 is not
uency less than one so χ^2 is not
$\frac{1}{16} \frac{1}{3} \frac{1}{3}$ by
$\frac{1}{12} \frac{1}{23} \frac{1}{3}$ by
$\frac{1}{12} \frac{1}{23} \frac{1}{3}$ by
$\frac{1}{12} \frac{1}{23} \frac{1}{3}$ by
$\frac{1}{12} \frac{1}{12} \frac{1}{3}$ by
$\frac{1}{12} \frac{1}{12} \frac{1}{12}$ by
$\frac{1}{14} \frac{1}{14} \frac{1}{14}$ by
compare the frequency of
the used to compare the frequency of
$\frac{1}{16} \frac{1}{16} \frac{1}{12}$ by
$\frac{1}{16} \frac{1}{16} \frac{1}{12}$ by
$\frac{1}{12} \frac{1}{12} \frac{1}{12} \frac{1}{12}$ by
$\frac{1}{12} \frac{1}{12} \frac{1}{12} \frac{1}{12}$ by
$\frac{1}{12} \frac{1}{12} \frac{1}{1$ | the degree of development of the
<u>tevelopment</u> of the
<u>tevelopment</u> and
<u>tevelopment</u> Total
<u>Development</u> Total
<u>Countries</u> 36
15 3615 3615 361 3 $3have an expected frequency of lessuency less than one so \chi^2 is nothave an expected frequency of lessuency less than one so \chi^2 is not1$ 3 0 1 3 1 3 1 2 3 1 1 2 3 1 1 2 3 1 1 3 3 1 3 3 1 3 3 1 3 3 1 3 3 1 3 3 1 3 3 1 3 3 1 3 3 1 3 3 1 3 3 1 3 3 1 3 3 1 3 3 3 1 3 3 1 3 3 1 3 3 3 1 3 3 1 3 3 3 1 3 3 3 1 3 3 3 1 3 3 3 1 3 3 1 3 3 3 1 3 3 3 1 3 3 3 1 3 3 3 3 3 1 3 3 3 3 3 3 3 3 3 3 | the degree of development of the
$\frac{\frac{\frac{1}{2} \frac{1}{2} \frac{1}{$ | the degree of development of the
<u>tevelopment</u> of the
<u>tevelopment</u> and
<u>tevelopment</u> Total
<u>Development</u> Total
<u>Countries</u> 36
15 3615 3615 361 3 $3have an expected frequency of lessuency less than one so \chi^2 is nothave an expected frequency of lessuency less than one so \chi^2 is not1$ 3 0 1 3 1 3 1 2 3 1 1 2 3 1 1 2 3 1 1 3 3 1 3 3 1 3 3 1 3 3 1 3 3 1 3 3 1 3 3 1 3 3 1 3 3 1 3 3 1 3 3 1 3 3 1 3 3 1 3 3 3 1 3 3 1 3 3 1 3 3 3 1 3 3 1 3 3 3 1 3 3 3 1 3 3 3 1 3 3 3 1 3 3 1 3 3 3 1 3 3 3 1 3 3 3 1 3 3 3 3 3 1 3 3 3 3 3 3 3 3 3 3
 | the degree of development of the
$\frac{\frac{1}{2} \frac{1}{2} \frac{1}{2}$ | the degree of development of the the degree of development and the degree of development and a country less than one so χ^2 is not have an expected frequency of less under the spondent's home country less than one so χ^2 is not the used of the degree of the degree of the degree of the degree of the base of the degree of the used to compare the frequency of the the degree of the the the degree of the the degree of the the the the degree of the the the the degree of the the the degree of the | the degree of development of the the degree of development and the degree of development and a country less than one so χ^2 is not have an expected frequency of less under the spondent's home country less than one so χ^2 is not the used of the degree of the degree of the degree of the degree of the base of the degree of the used to compare the frequency of the the degree of the the the degree of the the degree of the the the the degree of the the the the degree of the the the degree of the | the degree of development of the the degree of development $Total$ $\frac{tevelopment}{Countries}$ $Total \frac{1}{10} \frac{3}{3} \frac{3}{60} \frac{1}{10} thave an expected frequency of less uncorrect less than one so \chi^2 is not have an expected frequency of less than one so \chi^2 is not \frac{1}{10} \frac{1}{10} \frac{3}{10} \frac{1}{10} 1$ | A the degree of development of the the degree of the none so χ^2 is not have an expected frequency of less than one so χ^2 is not have an expected frequency of less than one so
χ^2 is not the degree of the degree of the degree of the degree of the the degree of the degree of the the degree of the the degree of the the the degree of the the the degree of the the degree of the the degree of the the degree of the the the degree of th | the degree of development of the the degree of development and the degree of development and a country less than one so χ^2 is not have an expected frequency of less under the spondent's home country less than one so χ^2 is not the used of the degree of the degree of the degree of the degree of the base of the degree of the used to compare the frequency of the the degree of the the the degree of the the degree of the the the the degree of the the the the degree of the the the degree of the | the degree of development of the
$\frac{\frac{\frac{1}{2} \frac{1}{2} \frac{1}{$ | the degree of development of the
<u>tevelopment</u> of the
<u>tevelopment</u> and
<u>tevelopment</u> Total
<u>Development</u> Total
<u>Countries</u> 36
15 3615 3615 361 3 $3have an expected frequency of lessuency less than one so \chi^2 is nothave an expected frequency of lessuency less than one so \chi^2 is not1$ 3 0 1 3 1 3 1 2 3 1 1 2 3 1 1 2 3 1 1 3 3 1 3 3 1 3 3 1 3 3 1 3 3 1 3 3 1 3 3 1 3 3 1 3 3 1 3 3 1 3 3 1 3 3 1 3 3 1 3 3 3 1 3 3 1 3 3 1 3 3 3 1 3 3 1 3 3 3 1 3 3 3 1 3 3 3 1 3 3 3 1 3 3 1 3 3 3 1 3 3 3 1 3 3 3 1 3 3 3 3 3 1 3 3 3 3 3 3 3 3 3 3 | the degree of development of the
$\frac{\frac{1}{2} \frac{1}{2} \frac{1}{2}$ | the degree of development of the
$\frac{\frac{\frac{1}{\frac{1}{\frac{1}{\frac{1}{\frac{1}{\frac{1}{\frac{1}{$
 | the degree of development of the
$\frac{\text{trethinment}}{\frac{\text{Development}}{1}}$ $\frac{\text{Total}}{\frac{\text{Development}}{2}}$ $\frac{1}{56}$ $\frac{1}{5}$ $\frac{3}{56}$ $\frac{1}{5}$ $\frac{1}{5}$ $\frac{3}{56}$ $\frac{1}{5}$ $\frac{1}{5}$ $\frac{1}{5}$ $\frac{3}{56}$ $\frac{1}{5}$ | the degree of development of the
$\frac{ferethymen}{\frac{ferethymen}{2}}$ Total
$\frac{ferethymen}{2}$ Total
$\frac{ferethymen}{2}$ Total
$\frac{ferethymen}{2}$ Total
$\frac{15}{3}$, $\frac{3}{6}$, $\frac{1}{3}$
have an expected frequency of less
uency less than one so χ^2 is not
$\frac{1}{16}$, $\frac{3}{4}$, $\frac{1}{3}$
$\frac{1}{2}$, $\frac{2}{3}$, $\frac{1}{3}$
field assets and agricultural
espondent's home country
$\frac{ferethymen}{2}$ Total
$\frac{1}{2}$, $\frac{2}{3}$, $\frac{1}{3}$, $\frac{2}{3}$, $\frac{1}{3}$
for uped as 'other views'.
0.05
asurement and the degree of
$\frac{oldevelopment}{2}$ Total
$\frac{oldevelopment}{2}$ Total
$\frac{oldevelopment}{2}$ Total
$\frac{1}{3}$, $\frac{1}{4}$, $\frac{4}{4}$, $\frac{1}{3}$
contries
$\frac{1}{3}$, $\frac{1}{4}$, $\frac{1}{4}$, $\frac{1}{4}$, $\frac{1}{4}$
control of contrare the frequency of
$\frac{1}{3}$, $\frac{1}{4}$, $\frac{1}$ | the degree of development of the
$\frac{ferethymen}{\frac{ferethymen}{2}}$ Total
$\frac{ferethymen}{2}$ Total
$\frac{ferethymen}{2}$ Total
$\frac{ferethymen}{2}$ Total
$\frac{15}{3}$, $\frac{3}{6}$, $\frac{1}{3}$
have an expected frequency of less
uency less than one so χ^2 is not
$\frac{1}{16}$, $\frac{3}{4}$, $\frac{1}{3}$
$\frac{1}{2}$, $\frac{2}{3}$, $\frac{1}{3}$
field assets and agricultural
espondent's home country
$\frac{ferethymen}{2}$ Total
$\frac{1}{2}$, $\frac{2}{3}$, $\frac{1}{3}$, $\frac{2}{3}$, $\frac{1}{3}$
for uped as 'other views'.
0.05
asurement and the degree of
$\frac{oldevelopment}{2}$ Total
$\frac{oldevelopment}{2}$ Total
$\frac{oldevelopment}{2}$ Total
$\frac{1}{3}$, $\frac{1}{4}$, $\frac{4}{4}$, $\frac{1}{3}$
contries
$\frac{1}{3}$, $\frac{1}{4}$, $\frac{1}{4}$, $\frac{1}{4}$, $\frac{1}{4}$
control of contrare the frequency of
$\frac{1}{3}$, $\frac{1}{4}$, $\frac{1}$ | the degree of development of the
$\frac{1ere(tyning)}{\frac{1}{15} \frac{1}{36}}$ and $\frac{1}{15} \frac{1}{36}$ and $\frac{1}{15} \frac{1}{36}$ between expected frequency of less
$\frac{1}{15} \frac{1}{36} \frac{1}{36}$ have an expected frequency of less
uency less than one so χ^2 is not
uency less than one so χ^2 is not
$\frac{1}{16} \frac{1}{3} \frac{1}{3}$ by
$\frac{1}{12} \frac{1}{23} \frac{1}{3}$ by
$\frac{1}{12} \frac{1}{23} \frac{1}{3}$ by
$\frac{1}{12} \frac{1}{23} \frac{1}{3}$ by
$\frac{1}{12} \frac{1}{12} \frac{1}{3}$ by
$\frac{1}{12} \frac{1}{12} \frac{1}{12}$ by
$\frac{1}{14} \frac{1}{14} \frac{1}{14}$ by
compare the frequency of
the used to compare the frequency of
$\frac{1}{16} \frac{1}{16} \frac{1}{12}$ by
$\frac{1}{16} \frac{1}{16} \frac{1}{12}$ by
$\frac{1}{12} \frac{1}{12} \frac{1}{12} \frac{1}{12}$ by
$\frac{1}{12} \frac{1}{12} \frac{1}{12} \frac{1}{12}$ by
$\frac{1}{12} \frac{1}{12} \frac{1}{1$ | the degree of development of the
$\frac{freeforment}{\frac{freeforment}{15}}$ $Total \frac{freeforment}{15} Total \\ \frac{freeforment}{15} Total \\ \frac{15}{15} \frac{36}{36} \frac{1}{36} $ | the degree of development of the
$\frac{ferelopment}{Development}$ $Total \frac{ferelopment}{Development} Total \frac{ferelopment}{Development} Total \frac{15}{00} \frac{3}{00} than ence so \chi^2 is notthave an expected frequency of lessuency less than one so \chi^2 is not\frac{1}{10} \frac{3}{0} \frac{1}{10} \frac{1}{1$ | the degree of development of the
$\frac{ferelopment}{Development}$ $Total \frac{ferelopment}{Development} Total \frac{ferelopment}{Development} Total \frac{15}{00} \frac{3}{00} than ence so \chi^2 is notthave an expected frequency of lessuency less than one so \chi^2 is not\frac{1}{10} \frac{3}{0} \frac{1}{10} \frac{1}{1$ | the degree of development of the
$\frac{ferelopment}{Development}$ $Total \frac{ferelopment}{Development} Total \frac{ferelopment}{Development} Total \frac{15}{00} \frac{3}{00} than ence so \chi^2 is notthave an expected frequency of lessuency less than one so \chi^2 is not\frac{1}{10} \frac{3}{0} \frac{1}{10} \frac{1}{1$
 | the degree of development of the
$\frac{ferelopment}{Development}$ $Total \frac{ferelopment}{Development} Total \frac{ferelopment}{Development} Total \frac{15}{00} \frac{3}{00} than ence so \chi^2 is notthave an expected frequency of lessuency less than one so \chi^2 is not\frac{1}{10} \frac{3}{0} \frac{1}{10} \frac{1}{1$ | the degree of development of the
$\frac{ferelopment}{Development}$ $Total \frac{ferelopment}{Development} Total \frac{ferelopment}{Development} Total \frac{15}{00} \frac{3}{00} than ence so \chi^2 is notthave an expected frequency of lessuency less than one so \chi^2 is not\frac{1}{10} \frac{3}{0} \frac{1}{10} \frac{1}{1$ | the degree of development of the
$\frac{ferelopment}{Development}$ Total $\frac{ferelopment}{Development}$ Total $\frac{ferelopment}{Development}$ Total $\frac{1}{15}$ $\frac{3}{36}$ $\frac{1}{15}$ $\frac{3}{36}$ thave an expected frequency of less than one so χ^2 is not ucury $\frac{1}{15}$ $\frac{1}{23}$ $\frac{1}{24}$ $\frac{4}{45}$ $\frac{1}{44}$ | the degree of development of the
$\frac{ferelopment}{Development}$ Total $\frac{ferelopment}{Development}$ Total $\frac{ferelopment}{Development}$ Total $\frac{1}{15}$ $\frac{3}{36}$ $\frac{1}{15}$ $\frac{3}{36}$ thave an expected frequency of less than one so χ^2 is not ucury $\frac{1}{15}$ $\frac{1}{23}$ $\frac{1}{24}$ $\frac{4}{45}$ $\frac{1}{44}$ | the degree of development of the
$\frac{\text{development}}{\frac{\text{development}}{15}}$ Total
$\frac{\frac{\text{development}}{2}}{\frac{15}{200}}$ Total
$\frac{15}{200}$ $\frac{36}{20}$ $\frac{1}{30}$ $\frac{36}{20}$ $\frac{1}{30}$ $\frac{1}{30}$ $\frac{3}{20}$ $\frac{1}{30}$ $\frac{1}{30}$ $\frac{3}{20}$ $\frac{1}{30}$ $\frac{1}{$ | the degree of development of the
the degree of development of the
$\frac{\frac{ferelopment}{Countries}}{\frac{ferelopment}{13}}$ $\frac{Total}{36}$
$\frac{13}{36}$ $\frac{36}{36}$
have an expected frequency of less
$\frac{13}{36}$ $\frac{36}{40}$
have an expected frequency of less
$\frac{13}{36}$ $\frac{3}{40}$
$\frac{13}{23}$ $\frac{23}{33}$
$\frac{13}{23}$ $\frac{23}{33}$
$\frac{13}{23}$ $\frac{23}{33}$
$\frac{13}{23}$ $\frac{23}{33}$
$\frac{14}{2}$ $\frac{45}{45}$
$\frac{14}{44}$ $\frac{17}{44}$
contraries $\frac{17}{6}$ $\frac{17}{44}$
$\frac{17}{14}$ $\frac{17}{44}$
$\frac{17}{14}$ $\frac{17}{44}$
 | the degree of development of the
the degree of development of the
$\frac{\frac{ferelopment}{Countries}}$ $Total \frac{15}{Countries} \frac{36}{15} \frac{1}{15} \frac{36}{36} \frac{1}{15} \frac{36}{36} \frac{1}{15} \frac{36}{36} \frac{1}{15} \frac{36}{36} \frac{1}{15} \frac{1}{36} \frac{3}{20} \frac{1}{16} \frac{1}{20} \frac{1}{20$ | the degree of development of the
$\frac{levelopment}{Development}$ Total
$\frac{Development}{Development}$ Total
$\frac{Development}{Development}$ Total
have an expected frequency of less
$\frac{15}{36}$ $\frac{36}{6}$ $\frac{1}{3}$ $\frac{36}{6}$ $\frac{1}{3}$ $\frac{3}{6}$ $\frac{1}{3}$ $\frac{1}{3}$ $\frac{3}{6}$ $\frac{1}{3}$ $\frac{3}{6}$ $\frac{1}{3}$ $\frac{1}{3}$ $\frac{3}{6}$ $\frac{1}{3}$ $\frac{1}{3}$ $\frac{3}{6}$ $\frac{1}{3}$ $\frac{1}{3}$ $\frac{3}{6}$ $\frac{1}{3}$ $\frac{1}{3}$ $\frac{1}{3}$ $\frac{3}{6}$ $\frac{1}{3}$ $\frac{1}$ | the degree of development of the
$\frac{\text{tevelopment}}{\frac{\text{Development}}{\text{Countries}}}$ Total
$\frac{\text{Development}}{\frac{\text{Development}}{\text{Countries}}}$ Total
have an expected frequency of less
$\frac{15}{36}$, $\frac{36}{10}$
have an expected frequency of less
$\frac{15}{36}$, $\frac{36}{10}$
have an expected frequency of less
$\frac{15}{36}$, $\frac{36}{10}$
$\frac{1}{3}$, $\frac{36}{36}$
$\frac{1}{3}$, $\frac{1}{3}$, $\frac{23}{33}$
$\frac{1}{3}$, $\frac{1}{3}$, $\frac{23}{33}$
$\frac{1}{3}$, $\frac{1}{3}$, $\frac{23}{33}$
$\frac{1}{3}$, $\frac{1}{3}$, $\frac{23}{3}$
Burenent and the degree of
$\frac{1}{3}$, $\frac{1}{3}$, $\frac{1}{3}$, $\frac{1}{3}$
$\frac{1}{3}$, $\frac{1}{3}$, | Development Total Developming Total $Countries$ 3 1 3 1 3 1 3 1 3 1 3 1 3 1 3 1 3 1 3 1 3 1 1 1 1 1 1 1 23 1 23 1 23 1 45 1 45 1 45 1 45 1 17 2005 17 21 17 1 44 1 17 21 17 21 17 22 11 1 45 1 10 1 10 1 10 <t< td=""><td>Comment Total Developing Total Developing Total $Commes$ 36 1 3 1 4 1 4</td><td>development Total Developming Total Developming Total 13 36 15 36 16 40 have an expected frequency of less uency less than one so χ^2 is not uency less than one so χ^2 is not 16 40 16 40 14 45 17 23 17 23 17 23 17 23 17 23 0.05 asurement and the degree of 16 17 16 17 19 17 19 17 19 100 14 44</td><td>development Total Developming Total $Countries$ 36 15 36 10 1 10 10</td></t<> | Comment Total Developing Total Developing Total $Commes$ 36 1 3 1 3 1 3 1 3 1 3 1 3 1 3 1 3 1 3 1 3 1 3 1 3 1 3 1 3 1 3 1 3 1 4 1 4 1 4 1 4 1 4 1 4 1 4 1 4 1 4 1 4 1 4 1 4 1 4 1 4 1 4 | development Total Developming Total Developming Total 13 36 15 36 15 36 15 36 15 36 15 36 15 36 15 36 16 40 have an expected frequency of less uency less than one so χ^2 is not uency less than one so χ^2 is not 16 40 16 40 14 45 17 23 17 23 17 23 17 23 17 23 0.05 asurement and the degree of 16 17 16 17 19 17 19 17 19 100 14 44
 | development Total Developming Total $Countries$ 36 15 36 10 1 10 1 10 1 10 1 10 1 10 1 10 1 10 1 10 | |
| f
Developed Developing
Countries Countries
 |
 |

 |
 | respondent's home country
 |
 |
 | Total 30 14 44 | rouped as 'other views'.
0.05
asurement and the degree of
asurement and the degree of
<i>Development</i>
<i>Countries</i>
1 7
1 10
14 44 | 14451445rouped as 'other views'.0.050.050.05asurement and the degree ofasurement and the degree ofasurement and the degree of $commentcommentcommentcomment11$
 | 14 45 14 45 rouped as 'other views'. 0.05 asurement and the degree of asurement and the degree of countries 0.05 1 1 1 14 | have an expected frequency of less
luency less than one so χ^2 is not
gical assets and agricultural
espondent's home country
tevelopment
Countries T 23
14 45
0.05
0.05
0.05
0.05
0.05
0.05
0.05
0. | have an expected frequency of less
uency less than one so χ^2 is not
gical assets and agricultural
espondent's home country
evelopment
T 23
T 23
T 23
T 23
I 4 45
counted as 'other views'.
0.05
asurement and the degree of
$\frac{1}{14}$ $\frac{22}{17}$
asurement and the degree of
$\frac{1}{24}$ $\frac{22}{17}$
$\frac{1}{14}$ $\frac{23}{17}$
$\frac{1}{14}$ $\frac{23}{17}$
$\frac{1}{14}$ $\frac{23}{17}$
$\frac{1}{14}$ $\frac{1}{14}$
 | have an expected frequency of less
puency less than one so χ^2 is not
gical assets and agricultural
espondent's home country
erveloping Total
Countres 23
1 23
1 23
1 22
1 4 45
0.05
asurement and the degree of
countres 17
countres 23 1 4 45 0.05 asurement and the degree of $countres 17countres $ | have an expected frequency of less
uency less than one so χ^2 is not
uency less than one so χ^2 is not
ical assets and agricultural
espondent's home country
<u>revelopment</u>
<u>revelopment</u>
<u>revelopment</u>
0.05
0.05
Bsurement and the degree of
<u>revelopment</u>
<u>revelopment</u>
<u>revelopment</u>
<u>revelopment</u>
<u>revelopment</u>
<u>revelopment</u>
<u>revelopment</u>
<u>revelopment</u>
<u>revelopment</u>
<u>revelopment</u>
<u>revelopment</u>
<u>revelopment</u>
<u>revelopment</u>
<u>revelopment</u>
<u>revelopment</u>
<u>revelopment</u>
<u>revelopment</u>
<u>revelopment</u>
<u>revelopment</u>
<u>revelopment</u>
<u>revelopment</u>
<u>revelopment</u>
<u>revelopment</u>
<u>revelopment</u>
<u>revelopment</u>
<u>revelopment</u>
<u>revelopment</u>
<u>revelopment</u>
<u>revelopment</u>
<u>revelopment</u>
<u>revelopment</u>
<u>revelopment</u>
<u>revelopment</u>
<u>revelopment</u>
<u>revelopment</u>
<u>revelopment</u>
<u>revelopment</u>
<u>revelopment</u>
<u>revelopment</u>
<u>revelopment</u>
<u>revelopment</u>
<u>revelopment</u>
<u>revelopment</u>
<u>revelopment</u>
<u>revelopment</u>
<u>revelopment</u>
<u>revelopment</u>
<u>revelopment</u>
<u>revelopment</u>
<u>revelopment</u>
<u>revelopment</u>
<u>revelopment</u>
<u>revelopment</u>
<u>revelopment</u>
<u>revelopment</u>
<u>revelopment</u>
<u>revelopment</u>
<u>revelopment</u>
<u>revelopment</u>
<u>revelopment</u>
<u>revelopment</u>
<u>revelopment</u>
<u>revelopment</u>
<u>revelopment</u>
<u>revelopment</u>
<u>revelopment</u>
<u>revelopment</u>
<u>revelopment</u>
<u>revelopment</u>
<u>revelopment</u>
<u>revelopment</u>
<u>revelopment</u>
<u>revelopment</u>
<u>revelopment</u>
<u>revelopment</u>
<u>revelopment</u>
<u>revelopment</u>
<u>revelopment</u>
<u>revelopment</u>
<u>revelopment</u>
<u>revelopment</u>
<u>revelopment</u>
<u>revelopment</u>
<u>revelopment</u>
<u>revelopment</u>
<u>revelopment</u>
 | $\begin{array}{c c c c c c c c c c c c c c c c c c c $ | have an expected frequency of less
have an expected frequency of less
have an expected frequency of less
hereion so χ^2 is not
tereion and agricultural
espondent's home country
tereion and agricultural
contries T 23
T | $\frac{1}{16} \frac{3}{16}$ have an expected frequency of less
uency less than one so χ^2 is not
uency less than one so χ^2 is not
giral assets and agricultural
espondent's home country
evelopment
countres
14 45
12 23
14 45
10 22
14 45
10 20
10 20
11 10
11 | $\begin{array}{c ccccccccccccccccccccccccccccccccccc$ | 15 36 1 3 1 3 1 6 40 16 40 18 lie 40 have an expected frequency of less uency less than one so χ^2 is not gical assets and agricultural espondent's home country eveloping Total Developing Total 0.05 0.05 Burrement and the degree of 0.05 17 0.05 17 0.05 17 0.05 17 0.05 17 0.05 17 0.05 17 0.05 17 0.05 17 0.06 17 1 17 1 17 1 17 1 17 1 17 1 17 1 17 1 17 1 17 1 17 1 17

 | the degree of development of the
$\frac{tereforment}{Development}$ Total $\frac{tereform R}{Countres}$ Total $\frac{Development}{Countres}$ Total $\frac{1}{0}$ $\frac{3}{1}$ $\frac{3}{3}$ $\frac{1}{3}$ $\frac{3}{3}$ $\frac{1}{3}$ $\frac{1}{3}$ $\frac{3}{3}$ $\frac{1}{3}$ $\frac{1}{3}$ $\frac{1}{3}$ $\frac{1}{3}$ $\frac{3}{3}$ $\frac{1}{3}$ | the degree of development of the
<u>development</u> for the
<u>development</u> for the
<u>development</u> for the
<u>development</u> for the
<u>loc 40</u>
<u>loc 40
<u>loc 40</u>
<u>loc 40</u>
<u>loc 40
<u>loc 40
<u>loc 40</u>
<u>loc 40
<u>loc 40
<u>loc</u></u></u></u></u></u></u></u></u></u></u></u></u></u></u></u></u></u></u></u></u></u></u></u></u></u></u></u></u></u></u></u></u></u></u></u></u></u></u></u></u></u></u></u></u></u></u></u></u> | the degree of development of the
the degree of development of the
the degree of development of the
the degree of the transmission of transmission o | the degree of development of the
<u>development</u> for the
<u>development</u> for the
<u>development</u> for the
<u>development</u> for the
<u>loc 40</u>
<u>loc 40
<u>loc 40</u>
<u>loc 40</u>
<u>loc 40
<u>loc 40
<u>loc 40</u>
<u>loc 40
<u>loc 40
<u>loc</u></u></u></u></u></u></u></u></u></u></u></u></u></u></u></u></u></u></u></u></u></u></u></u></u></u></u></u></u></u></u></u></u></u></u></u></u></u></u></u></u></u></u></u></u></u></u></u></u> | the degree of development of the
the degree of development of the
the degree of development of the
the degree of the transmission of transmission of transmission of the transmission of transm | the degree of development of the degree of development of the degree of development of the degree of development $\frac{development}{Development}$ $Total \frac{Development}{10} \frac{1}{10} 1$ | the degree of development of the degree of development of the degree of development of the degree of development $\frac{development}{Development}$ $Total \frac{Development}{10} \frac{1}{10} 1$ | the degree of development of the
$\frac{\text{development}}{\frac{\text{development}}{15}}$ $\frac{\text{development}}{36}$ $\frac{\text{development}}{36}$ $\frac{\text{development}}{36}$ $\frac{1}{3}$ $\frac{1}$ | A the degree of development of the the degree of development of the the degree of development of the the degree of development $\frac{terelopment}{13}$ $\frac{terelopment}{13}$ $\frac{1}{36}$ $\frac{1}{36}$ $\frac{1}{36}$ $\frac{1}{36}$ that one so χ^2 is not have an expected frequency of less under y less than one so χ^2 is not uncry
 | the degree of development of the degree of development of the degree of development of the degree of development $\frac{development}{Development}$ $Total \frac{Development}{10} \frac{1}{10} 1$ | the degree of development of the
the degree of development of the
the degree of development of the
the degree of the transmission of transmission o | the degree of development of the
<u>development</u> for the
<u>development</u> for the
<u>development</u> for the
<u>development</u> for the
<u>loc 40</u>
<u>loc 40
<u>loc 40</u>
<u>loc 40</u>
<u>loc 40
<u>loc 40
<u>loc 40</u>
<u>loc 40
<u>loc 40
<u>loc</u></u></u></u></u></u></u></u></u></u></u></u></u></u></u></u></u></u></u></u></u></u></u></u></u></u></u></u></u></u></u></u></u></u></u></u></u></u></u></u></u></u></u></u></u></u></u></u></u> | the degree of development of the
<u>tevelopment</u> for the
tevelopment for tevelopment for te | the degree of development of the
$\frac{\frac{4evelopment}{Development}}{\frac{4evelopment}{Development}}$ Total
$\frac{\frac{4evelopment}{Development}}{\frac{1}{16}}$ Total
$\frac{1}{16}$ $\frac{3}{16}$ $\frac{3}{40}$
thave an expected frequency of less
uency less than one so χ^2 is not
uency less than one so χ^2 is not
$\frac{1}{16}$ $\frac{3}{16}$ $\frac{1}{16}$ $\frac{3}{16}$ $\frac{1}{16}$ \frac | the degree of development of the
$\frac{\frac{\frac{4}{4} + \frac{1}{4} + \frac{1}{4} + \frac{1}{4}}{\frac{1}{2} + \frac{1}{2} + \frac{1}{2$ | the degree of development of the
$\frac{\frac{fereforment}{Development}}{\frac{\frac{fereform}{Commise}}{2}}$ Taal
$\frac{\frac{fereform}{Commise}}{\frac{15}{3}}$ Taal
$\frac{1}{3}$ $\frac{3}{3}$ $\frac{3}{36}$ $\frac{1}{3}$ $\frac{1}{3}$ $\frac{1}{3}$ $\frac{3}{3}$ $\frac{1}{3}$ | the degree of development of the
$\frac{\frac{fereforment}{Development}}{\frac{\frac{fereform}{Commise}}{2}}$ Taal
$\frac{\frac{fereform}{Commise}}{\frac{15}{3}}$ Taal
$\frac{1}{3}$ $\frac{3}{3}$ $\frac{3}{36}$ $\frac{1}{3}$ $\frac{1}{3}$ $\frac{1}{3}$ $\frac{3}{3}$ $\frac{1}{3}$ | the degree of development of the
$\frac{tereforment}{Development}$ Total $\frac{tereform R}{Countres}$ Total $\frac{Development}{Countres}$ Total $\frac{1}{0}$ $\frac{3}{1}$ $\frac{3}{3}$ $\frac{1}{3}$ $\frac{3}{3}$ $\frac{1}{3}$ $\frac{1}{3}$ $\frac{3}{3}$ $\frac{1}{3}$ $\frac{1}{3}$ $\frac{1}{3}$ $\frac{1}{3}$ $\frac{3}{3}$ $\frac{1}{3}$ | the degree of development of the
$\frac{tereforment}{Countries}$ Total
$\frac{tereforms}{Countries}$ Total
$\frac{1}{1}$ $\frac{1}{3}$ $\frac{3}{3}$ $\frac{1}{3}$ | the degree of development of the
$\frac{\frac{\frac{\frac{1}{2} + \frac{1}{2} + 1$ | the degree of development of the
$\frac{\frac{\frac{\frac{1}{2} + \frac{1}{2} + 1$ | the degree of development of the
$\frac{\frac{\frac{\frac{1}{2} + \frac{1}{2} + 1$ | the degree of development of the
$\frac{\frac{\frac{\frac{1}{2} + \frac{1}{2} + 1$ | the degree of development of the
$\frac{\frac{\frac{\frac{1}{2} + \frac{1}{2} + 1$
 | the degree of development of the
$\frac{\text{tereforment}}{\frac{\text{Development}}{2}}$ $\frac{\text{Total}}{\frac{\text{Development}}{2}}$ $\frac{1}{3}$ \frac | the degree of development of the
$\frac{\text{tereforment}}{\frac{\text{Development}}{2}}$ $\frac{\text{Total}}{\frac{\text{Development}}{2}}$ $\frac{1}{3}$ \frac | the degree of development of the
$\frac{\text{trethoment}}{\frac{\text{Development}}{2}}$ $\frac{\text{Total}}{\frac{\text{Development}}{2}}$ $\frac{1}{3}$ $$ | the degree of development of the
$\frac{\text{development}}{\frac{\text{development}}{15}}$ $Total \frac{\text{development}}{15} Total \\ \frac{1}{5} \frac{36}{36} \frac{1}{5} \frac{1}{5} \frac{3}{5} \frac{1}{5} 1$ | the degree of development of the
the degree of development of the
<u>fereionment</u> Total
<u>Development</u> Total
<u>Countes</u> than one so χ^2 is not
have an expected frequency of less
have an expected frequency of less
have an expected frequency of less
uency less than one so χ^2 is not
the an expected frequency of less
uency less than one so χ^2 is not
<u>countes</u> 1 3 3 4 4 4 4 4 4 4 4 4 4 4 4 4 4 4 4 4 | the degree of development of the degree of development of the
$\frac{\text{development}}{\text{Development}} Total \\ \frac{\text{Development}}{\text{Development}} Total \\ \frac{1}{5} \frac{3}{56} \\ \frac{1}{5} \frac{1}{5} \\ \frac{1}$ | the degree of development of the the degree of development of the the degree of development of the the degree of development $\frac{pertingment}{Development}$ $Total \frac{1}{5} \frac{3}{56} \frac{1}{6} \frac{1}{6} \frac{3}{6} \frac{1}{6} \frac{1}{6} \frac{3}{6} \frac{1}{6} \frac{1}{6} \frac{3}{6} \frac{1}{6} \frac{3}{6} \frac{1}{6} \frac{3}{6} \frac{1}{6} \frac{3}{6} \frac{1}{6} \frac{3}{6} \frac{1}{6} \frac{1}{6} \frac{3}{6} \frac{1}{6} \frac$ | development Total Development Total Development Total 1 3 1 3 1 3 1 3 1 3 1 3 1 3 1 3 1 3 1 3 1 3 1 3 1 40 1 40 1 40 1 40 1 40 1 45 1 45 1 45 1 4 0.05 0.05 1 4 1 10 1 10 1 10
 | development Total $\frac{evelopment}{Countes}$ Total $\frac{15}{Countes}$ $\frac{3}{36}$ 15 $\frac{3}{36}$ 16 $\frac{1}{3}$ 16 $\frac{1}{3}$ 16 $\frac{1}{3}$ 16 $\frac{1}{3}$ 16 $\frac{1}{3}$ 14 $\frac{23}{3}$ 14 $\frac{23}{3}$ 14 $\frac{23}{3}$ 14 $\frac{23}{3}$ 14 $\frac{23}{3}$ 14 $\frac{23}{3}$ 16 17 23 17 23 17 23 17 23 17 205 17 25 17 205 17 25 17 25 17 26 17 205 17 25 17 25 17 26 17 14 44 </td <td>development Total $\frac{levelopment}{Countries}$ Total $\frac{Development}{15}$ 36 1 3 1 40 Ital and agricultural espondent's home country estronoment 1 45 1 45 1 45 0.05 0.05 0.05 0.05 1 1 1 1 1 2 1<!--</td--><td>tereforment Total <math>Dereforming Total 15 36 15 36 15 36 16 40 have an expected frequency of less field assets and agricultural espondent's home country evelopment $Countries$ 14 23 14 23 0.05 asurement and the degree of 14 14 14 14 </math></td></td> | development Total $\frac{levelopment}{Countries}$ Total $\frac{Development}{15}$ 36 1 3 1 3 1 3 1 3 1 3 1 3 1 3 1 3 1 3 1 3 1 3 1 40 Ital and agricultural espondent's home country estronoment 1 45 1 45 1 45 0.05 0.05 0.05 0.05 1 1 1 1 1 2 1 2 1 2 1 2 1 2 1 2 1 2 1 2 1 2 1 2 1 2 1 </td <td>tereforment Total <math>Dereforming Total 15 36 15 36 15 36 16 40 have an expected frequency of less field assets and agricultural espondent's home country evelopment $Countries$ 14 23 14 23 0.05 asurement and the degree of 14 14 14 14 </math></td> | tereforment Total $Dereforming Total 15 36 15 36 15 36 16 40 have an expected frequency of less field assets and agricultural espondent's home country evelopment Countries 14 23 14 23 0.05 asurement and the degree of 14 14 14 14 $
 | |
| Total 30 14 44
 | Total 30 14 44
 | Total 30 14 44

 | Total 30 14 44
 | Total 30 14 44
 | Total 30 14 14 14
 |
 | | rouped as 'other views'.
0.05
asurement and the degree of
<i>of development</i>
<i>Countries</i> | 14 45
rouped as 'other views'.
0.05
asurement and the degree of
asurement
<i>Development</i>
<i>Countries</i>
 | 14 45
rouped as 'other views'.
0.05
asurement and the degree of
<i>of development</i>
<i>Development</i>
<i>Countries</i> | have an expected frequency of less
luency less than one so χ^2 is not
gical assets and agricultural
respondent's home country
respondent's home country
respondent respondent respondent
respondent respondent respondent
respondent respondent resp | have an expected frequency of less
uency less than one so χ^2 is not
ical assets and agricultural
espondent's home country
tevelopment
Developing
T 23
T 23
T 23
14 45
0.05
0.05
0.05
asurement and the degree of
total
Development
T Countries
T Countries
T T 23
T T 2
 | have an expected frequency of less
puency less than one so χ^2 is not
ical assets and agricultural
espondent's home country
terelopment
Developing Total
Countries Total
14 45
14 45
16 45
16 46
16 46
16 46
16 46
16 46
16 46
16 16 16 16 16 16 16 16 | have an expected frequency of less
juency less than one so χ^2 is not
jical assets and agricultural
espondent's home country
terelopment
Developing
Countries
14
23
14
23
14
23
14
23
14
23
14
23
14
23
14
23
14
23
14
23
14
23
14
23
14
23
14
23
14
23
14
23
14
23
14
23
14
23
14
23
14
23
14
23
14
23
14
23
14
23
14
23
14
23
14
23
14
23
14
23
14
23
14
23
14
23
14
23
14
23
14
23
14
23
14
23
14
23
14
23
14
23
14
23
14
23
14
23
14
23
14
23
14
23
14
23
14
23
14
23
14
23
14
23
14
23
14
23
14
23
14
23
14
23
14
23
14
23
14
23
14
23
14
23
14
23
14
23
14
23
14
23
23
14
23
23
14
23
23
14
23
23
14
23
23
23
23
23
23
23
23
23
23 | 0 1 16 40 have an expected frequency of less uency less than one so χ^2 is not uency less than one so χ^2 is not tical assets and agricultural expondent's home country evolopment Development 14 45 12 23 14 45 0.05 surrement and the degree of countries Total 0.05 0.05 countries 0.05 Countries T Development Countries
 | have an expected frequency of less
luency less than one so χ^2 is not
uency less than one so χ^2 is not
gical assets and agricultural
respondent's home country
teveloping Total
Countries 14 45
14 45
14 45
0.05
0.05
0.05
0.05
0.05
0.05
0.05
0. | $\frac{1}{16} \frac{3}{40}$ have an expected frequency of less
uency less than one so χ^2 is not
uency less than one so χ^2 is not
ical assets and agricultural
espondent's home country
evelopment
$\frac{14}{7}$ $\frac{23}{23}$
in 23
$\frac{7}{7}$ $\frac{23}{23}$
in 23
$\frac{7}{7}$ $\frac{23}{23}$
in 23
$\frac{7}{7}$ $\frac{23}{23}$
$\frac{14}{6}$ $\frac{45}{65}$
$\frac{14}{6}$ $\frac{22}{6}$
$\frac{14}{6}$ $\frac{22}{6}$
$\frac{14}{6}$ $\frac{22}{6}$
$\frac{14}{6}$ $\frac{22}{6}$
$\frac{14}{6}$ $\frac{22}{6}$
Bsurement and the degree of
$\frac{16}{6}$ $\frac{16}{6}$ $$ | $\begin{array}{ccccc} & & & & & & & & & & & & & & & & &$ | 15 36 1 3 1 1 1 3 1 6 1 1 1 3 1 1 3 1 0 1 1 1 3 1 1 2 1 23 1 1 23 1 1 23 1 1 23 1 1 23 1 1 23 1 1 23 1 1 23 1 1 23 1 1 23 1 1 23 1 1 3 23 1 3 1 0.05 1 45 0.05 1 45 0.05 1 45 0.05 1 45 0.05 1 45 0.05 1 45 0.05

 | the degree of development of the
$\frac{\frac{\frac{\frac{1}{\frac{1}{\frac{1}{\frac{1}{\frac{1}{\frac{1}{1$ | the degree of development of the the degree of development of the the degree of development of the the degree of development and the degree of development and the degree of the degree of the development and the degree of the | the degree of development of the the degree of development of the the degree of development of the the degree of development and the degree of development and the degree of the development of the set of the degree of the development and the degree of the development and the degree of the development of of the deve | the degree of development of the the degree of development of the the degree of development of the the degree of development and the degree of development and the degree of the degree of the development and the degree of the | the degree of development of the the degree of development of the degree of development of the the degree of development $\frac{levelopment}{Countries}$ $Total \\ Countries 36 \frac{15}{60} \frac{3}{40} have an expected frequency of less than one so \chi^2 is not there are expected frequency of less than one so \chi^2 is not there is than one so \chi^2 is not the degree of \frac{1}{14} \frac{2}{45} \frac{1}{23} \frac{2}{14} \frac{2}{45} \frac{1}{14} \frac{2}{45} \frac{1}{14} \frac{2}{45} \frac{1}{14} \frac{2}{45} \frac{1}{14} \frac{1}{45} \frac{1}{23} \frac{1}{23} \frac{1}{24} \frac{1}{46} former and the degree of as 'other views'. Countries Total \frac{1}{Countries} Total = \frac{1}{2} \frac{1}{4} \frac{1}{45} \frac{1}{4$
 | The degree of development of the the degree of development of the the degree of development of the the degree of development $Total$ $Total \\ Countries 36 \\ 15 36 \\ 15 36 \\ 15 36 \\ 16 40 \\ 10 \\ 10 \\ 10 \\ 10 \\ 10 \\ 10 \\ 10 \\$ | The degree of development of the the degree of development of the the degree of development of the the degree of development $Total$ $Total \\ Countries 36 \\ 15 36 \\ 15 36 \\ 15 36 \\ 16 40 \\ 10 \\ 10 \\ 10 \\ 10 \\ 10 \\ 10 \\ 10 \\$ | The degree of development of the the degree of development of the the degree of development of the the degree of development $Total$ $Total \\ Total \\ Counties \\ 15 & 36 \\ 15 & 36 \\ 15 & 36 \\ 10 & 1 \\ $
 | A
the degree of development of the
$\frac{\frac{1}{1} + \frac{1}{2} + \frac{1}{2}}{\frac{1}{2} + \frac{1}{2}}$
$\frac{\frac{1}{1} + \frac{1}{2} + \frac{1}{2} + \frac{1}{2}}{\frac{1}{2} + \frac{1}{2}}$
have an expected frequency of less
have an expected frequency of less
frequency less than one so χ^2 is not
have an expected frequency of less
frequency less than one so χ^2 is not
have an expected frequency of less
frequency less than one so χ^2 is not
have an expected frequency of less
frequency less than one so χ^2 is not
have an expected frequency of less
frequency less than one so χ^2 is not
have an expected frequency of less
frequency less than one so χ^2 is not
have an expected frequency frequency of less
have a frequency frequency frequency frequency of less
frequency less than one so χ^2 is not
have a frequency freque | The degree of development of the the degree of development of the the degree of development of the the degree of development $Total$ $Total \\ Countries 36 \\ 15 36 \\ 15 36 \\ 15 36 \\ 16 40 \\ 10 \\ 10 \\ 10 \\ 10 \\ 10 \\ 10 \\ 10 \\$ | the degree of development of the the degree of development of the the degree of development of the the degree of development and the degree of development and the degree of the development of the set of the degree of the development and the degree of the development of t | the degree of development of the the degree of development of the the degree of development of the the degree of development and the degree of development and the degree of the degree of the development and the degree of the | the degree of development of the the degree of development of the the degree of development of the the degree of development $\frac{revelopment}{Countries}$ $Total \\ \frac{15}{Countries}$ 36 15 36 15 36 15 15 36 15 15 36 15 15 36 15 15 15 36 15 15 15 15 15 15 15 15
 | the degree of development of the the degree of development of the the degree of development of the the degree of development and the development and the degree of development and the degree of the development | the degree of development of the the degree of development of the | the degree of development of the
<u>tevelopment</u> Total <u>tevelopment</u> Total <u>tevelopment</u> Total <u>Development</u> Total <u>Countres</u> 36 15 36 10 15 36 10 15 36 10 15 36 10 15 36 10 15 15 not thave an expected frequency of less than one so χ^2 is not there are expected frequency of less than one so χ^2 is not given assets and agricultural espondent's home country <u>tevelopment</u> Total <u>Countres</u> 1 23 1 23 1 1 23 1 1 23 1 1 23 1 1 23 1 1 23 1 1 23 1 1 23 1 1 23 1 1 2 23 1 1 4 45 1 0.05 1 | the degree of development of the
<u>tevelopment</u> Total <u>tevelopment</u> Total <u>tevelopment</u> Total <u>Development</u> Total <u>Countres</u> 36 15 36 10 15 36 10 15 36 10 15 36 10 15 36 10 15 15 not thave an expected frequency of less than one so χ^2 is not there are expected frequency of less than one so χ^2 is not given assets and agricultural
espondent's home country <u>tevelopment</u> Total <u>Countres</u> 1 23 1 23 1 1 23 1 1 23 1 1 23 1 1 23 1 1 23 1 1 23 1 1 23 1 1 23 1 1 2 23 1 1 4 45 1 0.05 1 | the degree of development of the
$\frac{\frac{\frac{\frac{1}{\frac{1}{\frac{1}{\frac{1}{\frac{1}{\frac{1}{1$ | the degree of development of the
$\frac{\frac{\frac{\frac{1}{\frac{1}{\frac{1}{\frac{1}{\frac{1}{\frac{1}{1$ | the degree of development of the
terelopment
$\frac{terelopment}{Countries}$ Total
$\frac{terelopment}{Countries}$ Total
$\frac{15}{15}$ $\frac{36}{16}$ $\frac{1}{10}$ $\frac{1}{16}$ $\frac{3}{10}$ $\frac{1}{16}$ $\frac{3}{10}$ $\frac{1}{16}$ $\frac{1}{16$ | the degree of development of
the
terelopment
$\frac{terelopment}{Countries}$ Total
$\frac{terelopment}{Countries}$ Total
$\frac{15}{15}$ $\frac{36}{16}$ $\frac{1}{10}$ $\frac{1}{16}$ $\frac{3}{10}$ $\frac{1}{16}$ $\frac{3}{10}$ $\frac{1}{16}$ $\frac{1}{16$ | the degree of development of the
terelopment
$\frac{terelopment}{Countries}$ Total
$\frac{terelopment}{Countries}$ Total
$\frac{15}{15}$ $\frac{36}{16}$ $\frac{1}{10}$ $\frac{1}{16}$ $\frac{3}{10}$ $\frac{1}{16}$ $\frac{3}{10}$ $\frac{1}{16}$ $\frac{1}{16$ | the degree of development of the
terelopment
$\frac{terelopment}{Countries}$ Total
$\frac{terelopment}{Countries}$ Total
$\frac{15}{15}$ $\frac{36}{16}$ $\frac{1}{10}$ $\frac{1}{16}$ $\frac{3}{10}$ $\frac{1}{16}$ $\frac{3}{10}$ $\frac{1}{16}$ $\frac{1}{16$ | the degree of development of the
terelopment
$\frac{terelopment}{Countries}$ Total
$\frac{terelopment}{Countries}$ Total
$\frac{15}{15}$ $\frac{36}{16}$ $\frac{1}{10}$ $\frac{1}{16}$ $\frac{3}{10}$ $\frac{1}{16}$ $\frac{3}{10}$ $\frac{1}{16}$ $\frac{1}{16$ | the degree of development of the
$\frac{\text{terelopment}}{\text{terelopment}}$ Total
$\frac{\text{terelopment}}{\text{Countries}}$ $\frac{Total}{36}$ $\frac{1}{15}$ $\frac{3}{36}$ $\frac{1}{15}$ $\frac{3}{36}$ $\frac{1}{15}$ $\frac{3}{36}$ $\frac{1}{15}$ $\frac{3}{15}$ $\frac{1}{15}$ $\frac{3}{15}$ not
have an expected frequency of less
have an expected frequency of less
$\frac{1}{15}$ $\frac{2}{23}$ $\frac{1}{14}$ $\frac{2}{45}$ $\frac{2}{3}$ $\frac{1}{14}$ $\frac{2}{45}$ $\frac{2}{3}$ $\frac{1}{14}$ $\frac{2}{45}$ $\frac{2}{3}$ $\frac{1}{14}$ $\frac{2}{45}$ $\frac{1}{14}$ $\frac{2}{45}$ $\frac{1}{14}$ $\frac{2}{45}$ $\frac{1}{14}$ $\frac{2}{45}$ $\frac{1}{14}$ $\frac{2}{45}$ $\frac{1}{14}$ $\frac{2}{45}$ $\frac{1}{20}$ | the degree of development of the
$\frac{\text{terelopment}}{\text{terelopment}}$ Total
$\frac{\text{terelopment}}{\text{Countries}}$ $\frac{Total}{36}$ $\frac{1}{15}$ $\frac{3}{36}$ $\frac{1}{15}$ $\frac{3}{36}$ $\frac{1}{15}$ $\frac{3}{36}$ $\frac{1}{15}$ $\frac{3}{15}$ $\frac{1}{15}$ $\frac{3}{15}$ not
have an expected frequency of less
have an expected frequency of less
$\frac{1}{15}$ $\frac{2}{23}$ $\frac{1}{14}$ $\frac{2}{45}$ $\frac{2}{3}$ $\frac{1}{14}$ $\frac{2}{45}$ $\frac{2}{3}$ $\frac{1}{14}$ $\frac{2}{45}$ $\frac{2}{3}$ $\frac{1}{14}$ $\frac{2}{45}$ $\frac{1}{14}$ $\frac{2}{45}$ $\frac{1}{14}$ $\frac{2}{45}$ $\frac{1}{14}$ $\frac{2}{45}$ $\frac{1}{14}$ $\frac{2}{45}$ $\frac{1}{14}$ $\frac{2}{45}$ $\frac{1}{20}$ | the degree of development of the
terelopment
$\frac{\text{development}}{\text{Development}}$ Total
$\frac{\text{Development}}{\text{Development}}$ Total
$\frac{15}{15}$ $\frac{36}{36}$ $\frac{1}{10}$ $\frac{1}{16}$ $\frac{3}{10}$ $\frac{1}{16}$ $\frac{3}{10}$ $\frac{1}{16}$ $\frac{1}{10}$ $\frac{3}{10}$ $\frac{1}{12}$ $\frac{1}{23}$ $\frac{2}{12}$ $\frac{1}{14}$ $\frac{23}{14}$ $\frac{23}{14}$ $\frac{1}{23}$ $\frac{1}{23}$ $\frac{23}{14}$ $\frac{1}{23}$ $\frac{1}{23}$ $\frac{2}{14}$ $\frac{2}{23}$ $\frac{1}{14}$ $\frac{2}{23}$ $\frac{1}{2}$ $\frac{2}{2}$ $\frac{1}{2}$ $\frac{2}{2}$ $\frac{1}{2}$ $\frac{2}{2}$ $\frac{1}{2}$ $\frac{2}{2}$ $\frac{2}{2}$ $\frac{1}{2}$ $\frac{2}{2}$ $\frac{2}{2}$ $\frac{1}{2}$ $\frac{2}{2}$ $\frac{2}{2}$ $\frac{1}{2}$ $\frac{2}{2}$ | the degree of development of the
$\frac{\frac{\frac{1}{\frac{1}{\frac{1}{\frac{1}{\frac{1}{\frac{1}{\frac{1}{$
 | the degree of development of the
$\frac{\frac{\frac{\frac{1}{\frac{1}{\frac{1}{\frac{1}{\frac{1}{\frac{1}{1$ | the degree of development of the
$\frac{\frac{\frac{\frac{1}{\frac{1}{\frac{1}{\frac{1}{\frac{1}{\frac{1}{1$ | the degree of development of the
$\frac{\frac{4velopment}{Development}}{\frac{4velopment}{15}}$ Total
$\frac{\frac{4velopment}{15}}{15}$ $\frac{36}{36}$ $\frac{1}{15}$ $\frac{1}{3}$ $\frac{23}{3}$ $\frac{1}{3}$ $\frac{1}{3}$ $\frac{23}{3}$ $\frac{1}{3}$ $\frac{1}{3}$ $\frac{23}{3}$ $\frac{1}{3}$ $\frac{1}{3}$ $\frac{22}{3}$ $\frac{1}{4}$ $\frac{45}{45}$ $\frac{1}{3}$ $\frac{1}{4}$ $\frac{22}{3}$ $\frac{1}{3}$ $\frac{1}{4}$ $\frac{22}{3}$ $\frac{1}{3}$ $\frac{1}{4}$ $\frac{22}{3}$ $\frac{1}{2}$ $\frac{1}{4}$ $\frac{1}{45}$ $\frac{1}{5}$ $\frac{1}{2}$ $\frac{1}{4}$ $\frac{1}{45}$ $\frac{1}{2}$ | ferelognment Total Developing Total $Developing$ 15 15 36 15 36 15 36 16 40 have an expected frequency of less quency less than one so χ^2 is not uency less than one so χ^2 is not $espondent's home country erotoping 14 23 14 23 14 23 14 23 14 23 14 23 14 23 14 23 14 23 14 23 14 23 14 23 14 20 14 20 14 20 14 20 14 20 20 20 $
 | development Total Developing Total Developing Total 15 36 15 36 15 36 16 40 have an expected frequency of less quency less than one so χ^2 is not uency less than one so χ^2 is not uency less than one so χ^2 is not espondent's home country espondent's home country $eveloping$ 7 23 14 23 14 23 14 23 14 23 14 23 14 23 14 23 14 23 14 23 14 25 14 20 0.05 surrement and the degree of $countries$ $Countries$ $Countries$ | development Total Development Total $Developing$ Total 15 36 15 36 15 36 16 40 have an expected frequency of less have an expected frequency of less have an expected frequency of less uency less than one so χ^2 is not uency less than one so χ^2 is not espondent's home country estronanties 23 14 23 14 23 14 23 14 23 14 23 14 23 14 23 14 23 14 23 0.05 asurement and the degree of Countries $Countries$
 | tereforment Total $Developing Total Developing 15 36 15 36 15 16 1 3 10 1 3 10 1 3 10 1 3 10 1 3 10 1 3 10 1 3 10 1 3 10 10 10 14 45 14 45 10 10 10 10 10 10 14 45 0.05 0.05 0.05 0.05 0.05 0.05 0.05 0.05 $ | |
| 01a 2 1 1 2 2 1 1 2 2 1 1 2 2 2 1 1 2 2 2 2 1 2 1 2
 | 01 2 2 1 1 2 1 2 1 1 1 1 1 1 1 1 1 1 1 1
 | 01 2 2 1/
9 8 17
01 1 10
01 14 44

 | 01 1 2 2 1 1 1 1 1 1 1 1 1 1 1 1 1 1 1 1
 | 01 2 2 1/
9 8 17
9 1 10
01 14 44
 | 11 5 21
1 8 17
1 1 0
1 1 0
1 1 0
1 1 0
1 1 0
 |
 | | rouped as 'other views'.
0.05
asurement and the degree of
<u>of development</u> Total | 14 45
rouped as 'other views'.
0.05
asurement and the degree of
asurement
Development
Development
Total
 | 14 45
rouped as 'other views'.
0.05
asurement and the degree of
<u>of development</u>
Development
Total | have an expected frequency of less
luency less than one so χ^2 is not
giral assets and agricultural
espondent's home country
ereforment
Developing Total
Countries I a 23
1 2 23
1 2 23
1 4 45
0.05
0.05
0.05
0.05
0.05
0.05
0.05
0. | have an expected frequency of less
uency less than one so χ^2 is not
gical assets and agricultural
espondent's home country
erveloping Total
Countres 23
7 23
14
45
0.05
0.05
0.05
0.05
0.05
0.05
0.05
0.05
0.05
0.05
0.05
0.05
0.05
0.05
0.05
0.05
0.05
0.05
0.05
0.05
0.05
0.05
0.05
0.05
0.05
0.05
0.05
0.05
0.05
0.05
0.05
0.05
0.05
0.05
0.05
0.05
0.05
0.05
0.05
0.05
0.05
0.05
0.05
0.05
0.05
0.05
0.05
0.05
0.05
0.05
0.05
0.05
0.05
0.05
0.05
0.05
0.05
0.05
0.05
0.05
0.05
0.05
0.05
0.05
0.05
0.05
0.05
0.05
0.05
0.05
0.05
0.05
0.05
0.05
0.05
0.05
0.05
0.05
0.05
0.05
0.05
0.05
0.05
0.05
0.05
0.05
0.05
0.05
0.05
0.05
0.05
0.05
0.05
0.05
0.05
0.05
0.05
0.05
0.05
0.05
0.05
0.05
0.05
0.05
0.05
0.05
0.05
0.05
0.05
0.05
0.05
0.05
0.05
0.05
0.05
0.05
0.05
0.05
0.05
0.05
0.05
0.05
0.05
0.05
0.05
0.05
0.05
0.05
0.05
0.05
0.05
0.05
0.05
0.05
0.05
0.05
0.05
0.05
0.05
0.05
0.05
0.05
0.05
0.05
0.05
0.05
0.05
0.05
0.05
0.05
0.05
0.05
0.05
0.05
0.05
0.05
0.05
0.05
0.05
0.05
0.05
0.05
0.05
0.05
0.05
0.05
0.05
0.05
0.05
0.05
0.05
0.05
0.05
0.05
0.05
0.05
0.05
0.05
0.05
0.05
0.05
0.05
0.05
0.05
0.05
0.05
0.05
0.05
0.05
0.05
0.05
0.05
0.05
0.05
0.05
0.05
0.05
0.05
0.05
0.05
0.05
0.05
0.05
0.05
0.05
0.05
0.05
0.05
0.05
0.05
0.05
0.05
0.05
0.05
0.05
0.05
0.05
0.05
0.05
0.05
0.05
0.05
0.05
0.05
0.05
0.05
0.05
0.05
0.05
0.05
0.05
0.05
0.05
0.05
0.05
0.05
0.05
0.05
0.05
0.05
0.05
0.05
0.05
0.05
0.05
0.05
0.05
0.05
0.05
0.05
0.05
0.05
0.05
0.05
0.05
0.05
0.05
0.05
0.05
0.05
0.05
0.05
0.05
0.05
0.05
0.05
0.05
0.05
0.05
0.05
0.05
0.05
0.05
0.05
0.05
0.05
0.05
0.05
0.05
0.05
0.05
0.05
0.05
0.05
0.05
0.05
0.05
0.05
0.05
0.05
0.05
0.05
0.05
0.05
0.05
0.05
0.05
0.05
0.05
0.05
0.05
0.05
0.05
0.05
0.05
0.05
0.05
0.05
0.05
0.05
0.05
0.05 | have an expected frequency of less
puency less than one so χ^2 is not
gical assets and agricultural
espondent's home country
eveloping Total
Countries Total
$\frac{7}{23}$
$\frac{7}{23}$
$\frac{7}{23}$
$\frac{7}{23}$
$\frac{7}{23}$
$\frac{2}{23}$
$\frac{14}{4}$
$\frac{22}{33}$
$\frac{14}{4}$
$\frac{22}{33}$
$\frac{14}{4}$
$\frac{22}{33}$
$\frac{14}{4}$
$\frac{22}{33}$
$\frac{14}{4}$
$\frac{22}{33}$
$\frac{14}{4}$
$\frac{22}{33}$
$\frac{14}{4}$
$\frac{22}{33}$
$\frac{14}{4}$
$\frac{22}{33}$
$\frac{14}{4}$
$\frac{22}{33}$
$\frac{14}{4}$
$\frac{22}{33}$
$\frac{14}{4}$
$\frac{22}{33}$
$\frac{14}{4}$
$\frac{22}{33}$
$\frac{14}{4}$
$\frac{22}{33}$
$\frac{14}{4}$
$\frac{22}{3}$
$\frac{14}{4}$
$\frac{22}{3}$
$\frac{23}{3}$
$\frac{1}{4}$
$\frac{22}{4}$
$\frac{22}{4}$
$\frac{22}{4}$
$\frac{22}{4}$
$\frac{22}{4}$
$\frac{22}{4}$
$\frac{22}{4}$
$\frac{22}{4}$
$\frac{22}{4}$
$\frac{22}{4}$
$\frac{22}{4}$
$\frac{22}{4}$
$\frac{22}{4}$
$\frac{22}{4}$
$\frac{22}{4}$
$\frac{22}{4}$
$\frac{22}{4}$
$\frac{22}{4}$
$\frac{22}{4}$
$\frac{22}{4}$
$\frac{22}{4}$
$\frac{22}{4}$
$\frac{22}{4}$
$\frac{22}{4}$
$\frac{22}{4}$
$\frac{22}{4}$
$\frac{22}{4}$
$\frac{22}{4}$
$\frac{22}{4}$
$\frac{22}{4}$
$\frac{22}{4}$
$\frac{22}{4}$
$\frac{22}{4}$
$\frac{22}{4}$
$\frac{22}{4}$
$\frac{22}{4}$
$\frac{22}{4}$
$\frac{22}{4}$
$\frac{22}{4}$
$\frac{22}{4}$
$\frac{22}{4}$
$\frac{22}{4}$
$\frac{22}{4}$
$\frac{22}{4}$
$\frac{22}{4}$
$\frac{22}{4}$
$\frac{22}{4}$
$\frac{22}{4}$
$\frac{22}{4}$
$\frac{22}{4}$
$\frac{22}{4}$
$\frac{22}{4}$
$\frac{22}{4}$
$\frac{22}{4}$
$\frac{22}{4}$
$\frac{22}{4}$
$\frac{22}{4}$
$\frac{22}{4}$
$\frac{22}{4}$
$\frac{22}{4}$
$\frac{22}{4}$
$\frac{22}{4}$
$\frac{22}{4}$
$\frac{22}{4}$
$\frac{22}{4}$
$\frac{22}{4}$
$\frac{22}{4}$
$\frac{22}{4}$
$\frac{22}{4}$
$\frac{22}{4}$
$\frac{22}{4}$
$\frac{22}{4}$
$\frac{22}{4}$
$\frac{22}{4}$
$\frac{22}{4}$
$\frac{22}{4}$
$\frac{22}{4}$
$\frac{22}{4}$
$\frac{22}{4}$
$\frac{22}{4}$
$\frac{22}{4}$
$\frac{22}{4}$
$\frac{22}{4}$
$\frac{22}{4}$
$\frac{22}{4}$
$\frac{22}{4}$
$\frac{22}{4}$
$\frac{22}{4}$
$\frac{22}{4}$
$\frac{22}{4}$
$\frac{22}{4}$
$\frac{22}{4}$
$\frac{22}{4}$
$\frac{22}{4}$
$\frac{22}{4}$
$\frac{22}{4}$
$\frac{22}{4}$
$\frac{22}{4}$
$\frac{22}{4}$
$\frac{22}{4}$
$\frac{22}{4}$
$\frac{22}{4}$
$\frac{22}{4}$
$\frac{22}{4}$
$\frac{22}{4}$
$\frac{22}{4}$
$\frac{22}{4}$
$\frac{22}{4}$
$\frac{22}{4}$
$\frac{22}{4}$
$\frac{22}{4}$
$\frac{22}{4}$
$\frac{22}{4}$
$\frac{22}{4}$
$\frac{22}{4}$
$\frac{22}{4}$
$\frac{22}{4}$
$\frac{22}{4$ | have an expected frequency of less
juency less than one so χ^2 is not
juency less and
agricultural
espondent's home country
<u>evelopment</u>
Total
Countries
T
T
T
Countries
Countries
T
Countries
Countries
Countries
T
Countries
T
Countries
T
Countries
T
Countries
T
Countries
T
Countries
T
Countries
T
Countries
T
Countries
T
Countries
T
Countries
T
Countries
T
Countries
T
Countries
T
Countries
T
Countries
T
Countries
T
Countries
T
Countries
T
Countries
T
Countries
T
Countries
T
Countries
T
Countries
T
Countries
T
Countries
T
Countries
T
Countries
T
Countries
T
Countries
T
Countries
T
Countries
Countries
T
Countries
Countries
Countries
Countries
Countries
Countries
Countries
Countries
Countries
Countries
Countries
Countries
Countries
Countries
Countries
Countries
Countries
Countries
Countries
Countries
Countries
Countries
Countries
Countries
Countries
Countries
Countries
Countries
Countries
Countries
Countries
Countries
Countries
Countries
Countries
Countries
Countries
Countries
Countries
Countries
Countries
Countries
Countries
Countries
Countries
Countries
Countries
Countries
Countries
Countries
Countries
Countries
Countries
Countries
Countries
Countries
Countries
Countries
Countries
Countries
Countries
Countries
Countries
Countries
Countries
Countries
Countries
Countries
Countries
Countries
Countries
Countries
Countries
Countries
Countries
Countries
Countries
Countries
Countries
Countries
Countries
Countries
Countries
Countries
Countries
Countries
Countries
Countries
Countries
Countries
Countries
Countries
Countries
Countries
Countries
Countries
Countries
Countries
Countries
Countries
Countries
Countries
Countries
Countries
Countries
Countries
Countries
Countries
Countries
Countries
Countries
Countries
Countries
Countries
Countries
Countries
Countries
Countries
Countries
Countries
Countries
Countries
Countries
C | 0 1 16 40 Itave an expected frequency of less puency less than one so χ^2 is not gical assets and agricultural espondent's home country <i>Developing</i> T 23 T 23 1 45 14 45 0.05 9.05 asurement and the degree of Development Total | have an expected frequency of less
have an expected frequency of less
uency less than one so χ^2 is not
giral assets and agricultural
espondent's home country
field assets and agricultural
estilopment
Development
T $23T$ $24T$ T T T T T T T T T | $\frac{1}{16} \frac{3}{1}$ have an expected frequency of less
have an expected frequency of less
hency less than one so χ^2 is not
gical assets and agricultural
espondent's home country
teveloping Total
Countries 23
14 45
1005
0.05
0.05
0.05
0.05
0.05
0.05
0.05
0.05
0.05
0.05
0.05
0.05
0.05
 | $\begin{array}{cccccccccccccccccccccccccccccccccccc$ | 15 36 1 3 1 3 1 3 1 3 1 3 1 1 1 3 1 3 1 3 1 1 1 23 1 23 1 23 1 22 14 45 14 45 0.05 14 8surement and the degree of as 'other views'. 0.05 0.05

 | the degree of development of the
<u>levelopment</u> Total <u>Total</u> <u>Development</u> Total <u>Development</u> Total <u>Development</u> Total <u>15 36</u>
<u>levelopment</u> <u>15 36</u>
<u>levelopment</u> <u>16 40</u>
have an expected frequency of less than one so χ^2 is not there y less than one so χ^2 is not there y less than one so χ^2 is not <u>is a set and agricultural espondent's home country</u> <u>rotat <u>Countries</u> <u>1 23</u>
<u>levelopment</u> <u>14 45</u>
<u>levelopment</u> <u>1005</u>
asurement and the degree of <u>ortetopment</u> <u>Development</u></u>
 | the degree of development of the the degree of development of the the degree of development of the the degree of development $\frac{2evelopment}{Countries}$ Total $\frac{2evelopment}{15}$ Total $\frac{15}{15}$ $\frac{3}{36}$ the dot $\frac{15}{15}$ $\frac{1}{3}$ $\frac{3}{36}$ that we an expected frequency of less under the spectral frequency of less than one so χ^2 is not under y less than one so χ^2 is not under the spondent's home country the evelopment $\frac{2evelopment}{14}$ Total $\frac{23}{1}$ $\frac{1}{2}$ $\frac{23}{2}$ $\frac{1}{1}$ $\frac{23}{2}$ $\frac{1}{2}$ $\frac{23}{1}$ $\frac{1}{2}$ $\frac{1}{2}$ $\frac{23}{1}$ | the degree of development of the the degree of development of the the degree of development of the the degree of development $\frac{2evelopment}{Countries}$ $Total \frac{2evelopment}{Countries} Total \frac{1}{16} \frac{3}{36} \frac{1}{3} \frac{1}{3} \frac{1}{3} \frac{1}{3} \frac{3}{36} thave an expected frequency of less under the set than one so \chi^2 is not under y less than one so \chi^2 is not under the set than one so \chi^2 is not the degree of \frac{2evelopment}{Countries} Total \frac{1}{23} \frac{2}{3} \frac{1}{2} \frac{2}{2} \frac{2}{2} \frac{1}{2} \frac{2}{2} \frac{1}{2} \frac{2}{2} \frac{1}{2} \frac{2}{2} \frac{1}{2} \frac{2}{2} \frac{2}{2} \frac{1}{2} \frac{2}{2} \frac{2}$ | the degree of development of the the degree of development of the the degree of development of the the degree of development $\frac{2evelopment}{Countries}$ Total $\frac{2evelopment}{15}$ Total $\frac{15}{15}$ $\frac{3}{36}$ the dot $\frac{15}{15}$ $\frac{1}{3}$ $\frac{3}{36}$ that we an expected frequency of less under the spectral frequency of less than one so χ^2 is not under y less than one so χ^2 is not under the spondent's home country the evelopment $\frac{2evelopment}{14}$ Total $\frac{23}{1}$ $\frac{1}{2}$ $\frac{23}{2}$ $\frac{1}{1}$ $\frac{23}{2}$ $\frac{1}{2}$ $\frac{23}{1}$ $\frac{1}{2}$ $\frac{1}{2}$ $\frac{23}{1}$ | the degree of development of the the degree of development of the the degree of development of the the degree of development $\frac{tevelopment}{Development}$ $Total \frac{Development}{15} \frac{Total}{36} \frac{1.5}{36} \frac{3.6}{36} that an expected frequency of less under the set than one so \chi^2 is not the under the set than one so \chi^2 is not the under the set than one so \chi^2 is not the set than one set than o$ | The degree of development of the degree of development of the degree of development of the development $\frac{\text{development}}{\text{development}}$ $Total \\ \frac{\text{development}}{\text{countries}}$ $Total \\ \frac{1}{16}$ $\frac{3}{36}$ $\frac{1}{3}$ $\frac{3}{36}$ $\frac{1}{3}$ $\frac{1}{3}$ $\frac{3}{36}$ $\frac{1}{3}$ $\frac{1}{3}$ $\frac{3}{36}$ $\frac{1}{16}$ $\frac{1}{3}$ $\frac{3}{3}$ $\frac{1}{3}$ $\frac{1}{3}$ $\frac{3}{2}$ $\frac{1}{3}$ $\frac{1}{3}$ $\frac{3}{2}$ $\frac{1}{3}$ $\frac{1}{3}$ $\frac{23}{3}$ $\frac{23}{3}$ $\frac{23}{3}$ $\frac{1}{3}$ $\frac{23}{3}$ | The degree of development of the degree of development of the degree of development of the development $\frac{\text{development}}{\text{development}}$ $Total \\ \frac{\text{development}}{\text{countries}}$ $Total \\ \frac{1}{16}$ $\frac{3}{36}$ $\frac{1}{3}$ $\frac{3}{36}$ $\frac{1}{3}$ $\frac{1}{3}$ $\frac{3}{36}$ $\frac{1}{3}$ $\frac{1}{3}$ $\frac{3}{36}$ $\frac{1}{16}$ $\frac{1}{3}$ $\frac{3}{3}$ $\frac{1}{3}$ $\frac{1}{3}$ $\frac{3}{2}$ $\frac{1}{3}$ $\frac{1}{3}$ $\frac{3}{2}$ $\frac{1}{3}$ $\frac{1}{3}$ $\frac{23}{3}$ $\frac{23}{3}$ $\frac{23}{3}$ $\frac{1}{3}$ $\frac{23}{3}$ | The degree of development of the the degree of development of the the degree of development of the the degree of development $Total \\ Countries \\ 1 \\ Countries \\ 1 \\ 3 \\ 1 \\ 1 \\ 1 \\ 2 \\ 1 \\ 2 \\ 1 \\ 2 \\ 1 \\ 2 \\ 1 \\ 2 \\ 2$
 | A
the degree of development of the
$\frac{\text{terelopment}}{\text{terelopment}}$ $Total \frac{\text{terelopment}}{\text{Counties}} Total \frac{1}{2 \text{ counties}} \frac{3}{36}have an expected frequency of lesshave an expected frequency of lessfrequency less than one so \chi^2 is not\frac{1}{2} \frac{1}{2} \frac{23}{2}\frac{1}{2} \frac{1}{2} \frac{1}{2} $ | The degree of development of the degree of development of the degree of development of the development $\frac{\text{development}}{\text{development}}$ $Total \\ \frac{\text{development}}{\text{countries}}$ $Total \\ \frac{1}{16}$ $\frac{3}{36}$ $\frac{1}{3}$ $\frac{3}{36}$ $\frac{1}{3}$ $\frac{1}{3}$ $\frac{3}{36}$ $\frac{1}{3}$ $\frac{1}{3}$ $\frac{3}{36}$ $\frac{1}{16}$ $\frac{1}{3}$ $\frac{3}{3}$ $\frac{1}{3}$ $\frac{1}{3}$ $\frac{3}{2}$ $\frac{1}{3}$ $\frac{1}{3}$ $\frac{3}{2}$ $\frac{1}{3}$ $\frac{1}{3}$ $\frac{23}{3}$ $\frac{23}{3}$ $\frac{23}{3}$ $\frac{1}{3}$ $\frac{23}{3}$ | the degree of development of the the degree of development of the the degree of development of the the degree of development $\frac{2evelopment}{Countries}$ $Total \frac{2evelopment}{Countries} Total \frac{1}{16} \frac{3}{36} \frac{1}{3} \frac{1}{3} \frac{1}{3} \frac{1}{3} \frac{3}{36} thave an expected frequency of less under the set than one so \chi^2 is not under y less than one so \chi^2 is not under the set than one so \chi^2 is not the degree of \frac{2evelopment}{Countries} Total \frac{1}{23} \frac{2}{3} \frac{1}{2} \frac{2}{2} \frac{2}{2} \frac{1}{2} \frac{2}{2} \frac{1}{2} \frac{2}{2} \frac{1}{2} \frac{2}{2} \frac{1}{2} \frac{2}{2} \frac{2}{2} \frac{1}{2} \frac{2}{2} \frac{2}$ | the degree of development of the the degree of development of the the degree of development of the the degree of development $\frac{2evelopment}{Countries}$ Total $\frac{2evelopment}{15}$ Total $\frac{15}{15}$ $\frac{3}{36}$ the dot $\frac{15}{15}$ $\frac{1}{3}$ $\frac{3}{36}$ that we an expected frequency of less under the spectral frequency of less than one so χ^2 is not under y less than one so χ^2 is not under the spondent's home country the evelopment $\frac{2evelopment}{14}$ Total $\frac{23}{1}$ $\frac{1}{2}$ $\frac{23}{2}$ $\frac{1}{1}$ $\frac{23}{2}$ $\frac{1}{2}$ $\frac{23}{1}$ $\frac{1}{2}$ $\frac{1}{2}$ $\frac{23}{1}$ | the degree of development of the the degree of development of the the degree of development of the the degree of development $\frac{1}{15}$ $\frac{1}{36}$ $\frac{1}{3}$ $\frac{1}{3}$ $\frac{1}{3}$ $\frac{1}{15}$ $\frac{1}{3}$ $\frac{1}{3}$ $\frac{1}{3}$ $\frac{1}{3}$ $\frac{1}{3}$ $\frac{1}{3}$ $\frac{1}{3}$ $\frac{1}{3}$ $\frac{1}{16}$ $\frac{1}{40}$ thave an expected frequency of less than one so χ^2 is not there y less than one so χ^2 is not there y less than one so χ^2 is not the degree of $\frac{1}{14}$ $\frac{2}{3}$ $\frac{1}{2}$ $\frac{2}{3}$ $\frac{1}{2}$ $\frac{2}{3}$ $\frac{1}{2}$ $\frac{2}{2}$ $\frac{2}{2}$ $\frac{1}{2}$ $\frac{2}{2}$ $\frac{2}{2}$ $\frac{2}{2}$ $\frac{1}{2}$ $\frac{2}{2}$ $$ | the
degree of development of the the degree of development of the the degree of development of the the degree of development $\frac{tevelopment}{Development}$ $Total \frac{tevelopment}{15} \frac{Total}{36} \frac{1.5}{36} \frac{3.6}{36} that an expected frequency of less under the set than one so \chi^2 is not thave an expected frequency of less under the set than one so \chi^2 is not the two sets and agricultural espondent's home country the set than one so \chi^2 is not the set than one set t$ | the degree of development of the
<u>terelopment</u> Total <u>terelopment</u> Total <u>terelopment</u> Total <u>Development</u> Total <u>15 36</u>
<u>terelopment</u> Total <u>16 40</u>
have an expected frequency of less unot ess than one so χ^2 is not thave an expected frequency of less than one so χ^2 is not the country <u>terelopment</u> Total <u>16 45</u>
<u>terelopment</u> Total <u>23</u>
<u>14 45</u>
12 23
<u>14 45</u>
0.05
asurement and the degree of <u>16 40</u>
<u>terelopment</u> Total <u>16 40</u>
<u>terelopment</u> Total <u>17 23</u>
<u>19 45</u>
0.05
<u>terelopment</u> Total | the degree of development of the
<u>tevelopment</u> Total Total
<u>Development</u> Total Total
<u>Development</u> Total
<u>Development</u> Total
<u>Development</u> Total
have an expected frequency of less
uency less than one so χ^2 is not
have an expected frequency of less
uency less than one so χ^2 is not
uency less than one so χ^2 is not
<u>uency less than one so χ^2 is not
<u>uency less than one so χ^2 is not
<u>uency less than one so χ^2 is not
<u>tevelopment</u> Total
<u>Development</u> Total
<u>olderetopment</u> Total
<u>asurement and the degree of
<u>Development</u> Total
<u>Development</u> Total
<u>Development</u>
<u>Development</u>
<u>Development</u>
<u>Development</u>
<u>Development</u>
<u>Development</u>
<u>Development</u>
<u>Development</u>
<u>Development</u>
<u>Development</u>
<u>Development</u>
<u>Development</u>
<u>Development</u>
<u>Development</u>
<u>Development</u>
<u>Development</u>
<u>Development</u>
<u>Development</u>
<u>Development</u>
<u>Development</u>
<u>Development</u>
<u>Development</u>
<u>Development</u>
<u>Development</u>
<u>Development</u>
<u>Development</u>
<u>Development</u>
<u>Development</u>
<u>Development</u>
<u>Development</u>
<u>Development</u>
<u>Development</u>
<u>Development</u>
<u>Development</u>
<u>Development</u>
<u>Development</u>
<u>Development</u>
<u>Development</u>
<u>Development</u>
<u>Development</u>
<u>Development</u>
<u>Development</u>
<u>Development</u>
<u>Development</u>
<u>Development</u>
<u>Development</u>
<u>Development</u>
<u>Development</u>
<u>Development</u>
<u>Development</u>
<u>Development</u>
<u>Development</u>
<u>Development</u>
<u>Development</u>
<u>Development</u>
<u>Development</u>
<u>Development</u>
<u>Development</u>
<u>Development</u>
<u>Development</u>
<u>Development</u>
<u>Development</u>
<u>Development</u>
<u>Development</u>
<u>Development</u>
<u>Dev</u></u></u></u></u> | the degree of development of the
<u>tevelopment</u> Total Total
<u>Development</u> Total Total
<u>Development</u> Total
<u>Development</u> Total
<u>Development</u> Total
have an expected frequency of less
uency less than one so χ^2 is not
have an expected frequency of less
uency less than one so χ^2 is not
uency less than one so χ^2 is not
<u>uency less than one so χ^2 is not
<u>uency less than one so χ^2 is not
<u>uency less than one so χ^2 is not
<u>tevelopment</u> Total
<u>Development</u> Total
<u>olderetopment</u> Total
<u>asurement and the degree of
<u>Development</u> Total
<u>Development</u> Total
<u>Development</u>
<u>Development</u>
<u>Development</u>
<u>Development</u>
<u>Development</u>
<u>Development</u>
<u>Development</u>
<u>Development</u>
<u>Development</u>
<u>Development</u>
<u>Development</u>
<u>Development</u>
<u>Development</u>
<u>Development</u>
<u>Development</u>
<u>Development</u>
<u>Development</u>
<u>Development</u>
<u>Development</u>
<u>Development</u>
<u>Development</u>
<u>Development</u>
<u>Development</u>
<u>Development</u>
<u>Development</u>
<u>Development</u>
<u>Development</u>
<u>Development</u>
<u>Development</u>
<u>Development</u>
<u>Development</u>
<u>Development</u>
<u>Development</u>
<u>Development</u>
<u>Development</u>
<u>Development</u>
<u>Development</u>
<u>Development</u>
<u>Development</u>
<u>Development</u>
<u>Development</u>
<u>Development</u>
<u>Development</u>
<u>Development</u>
<u>Development</u>
<u>Development</u>
<u>Development</u>
<u>Development</u>
<u>Development</u>
<u>Development</u>
<u>Development</u>
<u>Development</u>
<u>Development</u>
<u>Development</u>
<u>Development</u>
<u>Development</u>
<u>Development</u>
<u>Development</u>
<u>Development</u>
<u>Development</u>
<u>Development</u>
<u>Development</u>
<u>Development</u>
<u>Development</u>
<u>Development</u>
<u>Dev</u></u></u></u></u> | the degree of development of the
<u>levelopment</u> Total <u>Total</u> <u>Development</u> Total <u>Development</u> Total <u>Development</u> Total <u>15 36</u>
<u>levelopment</u> <u>15 36</u>
<u>levelopment</u> <u>16 40</u>
have an expected frequency of less than one so χ^2 is not there y less than one so χ^2 is not there y less than one so χ^2 is not <u>is a set and agricultural espondent's home country</u> <u>rotat <u>Countries</u> <u>1 23</u>
<u>levelopment</u> <u>14 45</u>
<u>levelopment</u> <u>105</u>
<u>asurement and the degree of <u>asurement</u> <u>Development</u> <u>Total</u></u></u>
 | the degree of development of the
<u>tevelopment</u> Total <u>tevelopment</u> Total <u>tevelopment</u> Total <u>tevelopment</u> Total <u>15 36</u>
<u>tevelopment</u> <u>15 36</u>
<u>16 40</u>
<u>16 40</u>
<u>16 40</u>
<u>16 40</u>
<u>16 40</u>
<u>16 40</u>
<u>16 40</u>
<u>17 36</u>
<u>17 23</u>
<u>14 45</u>
<u>14 45</u>
<u>14 45</u>
<u>14 45</u>
<u>14 45</u>
<u>14 45</u>
<u>1005</u>
<u>11 23</u>
<u>13 23</u>
<u>14 45</u>
<u>10 52</u>
<u>14 45</u>
<u>10 52</u>
<u>11 23</u>
<u>10 22</u>
<u>11 23</u>
<u>11 23</u>
<u>12 23</u>
<u>13 23</u>
<u>14 45</u>
<u>10 52</u>
<u>14 45</u>
<u>10 52</u>
<u>14 45</u>
<u>10 52</u>
<u>14 45</u>
<u>10 52</u>
<u>14 45</u>
<u>10 52</u>
<u>14 45</u>
<u>10 55</u>
<u>10 55</u>
<u>10 16 455</u>
<u>10 1675</u>
<u>10 1755</u>
<u>10 1755</u>
<u>10 1755</u>
<u>10 1755</u>
<u>10 1755</u>
<u>10 1755</u>
<u>10 17555</u>
<u>10 1755555555555555555555555555555555555</u> | the degree of development of the
<u>tevelopment</u> Total <u>tevelopment</u> Total <u>tevelopment</u> Total <u>tevelopment</u> Total <u>15 36</u>
<u>tevelopment</u> <u>16 40</u>
have an expected frequency of less <u>1 3 36</u>
<u>1 1 3 35</u>
<u>1 1 </u> | the degree of development of the
<u>tevelopment</u> Total <u>tevelopment</u> Total <u>tevelopment</u> Total <u>tevelopment</u> Total <u>15 36</u>
<u>tevelopment</u> <u>16 40</u>
have an expected frequency of less <u>1 3 36</u>
<u>1 1 3 35</u>
<u>1 1 </u> | the degree of development of the
<u>tevelopment</u> Total <u>tevelopment</u> Total <u>tevelopment</u> Total <u>tevelopment</u> Total <u>15 36</u>
<u>tevelopment</u> <u>16 40</u>
have an expected frequency of less <u>1 3 36</u>
<u>1 1 3 35</u>
<u>1 1 </u> | the degree of development of the
<u>tevelopment</u> Total <u>tevelopment</u> Total <u>tevelopment</u> Total <u>tevelopment</u> Total <u>15 36</u>
<u>tevelopment</u> <u>16 40</u>
have an expected frequency of less <u>1 3 36</u>
<u>1 1 3 35</u>
<u>1 1 </u> | the degree of development of the
<u>tevelopment</u> Total <u>tevelopment</u> Total <u>tevelopment</u> Total <u>tevelopment</u> Total <u>15 36</u>
<u>tevelopment</u> <u>16 40</u>
have an expected frequency of less <u>1 3 36</u>
<u>1 1 3 35</u>
<u>1 1 </u> | the degree of development of the
terelopment
$\frac{terelopment}{Total}$ Total
$\frac{terelopment}{Total}$ Total
$\frac{15}{Countries}$ 36
15 3616 $40have an expected frequency of lessuency less than one so \chi^2 is not\frac{1}{16} \frac{1}{20} \frac{3}{2} is notuency less than one so \chi^2 is not\frac{1}{16} \frac{1}{20} \frac{3}{20} \frac{1}{20} \frac{2}{20} \frac{1}{20} \frac{2}{2} \frac{1}{2} \frac{2}{2} \frac{2}{2} \frac{1}{2} \frac{2}{2} \frac{2}{2} \frac{1}{2} \frac{2}{2} \frac{2}{2} \frac{1}{2} \frac{2}{2} \frac{2}$ | the degree of development of the
terelopment
$\frac{terelopment}{Total}$ Total
$\frac{terelopment}{Total}$ Total
$\frac{15}{Countries}$ 36
15 3616 $40have an expected frequency of lessuency less than one so \chi^2 is nothave an expected frequency of lessuency less than one so \chi^2 is not\frac{1}{16} \frac{3}{2} \frac{1}{2} \frac{2}{2} \frac{2}{2} 2$ | the degree of development of the
terelopment
$\frac{terelopment}{Levelopment}$ Total
$\frac{terelopment}{Low lines}$ Total
$\frac{1}{15}$ $\frac{3}{36}$ $\frac{1}{10}$ $\frac{1}{10}$ $\frac{3}{10}$ $\frac{1}{16}$ $\frac{3}{40}$ $\frac{1}{16}$ $\frac{3}{40}$ $\frac{1}{16}$ $\frac{3}{40}$ $\frac{1}{16}$ $\frac{3}{40}$ $\frac{1}{16}$ $\frac{2}{10}$ $\frac{1}{12}$ $\frac{2}{23}$ $\frac{1}{12}$ $\frac{2}{23}$ $\frac{1}{12}$ $\frac{2}{23}$ $\frac{1}{12}$ $\frac{2}{23}$ $\frac{1}{23}$ $\frac{2}{23}$ $\frac{1}{20}$ $\frac{2}{20}$ $\frac{1}{20}$ $\frac{1}{20$
 | the degree of development of the
terelopment
$\frac{\text{terelopment}}{\text{terelopment}}$ Total
$\frac{\text{terelopment}}{\text{Countries}}$ Total
$\frac{15}{15}$ $\frac{36}{16}$ $\frac{1}{3}$ $\frac{1}{3}$ $\frac{1}{3}$ $\frac{1}{3}$ $\frac{1}{5}$ $\frac{1}{5}$ $\frac{3}{5}$ $\frac{1}{16}$ $\frac{1}{6}$ $\frac{1}{40}$ $\frac{1}{16}$ $\frac{1}{40}$ $\frac{1}{2}$ $\frac{1}{2}$ $\frac{1}{2}$ $\frac{2}{2}$ $\frac{1}{2}$ $\frac{1}{2}$ $\frac{2}{2}$ $\frac{1}{2}$ $\frac{1}{2}$ $\frac{2}{2}$ $\frac{1}{2}$ $\frac{1}{2}$ $\frac{2}{2}$ $\frac{2}{2}$ $\frac{2}{2}$ $\frac{1}{2}$ $\frac{2}{2}$ $\frac{2}{2}$ $\frac{2}{2}$ $\frac{1}{2}$ $\frac{2}{2}$ \frac | the degree of development of the
$\frac{\text{development}}{\text{development}}$ Total
$\frac{\text{development}}{\text{Countries}}$ Total
$\frac{15}{36}$ $\frac{3}{60}$ $\frac{1}{9}$ $\frac{1}{9}$ $\frac{1}{9}$ $\frac{1}{16}$ $\frac{3}{40}$ $\frac{1}{16}$ $\frac{1}{9}$ $\frac{1}{2}$ $\frac{1}{2}$ $\frac{1}{2}$ $\frac{1}{2}$ $\frac{1}{2}$ $\frac{2}{2}$ $\frac{1}{2}$ $\frac{1}{2}$ $\frac{2}{2}$ $\frac{1}{2}$ $\frac{1}{2}$ $\frac{2}{2}$ $\frac{1}{2}$ $\frac{1}{2}$ $\frac{2}{2}$ $\frac{1}{2}$ $\frac{1}{2}$ $\frac{1}{2}$ $\frac{1}{2}$ $\frac{1}{2}$ $\frac{2}{2}$ $\frac{1}{2}$ | the degree of development of the
teretonnent
teretonnent
teretonnent
Countries Total
Countries Total
Countries
have an expected frequency of less
have an expected frequency of less
have an expected frequency of less
have an expected frequency of less
uency less than one so χ^2 is not
have an expected frequency of less
uency less than one so χ^2 is not
there is a set of the set of the set of the set of
total
Development Total
Countries Countries
0.05
Bereforment Total
Countries Total
total
Development Total
0.05
Bereforment Total
total
Development Total
0.05
Bereforment Total
Development Total
D | the degree of development of the
$\frac{\frac{\frac{\frac{1}{\frac{1}{\frac{1}{\frac{1}{\frac{1}{\frac{1}{1$ | ferelogment Total $Developing$ $Total$ $Developing$ 15 36 15 36 16 16 10 1 16 10 1 16 10 1 16 16 40 have an expected frequency of less 16 16 40 16 16 10 2 16 23 21 14 23 23 7 23 23 14 45 0.05 0.05 0.05 0.05 0.05 0.05 0.01 0.05 0.05 0.01
 | Interclopment Total Developing Total $Developing$ Total 15 36 15 36 16 40 have an expected frequency of less have an expected frequency of less have an expected frequency of less uency less than one so χ^2 is not uency less than one so χ^2 is not ical assets and agricultural espondent's home country $eveloping$ 7 23 7 23 7 23 7 23 7 23 7 23 7 23 7 23 7 23 7 23 14 45 0.05 asurement and the degree of $olderelopment$ $olderelopment$ | development Total Development Total $Countries$ 36 15 36 16 40 have an expected frequency of less have an expected frequency of less uency less than one so χ^2 is not uency less than one so χ^2 is not $Uency less than one so \chi^2 is not Uency less than one so \chi^2 is not $ | feretopment Total $Development 15 36 1 1 3 1 1 3 1 1 3 1 1 3 1 1 3 1 1 3 1 1 3 1 1 3 1 1 3 1 1 3 1 1 3 1 1 3 1 1 3 1 1 1 1 1 1 1 23 1 1 23 1 1 23 1 1 35 1 1 35 0.05 0.05 0.05 0.05 0.05 0.05 0.05 $
 | |
| Continues Continues 12 5 17 9 1 10 0al 30 14 44
 | Columnes Contracts 12 5 12 5 13 9 14 44
 | Otal 12 5 17 9 1 10 01al 30 14 44

 | Continues Continues 12 5 17 9 1 10 0tal 30 14 44
 | Contract Contract 12 5 12 5 12 5 12 5 12 5 12 5 13 1 10 1 14 44
 | Contracts Contracts 12 5 17 9 8 17 9 1 10 13 30 14
 | 9 8 17
 | 12 Countries Countries | rouped as 'other views'.
0.05
asurement and the degree of
of development | 14 45
rouped as 'other views'.
0.05
asurement and the degree of
<i>ed development</i>
 | 14 45
rouped as 'other views'.
0.05
asurement and the degree of
of development | have an expected frequency of less
luency less than one so χ^2 is not
gical assets and agricultural
espondent's home country
levelopment
Development
T 23
14 45
0.05
nouped as 'other views'.
0.05
asurement and the degree of
total development | have an expected frequency of less
juency less than one so χ^2 is not
provident's home country
respondent's home country
r
 | have an expected frequency of less
pluency less than one so χ^2 is not
gical assets and agricultural
espondent's home country
beveloping Total
Countries 23
14 45
14 45
1005
0.05
asurement and the degree of
effectopment | have an expected frequency of less
puency less than one so χ^2 is not
puency less than one so χ^2 is not
prevelopment
espondent's home country
evelopment
T 23
T 2 | $\frac{0}{16} \frac{1}{40}$ have an expected frequency of less
uency less than one so χ^2 is not
gical assets and agricultural
espondent's home country
evelopment
$\frac{1}{23}$
$\frac{1}{23}$
$\frac{1}{23}$
rouped as 'other views'.
0.05
asurement and the degree
of
$\frac{1}{20}$
$\frac{1}{20}$
$\frac{1}{20}$
$\frac{1}{20}$
$\frac{1}{20}$
$\frac{1}{20}$
$\frac{1}{20}$
$\frac{1}{20}$
$\frac{1}{20}$
$\frac{1}{20}$
$\frac{1}{20}$
$\frac{1}{20}$
$\frac{1}{20}$
$\frac{1}{20}$
$\frac{1}{20}$
$\frac{1}{20}$
$\frac{1}{20}$
$\frac{1}{20}$
$\frac{1}{20}$
$\frac{1}{20}$
$\frac{1}{20}$
$\frac{1}{20}$
$\frac{1}{20}$
$\frac{1}{20}$
$\frac{1}{20}$
$\frac{1}{20}$
$\frac{1}{20}$
$\frac{1}{20}$
$\frac{1}{20}$
$\frac{1}{20}$
$\frac{1}{20}$
$\frac{1}{20}$
$\frac{1}{20}$
$\frac{1}{20}$
$\frac{1}{20}$
$\frac{1}{20}$
$\frac{1}{20}$
$\frac{1}{20}$
$\frac{1}{20}$
$\frac{1}{20}$
$\frac{1}{20}$
$\frac{1}{20}$
$\frac{1}{20}$
$\frac{1}{20}$
$\frac{1}{20}$
$\frac{1}{20}$
$\frac{1}{20}$
$\frac{1}{20}$
$\frac{1}{20}$
$\frac{1}{20}$
$\frac{1}{20}$
$\frac{1}{20}$
$\frac{1}{20}$
$\frac{1}{20}$
$\frac{1}{20}$
$\frac{1}{20}$
$\frac{1}{20}$
$\frac{1}{20}$
$\frac{1}{20}$
$\frac{1}{20}$
$\frac{1}{20}$
$\frac{1}{20}$
$\frac{1}{20}$
$\frac{1}{20}$
$\frac{1}{20}$
$\frac{1}{20}$
$\frac{1}{20}$
$\frac{1}{20}$
$\frac{1}{20}$
$\frac{1}{20}$
$\frac{1}{20}$
$\frac{1}{20}$
$\frac{1}{20}$
$\frac{1}{20}$
$\frac{1}{20}$
$\frac{1}{20}$
$\frac{1}{20}$
$\frac{1}{20}$
$\frac{1}{20}$
$\frac{1}{20}$
$\frac{1}{20}$
$\frac{1}{20}$
$\frac{1}{20}$
$\frac{1}{20}$
$\frac{1}{20}$
$\frac{1}{20}$
$\frac{1}{20}$
$\frac{1}{20}$
$\frac{1}{20}$
$\frac{1}{20}$
$\frac{1}{20}$
$\frac{1}{20}$
$\frac{1}{20}$
$\frac{1}{20}$
$\frac{1}{20}$
$\frac{1}{20}$
$\frac{1}{20}$
$\frac{1}{20}$
$\frac{1}{20}$
$\frac{1}{20}$
$\frac{1}{20}$
$\frac{1}{20}$
$\frac{1}{20}$
$\frac{1}{20}$
$\frac{1}{20}$
$\frac{1}{20}$
$\frac{1}{20}$
$\frac{1}{20}$
$\frac{1}{20}$
$\frac{1}{20}$
$\frac{1}{20}$
$\frac{1}{20}$
$\frac{1}{20}$
$\frac{1}{20}$
$\frac{1}{20}$
$\frac{1}{20}$
$\frac{1}{20}$
$\frac{1}{20}$
$\frac{1}{20}$
$\frac{1}{20}$
$\frac{1}{20}$
$\frac{1}{20}$
$\frac{1}{20}$
$\frac{1}{20}$
$\frac{1}{20}$
$\frac{1}{20}$
$\frac{1}{20}$
$\frac{1}{20}$
$\frac{1}{20}$
$\frac{1}{20}$
$\frac{1}{20}$
$\frac{1}{20}$
$\frac{1}{20}$
$\frac{1}{20}$
$\frac{1}{20}$
$\frac{1}{20}$
$\frac{1}{20}$
$\frac{1}{20}$
$\frac{1}{20}$
$\frac{1}{20}$
$\frac{1}{20}$
$\frac{1}{20}$
$\frac{1}{20}$
$\frac{1}{20}$
$\frac{1}{20}$
$\frac{1}{20}$
$\frac{1}{20}$
$\frac{1}{20}$
$\frac{1}{20}$ | have an expected frequency of less
have an expected frequency of less
puency less than one so χ^2 is not
puency less than one so χ^2 is not
puency less than one so χ^2 is not
espondent's home country
revelopment
Development
countries
14 45
14 45
0.05
asurement and the degree of
contrient and the degree of
contrient and the degree of $contrient and the degree of$ | $\frac{1}{16} \frac{3}{1}$ have an expected frequency of less
have an expected frequency of less
uency less than one so χ^2 is not
giral assets and agricultural
espondent's home country
evelopment Total
Countries Total
Countries 0
14 45
0.05
asurement and the degree of
Development Total | $\frac{1}{0}$ $\frac{1}{1}$ $\frac{3}{0}$ $\frac{1}{16}$ \frac | 15 36 1 3 1 3 1 1 1 3 1 6 40 16 40 18 have an expected frequency of less uency less than one so χ^2 is not uency less than one so χ^2 is not tical assets and agricultural expondent's home country evelopment Developing 7 23 7 23 14 45 0.05 asurement and the degree of asurement

 | the degree of development of the
<u>tevelopment</u> Total <u>Total Countres</u> 36
<u>tevelopment</u> Total <u>Countres</u> 36
<u>totantres</u> 14
<u>totantres</u> 14
<u>totantres</u> 33
<u>totantres</u> 36
<u>totantres</u> 36 | the degree of development of the teretopment $Total$ $Total teretopment Total Total teretopment Total Countries 36 15 36 16 40 have an expected frequency of less have an expected frequency of less under the set of the s$ | the degree of development of the terelopment $\frac{\text{terelopment}}{\text{terelopment}}$ $Total \\ \frac{\text{terelopment}}{\text{Counties}}$ $Total \\ \frac{1}{\text{Counties}}$ $\frac{3}{36}$ $\frac{1}{3}$ 1 | the degree of development of the teretopment $Total$ $Total teretopment Total Total teretopment Total Countries 36 15 36 16 40 have an expected frequency of less have an expected frequency of less under the set of the s$ | the degree of development of the tereforment $\frac{1}{\frac{eretorment}{Countries}}}$ $Total \frac{1}{\frac{1}{2}} \frac{3}{36} \frac{1}{3} \frac$ | the degree of development of the the degree of development of the the degree of development of the the degree of development $\frac{\frac{1}{16} - \frac{3}{36}}{16}$ $\frac{1}{16}$ $\frac{1}{3}$ | the degree of development of the the degree of development of the the degree of development of the the degree of development $\frac{\frac{1}{16} - \frac{3}{36}}{16}$ $\frac{1}{16}$ $\frac{1}{3}$ | the degree of development of the the degree of development of the the degree of development of the the development of the the development of the the an expected frequency of less under the one so χ^2 is not under the one so χ^2 is not under the the one so χ^2 is not under the degree of the development of the degree of the development of the degree of the the degree of the the degree of the the development of the developm
 | A
the degree of development of the
<u>tevelopment</u>
<u>Development</u>
<u>Development</u>
<u>Development</u>
<u>IS</u>
<u>IS</u>
<u>IS</u>
<u>IS</u>
<u>IS</u>
<u>IS</u>
<u>IS</u>
<u>IS</u>
<u>IS</u>
<u>IS</u>
<u>IS</u>
<u>IS</u>
<u>IS</u>
<u>IS</u>
<u>IS</u>
<u>IS</u>
<u>IS</u>
<u>IS</u>
<u>IS</u>
<u>IS</u>
<u>IS</u>
<u>IS</u>
<u>IS</u>
<u>IS</u>
<u>IS</u>
<u>IS</u>
<u>IS</u>
<u>IS</u>
<u>IS</u>
<u>IS</u>
<u>IS</u>
<u>IS</u>
<u>IS</u>
<u>IS</u>
<u>IS</u>
<u>IS</u>
<u>IS</u>
<u>IS</u>
<u>IS</u>
<u>IS</u>
<u>IS</u>
<u>IS</u>
<u>IS</u>
<u>IS</u>
<u>IS</u>
<u>IS</u>
<u>IS</u>
<u>IS</u>
<u>IS</u>
<u>IS</u>
<u>IS</u>
<u>IS</u>
<u>IS</u>
<u>IS</u>
<u>IS</u>
<u>IS</u>
<u>IS</u>
<u>IS</u>
<u>IS</u>
<u>IS</u>
<u>IS</u>
<u>IS</u>
<u>IS</u>
<u>IS</u>
<u>IS</u>
<u>IS</u>
<u>IS</u>
<u>IS</u>
<u>IS</u>
<u>IS</u>
<u>IS</u>
<u>IS</u>
<u>IS</u>
<u>IS</u>
<u>IS</u>
<u>IS</u>
<u>IS</u>
<u>IS</u>
<u>IS</u>
<u>IS</u>
<u>IS</u>
<u>IS</u>
<u>IS</u>
<u>IS</u>
<u>IS</u>
<u>IS</u>
<u>IS</u>
<u>IS</u>
<u>IS</u>
<u>IS</u>
<u>IS</u>
<u>IS</u>
<u>IS</u>
<u>IS</u>
<u>IS</u>
<u>IS</u>
<u>IS</u>
<u>IS</u>
<u>IS</u>
<u>IS</u>
<u>IS</u>
<u>IS</u>
<u>IS</u>
<u>IS</u>
<u>IS</u>
<u>IS</u>
<u>IS</u>
<u>IS</u>
<u>IS</u>
<u>IS</u>
<u>IS</u>
<u>IS</u>
<u>IS</u>
<u>IS</u>
<u>IS</u>
<u>IS</u>
<u>IS</u>
<u>IS</u>
<u>IS</u>
<u>IS</u>
<u>IS</u>
<u>IS</u>
<u>IS</u>
<u>IS</u>
<u>IS</u>
<u>IS</u>
<u>IS</u>
<u>IS</u>
<u>IS</u>
<u>IS</u>
<u>IS</u>
<u>IS</u>
<u>IS</u>
<u>IS</u>
<u>IS</u>
<u>IS</u>
<u>IS</u>
<u>IS</u>
<u>IS</u>
<u>IS</u>
<u>IS</u>
<u>IS</u>
<u>IS</u>
<u>IS</u>
<u>IS</u>
<u>IS</u>
<u>IS</u>
<u>IS</u>
<u>IS</u>
<u>IS</u>
<u>IS</u>
<u>IS</u>
<u>IS</u>
<u>IS</u>
<u>IS</u>
<u>IS</u>
<u>IS</u>
<u>IS</u>
<u>IS</u>
<u>IS</u>
<u>IS</u>
<u>IS</u>
<u>IS</u>
<u>IS</u>
<u>IS</u>
<u>IS</u>
<u>IS</u>
<u>IS</u>
<u>IS</u>
<u>IS</u>
<u>IS</u>
<u>IS</u>
<u>IS</u>
<u>IS</u>
<u>IS</u>
<u>IS</u>
<u>IS</u>
<u>IS</u>
<u>IS</u>
<u>IS</u>
<u>IS</u>
<u>IS</u>
<u>IS</u>
<u>IS</u>
<u>IS</u>
<u>IS</u>
<u>IS</u>
<u>IS</u>
<u>IS</u>
<u>IS</u>
<u>IS</u>
<u>IS</u>
<u>IS</u>
<u>IS</u>
<u>IS</u>
<u>IS</u>
<u>IS</u>
<u>IS</u>
<u>IS</u>
<u>IS</u>
<u>IS</u>
<u>IS</u>
<u>IS</u>
<u>IS</u>
<u>IS</u>
<u>IS</u>
<u>IS</u>
<u>IS</u>
<u>IS</u>
<u>IS</u>
<u>IS</u>
<u>IS</u>
<u>IS</u>
<u>IS</u>
<u>IS</u>
<u>IS</u>
<u>IS</u>
<u>IS</u>
<u>IS</u>
<u>IS</u>
<u>IS</u>
<u>IS</u>
<u>IS</u>
<u>IS</u>
<u>IS</u>
<u>IS</u>
<u>IS</u>
<u>IS</u>
<u>IS</u>
<u>IS</u>
<u>IS</u>
<u>IS</u>
<u>IS</u>
<u>IS</u>
<u>IS</u>
<u>IS</u>
<u>IS</u>
<u>IS</u>
<u>IS</u>
<u>IS</u>
<u>IS</u>
<u>IS</u>
<u>IS</u>
<u>IS</u>
<u>IS</u>
<u>IS</u>
<u>IS</u>
<u>IS</u>
<u>IS</u>
<u>IS</u>
<u>IS</u>
<u>IS</u>
<u>IS</u>
<u>IS</u>
<u>IS</u>
<u>IS</u>
<u>IS</u>
<u>IS</u>
<u>IS</u>
<u>IS</u>
<u>IS</u>
<u>IS</u>
<u>IS</u>
<u>IS</u>
<u>IS</u>
<u>IS</u>
<u>IS</u>
<u>IS</u>
<u>IS</u>
<u>IS</u>
<u>IS</u>
<u>IS</u>
<u>IS</u>
<u>IS</u>
<u>IS</u>
<u>IS</u>
<u>IS</u>
<u>IS</u>
<u>IS</u>
<u>IS</u>
<u>IS</u>
<u>IS</u>
<u>IS</u>
<u>IS</u>
<u>IS</u>
<u>IS</u>
<u>IS</u>
<u>IS</u>
<u>IS</u>
<u>IS</u>
<u>IS</u>
<u>IS</u>
<u>IS</u>
<u>IS</u>
<u>IS</u>
<u>IS</u>
<u>IS</u>
<u>IS</u>
<u>IS</u>
<u>IS</u>
<u>IS</u>
<u>IS</u>
<u>IS</u>
<u>IS</u>
<u>IS</u>
<u>IS</u>
<u>IS</u>
<u>IS</u>
<u>IS</u>
<u>IS</u>
<u>IS</u>
<u>IS</u>
<u>IS</u>
<u>IS</u>
<u>IS</u>
<u>IS</u>
<u>IS</u>
<u>IS</u>
<u>IS</u>
<u>IS</u>
<u>IS</u>
<u>IS</u>
<u>IS</u>
<u>IS</u>
<u>IS</u> | the degree of development of the the degree of development of the the degree of development of the the degree of development $\frac{\frac{1}{16} - \frac{3}{36}}{16}$ $\frac{1}{16}$ $\frac{1}{3}$ | the degree of development of the terelopment $\frac{\text{terelopment}}{\text{terelopment}}$ $Total \\ \frac{\text{terelopment}}{\text{Counties}}$ $Total \\ \frac{1}{\text{Counties}}$ $\frac{3}{36}$ $\frac{1}{3}$ 1 | the degree of development of the teretopment $Total$ $Total teretopment Total Total teretopment Total Countries 36 15 36 16 40 have an expected frequency of less have an expected frequency of less under the set of the s$ | the degree of development of the teretopment $Total teretopment Total teretopment Total teretopment Total teretopment Total Commiss 36 15 10 10 10 10 10 1$
 | the degree of development of the degree of development of the degree of development of the development $\frac{levelopment}{Countries}$ $Total \\ Countries 36 15 36 15 36 15 15 36 16 10 16 10 1 1 3 3 10 have an expected frequency of less than one so \chi^2 is not uncerve less than one so \chi^2 is not uncerve. \frac{1}{16} \frac{3}{23} \frac{1}{22} \frac{1}{23} \frac{1}{22} \frac{1}{22} \frac{1}{14} \frac{22}{23} \frac{1}{14} \frac{22}{23} \frac{1}{14} \frac{22}{23} \frac{1}{14} \frac{22}{23} \frac{1}{14} \frac{22}{23} \frac{1}{24} \frac{1}{22} \frac{1}{24} \frac{1}{24}$ | the degree of development of the degree of development of the
$\frac{\text{development}}{\text{Development}}$ Total
$\frac{\text{Development}}{\text{Countries}}$ Total
$\frac{1}{5}$ $\frac{3}{36}$ $\frac{1}{16}$ $\frac{1}{40}$ $\frac{3}{16}$ $\frac{1}{16}$ $\frac{3}{2}$ is not
have an expected frequency of less
have an expected frequency of less
$\frac{1}{2}$ $\frac{3}{2}$ $\frac{3}{2}$ $\frac{1}{2}$ $\frac{2}{2}$ \frac | the degree of development of the
the degree of development of the
the degree of development of the
the degree of development for the
the degree of the | the degree of development of the
the degree of development of the
the degree of development of the
the degree of development for the
the degree of the | the degree of development of the
<u>tevelopment</u> Total <u>Total Countres</u> 36
<u>tevelopment</u> Total <u>Countres</u> 36
<u>totantres</u> 14
<u>totantres</u> 14
<u>totantres</u> 33
<u>totantres</u> 36
<u>totantres</u> 36 | the degree of development of the
<u>tevelopment</u> Total
<u>Development</u>
<u>Development</u>
<u>Countres</u>
1:5 3:6
1:5 3:6
1:6 40
1:6 40
1:6 40
1:6 40
1:6 40
1:6 12
1:7 2:3
1:4 45
1:4 45
1:1 2:2
1:4 45
1:1 2:3
1:1
 | the degree of development of the
<u>terelopment</u> Total
<u>Development</u> Total
<u>Development</u> Total
<u>Countres</u> 36
1.5 $3.61.5$ $3.61.5$ $3.6have an expected frequency of lessnetroy less than one so \chi^2 is nothave an expected frequency of lessnetroy less than one so \chi^2 is notthere is than one so \chi^2 is notrespondent's home countryevelopment TotalDevelopment\frac{7}{23}\frac{2}{23}\frac{1}{14}\frac{2}{25}\frac{1}{14}\frac{2}{25}\frac{1}{14}\frac{2}{25}\frac{1}{14}\frac{2}{25}\frac{1}{14}\frac{2}{25}\frac{1}{14}\frac{2}{25}\frac{1}{14}\frac{2}{25}\frac{1}{14}\frac{2}{25}\frac{1}{14}\frac{2}{25}\frac{1}{14}\frac{2}{25}\frac{1}{14}\frac{2}{14}\frac{1}{5}\frac{2}{14}\frac{1}{5}\frac{2}{14}\frac{1}{5}\frac{2}{14}\frac{1}{5}\frac{2}{14}\frac{1}{5}\frac{2}{14}\frac{1}{5}\frac{2}{14}\frac{1}{5}\frac{2}{14}\frac{1}{5}\frac{2}{14}\frac{1}{5}\frac{2}{14}\frac{1}{5}\frac{2}{14}\frac{1}{5$ | the degree of development of the
<u>terelopment</u> Total
<u>Development</u> Total
<u>Development</u> Total
<u>Countres</u> 36
1.5 $3.61.5$ $3.61.5$ $3.6have an expected frequency of lessnetroy less than one so \chi^2 is nothave an expected frequency of lessnetroy less than one so \chi^2 is notthere is than one so \chi^2 is notrespondent's home countryevelopment TotalDevelopment\frac{7}{23}\frac{2}{23}\frac{1}{14}\frac{2}{25}\frac{1}{14}\frac{2}{25}\frac{1}{14}\frac{2}{25}\frac{1}{14}\frac{2}{25}\frac{1}{14}\frac{2}{25}\frac{1}{14}\frac{2}{25}\frac{1}{14}\frac{2}{25}\frac{1}{14}\frac{2}{25}\frac{1}{14}\frac{2}{25}\frac{1}{14}\frac{2}{25}\frac{1}{14}\frac{2}{14}\frac{1}{5}\frac{2}{14}\frac{1}{5}\frac{2}{14}\frac{1}{5}\frac{2}{14}\frac{1}{5}\frac{2}{14}\frac{1}{5}\frac{2}{14}\frac{1}{5}\frac{2}{14}\frac{1}{5}\frac{2}{14}\frac{1}{5}\frac{2}{14}\frac{1}{5}\frac{2}{14}\frac{1}{5}\frac{2}{14}\frac{1}{5$ | the degree of development of the
<u>terelopment</u> Total
<u>Development</u> Total
<u>Development</u> Total
<u>Countres</u> 36
1.5 $3.61.5$ $3.61.5$ $3.6have an expected frequency of lessnetroy less than one so \chi^2 is nothave an expected frequency of lessnetroy less than one so \chi^2 is notthere is than one so \chi^2 is notrespondent's home countryevelopment TotalDevelopment\frac{7}{23}\frac{2}{23}\frac{1}{14}\frac{2}{25}\frac{1}{14}\frac{2}{25}\frac{1}{14}\frac{2}{25}\frac{1}{14}\frac{2}{25}\frac{1}{14}\frac{2}{25}\frac{1}{14}\frac{2}{25}\frac{1}{14}\frac{2}{25}\frac{1}{14}\frac{2}{25}\frac{1}{14}\frac{2}{25}\frac{1}{14}\frac{2}{25}\frac{1}{14}\frac{2}{14}\frac{1}{5}\frac{2}{14}\frac{1}{5}\frac{2}{14}\frac{1}{5}\frac{2}{14}\frac{1}{5}\frac{2}{14}\frac{1}{5}\frac{2}{14}\frac{1}{5}\frac{2}{14}\frac{1}{5}\frac{2}{14}\frac{1}{5}\frac{2}{14}\frac{1}{5}\frac{2}{14}\frac{1}{5}\frac{2}{14}\frac{1}{5$ | the degree of development of the
<u>terelopment</u> Total
<u>Development</u> Total
<u>Development</u> Total
<u>Countres</u> 36
1.5 $3.61.5$ $3.61.5$ $3.6have an expected frequency of lessnetroy less than one so \chi^2 is nothave an expected frequency of lessnetroy less than one so \chi^2 is notthere is than one so \chi^2 is notrespondent's home countryevelopment
TotalDevelopment\frac{7}{23}\frac{2}{23}\frac{1}{14}\frac{2}{25}\frac{1}{14}\frac{2}{25}\frac{1}{14}\frac{2}{25}\frac{1}{14}\frac{2}{25}\frac{1}{14}\frac{2}{25}\frac{1}{14}\frac{2}{25}\frac{1}{14}\frac{2}{25}\frac{1}{14}\frac{2}{25}\frac{1}{14}\frac{2}{25}\frac{1}{14}\frac{2}{25}\frac{1}{14}\frac{2}{14}\frac{1}{5}\frac{2}{14}\frac{1}{5}\frac{2}{14}\frac{1}{5}\frac{2}{14}\frac{1}{5}\frac{2}{14}\frac{1}{5}\frac{2}{14}\frac{1}{5}\frac{2}{14}\frac{1}{5}\frac{2}{14}\frac{1}{5}\frac{2}{14}\frac{1}{5}\frac{2}{14}\frac{1}{5}\frac{2}{14}\frac{1}{5$ | the degree of development of the
<u>terelopment</u> Total
<u>Development</u> Total
<u>Development</u> Total
<u>Countres</u> 36
1.5 $3.61.5$ $3.61.5$ $3.6have an expected frequency of lessnetroy less than one so \chi^2 is nothave an expected frequency of lessnetroy less than one so \chi^2 is notthere is than one so \chi^2 is notrespondent's home countryevelopment TotalDevelopment\frac{7}{23}\frac{2}{23}\frac{1}{14}\frac{2}{25}\frac{1}{14}\frac{2}{25}\frac{1}{14}\frac{2}{25}\frac{1}{14}\frac{2}{25}\frac{1}{14}\frac{2}{25}\frac{1}{14}\frac{2}{25}\frac{1}{14}\frac{2}{25}\frac{1}{14}\frac{2}{25}\frac{1}{14}\frac{2}{25}\frac{1}{14}\frac{2}{25}\frac{1}{14}\frac{2}{14}\frac{1}{5}\frac{2}{14}\frac{1}{5}\frac{2}{14}\frac{1}{5}\frac{2}{14}\frac{1}{5}\frac{2}{14}\frac{1}{5}\frac{2}{14}\frac{1}{5}\frac{2}{14}\frac{1}{5}\frac{2}{14}\frac{1}{5}\frac{2}{14}\frac{1}{5}\frac{2}{14}\frac{1}{5}\frac{2}{14}\frac{1}{5$ | the degree of development of the
<u>terelopment</u> Total <u>Total</u> <u>Total</u> <u>Total</u> <u>Total</u> <u>Total</u> <u>Total</u> <u>Total</u> <u>15 36</u> <u>10</u> <u>15 36</u> <u>16</u> <u>10 13 36</u> <u>15 36</u> <u>16 40</u> <u>15 36</u> <u>16 40</u> <u>16 15 36</u> <u>16 10 16</u> <u>16 10 10000000000000000000000000000000</u> | the degree of development of the
<u>terelopment</u> Total <u>Total</u> <u>Total</u> <u>Total</u> <u>Total</u> <u>Total</u> <u>Total</u> <u>Total</u> <u>15 36</u> <u>10</u> <u>15 36</u> <u>16</u> <u>10 13 36</u> <u>15 36</u> <u>16 40</u> <u>15 36</u> <u>16 40</u> <u>16 15 36</u> <u>16 10 16</u> <u>16 10 10000000000000000000000000000000</u>
 | the degree of development of the
<u>tevelopment</u> Total <u>Total</u> <u>Total</u> <u>Total</u> <u>Total</u> <u>Total</u> <u>Total</u> <u>Total</u> <u>15 36</u> <u>16</u> <u>16</u> <u>13 36</u> <u>15 36</u> <u>16 13 36</u> <u>15 36</u> <u>16 13 36</u> <u>17 23</u> <u>13 23 36</u> <u>14 45</u> <u>17 23</u> <u>14 45</u> <u>14 45</u> <u>17 23</u> <u>14 45</u> <u>17 23</u> <u>14 45</u> <u>14 45</u> <u>16 46</u> <u>17 23</u> <u>13 100</u> <u>17 23</u> <u>13 100</u> <u>1005</u> <u>asurement and the degree of</u> <u>asurement and the degree of <u>Evelopment</u> <u>Total</u> <u>Countries</u> <u>16 45</u> <u>17 23</u> <u>1005</u></u> | the degree of development of the
<u>tevelopment</u> Total <u>tevelopment</u> Total <u>tevelopment</u> Total <u>Development</u> Total <u>15 36</u>
<u>15 36</u>
<u>1 3 35</u>
<u>1 4 45</u>
<u>1 4 45</u>
<u>1</u> | the degree of development of the
<u>tereforment</u> Total <u>tereforment</u> Total <u>tereforment</u> Total <u>tereforment</u> Total <u>15 36</u>
<u>16 40</u>
have an expected frequency of less uncertainters than one so χ^2 is not there y less than one so χ^2 is not gical assets and agricultural espondent's home country <u>tereforment</u> Total <u>countries</u> <u>1 4 45</u>
rouped as 'other views'.
0.05 asurement and the degree of asurement and the degree of <u>total Doment</u> Total <u>countries</u>
 | the degree of development of the
terelopment
$\frac{terelopment}{Counties}$ Total
$\frac{terelopment}{Counties}$ Total
$\frac{15}{36}$ $\frac{36}{40}$
have an expected frequency of less
have an expected frequency of less
uency less than one so χ^2 is not
uency less than one so χ^2 is not
uency less than one so χ^2 is not
$\frac{1}{3}$ $\frac{3}{2}$ $\frac{1}{3}$ $\frac{2}{3}$ $\frac{1}{3}$ $\frac{1}{3}$ $\frac{2}{3}$ $\frac{1}{3}$ $\frac{1}{3}$ $\frac{2}{3}$ $\frac{1}{3}$ $\frac{1}{3}$ $\frac{2}{3}$ $\frac{1}{3}$ \frac | the degree of development of the
teretonment $Total$ $Total \\ Development \\ Counties 36 \\ 1 \\ 36 \\ 1 \\ 1 \\ 36 \\ 1 \\ 1 \\ 36 \\ 1 \\ 1 \\ 36 \\ 1 \\ 1 \\ 1 \\ 2 \\ 2 \\ 1 \\ 2 \\ 2 \\ 1 \\ 2 \\ 2$ | tereforment Total $Developing Total Developing 15 36 15 36 15 36 10 1 3 15 36 10 16 10 16 10 16 16 10 16 16 16 16 16 16 16 16 16 16 16 16 16 16 16 16 16 16 16 100 122 123 17 23 122 14 45 17 23 122 123 123 17 23 122 123 123 17 23 122 123 123 17 23 122 123 123 123 100 12 122 123 123 123 123 123 123 123 124 124<$ | development Total $Development$ $Total Development 36 15 36 15 36 16 40 have an expected frequency of less quency less than one so \chi^2 is not quency less than one so \chi^2 is not ierelopment evelopment T 23 14 45 0.05 asurement and the degree of $
 | tereforment Total Development 15 36 15 36 15 36 15 36 15 36 16 10 1 3 16 16 40 16 have an expected frequency of less 16 40 have an expected frequency of less 16 40 puency less than one so χ^2 is not 16 16 puency less than one so χ^2 is not 16 16 espondent's home country 100 100 espondent's home country 100 100 countries 7 23 14 45 0.05 surfament 100 100 100 0.05 0.05 | tevelopment Total $Development 15 36 15 36 1 15 36 1 10 1 3 10 1 3 10 1 3 10 1 3 10 1 3 10 1 1 10 1 1 10 1 2 100 20 21 14 23 22 14 45 22 14 45 0.05 asurement and the degree of 0.05 $
 | |
| Countries Countries Countries 12 5 17 9 8 17 9 1 10 0tal 30 14 44
 | Countries Countries Countries 12 5 17 9 8 17 9 1 10 01al 30 14 44
 | Countries Countries Countries 12 5 17 9 8 17 9 1 10 01al 30 14 44

 | Countries Countries Countries 12 5 17 9 8 17 9 1 10 01al 30 14 44
 | Countries Countries Countries 12 5 17 9 8 17 9 1 10 13 30 14 44
 | Countries Countries Countries 12 5 17 9 1 10 30 14 4
 | Countries Countries Countries 17
12 5 17
9 8 17
9 17
 | Countries Countries Countries | rouped as 'other views'.
0.05
asurement and the degree of | 14 45
rouped as 'other views'.
0.05
asurement and the degree of
 | 14 45
rouped as 'other views'.
0.05
asurement and the degree of | have an expected frequency of less
luency less than one so χ^2 is not
gical assets and agricultural
respondent's home country
respondent's home c | have an expected frequency of less
uency less than one so χ^2 is not
uency less than one so χ^2 is not
ical assets and agricultural
espondent's home country
terelopment
Development
T 23
T 23
T 23
T 23
T 23
T 23
T 23
T 23
T 23
T 0.05
0.05
asurement and the degree of
 | have an expected frequency of less
luency less than one so χ^2 is not
ical assets and agricultural
espondent's home country
teveloping Total
<u>Developing Total</u>
$\frac{1}{23}$
$\frac{1}{2}$
$\frac{2}{23}$
$\frac{1}{3}$
$\frac{2}{23}$
$\frac{1}{3}$
$\frac{2}{3}$
$\frac{1}{3}$
$\frac{2}{3}$
$\frac{2}{3}$
$\frac{1}{3}$
$\frac{2}{3}$
$\frac{2}{3}$
$\frac{1}{3}$
$\frac{2}{3}$
$\frac{2}{3}$
$\frac{2}{3}$
$\frac{1}{3}$
$\frac{2}{3}$
$\frac{2}{3}$
$\frac{2}{3}$
$\frac{2}{3}$
$\frac{2}{3}$
$\frac{2}{3}$
$\frac{2}{3}$
$\frac{2}{3}$
$\frac{2}{3}$
$\frac{2}{3}$
$\frac{2}{3}$
$\frac{2}{3}$
$\frac{2}{3}$
$\frac{2}{3}$
$\frac{2}{3}$
$\frac{2}{3}$
$\frac{2}{3}$
$\frac{2}{3}$
$\frac{2}{3}$
$\frac{2}{3}$
$\frac{2}{3}$
$\frac{2}{3}$
$\frac{2}{3}$
$\frac{2}{3}$
$\frac{2}{3}$
$\frac{2}{3}$
$\frac{2}{3}$
$\frac{2}{3}$
$\frac{2}{3}$
$\frac{2}{3}$
$\frac{2}{3}$
$\frac{2}{3}$
$\frac{2}{3}$
$\frac{2}{3}$
$\frac{2}{3}$
$\frac{2}{3}$
$\frac{2}{3}$
$\frac{2}{3}$
$\frac{2}{3}$
$\frac{2}{3}$
$\frac{2}{3}$
$\frac{2}{3}$
$\frac{2}{3}$
$\frac{2}{3}$
$\frac{2}{3}$
$\frac{2}{3}$
$\frac{2}{3}$
$\frac{2}{3}$
$\frac{2}{3}$
$\frac{2}{3}$
$\frac{2}{3}$
$\frac{2}{3}$
$\frac{2}{3}$
$\frac{2}{3}$
$\frac{2}{3}$
$\frac{2}{3}$
$\frac{2}{3}$
$\frac{2}{3}$
$\frac{2}{3}$
$\frac{2}{3}$
$\frac{2}{3}$
$\frac{2}{3}$
$\frac{2}{3}$
$\frac{2}{3}$
$\frac{2}{3}$
$\frac{2}{3}$
$\frac{2}{3}$
$\frac{2}{3}$
$\frac{2}{3}$
$\frac{2}{3}$
$\frac{2}{3}$
$\frac{2}{3}$
$\frac{2}{3}$
$\frac{2}{3}$
$\frac{2}{3}$
$\frac{2}{3}$
$\frac{2}{3}$
$\frac{2}{3}$
$\frac{2}{3}$
$\frac{2}{3}$
$\frac{2}{3}$
$\frac{2}{3}$
$\frac{2}{3}$
$\frac{2}{3}$
$\frac{2}{3}$
$\frac{2}{3}$
$\frac{2}{3}$
$\frac{2}{3}$
$\frac{2}{3}$
$\frac{2}{3}$
$\frac{2}{3}$
$\frac{2}{3}$
$\frac{2}{3}$
$\frac{2}{3}$
$\frac{2}{3}$
$\frac{2}{3}$
$\frac{2}{3}$
$\frac{2}{3}$
$\frac{2}{3}$
$\frac{2}{3}$
$\frac{2}{3}$
$\frac{2}{3}$
$\frac{2}{3}$
$\frac{2}{3}$
$\frac{2}{3}$
$\frac{2}{3}$
$\frac{2}{3}$
$\frac{2}{3}$
$\frac{2}{3}$
$\frac{2}{3}$
$\frac{2}{3}$
$\frac{2}{3}$
$\frac{2}{3}$
$\frac{2}{3}$
$\frac{2}{3}$
$\frac{2}{3}$
$\frac{2}{3}$
$\frac{2}{3}$
$\frac{2}{3}$
$\frac{2}{3}$
$\frac{2}{3}$
$\frac{2}{3}$
$\frac{2}{3}$
$\frac{2}{3}$
$\frac{2}{3}$
$\frac{2}{3}$
$\frac{2}{3}$
$\frac{2}{3}$
$\frac{2}{3}$
$\frac{2}{3}$
$\frac{2}{3}$
$\frac{2}{3}$
$\frac{2}{3}$
$\frac{2}{3}$
$\frac{2}{3}$
$\frac{2}{3}$
$\frac{2}{3}$
$\frac{2}{3}$
$\frac{2}{3}$
$\frac{2}{3}$
$\frac{2}{3}$
$\frac{2}{3}$
$\frac{2}{3}$
$\frac{2}{3}$
$\frac{2}{3}$
$\frac{2}{3}$
$\frac{2}{3}$
$\frac{2}{3}$
$\frac{2}{3}$
$\frac{2}{3}$
$\frac{2}{3}$
$\frac{2}{3}$
$\frac{2}{3}$
$\frac{2}{3}$
$\frac{2}{3}$
$\frac{2}{3}$
$\frac{2}{3}$
$\frac{2}{3}$
$\frac{2}{3}$
$\frac{2}{3}$
$\frac{2}{3}$
$\frac{2}{3}$
$\frac{2}{3}$
$\frac{2}{3}$
$\frac{2}{3}$
$\frac{2}{3}$
$\frac{2}{3}$
$\frac{2}{3}$
$\frac{2}{3}$
$\frac{2}{3}$ | have an expected frequency of less
juency less than one so χ^2 is not
jical assets and agricultural
espondent's home country
<u>evelopment</u>
<u>Countries</u>
14
23
14
23
14
23
14
23
14
23
14
23
14
23
14
23
14
23
14
23
14
23
14
23
14
23
14
23
14
23
14
23
14
23
14
23
14
23
14
23
14
23
14
23
14
23
14
23
14
23
14
23
14
23
14
23
14
23
14
23
14
23
14
23
14
23
14
23
14
23
14
23
14
23
14
23
14
23
14
23
14
23
14
23
14
23
14
23
14
23
14
23
14
23
14
23
14
23
14
23
14
23
14
23
14
23
14
23
14
23
14
23
14
23
14
23
14
23
14
23
14
23
14
23
14
23
14
23
14
23
14
23
14
23
14
23
23
14
23
23
23
23
23
23
23
23
23
23
23
23
23
23
23
23
23
23
23
23
23
23
23
23
23
23
23
23
23
23
23
23
23
23
23
23
23
23
23
23
23
23
23
23
23
23
23
23
23
23
23
23
23
23
23
23
23
23
23
23
23
23
23
23
23
23
23
23
23
23
23
23
23
23
23
23
23
23
23
23
23
23
23
23
23
23
23
23
23
23
23
23
23
23
23
23
23
23
23
23
23
23
23
23
23
23
23
23
23
23
23
23
23
23
23
23
23
23
23
23
23
23
23
23
23
23
23
23
23
23
23
23
23
23
23
23
23
23
23
23
23
23
23
23
23
23
23
23
23
23
23
23
23
23
23
23
23
23
23
23
23
23
23
23
23
23
23
23
23
23
23
23
23
23
23
23
23 | 0 1 16 40 have an expected frequency of less uency less than one so χ^2 is not uency
less than one so χ^2 is not tical assets and agricultural evelopment Developing T 23 7 23 14 45 0.05 none degree of | have an expected frequency of less
have an expected frequency of less
have an expected frequency of less
hency less than one so χ^2 is not
gical assets and agricultural
respondent's home country
tereforment
$\frac{16 - 40}{2}$ for $\frac{1}{2}$ $\frac{23}{2}$
$\frac{1}{2}$ $\frac{23}{2}$
$\frac{23}{2}$ $\frac{23}{2}$
$\frac{23}{2}$ $\frac{23}{2}$
$\frac{23}{2}$ $\frac{23}{2}$
$\frac{23}{2}$ $\frac{23}{2}$
$\frac{23}{2}$ $\frac{23}{2}$
$\frac{23}{2}$ $\frac{23}{2}$
$\frac{23}{2}$ $\frac{23}{2}$
$\frac{23}{2}$ $\frac{23}{2}$ $$ | $\frac{1}{16} \frac{3}{1}$ have an expected frequency of less
uency less than one so χ^2 is not
uency less than one so χ^2 is not
ical assets and agricultural
espondent's home country
evelopment
Development
T 23
T 23
T 23
14 45
0.05
0.05
0.05
0.05 | $\begin{array}{ccccc} & & & & & & & & & & & & & & & & &$ | 15 36 1 3 1 1 1 1 1 1 1 1 1 1 1 1 1 1 1 1 1 1 1 2 1 23 1 23 1 23 1 23 1 23 1 23 1 23 1 23 1 23 1 23 1 23 1 23 1 23 1 23 1 3 0.05 0.05

 | the degree of development of the
$\frac{\text{tereforment}}{\text{Levelopment}}$ Total
$\frac{\text{Levelopment}}{\text{Countries}}$ Total
$\frac{15}{\text{Countries}}$ $\frac{36}{36}$ $\frac{1}{3}$ | the degree of development of the
<u>tevelopment</u> Total <u>tevelopment</u> Total <u>tevelopment</u> Total <u>Development</u> Total <u>Countries</u> 36 15 36 1 | the degree of development of the
<u>tevelopment</u> Total <u>tevelopment</u> Total <u>tevelopment</u> Total <u>Development</u> Total <u>Development</u> Total <u>15 36</u>
<u>15 36</u>
<u>15 36</u>
have an expected frequency of less law as the set of the | the degree of development of the
<u>tevelopment</u> Total <u>tevelopment</u> Total <u>tevelopment</u> Total <u>Development</u> Total <u>Countries</u> 36 15
36 15 36 1 | the degree of development of the
$\frac{\text{tereforment}}{\frac{\text{tereforment}}{2}}$ Total
$\frac{\frac{\text{tereforment}}{2}}{\frac{15}{2}}$ $\frac{7}{36}$ $\frac{1}{3}$ $$ | the degree of development of the
<u>tevelopment</u> Total <u>tevelopment</u> Total <u>tevelopment</u> Total <u>Development</u> Total <u>15 36 15 </u> | the degree of development of the
<u>tevelopment</u> Total <u>tevelopment</u> Total <u>tevelopment</u> Total <u>Development</u> Total <u>tevelopment</u> Total <u>15 36 10 15 36 15 3</u> | the degree of development of the
<u>the degree of development of the</u>
<u>the terelopment</u> Total
<u>Development</u> Total
<u>Development</u> Total
<u>Countries</u> 36
<u>15 36 40</u>
have an expected frequency of less
uency less than one so χ^2 is not
uency less than one so χ^2 is not
<u>uency less than one so χ^2 is not
<u>uency less than one so χ^2 is not
<u>uenced as 'other views'</u>.
<u>0.05</u>
<u>asurement and the degree of</u></u></u></u></u></u></u></u></u></u></u>
 | A
the degree of development of the
the degree of the degree of th | the degree of development of the
<u>tevelopment</u> Total <u>tevelopment</u> Total <u>tevelopment</u> Total <u>Development</u> Total <u>tevelopment</u> Total <u>15 36 10 15 36 15 3</u> | the degree of development of the
<u>tevelopment</u> Total <u>tevelopment</u> Total <u>tevelopment</u> Total <u>Development</u> Total <u>Development</u> Total <u>15 36</u>
<u>15 36</u>
<u>15 36</u>
have an expected frequency of less law as the set of the | the degree of development of the
<u>tevelopment</u> Total <u>tevelopment</u> Total <u>tevelopment</u> Total <u>Development</u> Total <u>Countries</u> 36 15 36
15 36 1 | the degree of development of the
$\frac{\frac{1}{1} + \frac{1}{1} + \frac{1}{1}}{\frac{1}{1} + \frac{1}{1}}$
$\frac{\frac{1}{1} + \frac{1}{2} + \frac{1}{2}}{\frac{1}{1} + \frac{1}{2}}$
$\frac{1}{1} + \frac{1}{2} + \frac{1}{2}$
$\frac{1}{1} + \frac{1}{2} + \frac{23}{2}$
$\frac{1}{1} + \frac{23}{2}$
$\frac{1}{2} + \frac{23}{2} + \frac{23}{2}$
$\frac{1}{2} $ | the degree of development of the
$\frac{\text{terelopment}}{\frac{\text{terelopment}}{Countries}}$ Total
$\frac{\frac{\text{terelopment}}{Countries}}$ Total
$\frac{15}{0}$ $\frac{3}{36}$ $\frac{15}{36}$ $\frac{15}{36}$ $\frac{16}{30}$ $\frac{16}{20}$ $\frac{1}{3}$ $\frac{1}{3}$ $\frac{1}{2}$ | the degree of development of the teretopment $\frac{teretopment}{Countries}$ $Total \\ \frac{bevelopment}{Countries}$ $Total \\ \frac{15}{Countries}$ 36 15 36 15 15 36 15 15 36 16 16 40 have an expected frequency of less than one so χ^2 is not uency less than one so χ^2 is not ucurres $\frac{1}{14}$ $\frac{22}{1}$ $\frac{1}{23}$ $\frac{2}{14}$ $\frac{22}{14}$ $\frac{1}{23}$ $\frac{2}{14}$ $\frac{2}{23}$ $\frac{1}{14}$ $\frac{22}{23}$ $\frac{1}{23}$ $\frac{1}{23}$ $\frac{2}{23}$ $\frac{2}{2$ | the degree of development of the
$\frac{\text{tereforment}}{\text{Levelopment}}$ Total
$\frac{\text{Levelopment}}{\text{Countries}}$ Total
$\frac{15}{\text{Countries}}$ $\frac{3}{36}$ $\frac{1}{3}$ | the degree of development of the
$\frac{\text{tereforment}}{\text{Levelopment}}$ Total
$\frac{\text{Levelopment}}{\text{Countries}}$ Total
$\frac{15}{\text{Countries}}$ $\frac{3}{36}$ $\frac{1}{3}$ | the degree of development of the
$\frac{\text{tereforment}}{\text{Levelopment}}$ Total
$\frac{\text{Levelopment}}{\text{Countries}}$ Total
$\frac{15}{\text{Countries}}$ $\frac{36}{36}$ $\frac{1}{3}$ | the degree of development of the
$\frac{\text{development}}{\frac{\text{development}}{2}}$ $\frac{\text{Total}}{2}$ $\frac{\text{development}}{2}$ $\frac{\text{Total}}{2}$ $\frac{1}{3}$ $\frac{3}{36}$ $\frac{1}{3}$ | the degree of development of the
$\frac{\text{terretorment}}{\text{Levelopment}}$ Total
$\frac{\text{Levelopment}}{\text{Countries}}$ Total
$\frac{1}{2 \text{ minites}}$ $\frac{3}{36}$ $\frac{1}{3}$ $\frac{1}{3}$ $\frac{3}{3}$ $\frac{1}{3}$ | the degree of development of the
$\frac{\text{terretorment}}{\text{Levelopment}}$ Total
$\frac{\text{Levelopment}}{\text{Countries}}$ Total
$\frac{1}{2 \text{ minites}}$ $\frac{3}{36}$ $\frac{1}{3}$ $\frac{1}{3}$ $\frac{3}{3}$ $\frac{1}{3}$ | the degree of development of the
<u>development</u> Total <u>tevelopment</u> Total <u>tevelopment</u> Total <u>Counties</u> 36 15 10 10 10 10 10 10 10 10 1
 | the degree of development of the
<u>development</u> Total <u>tevelopment</u> Total <u>tevelopment</u> Total <u>Counties</u> 36 15 10 10 10 10 10 10 10 10 1 | the degree of development of the
<u>development</u> Total <u>tevelopment</u> Total <u>tevelopment</u> Total <u>Counties</u> 36 15 10 10 10 10 10 10 10 10 1 | the degree of development of the
<u>tevelopment</u> Total <u>tevelopment</u> Total <u>tevelopment</u> Total <u>Development</u> Total <u>15 36</u>
<u>Countries</u> 36
<u>1 3 36</u>
<u>1 3 35</u>
<u>1 3 </u> | the degree of development of the
<u>tevelopment</u> Total <u>tevelopment</u> Total <u>tevelopment</u> Total <u>Development</u> Total <u>15 36</u>
<u>Countries</u> 36
<u>1 3 36</u>
<u>1 3 35</u>
<u>1 3 </u> | the degree of development of the
<u>levelopment</u> Total
<u>Development</u> Total
<u>Development</u> Total
<u>Counties</u> 36
<u>15 36
15 36
15 36
15 36
16 40
have an expected frequency of less
have an expected frequency of less
uency less than one so χ^2 is not
uency less than one so χ^2 is not
uency less than one so χ^2 is not
uency less than one so χ^2 is not
<u>uency less than one so χ^2 is not
<u>16 40</u> $\frac{1}{16}$ $\frac{23}{23}$ $\frac{7}{23}$ $\frac{23}{23}$ $\frac{7}{23}$ $\frac{23}{23}$ $\frac{7}{23}$ $\frac{23}{23}$ $\frac{7}{23}$ $\frac{23}{23}$ $\frac{7}{23}$ $\frac{23}{23}$ $\frac{7}{23}$ $\frac{23}{23}$ $\frac{1}{24}$ $\frac{2}{23}$ $\frac{1}{24}$ $\frac{2}{24}$ $\frac{1}{24}$ $\frac{2}{23}$ $\frac{1}{24}$ $\frac{2}{24}$ $\frac{2}{24}$ $\frac{1}{24}$ $\frac{2}{24}$ $\frac{1}{24}$ $\frac{2}{24}$ $\frac{1}{24}$ $\frac{2}{24}$ $\frac{2}{24}$ $\frac{1}{24}$ $\frac{2}{24}$ </u></u> | the degree of development of the
<u>development</u> Total
<u>development</u> Total
<u>development</u> Total
<u>counties</u> 36
<u>1 3 36</u>
<u>1 1 3 35</u>
<u>1 1 3 5 5 5 5 5 5 5 5 5 5 5 5 5 5 5 </u> | the degree of development of the
<u>tereforment</u> Total
<u>Development</u> Total
<u>Contries</u> Total
<u>Contries</u> $\frac{1}{36}$ $\frac{3}{6}$ $\frac{1}{1}$ $\frac{3}{36}$ $\frac{1}{1}$ $\frac{3}{1}$ $\frac{1}{16}$ $\frac{3}{40}$ have an expected frequency of less
have an expected frequency of less
uency less than one so χ^2 is not
uency less than one so χ^2 is not
<u>uency less than one so χ^2 is not
<u>uency less than one so χ^2
<u>uency less than one so χ^2
<u>uency</u></u></u></u></u></u></u></u></u></u></u></u></u></u></u></u></u></u></u></u></u></u></u></u></u></u></u></u></u></u></u></u></u></u></u></u></u></u></u></u></u></u></u></u></u></u></u> | the degree of development of the
tevelopment
tevelopment
<u>bevelopment</u> Total
<u>bevelopment</u> Total
<u>counties</u> 36
<u>1 3 36
1 3 36
1 3 36
1 3 36
1 3 36
1 1 1 1 1 1 1 1 1 1 1 1 1 1 1 1 1 1 1 </u>
 | the degree of development of the
tevelopment
tevelopment
tevelopment
<u>bevelopment</u> Total
<u>bevelopment</u> Total
<u>commiss</u> 36
<u>1 3 36
15 36
16 40
16 40
total
have an expected frequency of less
have an expected frequency of less
have an expected frequency of less
uency less than one so χ^2 is not
<u>bevelopment</u> Total
<u>espondent's home country</u>
<u>tevelopment</u> Total
<u>commiss</u> 23
<u>14 45</u>
0.05
0.05
method the degree of
method the degree of
total tevelopment
0.05
method the degree of
method the degr</u> | feretoryment Total $Development Total 15 36 15 36 15 36 10 1 16 40 have an expected frequency of less quency less than one so \chi^2 is not uency less than one so \chi^2 is not uency less than one so \chi^2 is not \frac{evelopment}{Development} 14 22 14 23 14 23 14 45 0.05 0.05 $ | development Total $Developing$ Total $Developing$ Total 15 36 15 36 16 40 have an expected frequency of less have an expected frequency of less have an expected frequency of less uency less than one so χ^2 is not uency less than one so χ^2 is not $estpondent's home country eveloping 7 23 7 23 7 23 14 45 0.05 0.05 asurement and the degree of $
 | development Total Development Total $Developing$ Total 15 36 15 36 15 36 16 40 have an expected frequency of less have an expected frequency of less have an expected frequency of less uency less than one so χ^2 is not uency less than one so χ^2 is not espondent's home country $eveloping$ 7 23 14 23 14 23 14 23 14 23 14 23 14 23 14 23 14 23 0.05 | tereforment Total $Development 15 36 15 36 15 36 15 36 1 3 10 1 3 16 10 have an expected frequency of less 16 10 16 10 have an expected frequency of less 16 10 16 16 have an expected frequency of less 16 10 16 16 have an expected frequency of less 16 10 16 16 perception 100 100 100 122 14 22 14 23 12 23 14 22 14 0.05 nouped as 'other views'. 0.05 $ | |
| DevelopingDevelopingTotalCountriesCountriesTotal125179817911001al301444
 | $\begin{array}{c cccc} Developing & Total \\ \hline Countries & Countries \\ 12 & 5 & 17 \\ 9 & 8 & 17 \\ 9 & 1 & 10 \\ 0tal & 30 & 14 & 44 \\ \end{array}$
 | $\begin{array}{c cccc} Developing & Total \\ \hline Countries & Countries \\ 12 & 5 & 17 \\ 9 & 8 & 17 \\ 9 & 1 & 10 \\ 0tal & 30 & 14 & 44 \\ \end{array}$

 | $\begin{array}{c cccc} Developing & Total \\ \hline Countries & Countries \\ 12 & 5 & 17 \\ 9 & 8 & 17 \\ 9 & 1 & 10 \\ 01al & 30 & 14 & 44 \\ \end{array}$
 | $\begin{array}{c cccc} Developing & Total \\ \hline Countries & Countries \\ 12 & 5 & 17 \\ 9 & 8 & 17 \\ 9 & 1 & 10 \\ 0tal & 30 & 14 & 44 \\ \end{array}$
 | DevelopingDevelopingTotalCountriesCountriesTotal1251798179110301AA
 | Developing Developing Total Countries Countries 17 12 5 17 9 8 17 0 8 17
 | Developing Developing Total
Countries Countries 17 | rouped as 'other views'.
0.05
asurement and the degree of | 14 45
rouped as 'other views'.
0.05
asurement and the degree of
 | 14 45
rouped as 'other views'.
0.05
asurement and the degree of | have an expected frequency of less
luency less than one so χ^2 is not
giral assets and agricultural
espondent's home country
ereforment
$\frac{Developing}{14}$ Total
$\frac{7}{23}$
$\frac{7}{23}$
$\frac{7}{23}$
fourtries
$\frac{7}{23}$
$\frac{7}{23}$
$\frac{7}{23}$
$\frac{7}{23}$
$\frac{7}{23}$
$\frac{7}{23}$
$\frac{7}{23}$
$\frac{7}{23}$
$\frac{7}{23}$
$\frac{7}{23}$
$\frac{7}{23}$
$\frac{7}{23}$
$\frac{7}{23}$
$\frac{7}{23}$
$\frac{7}{23}$
$\frac{7}{23}$
$\frac{7}{23}$
$\frac{7}{23}$
$\frac{7}{23}$
$\frac{7}{23}$
$\frac{7}{23}$
$\frac{7}{23}$
$\frac{7}{23}$
$\frac{7}{23}$
$\frac{7}{23}$
$\frac{7}{23}$
$\frac{7}{23}$
$\frac{7}{23}$
$\frac{7}{23}$
$\frac{7}{23}$
$\frac{7}{23}$
$\frac{7}{23}$
$\frac{7}{23}$
$\frac{7}{23}$
$\frac{7}{23}$
$\frac{7}{23}$
$\frac{7}{23}$
$\frac{7}{23}$
$\frac{7}{23}$
$\frac{7}{23}$
$\frac{7}{23}$
$\frac{7}{23}$
$\frac{7}{23}$
$\frac{7}{23}$
$\frac{7}{23}$
$\frac{7}{23}$
$\frac{7}{23}$
$\frac{7}{23}$
$\frac{7}{23}$
$\frac{7}{23}$
$\frac{7}{23}$
$\frac{7}{23}$
$\frac{7}{23}$
$\frac{7}{23}$
$\frac{7}{23}$
$\frac{7}{23}$
$\frac{7}{23}$
$\frac{7}{23}$
$\frac{7}{23}$
$\frac{7}{23}$
$\frac{7}{23}$
$\frac{7}{23}$
$\frac{7}{23}$
$\frac{7}{23}$
$\frac{7}{23}$
$\frac{7}{23}$
$\frac{7}{23}$
$\frac{14}{23}$
$\frac{14}{23}$
$\frac{14}{23}$
$\frac{16}{23}$
$\frac{16}{23}$
$\frac{16}{23}$
$\frac{16}{23}$
$\frac{16}{23}$
$\frac{16}{23}$
$\frac{16}{23}$
$\frac{16}{23}$
$\frac{16}{23}$
$\frac{16}{23}$
$\frac{16}{23}$
$\frac{16}{23}$
$\frac{16}{23}$
$\frac{16}{23}$
$\frac{16}{23}$
$\frac{16}{23}$
$\frac{16}{23}$
$\frac{16}{23}$
$\frac{16}{23}$
$\frac{16}{23}$
$\frac{16}{23}$
$\frac{16}{23}$
$\frac{16}{23}$
$\frac{16}{23}$
$\frac{16}{23}$
$\frac{16}{23}$
$\frac{16}{23}$
$\frac{16}{23}$
$\frac{16}{23}$
$\frac{16}{23}$
$\frac{16}{23}$
$\frac{16}{23}$
$\frac{16}{23}$
$\frac{16}{23}$
$\frac{16}{23}$
$\frac{16}{23}$
$\frac{16}{23}$
$\frac{16}{23}$
$\frac{16}{23}$
$\frac{16}{23}$
$\frac{16}{23}$
$\frac{16}{23}$
$\frac{16}{23}$
$\frac{16}{23}$
$\frac{16}{23}$
$\frac{16}{23}$
$\frac{16}{23}$
$\frac{16}{23}$
$\frac{16}{23}$
$\frac{16}{23}$
$\frac{16}{23}$
$\frac{16}{23}$
$\frac{16}{23}$
$\frac{16}{23}$
$\frac{16}{23}$
$\frac{16}{23}$
$\frac{16}{23}$
$\frac{16}{23}$
$\frac{16}{23}$
$\frac{16}{23}$
$\frac{16}{23}$
$\frac{16}{23}$
$\frac{16}{23}$
$\frac{16}{23}$
$\frac{16}{23}$
$\frac{16}{23}$
$\frac{16}{23}$
$\frac{16}{23}$
$\frac{16}{23}$
$\frac{16}{23}$
$\frac{16}{23}$
$\frac{16}{23}$
$\frac{16}{23}$
$\frac{16}{23}$
$\frac{16}{23}$
$\frac{16}{23}$
$\frac{16}{23}$
$\frac{16}{23}$
$\frac{16}{23}$
$\frac{16}{23}$
$\frac{16}{23}$
$\frac{16}{23}$
$\frac{16}{23}$
$\frac{16}{23}$
$\frac{16}{23}$
$\frac{16}{23}$
$\frac{16}{23}$
$\frac{16}{23}$
$\frac{16}{23$ | have an expected frequency of less
luency less than one so χ^2 is not
gical assets and agricultural
respondent's home country
respondent's home country
reveloping Total
Countries 1
1
0.05
0.05
0.05
 | have an expected frequency of less
pluency less than one so χ^2 is not
gical assets and agricultural
espondent's home country
eveloping Total
Countries Total
Countries Total
0.05
0.05
asurement and the degree of | have an expected frequency of less
puency less than one so χ^2 is not
gical assets and agricultural
respondent's home country
respondent's home country
<u>eveloping</u> Total
<u>Developing</u> Total
<u>Countries</u> 23
<u>14</u> 45
14 45
0.05
0.05
asurement and the degree of
 | $\begin{array}{c ccccccccccccccccccccccccccccccccccc$ | $\frac{0}{16} \frac{1}{40}$ have an expected frequency of less
uency less than one so χ^2 is not
uency less than one so χ^2 is not
giral assets and agricultural
espondent's home country
tevelopment
Developing
T 23
T 23
T 23
T 23
T 23
0.05
0.05
0.05 | $\frac{1}{16} \frac{3}{0}$ have an expected frequency of less
have an expected frequency of less
puency less than one so χ^2 is not
gical assets and agricultural
espondent's home country
beveloping Total
Countries 1
14 45
0.05
0.05
0.05
 | $\begin{array}{cccccccccccccccccccccccccccccccccccc$ | 15 36 1 3 1 3 1 1 1 3 1 1 16 40 16 40 16 40 Identified 10 gical assets and agricultural erectorpment Total Developing Total Countries 23 1 23 1 23 1 23 1 23 1 23 1 23 1 23 1 23 1 23 1 23 1 23 1 23 1 23 1 23 1 23 1 23 1 23 1 23 1 45 0.05 9.05

 | the degree of development of the
teretopment
$\frac{levelopment}{Countres}$ Total
$\frac{levelopment}{Countres}$ Total
have an expected frequency of less
have an expected frequency
frequency less than one so χ^2 is not
$\frac{1}{2}$ and $\frac{2}{2}$ and
$\frac{1}{2}$ and
 | the degree of development of the the degree of development of the the degree of development of the the development of the the development of the formula is a set of the domina is a s
 | the degree of development of the the degree of development of the the degree of development of the the development of the the development of the formula is a set of the domina is a s | the degree of development of the the degree of development of the the degree of development of the the development of the the development of the formula is a set of the domina is a s | the degree of development of the trevelopment $Total$ $Total teretopment Total Total Countries 36 15 36 15 36 15 15 36 16 40 16 40 16 40 16 40 16 40 16 16 40 16 16 40 16 16 40 16 16 16 16 16 16 16 16 16 16 16 16 16 $ | the degree of development of the
<u>tevelopment</u> Total <u>tevelopment</u> Total <u>tevelopment</u> Total <u>Development</u> Total <u>Countries</u> 36 15 36 1 | the degree of development of the
<u>tevelopment</u> Total <u>tevelopment</u> Total <u>tevelopment</u> Total <u>Development</u> Total <u>Countries</u> 36 15 36
15 36 1 | the degree of development of the
<u>tevelopment</u> Total <u>tevelopment</u> Total <u>tevelopment</u> Total <u>Development</u> Total <u>Countries</u> 36 15 36 1 | A
the degree of development of
the
<u>tevelopment</u>
<u>tevelopment</u>
<u>Development</u>
<u>Development</u>
<u>15</u>
<u>36</u>
<u>15</u>
<u>36</u>
<u>15</u>
<u>36</u>
<u>15</u>
<u>36</u>
<u>15</u>
<u>36</u>
<u>15</u>
<u>36</u>
<u>15</u>
<u>36</u>
<u>15</u>
<u>36</u>
<u>15</u>
<u>36</u>
<u>15</u>
<u>36</u>
<u>16</u>
<u>40</u>
<u>13</u>
<u>36</u>
<u>15</u>
<u>36</u>
<u>15</u>
<u>36</u>
<u>15</u>
<u>36</u>
<u>15</u>
<u>36</u>
<u>15</u>
<u>36</u>
<u>15</u>
<u>36</u>
<u>15</u>
<u>36</u>
<u>16</u>
<u>16</u>
<u>17</u>
<u>23</u>
<u>14</u>
<u>23</u>
<u>14</u>
<u>23</u>
<u>14</u>
<u>23</u>
<u>14</u>
<u>23</u>
<u>14</u>
<u>23</u>
<u>14</u>
<u>23</u>
<u>14</u>
<u>23</u>
<u>14</u>
<u>23</u>
<u>14</u>
<u>23</u>
<u>14</u>
<u>23</u>
<u>14</u>
<u>23</u>
<u>14</u>
<u>23</u>
<u>14</u>
<u>23</u>
<u>14</u>
<u>23</u>
<u>14</u>
<u>23</u>
<u>14</u>
<u>23</u>
<u>14</u>
<u>23</u>
<u>14</u>
<u>23</u>
<u>14</u>
<u>23</u>
<u>14</u>
<u>23</u>
<u>14</u>
<u>23</u>
<u>14</u>
<u>23</u>
<u>14</u>
<u>23</u>
<u>14</u>
<u>23</u>
<u>14</u>
<u>23</u>
<u>14</u>
<u>23</u>
<u>14</u>
<u>23</u>
<u>14</u>
<u>23</u>
<u>14</u>
<u>23</u>
<u>14</u>
<u>23</u>
<u>14</u>
<u>23</u>
<u>23</u>
<u>23</u>
<u>23</u>
<u>23</u>
<u>23</u>
<u>23</u>
<u>23</u>
<u>23</u>
<u>23</u>
<u>23</u>
<u>23</u>
<u>23</u>
<u>23</u>
<u>23</u>
<u>23</u>
<u>23</u>
<u>23</u>
<u>23</u>
<u>23</u>
<u>23</u>
<u>23</u>
<u>23</u>
<u>23</u>
<u>23</u>
<u>23</u>
<u>23</u>
<u>23</u>
<u>23</u>
<u>23</u>
<u>23</u>
<u>23</u>
<u>23</u>
<u>23</u>
<u>23</u>
<u>23</u>
<u>23</u>
<u>23</u>
<u>23</u>
<u>23</u>
<u>23</u>
<u>23</u>
<u>23</u>
<u>23</u>
<u>23</u>
<u>23</u>
<u>23</u>
<u>23</u>
<u>23</u>
<u>23</u>
<u>23</u>
<u>23</u>
<u>23</u>
<u>23</u>
<u>23</u>
<u>23</u>
<u>23</u>
<u>23</u>
<u>23</u>
<u>23</u>
<u>23</u>
<u>23</u>
<u>23</u>
<u>23</u>
<u>23</u>
<u>23</u>
<u>23</u>
<u>23</u>
<u>23</u>
<u>23</u>
<u>23</u>
<u>23</u>
<u>23</u>
<u>23</u>
<u>23</u>
<u>23</u>
<u>23</u>
<u>23</u>
<u>23</u>
<u>23</u>
<u>23</u>
<u>23</u>
<u>23</u>
<u>23</u>
<u>23</u>
<u>23</u>
<u>23</u>
<u>23</u>
<u>23</u>
<u>23</u>
<u>23</u>
<u>23</u>
<u>23</u>
<u>23</u>
<u>23</u>
<u>23</u>
<u>23</u>
<u>23</u>
<u>23</u>
<u>23</u>
<u>23</u>
<u>23</u>
<u>23</u>
<u>23</u>
<u>23</u>
<u>23</u>
<u>23</u>
<u>23</u>
<u>23</u>
<u>23</u>
<u>23</u>
<u>23</u>
<u>23</u>
<u>23</u>
<u>23</u>
<u>23</u>
<u>23</u>
<u>23</u>
<u>23</u>
<u>23</u>
<u>23</u>
<u>23</u>
<u>23</u>
<u>23</u>
<u>23</u>
<u>23</u>
<u>23</u>
<u>23</u>
<u>23</u>
<u>23</u>
<u>23</u>
<u>23</u>
<u>23</u>
<u>23</u>
<u>23</u>
<u>23</u>
<u>23</u>
<u>23</u>
<u>23</u>
<u>23</u>
<u>23</u>
<u>23</u>
<u>23</u>
<u>23</u>
<u>23</u>
<u>23</u>
<u>23</u>
<u>23</u>
<u>23</u>
<u>23</u>
<u>23</u>
<u>23</u>
<u>23</u>
<u>23</u>
<u>23</u>
<u>23</u>
<u>23</u>
<u>23</u>
<u>23</u>
<u>23</u>
<u>23</u>
<u>23</u>
<u>23</u>
<u>23</u>
<u>23</u>
<u>23</u>
<u>23</u>
<u>23</u>
<u>23</u>
<u>23</u>
<u>23</u>
<u>23</u>
<u>23</u>
<u>23</u>
<u>23</u>
<u>23</u>
<u>23</u>
<u>23</u>
<u>23</u>
<u>23</u>
<u>23</u>
<u>23</u>
<u>23</u>
<u>23</u>
<u>23</u>
<u>23</u>
<u>23</u>
<u>23</u>
<u>23</u>
<u>23</u>
<u>23</u>
<u>23</u>
<u>23</u>
<u>23</u>
<u>23</u>
<u>23</u>
<u>23</u>
<u>23</u>
<u>23</u>
<u>23</u>
<u>23</u>
<u>23</u>
<u>23</u>
<u>23</u>
<u>23</u>
<u>23</u>
<u>23</u>
<u>23</u>
<u>23</u>
<u>23</u>
<u>23</u>
<u>23</u>
<u>23</u>
<u>23</u>
<u>23</u>
<u>23</u>
<u>23</u>
<u>23</u>
<u>23</u>
<u>23</u>
<u>23</u>
<u>23</u> | the degree of development of the
<u>tevelopment</u> Total <u>tevelopment</u> Total <u>tevelopment</u> Total <u>Development</u> Total <u>Countries</u> 36 15 36 1 | the degree of development of the the degree of development of the the degree of development of the the development of the the development of the formula is a set of the domina is a s | the degree of development of the the degree of development of the the degree of development of the the development of the the development of the formula is a set of the domina is a s | the degree of development of the the degree of development of the
the degree of development of the the development $\frac{Development}{Countries}$ $\frac{1}{36}$ $\frac{3}{36}$ $\frac{15}{16}$ $\frac{16}{40}$ have an expected frequency of less than one so χ^2 is not uency less than one so χ^2 is not uency less than one so χ^2 is not uency less than one so χ^2 is not $\frac{1}{16}$ $\frac{1}{23}$ $\frac{1}$ | the degree of development of the teretopment $\frac{eretopment}{Counties}$ $Total \\ \frac{Development}{Counties}$ $Total \\ \frac{15}{Counties}$ $\frac{36}{36}$ $\frac{1}{3}$ $\frac{1}{3}$ $\frac{1}{3}$ $\frac{1}{3}$ $\frac{1}{3}$ $\frac{1}{3}$ $\frac{1}{5}$ | the degree of development of the
$\frac{\text{freelopment}}{\text{freelopment}}$ Total
$\frac{\text{freelopment}}{\text{Countries}}$ Total
$\frac{15}{\text{Countries}}$ $\frac{36}{36}$ $\frac{1}{9}$ $\frac{1}{9}$ $\frac{3}{9}$ $\frac{1}{9}$ $\frac{1}{9}$ $\frac{1}{9}$ $\frac{3}{9}$ $\frac{1}{9}$ | the degree of development of the
$\frac{\text{teretorument}}{\text{Levelopment}}$ Total
$\frac{\text{Levelopment}}{\text{Countries}}$ Total
$\frac{1}{\text{Countries}}$ $\frac{3}{36}$ $\frac{1}{3}$ $\frac{1}{3}$ $\frac{3}{3}$ $\frac{1}{3}$ $\frac{1}{3}$ $\frac{1}{3}$ $\frac{3}{3}$ $\frac{1}{3}$ $\frac{1}{3}$ $\frac{1}{3}$ $\frac{1}{3}$ $\frac{3}{3}$ $\frac{1}{3}$ | the degree of development of the
$\frac{\text{teretorument}}{\text{Levelopment}}$ Total
$\frac{\text{Levelopment}}{\text{Countries}}$ Total
$\frac{1}{\text{Countries}}$ $\frac{3}{36}$ $\frac{1}{3}$ $\frac{1}{3}$ $\frac{3}{3}$ $\frac{1}{3}$ $\frac{1}{3}$ $\frac{1}{3}$ $\frac{3}{3}$ $\frac{1}{3}$ $\frac{1}{3}$ $\frac{1}{3}$ $\frac{1}{3}$ $\frac{3}{3}$ $\frac{1}{3}$ | the degree of development of the
teretopment
$\frac{levelopment}{Countres}$ Total
$\frac{levelopment}{Countres}$ Total
have an expected frequency of less
have an expected frequency
frequency less than one so χ^2 is not
$\frac{1}{2}$ and $\frac{2}{2}$ and
$\frac{1}{2}$ and
 | the degree of development of the
<u>terretorment</u> Total
<u>Development</u> Total
<u>Development</u> Total
<u>Countres</u> 36
1 3 36
1 40
1 40
1 3 3
1 5 3 36
1 6 40
1 7 22
1 4 45
1 4 45
1 4 45
1 1 22
1 4 45
1 1 22
1 4 45
1 0.05
8 surtement and the degree of
8 surtement and the degree of | the degree of development of the
<u>terretopment</u> Total <u>terretopment</u> Total <u>terretopment</u> Total <u>countres</u> 36 <u>15 36 16 40</u> <u>10 1 3 36 15 36 16 16 40</u> <u>16 16 40</u> <u>16 16 40</u> <u>16 16 16 16 16 16 16 16 16 16 16 16 16 1</u>
 | the degree of development of the
<u>terretopment</u> Total <u>terretopment</u> Total <u>terretopment</u> Total <u>countres</u> 36 <u>15 36 16 40</u> <u>10 1 3 36 15 36 16 16 40</u> <u>16 16 40</u> <u>16 16 40</u> <u>16 16 16 16 16 16 16 16 16 16 16 16 16 1</u> | the degree of development of the
<u>terretopment</u> Total <u>terretopment</u> Total <u>terretopment</u> Total <u>countres</u> 36 <u>15 36 16 40</u> <u>10 1 3 36 15 36 16 16 40</u> <u>16 16 40</u> <u>16 16 40</u> <u>16 16 16 16 16 16 16 16 16 16 16 16 16 1</u> | the degree of development of the
<u>terretopment</u> Total <u>terretopment</u> Total <u>terretopment</u> Total <u>countres</u> 36 <u>15 36 16 40</u> <u>10 1 3 36 15 36 16 16 40</u> <u>16 16 40</u> <u>16 16 40</u> <u>16 16 16 16 16 16 16 16 16 16 16 16 16 1</u> | the degree of development of the
<u>terretopment</u> Total <u>terretopment</u> Total <u>terretopment</u> Total <u>countres</u> 36 <u>15 36 16 40</u> <u>10 1 3 36 15 36 16 16 40</u> <u>16 16 40</u> <u>16 16 40</u> <u>16 16 16 16 16 16 16 16 16 16 16 16 16 1</u>
 | the degree of development of the
<u>terelopment</u> Total
<u>Development</u> Total
<u>Development</u> Total
<u>Countres</u> 36
1 5 36
1 5 36
1 1 3
<u>Countres</u>
have an expected frequency of less
have an expected frequency of less
have an expected frequency of less
uency less than one so χ^2 is not
uency less than one so χ^2 is not
<u>countres</u>
<u>respondent's home country</u>
<u>respondent's home country</u>
<u>revelopment</u>
<u>rouped</u> as 'other views'.
0.05
Burtement and the degree of | the degree of development of the
<u>terelopment</u> Total
<u>Development</u> Total
<u>Development</u> Total
<u>Countres</u> 36
1 5 36
1 5 36
1 1 3
<u>Countres</u>
have an expected frequency of less
have an expected frequency of less
have an expected frequency of less
uency less than one so χ^2 is not
uency less than one so χ^2 is not
<u>countres</u>
<u>respondent's home country</u>
<u>respondent's home country</u>
<u>revelopment</u>
<u>rouped</u> as 'other views'.
0.05
Burtement and the degree of | the degree of development of the
$\frac{terelopment}{Development}$ Total $\frac{terelopment}{Development}$ Total $\frac{Development}{15}$ $\frac{36}{36}$ $\frac{1}{15}$ $\frac{3}{36}$ $\frac{1}{16}$ $\frac{3}{40}$ have an expected frequency of less than
one so χ^2 is not uncry less than one so χ^2 is not $\frac{1}{16}$ $\frac{1}{2}$ $\frac{1}{$ | the degree of development of the
<u>terelopment</u> Total <u>terelopment</u> Total <u>Countries</u> Total <u>Development</u> Total <u>15 36 15 15 36 15 15 15 15 15 15 15 15 15 15 15 15 15 </u> | the degree of development of the
<u>development</u> Total <u>development</u> Total <u>development</u> Total <u>Countries</u> 36 <u>15 36 15 36 15 36 15 36 15 15 36 15 15 36 15 15 36 15 15 15 15 15 15 15 15 15 15 15 15 15 </u> | the degree of development of the
<u>tevelopment</u> Total
<u>Development</u> Total
<u>Development</u> Total
<u>Development</u> Total
<u>IS 36</u>
<u>IS 336</u>
<u>Is 36</u>
<u>Is 37</u>
<u>Is 37</u>
<u></u> | the degree of development of the
<u>terelopment</u> Total
<u>terelopment</u> Total
<u>Development</u> Total
<u>Counties</u> Total
<u>15 36</u>
<u>15 36</u>
<u>16 40</u>
<u>16 40</u>
<u>17 23</u>
<u>17 23</u>
<u>14 45</u>
<u>14 45</u>
<u>14 45</u>
<u>14 45</u>
<u>14 45</u>
<u>14 45</u>
<u>14 45</u>
<u>16 14</u>
<u>17 23</u>
<u>17 23</u>
<u>18 45</u>
<u>19 16</u>
<u>19 45</u>
<u>19 17</u>
<u>19 17</u>
<u>10 17</u>
<u>10 17</u>
<u>10 17</u>
<u>10 17</u>
<u>10 23</u>
<u>10 17</u>
<u>10 23</u>
<u>10 17</u>
<u>10 23</u>
<u>10 17</u>
<u>10 1</u> | ferelogiment Total Developing Total $Developing$ 15 36 15 36 16 16 10 1 16 10 1 16 10 1 16 10 16 16 10 11 16 10 12 16 10 21 16 20 21 12 23 23 14 45 23 100 23 23 17 23 23 14 45 0.05 0.05 0.05 0.05
 | tereforment Total Development Total $Development$ 36 15 36 15 36 16 40 have an expected frequency of less have an expected frequency of less have an expected frequency of less uency less than one so χ^2 is not uency less than one so χ^2 is not $espondent's home country evelopment 14 23 7 23 7 23 7 23 7 23 7 23 7 23 14 45 0.05 0.05 $ | development Total Development Total $Countries$ 36 15 36 16 1 0 1 16 40 have an expected frequency of less have an expected frequency of less uency less than one so χ^2 is not uency less than one so χ^2 is not restondent's home country espondent's home country $eveloping$ T 23 T 45 0.05 0.05
 | tereforment Total $Development 15 36 15 36 15 36 15 36 10 15 36 10 1 3 10 15 10 have an expected frequency of less 16 40 16 10 11 have an expected frequency of less 16 10 11 12 12 hency less than one so \chi^2 is not 12 12 12 12 12 espondent's home country 12 23 12 23 12 12 14 45 12 23 14 45 0.05 $ | |
| $\begin{array}{c c c c c c c c c c c c c c c c c c c $
 | $\begin{array}{c c c c c c c c c c c c c c c c c c c $
 | Degree of development Total Development Total Countries Development 12 5 17 9 1 10 0al 30 14 44

 | Degree of developmentDevelopmentCountriesTotalDevelopmentDevelopmentDevelopment12517981791100al301444
 | Degree of developmentDevelopingTotalDevelopingDevelopingCountriesCountries12512598179910al301444
 | Degree of development Total Developing Developing Countries Countries 12 5 9 8 9 1 10 14
 | Degree of development Total Developing Developing Countries Countries 12 5 9 8 17 17
 | Degree of development Total Developing Developing Countries Countries 12 5 12 5 | Degree of development Development Countries 0.05 Agree with a) 20 8 0.05 Other views 9 6 Total 29 6 | 14 45 Degree of development rouped as 'other views'. Development nonped as 'other views'. Development 0.05 Agree with a) 20 8 Other views 9 6 9 14
 | 14 21 14 45 14 45 16 45 17 16 18 16 19 20 19 20 10 20 14 20 15 14 16 20 17 20 16 20 17 20 16 20 17 20 16 20 17 20 16 20 17 20 18 14 | have an expected frequency of less
luency less than one so χ^2 is not
erelopment
evelopment
beveloping Total
Countries Total
0.05
asurement and the degree of | have an expected frequency of less
luency less than one so χ^2 is not
giral assets and agricultural
espondent's home country
evelopment
Developing
T 23
T 23
14 45
0.05
0.05
asurement and the degree of
 | have an expected frequency of less
pluency less than one so χ^2 is not
gical assets and agricultural
espondent's home country
beveloping Total
Countries 23
14 45
0.05
0.05 | have an expected frequency of less
puency less than one so χ^2 is not
puency less than one so χ^2 is not
provident's home country
respondent's home country
respondent's home country
proved as 'other views'.
0.05
asurement and the degree of
 | $\frac{0}{16} \frac{1}{40}$ have an expected frequency of less
uency less than one so χ^2 is not
gical assets and agricultural
respondent's home country
revelopment
$\frac{1}{2}$ $\frac{23}{23}$
$\frac{1}{2}$ $\frac{23}{23}$
rouped as 'other views'.
0.05
asurement and the degree of | $\begin{array}{c cccc} 0 & 1 \\ 16 & 40 \\ 16 & 40 \\ 16 & 16 \\ 16 & 16 \\ 10 & 10 \\ 10 & 1$ | $\frac{1}{16} \frac{3}{0}$ have an expected frequency of less
have an expected frequency of less
pluency less than one so χ^2 is not
gical assets and agricultural
espondent's home country
evelopment
Developing
T 23
14 45
0.05
0.05
 | $\begin{array}{cccccccccccccccccccccccccccccccccccc$ | 15 36 1 3 1 3 1 1 1 3 1 1 1 3 1 1 1 3 1 40 have an expected frequency of less puency less than one so χ^2 is not erelopment erelopment Developming 7 23 7 23 14 45 0.05 asurement and the degree of

 | the degree of development of the
<u>terretorment</u> Total
<u>Development</u> Total
<u>Development</u> Total
<u>Development</u> Total
<u>Countres</u>
have an expected frequency of less
have an expected frequency of less
have an expected frequency of less
uency less than one so χ^2 is not
uency less than one so χ^2 is not
<u>uency less than one so χ^2 is not
<u>countres</u>
<u>r</u> 23
<u>r</u> 24
<u>r</u> 25
<u>r</u> 23
<u>r</u> 24
<u>r</u> 25
<u>r</u> 27
<u>r</u> 23
<u>r</u> 23
<u>r</u> 24
<u>r</u> 25
<u>r</u> 23
<u>r</u> 24
<u>r</u> 25
<u>r</u> 27
<u>r</u> 23
<u>r</u> 23
<u>r</u> 24
<u>r</u> 25
<u>r</u> 27
<u>r</u> 23
<u>r</u> 24
<u>r</u> 25
<u>r</u> 27
<u>r</u> 23
<u>r</u> 23
<u>r</u> 24
<u>r</u> 25
<u>r</u> 27
<u>r</u> 23
<u>r</u> 24
<u>r</u> 25
<u>r</u> 27
<u>r</u> 24
<u>r</u> 27
<u>r</u> 27
<u>r</u> 27
<u>r</u> 27
<u>r</u> 27
<u>r</u></u> | the degree of development of the teretopment $\frac{teretopment}{Countries}$ $Total \\ \frac{Development}{Countries}$ $Total \\ \frac{1}{Countries}$ 36 $\frac{1}{3}$ $\frac{1}$ | the degree of development of the the degree of development of the the degree of development of the the development $T_{counties}$ T_{counti
 | the degree of development of the teretopment $\frac{teretopment}{Countries}$ $Total \\ \frac{Development}{Countries}$ $Total \\ \frac{1}{Countries}$ 36 $\frac{1}{3}$ $\frac{1}$ | the degree of development of the terevolopment and the degree of development of the terevolopment $\frac{Levelopment}{Countries}$ Total $\frac{1}{Countries}$ Total $\frac{1}{Countries}$ $\frac{3}{36}$ that an expected frequency of less have an expected frequency of less under the set of th | the degree of development of the
<u>the degree of development of the</u>
<u>the velopment</u>
<u>the velopment
<u>the velopment</u>
<u>the velopment
<u>the velopment
<u>the velopment
<u>the velopment
<u>th</u></u></u></u></u></u></u></u></u></u></u></u></u></u></u></u></u></u> | the degree of development of the
<u>the degree of development of the</u>
<u>the velopment</u>
<u>the velopment
<u>the velopment</u>
<u>the velopment
<u>the velopment
<u>the velopment
<u>the velopment
<u>th</u></u></u></u></u></u></u></u></u></u></u></u></u></u></u></u></u></u> | the degree of development of the
the degree of development of the
the degree of development of the
the total $\frac{1}{10000000000000000000000000000000000$ | A
the degree of development of
the
<u>development</u>
<u>development</u>
<u>revelopment</u>
<u>revelopment</u>
<u>revelopment</u>
<u>revelopment</u>
<u>rounties</u>
<u>rounties</u>
<u>rounties</u>
<u>rounties</u>
<u>rounties</u>
<u>rounties</u>
<u>rounties</u>
<u>rounties</u>
<u>rounties</u>
<u>rounties</u>
<u>rounties</u>
<u>rounties</u>
<u>rounties</u>
<u>rounties</u>
<u>rounties</u>
<u>rounties</u>
<u>rounties</u>
<u>rounties</u>
<u>rounties</u>
<u>rounties</u>
<u>rounties</u>
<u>rounties</u>
<u>rounties</u>
<u>rounties</u>
<u>rounties</u>
<u>rounties</u>
<u>rounties</u>
<u>rounties</u>
<u>rounties</u>
<u>rounties</u>
<u>rounties</u>
<u>rounties</u>
<u>rounties</u>
<u>rounties</u>
<u>rounties</u>
<u>rounties</u>
<u>rounties</u>
<u>rounties</u>
<u>rounties</u>
<u>rounties</u>
<u>rounties</u>
<u>rounties</u>
<u>rounties</u>
<u>rounties</u>
<u>rounties</u>
<u>rounties</u>
<u>rounties</u>
<u>rounties</u>
<u>rounties</u>
<u>rounties</u>
<u>rounties</u>
<u>rounties</u>
<u>rounties</u>
<u>rounties</u>
<u>rounties</u>
<u>rounties</u>
<u>rounties</u>
<u>rounties</u>
<u>rounties</u>
<u>rounties</u>
<u>rounties</u>
<u>rounties</u>
<u>rounties</u>
<u>rounties</u>
<u>rounties</u>
<u>rounties</u>
<u>rounties</u>
<u>rounties</u>
<u>rounties</u>
<u>rounties</u>
<u>rounties</u>
<u>rounties</u>
<u>rounties</u>
<u>rounties</u>
<u>rounties</u>
<u>rounties</u>
<u>rounties</u>
<u>rounties</u>
<u>rounties</u>
<u>rounties</u>
<u>rounties</u>
<u>rounties</u>
<u>rounties</u>
<u>rounties</u>
<u>rounties</u>
<u>rounties</u>
<u>rounties</u>
<u>rounties</u>
<u>rounties</u>
<u>rounties</u>
<u>rounties</u>
<u>rounties</u>
<u>rounties</u>
<u>rounties</u>
<u>rounties</u>
<u>rounties</u>
<u>rounties</u>
<u>rounties</u>
<u>rounties</u>
<u>rounties</u>
<u>rounties</u>
<u>rounties</u>
<u>rounties</u>
<u>rounties</u>
<u>rounties</u>
<u>rounties</u>
<u>rounties</u>
<u>rounties</u>
<u>rounties</u>
<u>rounties</u>
<u>rounties</u>
<u>rounties</u>
<u>rounties</u>
<u>rounties</u>
<u>rounties</u>
<u>rounties</u>
<u>rounties</u>
<u>rounties</u>
<u>rounties</u>
<u>rounties</u>
<u>rounties</u>
<u>rounties</u>
<u>rounties</u>
<u>rounties</u>
<u>rounties</u>
<u>rounties</u>
<u>rounties</u>
<u>rounties</u>
<u>rounties</u>
<u>rounties</u>
<u>rounties</u>
<u>rounties</u>
<u>rounties</u>
<u>rounties</u>
<u>rounties</u>
<u>rounties</u>
<u>rounties</u>
<u>rounties</u>
<u>rounties</u>
<u>rounties</u>
<u>rounties</u>
<u>rounties</u>
<u>rounties</u>
<u>rounties</u>
<u>rounties</u>
<u>rounties</u>
<u>rounties</u>
<u>rounties</u>
<u>rounties</u>
<u>rounties</u>
<u>rounties</u>
<u>rounties</u>
<u>rounties</u>
<u>rounties</u>
<u>rounties</u>
<u>rounties</u>
<u>rounties</u>
<u>rounties</u>
<u>rounties</u>
<u>rounties</u> | the degree of development of the
<u>the degree of development of the</u>
<u>the velopment</u>
<u>the velopment
<u>the velopment</u>
<u>the velopment
<u>the velopment
<u>the velopment
<u>the velopment
<u>th</u></u></u></u></u></u></u></u></u></u></u></u></u></u></u></u></u></u> | the degree of development of the the degree of development of the the degree of development of the the development $T_{counties}$ T_{counti | the degree of development of the teretopment $\frac{teretopment}{Countries}$ $Total \\ \frac{Development}{Countries}$ $Total \\ \frac{1}{Countries}$ 36 $\frac{1}{3}$ $\frac{1}$ | the degree of development of the teretopment $Total \\ \frac{Development}{Counties} Total \\ \frac{Development}{Counties} Total \\ \frac{1}{Counties} & 36 \\ 15 & 36 \\ 16 & 40 \\ 16 & 40 \\ 16 & 40 \\ 10 & 1 \\ 1 & 3 \\ 1 & 3 \\ 1 & 3 \\ 1 & 3 \\ 1 & 3 \\ 1 & 3 \\ 1 & 3 \\ 1 & 3 \\ 1 & 3 \\ 1 & 23 \\ 1 & 23 \\ 1 & 4 \\ 1 & 23 \\ 1$ | the degree of development of the
$\frac{\text{tereforment}}{\text{Levelopment}}$ Total
$\frac{\text{Levelopment}}{\text{Countries}}$ Total
$\frac{1}{2}$ $\frac{3}{36}$ $\frac{1}{3}$ $\frac{1}{3}$ $\frac{1}{3}$ $\frac{3}{36}$ $\frac{1}{16}$ $\frac{1}{40}$ $\frac{3}{16}$ $\frac{1}{10}$ $\frac{1}{23}$ $\frac{1}{10}$ $\frac{1}{23}$ $\frac{1}{10}$ $\frac{1}{23}$ $\frac{1}{14}$ $\frac{1}{45}$ $\frac{1}{23}$ $\frac{1}{14}$
$\frac{1}{45}$ $\frac{1}{0.05}$ $\frac{0.05}{0.05}$ | the degree of development of the
$\frac{\text{teretorment}}{\text{Levelopment}}$ Total
$\frac{\text{Levelopment}}{\text{Countries}}$ Total
$\frac{1}{\text{Countries}}$ $\frac{3}{36}$ $\frac{1}{10}$ $\frac{1}{3}$ $\frac{3}{3}$ $\frac{1}{10}$ $\frac{1}{10}$ $\frac{3}{10}$ $\frac{1}{10}$ $\frac{1}{10}$ $\frac{3}{10}$ $\frac{1}{10}$ $\frac{1}{10}$ $\frac{3}{10}$ $\frac{1}{10}$ $\frac{1}{10}$ $\frac{3}{10}$ $\frac{1}{10}$ \frac | the degree of development of the
tevelopment $Total$ $Total Development Total \\ Countries 36 15 36 10 15 36 15 36 10 15 15 36 10 10 1 1 3 10 10 1 1 3 10 10 10 1 10 10 10 10$ | the degree of development of the
tevelopment $Total$ $Total Development Total \\ Countries 36 15 36 10 15 36 15 36 10 15 15 36 10 10 1 1 3 10 10 1 1 3 10 10 10 1 10 10 10 10$ | the degree of development of the
<u>terretorment</u> Total
<u>Development</u> Total
<u>Development</u> Total
<u>Development</u> Total
<u>Countres</u>
have an expected frequency of less
have an expected frequency of less
have an expected frequency of less
uency less than one so χ^2 is not
uency less than one so χ^2 is not
<u>uency less than one so χ^2 is not
<u>countres</u>
<u>r</u> 23
<u>r</u> 24
<u>r</u> 25
<u>r</u> 23
<u>r</u> 24
<u>r</u> 25
<u>r</u> 27
<u>r</u> 23
<u>r</u> 23
<u>r</u> 24
<u>r</u> 25
<u>r</u> 23
<u>r</u> 24
<u>r</u> 25
<u>r</u> 27
<u>r</u> 23
<u>r</u> 23
<u>r</u> 24
<u>r</u> 25
<u>r</u> 27
<u>r</u> 23
<u>r</u> 24
<u>r</u> 25
<u>r</u> 27
<u>r</u> 23
<u>r</u> 23
<u>r</u> 24
<u>r</u> 25
<u>r</u> 27
<u>r</u> 23
<u>r</u> 24
<u>r</u> 25
<u>r</u> 27
<u>r</u> 24
<u>r</u> 27
<u>r</u> 27
<u>r</u> 27
<u>r</u> 27
<u>r</u> 27
<u>r</u></u> | the degree of development of the
<u>teretopment</u> Total
<u>Development</u> Total
<u>Development</u> Total
<u>Countres</u> 36
15 36
16 40
have an expected frequency of
less
have an expected frequency of less
have an expected frequency of less
not
there y less than one so χ^2 is not
percy less than one so χ^2 is not
percondent's home country
<u>restopment</u> Total
<u>Countres</u> 23
14 45
0.05
0.05 | the degree of development of the
$\frac{tevelopment}{Development}$ Total
$\frac{Development}{Development}$ Total
$\frac{Development}{15}$ $\frac{36}{36}$ have an expected frequency of less
have an expected frequency of le | the degree of development of the
$\frac{tevelopment}{Development}$ Total
$\frac{Development}{Development}$ Total
$\frac{Development}{15}$ $\frac{36}{36}$ have an expected frequency of less
have an expected frequency of le | the degree of development of the
$\frac{tevelopment}{Development}$ Total
$\frac{Development}{Development}$ Total
$\frac{Development}{15}$ $\frac{36}{36}$ have an expected frequency of less
have an expected frequency of le | the degree of development of the
$\frac{tevelopment}{Development}$ Total
$\frac{Development}{Development}$ Total
$\frac{Development}{15}$ $\frac{36}{36}$ have an expected frequency of less
have an expected frequency of le | the degree of development of the
$\frac{tevelopment}{Development}$ Total
$\frac{Development}{Development}$ Total
$\frac{Development}{15}$ $\frac{36}{36}$ have an expected frequency of less
have an expected frequency of le | the degree of development of the
$\frac{tevelopment}{Development} Total$ $\frac{tevelopment}{Development} Total$ $\frac{Development}{15} 36$ have an expected frequency of less
have an
 | the degree of development of the
$\frac{tevelopment}{Development} Total$ $\frac{tevelopment}{Development} Total$ $\frac{Development}{15} 36$ have an expected frequency of less
have an | the degree of development of the
<u>terelopment</u> Total
<u>Development</u> Total
<u>Development</u> Total
<u>Development</u> Total
<u>15 36</u>
<u>15 36</u>
<u>1 3</u>
<u>1 3 36</u>
<u>1 400</u>
<u>1 3 36</u>
<u>1 3 36</u>
<u>1 400</u>
<u>1 3 36</u>
<u>1 400</u>
<u>1 3 36</u>
<u>1 400</u>
<u>1 4 45</u>
<u>1 4 4</u> | the degree of development of the
<u>development</u> Total
<u>Development</u> Total
<u>Development</u> Total
<u>Development</u> Total
<u>15 36</u>
<u>15 36</u>
<u>16 40</u>
<u>19 17</u>
<u>23 77</u>
<u>23 7722</u>
<u>14 45</u>
round
<u>Development</u> Total
<u>Development</u>
<u>14 45</u>
<u>16 45</u>
<u>17 22</u>
<u>17 22</u>
<u>17 22</u>
<u>14 45</u>
<u>16 45</u>
<u>17 22</u>
<u>17 22</u>
<u>17 22</u>
<u>17 22</u>
<u>18 45</u>
rounded as 'other views'. | the degree of development of the
<u>tevelopment</u> Total
<u>Development</u> Total
<u>Development</u> Total
<u>Development</u> Total
<u>15 36</u>
<u>15 36</u>
<u>16 40</u>
<u>19 17</u>
<u>23 23</u>
<u>14 45</u>
<u>14 45</u>
<u>14 45</u>
<u>14 45</u>
<u>10 53</u>
<u>14 45</u>
<u>10 53</u>
<u>14 45</u>
<u>10 53</u>
<u>14 45</u>
<u>10 53</u>
<u>14 45</u>
<u>10 53</u>
<u>11 53</u>
<u>11 53</u>
<u>12 23</u>
<u>13 23</u>
<u>14 45</u>
<u>14 45</u>
<u>14 45</u>
<u>14 45</u>
<u>14 45</u>
<u>16 45</u>
<u>17 223</u>
<u>17 223</u>
<u>18 45</u>
<u>19 45</u>
<u>19 45</u>
<u>19 45</u>
<u>10 53</u>
<u>10 53</u>
<u>10 53</u>
<u>10 53</u>
<u>10 53</u>
<u>11 355555555555555555555555555555555555</u> | the degree of development of the
<u>levelopment</u> Total
<u>Development</u> Total
<u>Development</u> Total
<u>Development</u> Total
<u>II 3 36</u>
<u>II 4 45</u>
<u>II 4 45
<u>II 4 45</u>
<u>II 4 45</u>
<u>II 4 45</u>
<u>II 4 45</u>
<u>II 4 45</u>
<u>II 4 45
<u>II 4 45</u>
<u>II 4 45</u>
<u>II 4 45</u>
<u>II 4 45</u>
<u>II 4 45</u>
<u>II 4 45
<u>II 4
45</u>
<u>II 4 45</u>
<u>II 4 45</u>
<u>II 4 45
<u>II 4 45
<u>II 4 45</u>
<u>II 4 45</u>
<u>II 4 45
<u>II 4 45
<u>II 4 45
<u>II 4 45</u>
<u>II 4 45
<u>II 4 45</u></u></u></u></u></u></u></u></u></u> | the degree of development of the
<u>tereforment</u> Total
<u>tereforment</u> Total
<u>Development</u> Total
<u>Countres</u> 36
$1 \ 5 \ 36$
$1 \ 5 \ 36$
$1 \ 5 \ 36$
have an expected frequency of less
have an expected frequency of less
$1 \ 3 \ 3 \ 5 \ 1$
$1 \ 2 \ 3 \ 2 \ 3 \ 1$
$1 \ 4 \ 4 \ 5 \ 0.05$
asurement and the degree of | tevelopment Total Developing Total $Developing$ 15 36 15 36 15 36 15 36 1 3 15 36 1 3 16 1 3 1 16 1 1 3 16 1 1 1 16 1 1 1 16 1 1 1 16 10 10 10 16 10 12 100 14 45 12 12 10.5 11 45 0.05 0.05 0.05 0.05 0.05 | development Total Developing Total 15 36 15 36 15 36 15 36 10 1 1 3 10 1 10 1 10 1 10 1 10 1 10 1 10 1 10 1 100 1 100 1 100 1 100 1 11 23 12 1 12 1 11 12 11 12 1005 1005
 | development Total Development Total Countries 36 15 36 10 1 1 3 1 3 1 3 1 3 1 3 1 3 1 3 1 3 1 3 1 40 have an expected frequency of less have an expected frequency of less have an expected frequency of less uency less than one so χ^2 is not gical assets and agricultural espondent's home country espondent's home country $eveloping 7 23 1 23 14 45 0.05 0.05 $ | teveloyment Total Develoying Total $Develoying$ 15 36 15 36 15 36 10 1 3 15 36 10 1 3 11 11 11 have an expected frequency of less 100 100 100 100 have an expected frequency of less 100 100 100 1000 1000 percloping 1000 123 123 123 123 123 123 123 123 123 123 123 123 123 114 45 0.05 | |
| of development
Developing Total
Countries 17
8 17
1 10
14 44
 | of development
Development
Countries
5 17
8 17
1 10
14 44
 | of development
Development
Countries
8 17
8 17
1 10
14 44

 | of development
Development
Countries
5 17
8 17
1 10
14 44
 | of development
Development
Countries
8 17
8 17
1 10
14 44
 | of development
Development
Countries
8 17
8 17
1 10
14 44
 | of development
Development
Countries 17
8 17
8 17
 | of development
Developing Total
Countries 17 | Degree of development rouped as 'other views'. Developed Developed Developing 0.05 Agree with a) 20 8 0.05 Other views 9 6 asurement and the degree of Total 29 6 | 14 45 Degree of development rouped as 'other views'. Developed Developing 0.05 Agree with a) 20 8 0.05 Other views 9 6 asurement and the degree of Total 29 14
 | 14 45 respondent's nome country 14 45 rouped as 'other views'. Developed 0.05 Agree with a) 20 8 Other views 9 6 Other views 7 other | have an expected frequency of less
luency less than one so χ^2 is not
gical assets and agricultural
respondent's home country
respondent's home country
respondent's home country
$\frac{Developing}{7}$ Total
$\frac{7}{23}$
14 45
14 45
0.05
0.05 | have an expected frequency of less
juency less than one so χ^2 is not
jical assets and agricultural
respondent's home country
revelopment
Development
T
T
T
T
T
T
T
T
T
T
T
T
T
 | have an expected frequency of less
luency less than one so χ^2 is not
ical assets and agricultural
espondent's home country
teveloping Totat
Developing Totat
Countries 1 = 23
1 = 23
23
23
23
23
23
23
23 | have an expected frequency of less
juency less than one so χ^2 is not
juency less and agricultural
espondent's home country
<u>eveloping</u> Total
<u>Countries</u> 23
14 45
14 45
0.05
0.05
0.05
 | 0 1 16 40 1ave an expected frequency of less quency less than one so χ^2 is not quency less than one so χ^2 is not gical assets and agricultural espondent's home country eveloping Total 23 7 23 7 23 7 23 7 23 7 23 7 23 7 23 7 23 7 23 7 23 7 23 14 45 0.05 0.05 | have an expected frequency of less
have an expected frequency of less
luency less than one so χ^2 is not
gical assets and agricultural
espondent's home country
tereforment
Developing Total Countries Total Countries Total 0.05
0.05 | $\frac{1}{16} \frac{3}{1}$ have an expected frequency of less
uency less than one so χ^2 is not
uency less than one so χ^2 is not
ical assets and agricultural
respondent's home country
revelopment
Development
T 23
14 45
0.05
0.05 | $\frac{1}{0}$ $\frac{1}{1}$ $\frac{3}{0}$ $\frac{1}{16}$ $\frac{1}{16}$ $\frac{16}{40}$ have an expected frequency of less
have an expected frequency of less
puency less than one so χ^2 is not
gical assets and agricultural
espondent's home country
tevelopine.
$\frac{1}{14}$ $\frac{22}{1}$ $\frac{1}{23}$ $\frac{7}{23}$ $\frac{7}{23}$ $\frac{7}{23}$ $\frac{7}{23}$ $\frac{2}{23}$ $\frac{1}{14}$ $\frac{22}{45}$ $\frac{1}{14}$ $\frac{22}{45}$ $\frac{1}{16}$ $\frac{22}{16}$ $\frac{1}{16}$ $\frac{1}{1$
 | 15 36 1 3 1 3 1 1 1 1 1 6 16 1 16 1 16 1 16 1 16 1 16 1 17 23 14 45 14 45 14 45 0.05 0.05

 | the degree of development of the
$\frac{\text{development}}{\frac{\text{development}}{\text{Countries}}} Total \frac{\frac{15}{\text{Countries}}}{\frac{15}{36}} \frac{36}{36}}{\frac{1}{10}}have an expected frequency of lesshave an expected frequency of lesshave an expected frequency of lessuency less than one so \chi^2 is not\frac{1}{16} \frac{1}{40}\frac{1}{23}\frac{1}{14} \frac{23}{45}\frac{1}{14} \frac{23}{45}\frac{1}{16}$ | the degree of development of the
<u>tevelopment</u> Total <u>tevelopment</u> Total <u>tevelopment</u> Total <u>Development</u> Total <u>15 36 10 15 36 </u>
 | the degree of development of the
<u>tevelopment</u> Total <u>tevelopment</u> Total <u>tevelopment</u> Total <u>Development</u> Total <u>Countries</u> 36 15 36 1 | the degree of development of the
<u>tevelopment</u> Total <u>tevelopment</u> Total <u>tevelopment</u> Total <u>Development</u> Total <u>15 36 10 15 36 </u> | the degree of development of the
$\frac{\frac{\text{terelopment}}{\text{Levelopment}} Total \\ \frac{\frac{\text{Levelopment}}{\text{Countries}} Total \\ \frac{15}{\text{Countries}} 36}{16} \\ \frac{1}{10} \frac{3}{1} \\ \frac{1}{10} \frac{3}{1} \\ \frac{1}{10} \frac{3}{1} \\ \frac{1}{10} \frac{1}{10} \\ \frac{1}{10} \frac{23}{1} \\ \frac{1}{10} \frac{23}{10} \\ 23$ | the degree of development of the
<u>tevelopment</u> Total
<u>Development</u> Total
<u>Development</u>
<u>Development</u>
<u>15 36</u>
<u>15 36</u>
<u>15 36</u>
have an expected frequency of less
uency less than one so χ^2 is not
<u>nency less than one so χ^2 is not
<u>nency less than one so χ^2 is not
<u>respondent's home country</u>
<u>respondent's home coun</u></u></u> | the degree of development of the
<u>tevelopment</u> Total
<u>Development</u> Total
<u>Development</u>
<u>Development</u>
<u>15 36</u>
<u>15 36</u>
<u>15 36</u>
have an expected frequency of less
uency less than one so χ^2 is not
<u>nency less than one so χ^2 is not
<u>nency less than one so χ^2 is not
<u>respondent's home country</u>
<u>respondent's home coun</u></u></u> | the degree of development of the
<u>the degree of development of
the</u>
<u>tevelopment</u>
<u>Development</u>
<u>Development</u>
<u>15</u>
<u>15</u>
<u>16</u>
<u>16</u>
<u>16</u>
<u>16</u>
<u>16</u>
<u>16</u>
<u>16</u>
<u>16</u>
<u>16</u>
<u>16</u>
<u>16</u>
<u>16</u>
<u>16</u>
<u>16</u>
<u>16</u>
<u>16</u>
<u>17</u>
<u>23</u>
<u>14</u>
<u>23</u>
<u>14</u>
<u>23</u>
<u>14</u>
<u>23</u>
<u>14</u>
<u>23</u>
<u>14</u>
<u>23</u>
<u>14</u>
<u>23</u>
<u>14</u>
<u>23</u>
<u>14</u>
<u>23</u>
<u>14</u>
<u>23</u>
<u>14</u>
<u>23</u>
<u>14</u>
<u>23</u>
<u>14</u>
<u>23</u>
<u>14</u>
<u>23</u>
<u>14</u>
<u>23</u>
<u>14</u>
<u>23</u>
<u>14</u>
<u>23</u>
<u>14</u>
<u>23</u>
<u>14</u>
<u>23</u>
<u>14</u>
<u>23</u>
<u>14</u>
<u>23</u>
<u>14</u>
<u>23</u>
<u>14</u>
<u>23</u>
<u>14</u>
<u>23</u>
<u>14</u>
<u>23</u>
<u>14</u>
<u>23</u>
<u>14</u>
<u>23</u>
<u>14</u>
<u>23</u>
<u>14</u>
<u>23</u>
<u>14</u>
<u>23</u>
<u>14</u>
<u>23</u>
<u>14</u>
<u>23</u>
<u>14</u>
<u>23</u>
<u>14</u>
<u>23</u>
<u>14</u>
<u>23</u>
<u>14</u>
<u>23</u>
<u>14</u>
<u>23</u>
<u>14</u>
<u>23</u>
<u>14</u>
<u>23</u>
<u>14</u>
<u>23</u>
<u>14</u>
<u>23</u>
<u>14</u>
<u>23</u>
<u>14</u>
<u>23</u>
<u>14</u>
<u>23</u>
<u>14</u>
<u>23</u>
<u>14</u>
<u>23</u>
<u>14</u>
<u>23</u>
<u>14</u>
<u>23</u>
<u>14</u>
<u>23</u>
<u>14</u>
<u>23</u>
<u>14</u>
<u>23</u>
<u>14</u>
<u>23</u>
<u>14</u>
<u>23</u>
<u>14</u>
<u>23</u>
<u>14</u>
<u>23</u>
<u>14</u>
<u>23</u>
<u>14</u>
<u>23</u>
<u>14</u>
<u>23</u>
<u>14</u>
<u>23</u>
<u>14</u>
<u>23</u>
<u>14</u>
<u>23</u>
<u>14</u>
<u>23</u>
<u>14</u>
<u>23</u>
<u>14</u>
<u>23</u>
<u>14</u>
<u>23</u>
<u>14</u>
<u>23</u>
<u>14</u>
<u>23</u>
<u>14</u>
<u>23</u>
<u>14</u>
<u>23</u>
<u>14</u>
<u>23</u>
<u>14</u>
<u>23</u>
<u>14</u>
<u>23</u>
<u>14</u>
<u>23</u>
<u>14</u>
<u>23</u>
<u>14</u>
<u>23</u>
<u>14</u>
<u>23</u>
<u>14</u>
<u>23</u>
<u>14</u>
<u>23</u>
<u>14</u>
<u>23</u>
<u>14</u>
<u>23</u>
<u>14</u>
<u>23</u>
<u>14</u>
<u>23</u>
<u>14</u>
<u>23</u>
<u>14</u>
<u>23</u>
<u>14</u>
<u>23</u>
<u>14</u>
<u>23</u>
<u>14</u>
<u>23</u>
<u>14</u>
<u>23</u>
<u>14</u>
<u>23</u>
<u>14</u>
<u>23</u>
<u>14</u>
<u>23</u>
<u>14</u>
<u>23</u>
<u>14</u>
<u>23</u>
<u>14</u>
<u>23</u>
<u>14</u>
<u>23</u>
<u>14</u>
<u>23</u>
<u>23</u>
<u>14</u>
<u>23</u>
<u>23</u>
<u>24</u>
<u>23</u>
<u>24</u>
<u>25</u>
<u>14</u>
<u>25</u>
<u>14</u>
<u>25</u>
<u>14</u>
<u>25</u>
<u>14</u>
<u>25</u>
<u>14</u>
<u>25</u>
<u>14</u>
<u>25</u>
<u>14</u>
<u>25</u>
<u>14</u>
<u>25</u>
<u>14</u>
<u>25</u>
<u>26</u>
<u>26</u>
<u>26</u>
<u>27</u>
<u>27</u>
<u>28</u>
<u>28</u>
<u>28</u>
<u>28</u>
<u>28</u>
<u>28</u>
<u>28</u>
<u>28</u>
<u>28</u>
<u>28</u>
<u>28</u>
<u>28</u>
<u>28</u>
<u>28</u>
<u>28</u>
<u>28</u>
<u>28</u>
<u>28</u>
<u>28</u>
<u>28</u>
<u>28</u>
<u>28</u>
<u>28</u>
<u>28</u>
<u>28</u>
<u>28</u>
<u>28</u>
<u>28</u>
<u>28</u>
<u>28</u>
<u>28</u>
<u>28</u>
<u>28</u>
<u>28</u>
<u>28</u>
<u>28</u>
<u>28</u>
<u>28</u>
<u>28</u>
<u>28</u>
<u>28</u>
<u>28</u>
<u>28</u>
<u>28</u>
<u>28</u>
<u>28</u>
<u>28</u>
<u>28</u>
<u>28</u>
<u>28</u>
<u>28</u>
<u>28</u>
<u>28</u>
<u>28</u>
<u>28</u>
<u>28</u>
<u>28</u>
<u>28</u>
<u>28</u>
<u>28</u>
<u>28</u>
<u>28</u>
<u>28</u>
<u>28</u>
<u>28</u>
<u>28</u>
<u>28</u>
<u>28</u>
<u>28</u>
<u>28</u>
<u>28</u>
<u>28</u>
<u>28</u>
<u>28</u>
<u>28</u>
<u>28</u>
<u>28</u>
<u>28</u>
<u>28</u>
<u>28</u>
<u>28</u> | the degree of development of the
<u>the degree of development of the</u>
<u>the terelopment</u>
<u>Development</u>
<u>Development</u>
<u>15</u>
<u>36</u>
<u>15</u>
<u>36</u>
<u>15</u>
<u>36</u>
<u>15</u>
<u>36</u>
<u>15</u>
<u>36</u>
<u>15</u>
<u>36</u>
<u>15</u>
<u>36</u>
<u>15</u>
<u>36</u>
<u>15</u>
<u>36</u>
<u>15</u>
<u>36</u>
<u>15</u>
<u>36</u>
<u>15</u>
<u>36</u>
<u>15</u>
<u>36</u>
<u>15</u>
<u>36</u>
<u>15</u>
<u>36</u>
<u>16</u>
<u>11</u>
<u>3</u>
<u>1</u>
<u>3</u>
<u>1</u>
<u>3</u>
<u>1</u>
<u>3</u>
<u>1</u>
<u>3</u>
<u>1</u>
<u>3</u>
<u>1</u>
<u>3</u>
<u>1</u>
<u>3</u>
<u>1</u>
<u>1</u>
<u>3</u>
<u>1</u>
<u>1</u>
<u>3</u>
<u>1</u>
<u>1</u>
<u>3</u>
<u>1</u>
<u>1</u>
<u>3</u>
<u>1</u>
<u>1</u>
<u>3</u>
<u>1</u>
<u>1</u>
<u>1</u>
<u>23</u>
<u>1</u>
<u>1</u>
<u>23</u>
<u>14</u>
<u>23</u>
<u>14</u>
<u>23</u>
<u>14</u>
<u>23</u>
<u>14</u>
<u>23</u>
<u>14</u>
<u>23</u>
<u>14</u>
<u>23</u>
<u>14</u>
<u>23</u>
<u>14</u>
<u>23</u>
<u>14</u>
<u>23</u>
<u>14</u>
<u>23</u>
<u>14</u>
<u>23</u>
<u>14</u>
<u>23</u>
<u>14</u>
<u>23</u>
<u>14</u>
<u>23</u>
<u>14</u>
<u>23</u>
<u>14</u>
<u>23</u>
<u>14</u>
<u>23</u>
<u>14</u>
<u>23</u>
<u>14</u>
<u>23</u>
<u>14</u>
<u>23</u>
<u>14</u>
<u>23</u>
<u>14</u>
<u>23</u>
<u>14</u>
<u>23</u>
<u>14</u>
<u>23</u>
<u>14</u>
<u>23</u>
<u>14</u>
<u>23</u>
<u>14</u>
<u>23</u>
<u>14</u>
<u>23</u>
<u>14</u>
<u>23</u>
<u>14</u>
<u>23</u>
<u>14</u>
<u>23</u>
<u>14</u>
<u>23</u>
<u>14</u>
<u>23</u>
<u>14</u>
<u>23</u>
<u>14</u>
<u>23</u>
<u>14</u>
<u>23</u>
<u>14</u>
<u>23</u>
<u>14</u>
<u>23</u>
<u>14</u>
<u>23</u>
<u>14</u>
<u>23</u>
<u>14</u>
<u>23</u>
<u>14</u>
<u>23</u>
<u>14</u>
<u>23</u>
<u>14</u>
<u>23</u>
<u>14</u>
<u>23</u>
<u>14</u>
<u>23</u>
<u>14</u>
<u>23</u>
<u>14</u>
<u>23</u>
<u>14</u>
<u>23</u>
<u>14</u>
<u>23</u>
<u>14</u>
<u>23</u>
<u>14</u>
<u>23</u>
<u>14</u>
<u>23</u>
<u>14</u>
<u>23</u>
<u>14</u>
<u>23</u>
<u>14</u>
<u>23</u>
<u>14</u>
<u>23</u>
<u>14</u>
<u>23</u>
<u>14</u>
<u>23</u>
<u>14</u>
<u>23</u>
<u>14</u>
<u>23</u>
<u>14</u>
<u>23</u>
<u>14</u>
<u>23</u>
<u>14</u>
<u>23</u>
<u>14</u>
<u>23</u>
<u>14</u>
<u>23</u>
<u>14</u>
<u>23</u>
<u>14</u>
<u>23</u>
<u>14</u>
<u>23</u>
<u>14</u>
<u>23</u>
<u>14</u>
<u>23</u>
<u>14</u>
<u>23</u>
<u>14</u>
<u>23</u>
<u>14</u>
<u>23</u>
<u>14</u>
<u>23</u>
<u>14</u>
<u>23</u>
<u>14</u>
<u>23</u>
<u>14</u>
<u>23</u>
<u>14</u>
<u>23</u>
<u>14</u>
<u>23</u>
<u>14</u>
<u>23</u>
<u>23</u>
<u>14</u>
<u>23</u>
<u>23</u>
<u>23</u>
<u>24</u>
<u>23</u>
<u>25</u>
<u>14</u>
<u>23</u>
<u>25</u>
<u>14</u>
<u>23</u>
<u>25</u>
<u>14</u>
<u>23</u>
<u>25</u>
<u>14</u>
<u>23</u>
<u>25</u>
<u>14</u>
<u>23</u>
<u>25</u>
<u>14</u>
<u>23</u>
<u>25</u>
<u>14</u>
<u>23</u>
<u>23</u>
<u>24</u>
<u>23</u>
<u>24</u>
<u>25</u>
<u>25</u>
<u>25</u>
<u>14</u>
<u>23</u>
<u>25</u>
<u>25</u>
<u>14</u>
<u>23</u>
<u>25</u>
<u>25</u>
<u>25</u>
<u>25</u>
<u>25</u>
<u>25</u>
<u>25</u>
<u>25</u>
<u>25</u>
<u>25</u>
<u>25</u>
<u>25</u>
<u>25</u>
<u>25</u>
<u>25</u>
<u>25</u>
<u>25</u>
<u>25</u>
<u>25</u>
<u>25</u>
<u>25</u>
<u>25</u>
<u>25</u>
<u>25</u>
<u>25</u>
<u>25</u>
<u>25</u>
<u>25</u>
<u>25</u>
<u>25</u>
<u>25</u>
<u>25</u>
<u>25</u>
<u>25</u>
<u>25</u>
<u>25</u>
<u>25</u>
<u>25</u>
<u>25</u>
<u>25</u>
<u>25</u>
<u>25</u>
<u>25</u>
<u>25</u>
<u>25</u>
<u>25</u>
<u>25</u>
<u>25</u>
<u>25</u>
<u>25</u>
<u>25</u>
<u>25</u>
<u>25</u>
<u>25</u>
<u>25</u> | the degree of development of the
<u>tevelopment</u> Total
<u>Development</u> Total
<u>Development</u>
<u>Development</u>
<u>15 36</u>
<u>15 36</u>
<u>15 36</u>
have an expected frequency of less
uency less than one so χ^2 is not
<u>nency less than one so χ^2 is not
<u>nency less than one so χ^2 is not
<u>respondent's home country</u>
<u>respondent's home coun</u></u></u> | the degree of development of the
<u>tevelopment</u> Total <u>tevelopment</u> Total <u>tevelopment</u> Total <u>Development</u> Total <u>Countries</u> 36 15 36
15 36 1 | the degree of development of the
<u>tevelopment</u> Total <u>tevelopment</u> Total <u>tevelopment</u> Total <u>Development</u> Total <u>15 36 10 15 36 </u> | the degree of development of the
$\frac{\frac{levelopment}{levelopment}}{\frac{levelopment}{2}}$ Total
$\frac{\frac{levelopment}{2}}{\frac{15}{2}}$ $\frac{10}{36}$ $\frac{1}{3}$ $\frac{1}{5}$ $\frac{1}{5}$ $\frac{1}{5}$ $\frac{1}{5}$ $\frac{1}{5}$ $\frac{1}{5}$ $\frac{1}{5}$ $\frac{1}{5}$ $\frac{1}{2}$ $\frac{1}$ | the degree of development of the
$\frac{\text{terelopment}}{\frac{\text{terelopment}}{Countries}}$ Total
$\frac{\frac{\text{Development}}{Countries}}$ Total
$\frac{1}{5}$ $\frac{3}{36}$ $\frac{1}{3}$ | the degree of development of the teretopment $Total \\ teretopment \\ Countries \\ Countries \\ 15 \\ 36 \\ 16 \\ 16 \\ 10 \\ 16 \\ 10 \\ 10 \\ 10 \\ 1$ | the degree of development of the
$\frac{\text{teretopment}}{\text{Levelopment}}$ Total
$\frac{\text{Levelopment}}{\text{Countries}}$ Total
$\frac{15}{\text{Countries}}$ $\frac{3}{36}$ $\frac{1}{3}$ | the degree of development of the
$\frac{\text{teretopment}}{\text{Levelopment}}$
Total
$\frac{\text{Levelopment}}{\text{Countries}}$ Total
$\frac{15}{\text{Countries}}$ $\frac{3}{36}$ $\frac{1}{3}$ | the degree of development of the
$\frac{\text{development}}{\frac{\text{development}}{\text{Countries}}} Total \frac{\frac{15}{\text{Countries}}}{\frac{15}{36}} \frac{36}{36}}{\frac{1}{10}}have an expected frequency of lesshave an expected frequency of lesshave an expected frequency of lessuency less than one so \chi^2 is not\frac{1}{16} \frac{1}{40}\frac{1}{23}\frac{1}{14} \frac{23}{45}\frac{1}{14} \frac{23}{45}\frac{1}{16}$ | the degree of development of the
$\frac{\text{development}}{\text{development}}$ Total
$\frac{\text{development}}{\text{Countres}}$ Total
$\frac{1}{2}$ $\frac{3}{36}$
have an expected frequency of less
have an expected frequency of less
uency less than one so χ^2 is not
uency less than one so χ^2 is not
$\frac{1}{16}$ $\frac{1}{40}$
$\frac{1}{14}$ $\frac{23}{45}$
$\frac{1}{14}$ $\frac{23}{45}$
$\frac{1}{16}$
$\frac{1}{16}$ $\frac{1}{45}$
$\frac{1}{16}$
$\frac{1}{16}$
$\frac{1}{16}$
$\frac{1}{16}$
$\frac{1}{16}$
$\frac{1}{16}$
$\frac{1}{16}$
$\frac{1}{16}$
$\frac{1}{16}$
$\frac{1}{16}$
$\frac{1}{16}$
$\frac{1}{16}$
$\frac{1}{16}$
$\frac{1}{16}$
$\frac{1}{16}$
$\frac{1}{16}$
$\frac{1}{16}$
$\frac{1}{16}$
$\frac{1}{16}$
$\frac{1}{16}$
$\frac{1}{16}$
$\frac{1}{16}$
$\frac{1}{16}$
$\frac{1}{16}$
$\frac{1}{16}$
$\frac{1}{16}$
$\frac{1}{16}$
$\frac{1}{16}$
$\frac{1}{16}$
$\frac{1}{16}$
$\frac{1}{16}$
$\frac{1}{16}$
$\frac{1}{16}$
$\frac{1}{16}$
$\frac{1}{16}$
$\frac{1}{16}$
$\frac{1}{16}$
$\frac{1}{16}$
$\frac{1}{16}$
$\frac{1}{16}$
$\frac{1}{16}$
$\frac{1}{16}$
$\frac{1}{16}$
$\frac{1}{16}$
$\frac{1}{16}$
$\frac{1}{16}$
$\frac{1}{16}$
$\frac{1}{16}$
$\frac{1}{16}$
$\frac{1}{16}$
$\frac{1}{16}$
$\frac{1}{16}$
$\frac{1}{16}$
$\frac{1}{16}$
$\frac{1}{16}$
$\frac{1}{16}$
$\frac{1}{16}$
$\frac{1}{16}$
$\frac{1}{16}$
$\frac{1}{16}$
$\frac{1}{16}$
$\frac{1}{16}$
$\frac{1}{16}$
$\frac{1}{16}$
$\frac{1}{16}$
$\frac{1}{16}$
$\frac{1}{16}$
$\frac{1}{16}$
$\frac{1}{16}$
$\frac{1}{16}$
$\frac{1}{16}$
$\frac{1}{16}$
$\frac{1}{16}$
$\frac{1}{16}$
$\frac{1}{16}$
$\frac{1}{16}$
$\frac{1}{16}$
$\frac{1}{16}$
$\frac{1}{16}$
$\frac{1}{16}$
$\frac{1}{16}$
$\frac{1}{16}$
$\frac{1}{16}$
$\frac{1}{16}$
$\frac{1}{16}$
$\frac{1}{16}$
$\frac{1}{16}$
$\frac{1}{16}$
$\frac{1}{16}$
$\frac{1}{16}$
$\frac{1}{16}$
$\frac{1}{16}$
$\frac{1}{16}$
$\frac{1}{16}$
$\frac{1}{16}$
$\frac{1}{16}$
$\frac{1}{16}$
$\frac{1}{16}$
$\frac{1}{16}$
$\frac{1}{16}$
$\frac{1}{16}$
$\frac{1}{16}$
$\frac{1}{16}$
$\frac{1}{16}$
$\frac{1}{16}$
$\frac{1}{16}$
$\frac{1}{16}$
$\frac{1}{16}$
$\frac{1}{16}$
$\frac{1}{16}$
$\frac{1}{16}$
$\frac{1}{16}$
$\frac{1}{16}$
$\frac{1}{16}$
$\frac{1}{16}$
$\frac{1}{16}$
$\frac{1}{16}$
$\frac{1}{16}$
$\frac{1}{16}$
$\frac{1}{16}$
$\frac{1}{16}$
$\frac{1}{16}$
$\frac{1}{16}$
$\frac{1}{16}$
$\frac{1}{16}$
$\frac{1}{16}$
$\frac{1}{16}$
$\frac{1}{16}$
$\frac{1}{16}$
$\frac{1}{16}$
$\frac{1}{16}$
$\frac{1}{16}$
$\frac{1}{16}$
$\frac{1}{16}$
$\frac{1}{16}$
$\frac{1}{16}$
$\frac{1}{16}$
$\frac{1}{16}$ | the degree of development of the
$\frac{\text{terretopment}}{Development}$ Total
$\frac{\text{terretopment}}{Countres}$ Total
$\frac{1}{2}$ $\frac{3}{36}$
have an expected frequency of less
have an expected frequency of less
uency less than one so χ^2 is not
uency less than one so χ^2 is not
$\frac{1}{16}$ $\frac{1}{40}$
$\frac{1}{16}$ $\frac{1}{23}$
$\frac{1}{14}$ $\frac{23}{45}$
$\frac{1}{12}$
$\frac{1}{12}$ $\frac{23}{12}$
$\frac{1}{12}$ $\frac{1}{23}$
$\frac{1}{12}$ $\frac{1}{23}$
$\frac{1}{12}$ $\frac{1}{23}$
$\frac{1}{12}$ $\frac{1}{23}$
$\frac{1}{12}$ $\frac{1}{23}$
$\frac{1}{23}$
$\frac{1}{23}$
$\frac{1}{23}$
$\frac{1}{23}$
$\frac{1}{23}$
$\frac{1}{23}$
$\frac{1}{23}$
$\frac{1}{23}$
$\frac{1}{23}$
$\frac{1}{23}$
$\frac{1}{23}$
$\frac{1}{23}$
$\frac{1}{23}$
$\frac{1}{23}$
$\frac{1}{23}$
$\frac{1}{23}$
$\frac{1}{23}$
$\frac{1}{23}$
$\frac{1}{23}$
$\frac{1}{23}$
$\frac{1}{23}$
$\frac{1}{23}$
$\frac{1}{23}$
$\frac{1}{23}$
$\frac{1}{23}$
$\frac{1}{23}$
$\frac{1}{23}$
$\frac{1}{23}$
$\frac{1}{23}$
$\frac{1}{23}$
$\frac{1}{23}$
$\frac{1}{23}$
$\frac{1}{23}$
$\frac{1}{23}$
$\frac{1}{23}$
$\frac{1}{23}$
$\frac{1}{23}$
$\frac{1}{23}$
$\frac{1}{23}$
$\frac{1}{23}$
$\frac{1}{23}$
$\frac{1}{23}$
$\frac{1}{23}$
$\frac{1}{23}$
$\frac{1}{23}$
$\frac{1}{23}$
$\frac{1}{23}$
$\frac{1}{23}$
$\frac{1}{23}$
$\frac{1}{23}$
$\frac{1}{23}$
$\frac{1}{23}$
$\frac{1}{23}$
$\frac{1}{23}$
$\frac{1}{23}$
$\frac{1}{23}$
$\frac{1}{23}$
$\frac{1}{23}$
$\frac{1}{23}$
$\frac{1}{23}$
$\frac{1}{23}$
$\frac{1}{23}$
$\frac{1}{23}$
$\frac{1}{23}$
$\frac{1}{23}$
$\frac{1}{23}$
$\frac{1}{23}$
$\frac{1}{23}$
$\frac{1}{23}$
$\frac{1}{23}$
$\frac{1}{23}$
$\frac{1}{23}$
$\frac{1}{23}$
$\frac{1}{23}$
$\frac{1}{23}$
$\frac{1}{23}$
$\frac{1}{23}$
$\frac{1}{23}$
$\frac{1}{23}$
$\frac{1}{23}$
$\frac{1}{23}$
$\frac{1}{23}$
$\frac{1}{23}$
$\frac{1}{23}$
$\frac{1}{23}$
$\frac{1}{23}$
$\frac{1}{23}$
$\frac{1}{23}$
$\frac{1}{23}$
$\frac{1}{23}$
$\frac{1}{23}$
$\frac{1}{23}$
$\frac{1}{23}$
$\frac{1}{23}$
$\frac{1}{23}$
$\frac{1}{23}$
$\frac{1}{23}$
$\frac{1}{23}$
$\frac{1}{23}$
$\frac{1}{23}$
$\frac{1}{23}$
$\frac{1}{23}$
$\frac{1}{23}$
$\frac{1}{23}$
$\frac{1}{23}$
$\frac{1}{23}$
$\frac{1}{23}$
$\frac{1}{23}$
$\frac{1}{23}$
$\frac{1}{23}$
$\frac{1}{23}$
$\frac{1}{23}$
$\frac{1}{23}$
$\frac{1}{23}$
$\frac{1}{23}$
$\frac{1}{23}$
$\frac{1}{23}$
$\frac{1}{23}$
$\frac{1}{23}$
$\frac{1}{23}$
$\frac{1}{23}$
$\frac{1}{23}$
$\frac{1}{23}$
$\frac{1}{23}$
$\frac{1}{23}$
$\frac{1}{23}$
$\frac{1}{23}$
$\frac{1}{23}$
$\frac{1}{2$
 | the degree of development of the
$\frac{\text{terretopment}}{Development}$ Total
$\frac{\text{terretopment}}{Countres}$ Total
$\frac{1}{2}$ $\frac{3}{36}$
have an expected frequency of less
have an expected frequency of less
uency less than one so χ^2 is not
uency less than one so χ^2 is not
$\frac{1}{16}$ $\frac{1}{40}$
$\frac{1}{16}$ $\frac{1}{23}$
$\frac{1}{14}$ $\frac{23}{45}$
$\frac{1}{12}$
$\frac{1}{12}$ $\frac{23}{12}$
$\frac{1}{12}$ $\frac{1}{23}$
$\frac{1}{12}$ $\frac{1}{23}$
$\frac{1}{12}$ $\frac{1}{23}$
$\frac{1}{12}$ $\frac{1}{23}$
$\frac{1}{12}$ $\frac{1}{23}$
$\frac{1}{23}$
$\frac{1}{23}$
$\frac{1}{23}$
$\frac{1}{23}$
$\frac{1}{23}$
$\frac{1}{23}$
$\frac{1}{23}$
$\frac{1}{23}$
$\frac{1}{23}$
$\frac{1}{23}$
$\frac{1}{23}$
$\frac{1}{23}$
$\frac{1}{23}$
$\frac{1}{23}$
$\frac{1}{23}$
$\frac{1}{23}$
$\frac{1}{23}$
$\frac{1}{23}$
$\frac{1}{23}$
$\frac{1}{23}$
$\frac{1}{23}$
$\frac{1}{23}$
$\frac{1}{23}$
$\frac{1}{23}$
$\frac{1}{23}$
$\frac{1}{23}$
$\frac{1}{23}$
$\frac{1}{23}$
$\frac{1}{23}$
$\frac{1}{23}$
$\frac{1}{23}$
$\frac{1}{23}$
$\frac{1}{23}$
$\frac{1}{23}$
$\frac{1}{23}$
$\frac{1}{23}$
$\frac{1}{23}$
$\frac{1}{23}$
$\frac{1}{23}$
$\frac{1}{23}$
$\frac{1}{23}$
$\frac{1}{23}$
$\frac{1}{23}$
$\frac{1}{23}$
$\frac{1}{23}$
$\frac{1}{23}$
$\frac{1}{23}$
$\frac{1}{23}$
$\frac{1}{23}$
$\frac{1}{23}$
$\frac{1}{23}$
$\frac{1}{23}$
$\frac{1}{23}$
$\frac{1}{23}$
$\frac{1}{23}$
$\frac{1}{23}$
$\frac{1}{23}$
$\frac{1}{23}$
$\frac{1}{23}$
$\frac{1}{23}$
$\frac{1}{23}$
$\frac{1}{23}$
$\frac{1}{23}$
$\frac{1}{23}$
$\frac{1}{23}$
$\frac{1}{23}$
$\frac{1}{23}$
$\frac{1}{23}$
$\frac{1}{23}$
$\frac{1}{23}$
$\frac{1}{23}$
$\frac{1}{23}$
$\frac{1}{23}$
$\frac{1}{23}$
$\frac{1}{23}$
$\frac{1}{23}$
$\frac{1}{23}$
$\frac{1}{23}$
$\frac{1}{23}$
$\frac{1}{23}$
$\frac{1}{23}$
$\frac{1}{23}$
$\frac{1}{23}$
$\frac{1}{23}$
$\frac{1}{23}$
$\frac{1}{23}$
$\frac{1}{23}$
$\frac{1}{23}$
$\frac{1}{23}$
$\frac{1}{23}$
$\frac{1}{23}$
$\frac{1}{23}$
$\frac{1}{23}$
$\frac{1}{23}$
$\frac{1}{23}$
$\frac{1}{23}$
$\frac{1}{23}$
$\frac{1}{23}$
$\frac{1}{23}$
$\frac{1}{23}$
$\frac{1}{23}$
$\frac{1}{23}$
$\frac{1}{23}$
$\frac{1}{23}$
$\frac{1}{23}$
$\frac{1}{23}$
$\frac{1}{23}$
$\frac{1}{23}$
$\frac{1}{23}$
$\frac{1}{23}$
$\frac{1}{23}$
$\frac{1}{23}$
$\frac{1}{23}$
$\frac{1}{23}$
$\frac{1}{23}$
$\frac{1}{23}$
$\frac{1}{23}$
$\frac{1}{23}$
$\frac{1}{23}$
$\frac{1}{23}$
$\frac{1}{23}$
$\frac{1}{23}$
$\frac{1}{23}$
$\frac{1}{23}$
$\frac{1}{23}$
$\frac{1}{23}$
$\frac{1}{23}$
$\frac{1}{23}$
$\frac{1}{2$ | the degree of development of the
$\frac{\text{terretopment}}{Development}$ Total
$\frac{\text{terretopment}}{Countres}$ Total
$\frac{1}{2}$ $\frac{3}{36}$
have an expected frequency of less
have an expected frequency of less
uency less than one so χ^2 is not
uency less than one so χ^2 is not
$\frac{1}{16}$ $\frac{1}{40}$
$\frac{1}{16}$ $\frac{1}{23}$
$\frac{1}{14}$ $\frac{23}{45}$
$\frac{1}{12}$
$\frac{1}{12}$ $\frac{23}{12}$
$\frac{1}{12}$ $\frac{1}{23}$
$\frac{1}{12}$ $\frac{1}{23}$
$\frac{1}{12}$ $\frac{1}{23}$
$\frac{1}{12}$ $\frac{1}{23}$
$\frac{1}{12}$ $\frac{1}{23}$
$\frac{1}{23}$
$\frac{1}{23}$
$\frac{1}{23}$
$\frac{1}{23}$
$\frac{1}{23}$
$\frac{1}{23}$
$\frac{1}{23}$
$\frac{1}{23}$
$\frac{1}{23}$
$\frac{1}{23}$
$\frac{1}{23}$
$\frac{1}{23}$
$\frac{1}{23}$
$\frac{1}{23}$
$\frac{1}{23}$
$\frac{1}{23}$
$\frac{1}{23}$
$\frac{1}{23}$
$\frac{1}{23}$
$\frac{1}{23}$
$\frac{1}{23}$
$\frac{1}{23}$
$\frac{1}{23}$
$\frac{1}{23}$
$\frac{1}{23}$
$\frac{1}{23}$
$\frac{1}{23}$
$\frac{1}{23}$
$\frac{1}{23}$
$\frac{1}{23}$
$\frac{1}{23}$
$\frac{1}{23}$
$\frac{1}{23}$
$\frac{1}{23}$
$\frac{1}{23}$
$\frac{1}{23}$
$\frac{1}{23}$
$\frac{1}{23}$
$\frac{1}{23}$
$\frac{1}{23}$
$\frac{1}{23}$
$\frac{1}{23}$
$\frac{1}{23}$
$\frac{1}{23}$
$\frac{1}{23}$
$\frac{1}{23}$
$\frac{1}{23}$
$\frac{1}{23}$
$\frac{1}{23}$
$\frac{1}{23}$
$\frac{1}{23}$
$\frac{1}{23}$
$\frac{1}{23}$
$\frac{1}{23}$
$\frac{1}{23}$
$\frac{1}{23}$
$\frac{1}{23}$
$\frac{1}{23}$
$\frac{1}{23}$
$\frac{1}{23}$
$\frac{1}{23}$
$\frac{1}{23}$
$\frac{1}{23}$
$\frac{1}{23}$
$\frac{1}{23}$
$\frac{1}{23}$
$\frac{1}{23}$
$\frac{1}{23}$
$\frac{1}{23}$
$\frac{1}{23}$
$\frac{1}{23}$
$\frac{1}{23}$
$\frac{1}{23}$
$\frac{1}{23}$
$\frac{1}{23}$
$\frac{1}{23}$
$\frac{1}{23}$
$\frac{1}{23}$
$\frac{1}{23}$
$\frac{1}{23}$
$\frac{1}{23}$
$\frac{1}{23}$
$\frac{1}{23}$
$\frac{1}{23}$
$\frac{1}{23}$
$\frac{1}{23}$
$\frac{1}{23}$
$\frac{1}{23}$
$\frac{1}{23}$
$\frac{1}{23}$
$\frac{1}{23}$
$\frac{1}{23}$
$\frac{1}{23}$
$\frac{1}{23}$
$\frac{1}{23}$
$\frac{1}{23}$
$\frac{1}{23}$
$\frac{1}{23}$
$\frac{1}{23}$
$\frac{1}{23}$
$\frac{1}{23}$
$\frac{1}{23}$
$\frac{1}{23}$
$\frac{1}{23}$
$\frac{1}{23}$
$\frac{1}{23}$
$\frac{1}{23}$
$\frac{1}{23}$
$\frac{1}{23}$
$\frac{1}{23}$
$\frac{1}{23}$
$\frac{1}{23}$
$\frac{1}{23}$
$\frac{1}{23}$
$\frac{1}{23}$
$\frac{1}{23}$
$\frac{1}{23}$
$\frac{1}{23}$
$\frac{1}{23}$
$\frac{1}{23}$
$\frac{1}{23}$
$\frac{1}{23}$
$\frac{1}{23}$
$\frac{1}{23}$
$\frac{1}{23}$
$\frac{1}{23}$
$\frac{1}{23}$
$\frac{1}{23}$
$\frac{1}{2$ | the degree of development of the
$\frac{\text{terretopment}}{Development}$ Total
$\frac{\text{terretopment}}{Countres}$ Total
$\frac{1}{2}$ $\frac{3}{36}$
have an expected frequency of less
have an expected frequency of less
uency less than one so χ^2 is not
uency less than one so χ^2 is not
$\frac{1}{16}$ $\frac{1}{40}$
$\frac{1}{16}$ $\frac{1}{23}$
$\frac{1}{14}$ $\frac{23}{45}$
$\frac{1}{12}$
$\frac{1}{12}$ $\frac{23}{12}$
$\frac{1}{12}$ $\frac{1}{23}$
$\frac{1}{12}$ $\frac{1}{23}$
$\frac{1}{12}$ $\frac{1}{23}$
$\frac{1}{12}$ $\frac{1}{23}$
$\frac{1}{12}$ $\frac{1}{23}$
$\frac{1}{23}$
$\frac{1}{23}$
$\frac{1}{23}$
$\frac{1}{23}$
$\frac{1}{23}$
$\frac{1}{23}$
$\frac{1}{23}$
$\frac{1}{23}$
$\frac{1}{23}$
$\frac{1}{23}$
$\frac{1}{23}$
$\frac{1}{23}$
$\frac{1}{23}$
$\frac{1}{23}$
$\frac{1}{23}$
$\frac{1}{23}$
$\frac{1}{23}$
$\frac{1}{23}$
$\frac{1}{23}$
$\frac{1}{23}$
$\frac{1}{23}$
$\frac{1}{23}$
$\frac{1}{23}$
$\frac{1}{23}$
$\frac{1}{23}$
$\frac{1}{23}$
$\frac{1}{23}$
$\frac{1}{23}$
$\frac{1}{23}$
$\frac{1}{23}$
$\frac{1}{23}$
$\frac{1}{23}$
$\frac{1}{23}$
$\frac{1}{23}$
$\frac{1}{23}$
$\frac{1}{23}$
$\frac{1}{23}$
$\frac{1}{23}$
$\frac{1}{23}$
$\frac{1}{23}$
$\frac{1}{23}$
$\frac{1}{23}$
$\frac{1}{23}$
$\frac{1}{23}$
$\frac{1}{23}$
$\frac{1}{23}$
$\frac{1}{23}$
$\frac{1}{23}$
$\frac{1}{23}$
$\frac{1}{23}$
$\frac{1}{23}$
$\frac{1}{23}$
$\frac{1}{23}$
$\frac{1}{23}$
$\frac{1}{23}$
$\frac{1}{23}$
$\frac{1}{23}$
$\frac{1}{23}$
$\frac{1}{23}$
$\frac{1}{23}$
$\frac{1}{23}$
$\frac{1}{23}$
$\frac{1}{23}$
$\frac{1}{23}$
$\frac{1}{23}$
$\frac{1}{23}$
$\frac{1}{23}$
$\frac{1}{23}$
$\frac{1}{23}$
$\frac{1}{23}$
$\frac{1}{23}$
$\frac{1}{23}$
$\frac{1}{23}$
$\frac{1}{23}$
$\frac{1}{23}$
$\frac{1}{23}$
$\frac{1}{23}$
$\frac{1}{23}$
$\frac{1}{23}$
$\frac{1}{23}$
$\frac{1}{23}$
$\frac{1}{23}$
$\frac{1}{23}$
$\frac{1}{23}$
$\frac{1}{23}$
$\frac{1}{23}$
$\frac{1}{23}$
$\frac{1}{23}$
$\frac{1}{23}$
$\frac{1}{23}$
$\frac{1}{23}$
$\frac{1}{23}$
$\frac{1}{23}$
$\frac{1}{23}$
$\frac{1}{23}$
$\frac{1}{23}$
$\frac{1}{23}$
$\frac{1}{23}$
$\frac{1}{23}$
$\frac{1}{23}$
$\frac{1}{23}$
$\frac{1}{23}$
$\frac{1}{23}$
$\frac{1}{23}$
$\frac{1}{23}$
$\frac{1}{23}$
$\frac{1}{23}$
$\frac{1}{23}$
$\frac{1}{23}$
$\frac{1}{23}$
$\frac{1}{23}$
$\frac{1}{23}$
$\frac{1}{23}$
$\frac{1}{23}$
$\frac{1}{23}$
$\frac{1}{23}$
$\frac{1}{23}$
$\frac{1}{23}$
$\frac{1}{23}$
$\frac{1}{23}$
$\frac{1}{23}$
$\frac{1}{23}$
$\frac{1}{23}$
$\frac{1}{23}$
$\frac{1}{23}$
$\frac{1}{23}$
$\frac{1}{23}$
$\frac{1}{23}$
$\frac{1}{2$ | the degree of development of the
$\frac{\text{terretopment}}{Development}$ Total
$\frac{\text{terretopment}}{Countres}$ Total
$\frac{1}{2}$ $\frac{3}{36}$
have an expected frequency of less
have an expected frequency of less
uency less than one so χ^2 is not
uency less than one so χ^2 is not
$\frac{1}{16}$
$\frac{1}{40}$
$\frac{1}{16}$ $\frac{1}{23}$
$\frac{1}{14}$ $\frac{23}{45}$
$\frac{1}{12}$
$\frac{1}{12}$ $\frac{23}{12}$
$\frac{1}{12}$ $\frac{1}{23}$
$\frac{1}{12}$ $\frac{1}{23}$
$\frac{1}{12}$ $\frac{1}{23}$
$\frac{1}{12}$ $\frac{1}{23}$
$\frac{1}{12}$ $\frac{1}{23}$
$\frac{1}{23}$
$\frac{1}{23}$
$\frac{1}{23}$
$\frac{1}{23}$
$\frac{1}{23}$
$\frac{1}{23}$
$\frac{1}{23}$
$\frac{1}{23}$
$\frac{1}{23}$
$\frac{1}{23}$
$\frac{1}{23}$
$\frac{1}{23}$
$\frac{1}{23}$
$\frac{1}{23}$
$\frac{1}{23}$
$\frac{1}{23}$
$\frac{1}{23}$
$\frac{1}{23}$
$\frac{1}{23}$
$\frac{1}{23}$
$\frac{1}{23}$
$\frac{1}{23}$
$\frac{1}{23}$
$\frac{1}{23}$
$\frac{1}{23}$
$\frac{1}{23}$
$\frac{1}{23}$
$\frac{1}{23}$
$\frac{1}{23}$
$\frac{1}{23}$
$\frac{1}{23}$
$\frac{1}{23}$
$\frac{1}{23}$
$\frac{1}{23}$
$\frac{1}{23}$
$\frac{1}{23}$
$\frac{1}{23}$
$\frac{1}{23}$
$\frac{1}{23}$
$\frac{1}{23}$
$\frac{1}{23}$
$\frac{1}{23}$
$\frac{1}{23}$
$\frac{1}{23}$
$\frac{1}{23}$
$\frac{1}{23}$
$\frac{1}{23}$
$\frac{1}{23}$
$\frac{1}{23}$
$\frac{1}{23}$
$\frac{1}{23}$
$\frac{1}{23}$
$\frac{1}{23}$
$\frac{1}{23}$
$\frac{1}{23}$
$\frac{1}{23}$
$\frac{1}{23}$
$\frac{1}{23}$
$\frac{1}{23}$
$\frac{1}{23}$
$\frac{1}{23}$
$\frac{1}{23}$
$\frac{1}{23}$
$\frac{1}{23}$
$\frac{1}{23}$
$\frac{1}{23}$
$\frac{1}{23}$
$\frac{1}{23}$
$\frac{1}{23}$
$\frac{1}{23}$
$\frac{1}{23}$
$\frac{1}{23}$
$\frac{1}{23}$
$\frac{1}{23}$
$\frac{1}{23}$
$\frac{1}{23}$
$\frac{1}{23}$
$\frac{1}{23}$
$\frac{1}{23}$
$\frac{1}{23}$
$\frac{1}{23}$
$\frac{1}{23}$
$\frac{1}{23}$
$\frac{1}{23}$
$\frac{1}{23}$
$\frac{1}{23}$
$\frac{1}{23}$
$\frac{1}{23}$
$\frac{1}{23}$
$\frac{1}{23}$
$\frac{1}{23}$
$\frac{1}{23}$
$\frac{1}{23}$
$\frac{1}{23}$
$\frac{1}{23}$
$\frac{1}{23}$
$\frac{1}{23}$
$\frac{1}{23}$
$\frac{1}{23}$
$\frac{1}{23}$
$\frac{1}{23}$
$\frac{1}{23}$
$\frac{1}{23}$
$\frac{1}{23}$
$\frac{1}{23}$
$\frac{1}{23}$
$\frac{1}{23}$
$\frac{1}{23}$
$\frac{1}{23}$
$\frac{1}{23}$
$\frac{1}{23}$
$\frac{1}{23}$
$\frac{1}{23}$
$\frac{1}{23}$
$\frac{1}{23}$
$\frac{1}{23}$
$\frac{1}{23}$
$\frac{1}{23}$
$\frac{1}{23}$
$\frac{1}{23}$
$\frac{1}{23}$
$\frac{1}{23}$
$\frac{1}{23}$
$\frac{1}{23}$
$\frac{1}{23}$
$\frac{1}{23}$
$\frac{1}{23}$
$\frac{1}{23}$
$\frac{1}{2$ | the degree of development of the
<u>terretopment</u> Total
<u>Development</u> Total
<u>Development</u> Total
<u>Countres</u> 36
1 3 36
1 3 36
have an expected frequency of less
have an expected frequency of less
have an expected frequency of less
uency less than one so χ^2 is not
uency less than one so χ^2 is not
<u>uency less than one so χ^2 is not
<u>countres</u> 1 3
<u>respondent's home country</u>
<u>revelopment</u> Total
<u>Development</u>
<u>respondent's home country</u>
<u>tevelopment</u>
<u>rountres</u>
<u>respondent's home country</u>
<u>rountres</u>
<u>respondent's home country</u>
<u>rountres</u>
<u>rountres</u>
<u>rountres</u>
<u>rountres</u>
<u>rountres</u>
<u>rountres</u>
<u>rountres</u>
<u>rountres</u>
<u>rountres</u>
<u>rountres</u>
<u>rountres</u>
<u>rountres</u>
<u>rountres</u>
<u>rountres</u>
<u>rountres</u>
<u>rountres</u>
<u>rountres</u>
<u>rountres</u>
<u>rountres</u>
<u>rountres</u>
<u>rountres</u>
<u>rountres</u>
<u>rountres</u>
<u>rountres</u>
<u>rountres</u>
<u>rountres</u>
<u>rountres</u>
<u>rountres</u>
<u>rountres</u>
<u>rountres</u>
<u>rountres</u>
<u>rountres</u>
<u>rountres</u>
<u>rountres</u>
<u>rountres</u>
<u>rountres</u>
<u>rountres</u>
<u>rountres</u>
<u>rountres</u>
<u>rountres</u>
<u>rountres</u>
<u>rountres</u>
<u>rountres</u>
<u>rountres</u>
<u>rountres</u>
<u>rountres</u>
<u>rountres</u>
<u>rountres</u>
<u>rountres</u>
<u>rountres</u>
<u>rountres</u>
<u>rountres</u>
<u>rountres</u>
<u>rountres</u>
<u>rountres</u>
<u>rountres</u>
<u>rountres</u>
<u>rountres</u>
<u>rountres</u>
<u>rountres</u>
<u>rountres</u>
<u>rountres</u>
<u>rountres</u>
<u>rountres</u>
<u>rountres</u>
<u>rountres</u>
<u>rountres</u>
<u>rountres</u>
<u>rountres</u>
<u>rountres</u>
<u>rountres</u>
<u>rountres</u>
<u>rountres</u>
<u>rountres</u>
<u>rountres</u>
<u>rountres</u>
<u>rountres</u>
<u>rountres</u>
<u>rountres</u>
<u>rountres</u>
<u>rountres</u>
<u>rountres</u>
<u>rountres</u>
<u>rountres</u>
<u>rountres</u>
<u>rountres</u>
<u>rountres</u>
<u>rountres</u>
<u>rountres</u>
<u>rountres</u>
<u>rountres</u>
<u>rountres</u>
<u>rountres</u>
<u>rountres</u>
<u>rountres</u>
<u>rountres</u>
<u>rountres</u>
<u>rountres</u>
<u>rountres</u>
<u>rountres</u>
<u>rountres</u>
<u>rountres</u>
<u>rountres</u>
<u>rountres</u>
<u>rountres</u>
<u>rountres</u>
<u>rountres</u>
<u>rountres</u>
<u>rountres</u>
<u>rountres</u>
<u>rountres</u>
<u>rountres</u>
<u>rountres</u>
<u>rountres</u>
<u>rountres</u>
<u>rountres</u>
<u>rountres</u>
<u>rountres</u>
<u>rountres</u>
<u>rountres</u>
<u>rountres</u>
<u>rountres</u>
<u>rountres</u>
<u>rountres</u>
<u></u></u> | the degree of development of the
<u>terretopment</u> Total
<u>Development</u> Total
<u>Development</u> Total
<u>Countres</u> 36
1 3 36
1 3 36
have an expected frequency of less
have an expected frequency of less
have an expected frequency of less
uency less than one so χ^2 is not
uency less than one so χ^2 is not
<u>uency less than one so χ^2 is not
<u>countres</u> 1 3
<u>respondent's home country</u>
<u>revelopment</u> Total
<u>Development</u>
<u>respondent's home country</u>
<u>tevelopment</u>
<u>rountres</u>
<u>respondent's home country</u>
<u>rountres</u>
<u>respondent's home country</u>
<u>rountres</u>
<u>rountres</u>
<u>rountres</u>
<u>rountres</u>
<u>rountres</u>
<u>rountres</u>
<u>rountres</u>
<u>rountres</u>
<u>rountres</u>
<u>rountres</u>
<u>rountres</u>
<u>rountres</u>
<u>rountres</u>
<u>rountres</u>
<u>rountres</u>
<u>rountres</u>
<u>rountres</u>
<u>rountres</u>
<u>rountres</u>
<u>rountres</u>
<u>rountres</u>
<u>rountres</u>
<u>rountres</u>
<u>rountres</u>
<u>rountres</u>
<u>rountres</u>
<u>rountres</u>
<u>rountres</u>
<u>rountres</u>
<u>rountres</u>
<u>rountres</u>
<u>rountres</u>
<u>rountres</u>
<u>rountres</u>
<u>rountres</u>
<u>rountres</u>
<u>rountres</u>
<u>rountres</u>
<u>rountres</u>
<u>rountres</u>
<u>rountres</u>
<u>rountres</u>
<u>rountres</u>
<u>rountres</u>
<u>rountres</u>
<u>rountres</u>
<u>rountres</u>
<u>rountres</u>
<u>rountres</u>
<u>rountres</u>
<u>rountres</u>
<u>rountres</u>
<u>rountres</u>
<u>rountres</u>
<u>rountres</u>
<u>rountres</u>
<u>rountres</u>
<u>rountres</u>
<u>rountres</u>
<u>rountres</u>
<u>rountres</u>
<u>rountres</u>
<u>rountres</u>
<u>rountres</u>
<u>rountres</u>
<u>rountres</u>
<u>rountres</u>
<u>rountres</u>
<u>rountres</u>
<u>rountres</u>
<u>rountres</u>
<u>rountres</u>
<u>rountres</u>
<u>rountres</u>
<u>rountres</u>
<u>rountres</u>
<u>rountres</u>
<u>rountres</u>
<u>rountres</u>
<u>rountres</u>
<u>rountres</u>
<u>rountres</u>
<u>rountres</u>
<u>rountres</u>
<u>rountres</u>
<u>rountres</u>
<u>rountres</u>
<u>rountres</u>
<u>rountres</u>
<u>rountres</u>
<u>rountres</u>
<u>rountres</u>
<u>rountres</u>
<u>rountres</u>
<u>rountres</u>
<u>rountres</u>
<u>rountres</u>
<u>rountres</u>
<u>rountres</u>
<u>rountres</u>
<u>rountres</u>
<u>rountres</u>
<u>rountres</u>
<u>rountres</u>
<u>rountres</u>
<u>rountres</u>
<u>rountres</u>
<u>rountres</u>
<u>rountres</u>
<u>rountres</u>
<u>rountres</u>
<u>rountres</u>
<u>rountres</u>
<u>rountres</u>
<u>rountres</u>
<u>rountres</u>
<u>rountres</u>
<u>rountres</u>
<u>rountres</u>
<u>rountres</u>
<u>rountres</u>
<u>rountres</u>
<u>rountres</u>
<u>rountres</u>
<u></u></u> | the degree of development of the
<u>tevelopment</u> Total <u>bevelopment</u> Total <u>bevelopment</u> Total <u>countres</u> 36 <u>15 36 16 40</u>
have an expected frequency of less <u>1 3 36 16 40</u>
have an expected frequency of less than one so χ^2 is not there are supered and agricultural espondent's home country
<u>evelopment</u> Total <u>countries</u> <u>1 4 45 13 23 14 45 13 2005</u>
nonped as 'other views'. | the degree of development of the
<u>development</u> Total
<u>development</u> Total
<u>Development</u> Total
<u>Counties</u> 36
1 3 36
1 3 36 | the degree of development of the
tevelopment
<u>bevelopment</u> Total
<u>bevelopment</u> Total
<u>connrises</u> 36
<u>1 3 36
1 3 36
1 3 36
table
<u>connrises</u> 36
<u>1 3 36
1 3 36
1 3 36
<u>1 1 3 36 </u>
<u>1 1 3 37 </u>
<u>1 1 3 </u></u></u> | the degree of development of the
tevelopment
<u>bevelopment</u> Total
<u>bevelopment</u> Total
<u>bevelopment</u> Total
<u>commiss</u> 36
<u>1 3 36
1 4 0
1 1 3 36
1 </u> | the degree of development of the
<u>tereforment</u> Total <u>tereforment</u> Total <u>tereforment</u> Total <u>tereforment</u> Total <u>1 3 36 16 40</u>
<u>1 3 36 15 36 16 50 16 50 16 50 16 50 16 50 16 50 16 50 16 50 16 16 16 16 16 16 16 16 16 16 16 16 16 </u>
 | feretoryment Total $Developing$ $Total$ 15 36 15 36 10 1 10 1 10 1 10 1 10 1 10 1 10 1 10 1 10 1 10 1 10 1 10 2 10 22 14 45 14 45 0.05 0.05 | development Total $Developming Total Developming Total 15 36 15 36 15 40 have an expected frequency of less hency less than one so \chi^2 is not espondent's home country eveloping 7 23 14 23 14 23 14 23 14 23 14 23 14 23 0.05 $ | development Total Development Total $Developing$ Total $Countries$ 36 15 36 15 36 16 40 have an expected frequency of less have an expected frequency of less have an expected frequency of less uency less than one so χ^2 is not uency less than one so χ^2 is not espondent's home country $eveloping$ 7 23 14 23 14 23 14 23 14 23 14 45 0.05
 | tereforment Total $Development 15 36 15 36 1 15 36 1 10 1 3 10 1 3 10 1 3 10 1 3 10 1 3 10 1 3 10 1 3 10 1 1 10 10 10 10 10 10 10 10 10 10 10 10 14 22 14 14 22 14 14 45 0.05 $ | |
| of development
Developming Total
Countries 17
8 17
1 10
14 44
 | of development
Developming Total
Countries 17
5 17
8 17
1 10
14 44
 | of development
Developing Total
Countries 17
8 17
1 10
14 44

 | of development
Development
Countries Total
5 17
8 17
1 10
14 44
 | of development
Developing Total
Countries 17
8 17
1 10
14 44
 | of development
Development
Countries Total
8 17
8 17
1 10
 | of development
Development
Countries Total
5 17
8 17
 | of development
Development
Countries
5 17 | Degree of development Developed Developing Countries Countries Agree with a) 20 8 Other views 9 6 | Degree of development Development Development Development Agree with a) 20 B Other views 9
 | S Descrete of development Deceloped Development Developed Developing Agree with a) 20 8 Other views 9 6 | is not | of less
 | of less | of less
is not
 | of less
is not | of less
is not | of less
 | of less | is not

 | of less
is not
 | is not the second | of the | is not the second | f the liss in ot
 | of tes
is not | of tes
is not | of less
not
 | of less
is not | of tes
is not | of the
 | is not the second | is not | of the second seco | of less
is not | of less
is not
 | of less
is not | of less
is not | is not the
 | is not the second secon | is not the second secon | is not the second secon | is not the second secon | is not the second secon | e t teres de la companya de la companya
E companya de la companya | e t teres de la companya de la companya
E companya de la companya
 | of less
1 of less | of less
of less | of less
of less
 | of less
of less | of less
is not | is not
 | of less
is not | of less | is not
 | |
| of development
Development
Countries
1 10
14 44
 | of development
Development
Countries
1
1
1
14
14
14
 | of development
Development
Countries
5 17
8 17
1 10
14 44

 | of development
Development
Countries
17
8 17
1 10
14 44
 | of development
Development
Countries
8 17
8 17
1 10
14 44
 | of development
Development
Countries
8 17
8 17
1 10
1 40
 | of development
Development
Countries
8 17
8 17
 | of development
Development
Countries
5 17 | Degree of development Developed Developing Countries Countries Agree with a) 20 8 | 45 Degree of development
Developed Developing
Countries Countries Countries
Agree with a) 20 8
 | 45
45
Degree of development
Developed Developing
Agree with a) 20 8
Agree with a) 20 8 | of less
is not | is not
 | of less | of less
is not
 | of less
is not | of less
is not | is not
 | of less
is not | of less

 | of less
is not
 | of the | of tes
of less | of the
 | of less
of less | of less | of less | of less
 | of less | of less
 | of tes
of less | of the | of the
 | of less
of less | of less
is not | of less
is not | of less
is not
 | of less
is not | of less
is not | of less
is not
 | of less
is not | of less
is not | of less
is not
 | of less
is not | is not | is not
 | is not | is not | is not
 | is not | is not | of less
 | of less
is not | of less
is not
 | of less | |
| asurement and the degree of
of development
Countries Total
S 17
1 10
14 44
 | asurement and the degree of
<u>of development</u>
<u>Countries</u>
17
8
17
1 10
14 44
 | asurement and the degree of
of development
Developing
Countries
1
1
1
1
1
1
1
1
1
1
1
1
1

 | asurement and the degree of
<i>af development</i>
<i>Developing</i>
<i>Countries</i>
17
8
17
1 10
14 44
 | asurement and the degree of
of development
Countries
1
1
1
1
1
1
1
1
1
1
1
1
1
 | asurement and the degree of
<i>af development</i>
<i>Developing</i>
<i>Countries</i>
1
1
1
1
1
1
1
1
1
1
1
1
1
 | asurement and the degree of
<i>af development</i>
<i>Developing</i>
<i>Countries</i>
17
8
17
9
17
 | asurement and the degree of
of development
Countries Total
5 17 | Degree of development Developed Developing Countries Countries Agree with a) 20 | 45 Degree of development
Developed Developing
Agree with a) 20 8
 | 45
45
Degree of development
Developed Developing
Countries Countries
Agree with a) 20 8 | of less
is not | of less
 | of less | of less
is not
 | of less
is not | of less
is not | of less
is not
 | of less | is not

 | of less
is not
 | is not | is not | is not
 | of less
is not | is not | is not | is not
 | of less
is not | is not
 | is not | is not | of the
 | of less
is not | of less
is not | of less
is not | of less
is not
 | of less
is not | of less
field | of less
of less
 | of less
of less | of less
of less
 | of less
of less | of less
of less | of less
is not
 | of less
is not | is not | is not
 | of less | is not | |
| asurement and the degree of
of development
Developming Total
Countries Total
8 17
1 10
14 44
 | asurement and the degree of
<i>of development</i>
<i>Developing</i>
<i>Countries</i>
1
1
1
1
1
1
1
1
1
1
1
1
1
 | asurement and the degree of
<i>of development</i>
<i>Developing</i>
<i>Contries</i>
1
1
1
1
1
1
1
1
1
1
1
1
1

 | asurement and the degree of
<i>of development</i>
<i>Developing</i>
<i>Countries</i>
1
1
1
1
1
1
1
1
1
1
1
1
1
 | asurement and the degree of
<i>of development</i>
<i>Developing</i>
<i>Countries</i>
<i>S</i>
17
8
17
14
14
14
14
14
14
14
14
14
14
 | asurement and the degree of
<i>of development</i>
<i>Developing</i>
<i>Countries</i>
<i>S</i>
<i>1</i>
<i>1</i>
<i>1</i>
<i>1</i>
<i>1</i>
<i>1</i>
<i>1</i>
<i>1</i>
 | asurement and the degree of
<i>of development</i>
<i>Developing</i>
<i>Countries</i>
<i>S</i>
17
8
17
17
17
17
17
17
17
17
17
17
 | asurement and the degree of
of development
Countries Total
5 17 | Degree of development
Developed Developing
Countries Countries | 45 Degree of development
Developed Developing
Countries Countries
 | 45 Tespondent's nome country
Degree of development
Developed Developing
Countries Countries | of less
is not | is not
 | of less | of less
is not
 | of less
is not | of less
is not | is not
 | of less
is not | is not

 | of less
is not
 | of less
of less | of less | of less
of less
 | of tes
of less | of less | of less | of less
 | of less | of less
 | of less | of less
of less | of less
is not
 | of less
of less | of less
of less | of less
is not | of less
is not
 | of less
is not | of less
is not | is not
 | is not | is not | is not
 | is not | f the list of less | f the list of less
 | is not is the second se | is not the second secon | is not | is not
 | is not | is not | of less
 | of less | of less
 | |
| asurement and the degree of
asurement and the degree of
<i>of development</i>
<i>Development</i>
<i>Countries</i>
<i>S</i>
17
8
17
8
17
1
1 10
 | asurement and the degree of
asurement and the degree of
<u>of development</u>
<u>Development</u>
<u>Countries</u>
17
8
17
8
17
1
1
10
 | 0.05
asurement and the degree of
<u>of development</u>
Countries
17
8
17
1
1
1
1
1
1
1
1
1

 | 0.05
asurement and the degree of
<u>of development</u>
Development
Countries
1
1
1
1
1
1
1
1
1
1
1
1
1
1
1
1
1
1
1
 | 0.05
asurement and the degree of
asurement
<i>Development</i>
<i>Countries</i>
17
8
17
1
1
1
1
1
1
1
1
1
1
 | 0.05
asurement and the degree of
<u>of development</u>
Development
Countries
1
1
1
1
1
1
1
1
1
1
1
1
1
1
1
1
1
1
1
 | oud
Bsurement and the degree of
astrement
Development
Countries
17
5
17
5
17
17
17
17
 | 0.05
Bsurement and the degree of
afdevelopment
Development
Countries
5 17 | Degree of development | 45 Degree of development
Developed Developing
 | 45
Degree of development
Developed Development
Developed Development | of Tess
is not | of less
is not
 | of less | of less
is not
 | of less | of less
is not | of less
 | of less | of less

 | of the
 | of the | of less
is not | of the
 | of the | of less
is not | of less
is not | of the
 | of less
is not | of less
is not
 | of less
is not | of the | of tes
is not
 | of less
is not | of the | of the | of the
 | of the | of less is not | of less ind
 | of less
is not | of less
is not | of less
is not
 | of less
is not | of less
field
 | of less
f | of less
is not | of less
is not
 | of Tess
in ot | of less
is not | of less
is not
 | |
| $\chi^{2} = 0.010; df = 1; \rho > 0.05$
Reliability of fair value measurement and the degree of
respondent's home country
$\frac{Degree of development}{Development}$ Total
$\frac{Development}{Countries}$ Total
$\frac{12}{9}$ $\frac{5}{8}$ $\frac{17}{17}$
$\frac{9}{9}$ $\frac{1}{1}$ $\frac{10}{10}$
 | 0.05
asurement and the degree of
<u>of development</u>
<u>Countries</u>
1
1
1
1
1
1
1
1
1
1
1
1
1
1
1
1
1
1
1
 | 0.05
asurement and the degree of
<u>of development</u>
<u>Countries</u>
1 1 10
14 44

 | 0.05
asurement and the degree of
<u>of development</u>
<u>Countries</u>
1
1
1
1
1
1
1
1
1
 | 0.05
asurement and the degree of
<u>of development</u>
<u>Countries</u>
17
8
17
1
1
1
1
4
44
 | 0.05
asurement and the degree of
<u>of development</u>
<u>Development</u>
Countries
17
8
17
1
0
0
0
0
0
 | 0.05
asurement and the degree of
<u>of development</u>
<u>Countries</u>
17
8
17
8
17
 | 0.05
asurement and the degree of
of development
Countries
5
17 | Degree of development | 45 Degree of development
 | 45 respondent's nome country
45 Degree of development
Development | of less | of less
 | of less | of less
is not
 | of less
is not | of less | of less
is not
 | of less | is not

 | of less
is not
 | of the | is not | of the
 | of less
is not | is not | is not | of less
is not
 | of less
is not | is not
 | is not | of the | of the
 | of less
is not | of less
is not | of less
is not | of less
is not
 | of less
is not | of less
field | of less
fisher
fisher
field
 | of less
is not | of less
is not | of less
of less
 | of less
of less | of less
of less
 | of less
is not | of less
is not | is not
 | of less | of less | is not
 | |
| rouped as 'other views'.
0.05
Burrement and the degree of
as urrelating Total
Countries Total
8 17
8 17
1 10
 | rouped as 'other views'.
0.05
asurement and the degree of
asurement and the degree of
<i>a development</i>
<i>Development</i>
<i>Countries</i>
1 1 10
14 44
 | rouped as 'other views'.
0.05
asurement and the degree of
asurement
and the degree of
asurement
and the degree of
asurement
bereforment
bereforment
bereforment
bereforment
bereforment
bereforment
bereforment
bereforment
bereforment
bereforment
bereforment
bereforment
bereforment
bereforment
bereforment
bereforment
bereforment
bereforment
bereforment
bereforment
bereforment
bereforment
bereforment
bereforment
bereforment
bereforment
bereforment
bereforment
bereforment
bereforment
bereforment
bereforment
bereforment
bereforment
bereforment
bereforment
bereforment
bereforment
bereforment
bereforment
bereforment
bereforment
bereforment
bereforment
bereforment
bereforment
bereforment
bereforment
bereforment
bereforment
bereforment
bereforment
bereforment
bereforment
bereforment
bereforment
bereforment
bereforment
bereforment
bereforment
bereforment
bereforment
bereforment
bereforment
bereforment
bereforment
bereforment
bereforment
bereforment
bereforment
bereforment
bereforment
bereforment
bereforment
bereforment
bereforment
bereforment
bereforment
bereforment
bereforment
bereforment
bereforment
bereforment
bereforment
bereforment
bereforment
bereforment
bereforment
bereforment
bereforment
bereforment
bereforment
bereforment
bereforment
bereforment
bereforment
bereforment
bereforment
bereforment
bereforment
bereforment
bereforment
bereforment
bereforment
bereforment
bereforment
bereforment
bereforment
bereforment
bereforment
bereforment
bereforment
bereforment
bereforment
bereforment
bereforment
bereforment
bereforment
bereforment
bereforment
bereforment
bereforment
bereforment
bereforment
bereforment
bereforment
bereforment

 | rouped as 'other views'.
0.05
asurement and the degree of
<u>asure lopment</u>
<u>Development</u>
<u>Countries</u>
1 10
14 44
 | rouped as 'other views'.
0.05
asurement and the degree of
<u>asurement and the degree of</u>
<u>asurenent and the degree of</u>
<u>asurenent and the degree of</u>
<u>as 17</u>
be able of
countries
1
1
1
1
1
1
1
1
 | rouped as 'other views'.
0.05
0.05
<u>asurement and the degree of</u>
<u>asurent and the degree of</u>
<u>beretopment</u>
<u>Countries</u>
1
1
1
1
1
1
1
1
1
1
1
1
1
 | rouped as 'other views'.
0.05
asurement and the degree of
asurement and the degree of
<i>Development</i>
<i>Countries</i>
17
8
17
8
17
 | rouped as 'other views'.
0.05
asurement and the degree of
asurement Total
Countries Total
5 17 | | 31 14 45
 | Total 31 14 45 | of less
is not | is not
 | of less | of less
is not
 | of less
is not | of less
is not | of less
is not
 | of less
is not | is not

 | of less
is not
 | of less | of less | of less
 | of less | of less | of less | of less
 | of less | of less
 | of less | of less | of less
 | of less
is not | of less
is not | of less
is not | of less
is not
 | of less
is not | of less
is not | of less
is not
 | of less
is not | of less
is not | of less
is not
 | of less
is not | f the list of less | f the list of less
 | is not | is not the second | is not
 | is not | is not | of less
 | of less | of less
is not | of less
 | |
| rouped as 'other views'.
0.05
asurement and the degree of
asurement
Development
Countries
1
1
1
1
1
1
1
1
1
1
1
1
1
1
1
1
1
1
1
 | rouped as 'other views'.
0.05
asurement and the degree of
asurement
Development
Countries
1
1
1
1
44
44
 | rouped as 'other views'.
0.05
asurement and the degree of
asurement
Development
Countries
1
1
1
1
44

 | rouped as 'other views'.
0.05
asurement and the degree of
asurement
Development
Countries
1
1
1
1
1
4
4
4
 | rouped as 'other views'.
0.05
asurement and the degree of
asurement
Development
Countries
1
1
1
1
1
4
44
 | rouped as 'other views'.
0.05
asurement and the degree of
asurement
Development
Countries
8 17
8 17
1 10
10
 | rouped as 'other views'.
0.05
asurement and the degree of
asurentes
Development
Countries
5
17
8
17
8
17
 | rouped as 'other views'.
0.05
8.9. rement and the degree of
a <u>f development</u>
Countries Total | | 31 14 45
 | | of less
is not | of less
is not
 | of less
is not | of less
is not
 | of less | of less
is not | of less
 | of less | of less
is not

 | of less
is not
 | of less
is not | of less
is not | of less
is not
 | of less
is not | of less
is not | of less
is not | of the
 | of less
of less | of less
is not
 | of less
is not | of less
is not | of less in the second sec | of the
 | of the | of the | of the
 | of less
is not | of the | of the
 | of the | of the | of the
 | of the | is not | is not
 | of less in the second sec | of less in ot | of less
is not | of less ind
 | of less
is not | of less | of less
is not
 | of less
in ot | of less
 | |
| 7 22 14 45 rouped as 'other views'. 0.05 0.05 Bsurement and the degree of af development <i>Outries</i> 1 1 1 1 1
 | 7 22 14 45 rouped as 'other views'. 0.05 asurement and the degree of as under the degree of the second sec | 7 22 14 45 rouped as 'other views'. 0.05 asurement and the degree of asurement and the degree of <i>of development Outries</i> 1 1 1 1 1

 | 7 22 14 45 rouped as 'other views'. 0.05 0.05 asurement and the degree of asurement and the degree of <i>of development Outries</i> 1 1 1 1
 | 7 22 14 45 rouped as 'other views'. 0.05 0.05 asurement and the degree of asurement and the degree of <i>of development Countries</i> 1 1 1 1 1
 | 7 22 14 45 14 45 rouped as 'other views'. 0.05 0.05 asurement and the degree of asurement and the degree of <i>asurement Astronoming Astronoming</i> 1 1 1 1 1
 | 7 22 14 45 14 45 rouped as 'other views'. 0.05 0.05 0.05 asurement and the degree of 0.01 asurement and the degree of 0.01 <i>of development</i> Total 0 0 0 0 0 0 0 0 0 0 0 0 0 0 0 0 0 0 0 0 0 0 0 0 0 0 0 0
 | 7 22 14 45 rouped as 'other views'. 0.05 0.05 asurement and the degree of asurement and the degree of Countries 5 | 15 7 22 | |
 | of less
is not | is not
 | of less
is not | of less
is not
 | of less | of less
is not | of less
is not | of less
is not
 | of less

 | of less
of less | of the
 | of the | of the | of the
 | of the list not | of the list not | of less
 | of less | of the list not | of the
 | of the | of the | of the
 | of the | of less
is not | of less
is not
 | of less
of less | of less
is not | of less
is not
 | of less
is not | of less
is not | of less
is not
 | of less
is not | of less
is not | of less
is not
 | of less
is not | of less
is not | of less
is not
 | of less
is not | of iess
is not | of less
 | of less | of less | of less
 | |
| 7237221445iouped as 'other views'.0.050.05asurement and the degree of $of development$ $Other views$ $of development$ $of deve$
 | $\begin{array}{c ccccccccccccccccccccccccccccccccccc$
 | 7237221445iouped as 'other views'.0.050.05asurement and the degree of $of development$ $Contries$ $Contries$ 111<

 | 7237221445iouped as 'other views'.0.050.05asurement and the degree of $of development$ $Developing$ $Contries$ 111111444
 | 7237221445iouped as 'other views'.0.050.05asurement and the degree ofasurement and the degree of $contractscontractscontracts111$
 | 7 23 7 22 14 45 nouped as 'other views'. 0.05 0.05 asurement and the degree of of development Development 1 17 8 17 8 10
 | 7 23 7 22 14 45 nouped as 'other views'. 0.05 0.05 asurement and the degree of <i>other of development Development</i> 0.017 0.017
 | 7 23 7 22 14 45 rouped as 'other views'. 0.05 0.05 Bsurement and the degree of <i>af development Countries</i> 5 | 16 7 23
15 7 22 |
 | | of less
is not | of less
is not
 | of less
is not | of less
is not
 | of less | of less
is not | of less |
of less | of less

 | of the state of th | of the
 | of less
is not | of the | of less
is not
 | of the | of the | of the
 | of less
is not | of the | of less
is not
 | of the | of the | of less
is not
 | of the | of the | of the | of the state of th
 | of the liss not | of the sis not | of the sis not
 | of the sis not | of the sis not | of the sis not
 | of less
is not | of less
is not | of the since the | f the
of less
is not
 | f the liss not | of the list of the | of less is not
 | of less | of less
is not | of less
is not
 | of less | |
| Countries 7 23 7 23 14 32 14 45 100 17 100 17 11 10 14 44
 | Countries 7 23 1 22 14 45 14 45 100 17 11 10 12 17 13 17 14 44
 | Countries 7 23 7 22 14 45 14 45 rouped as 'other views'. 0.05 asurement and the degree of asurement and the degree of countries 0.17 1 1 1 1 1

 | Countries 7 23 7 22 14 45 14 45 100 45 101 10 14 44
 | Countries 23 7 23 1 22 14 45 10 22 11 22 12 25 13 45 14 45 15 17 16 17 17 17 14 44
 | Countries 23 7 23 7 22 14 45 14 45 0.05 0.05 8surement and the degree of 0.05 0.05 0.05 0.05 0.05 0.05 0.05 0.06 0.07 0.08 0.09 0.01 0.05 0.06 0.07 0.08 0.09 0.09 0.01 0.05 0.05 0.06 0.07 0.08 0.09 0.09 0.01 0.05 0.06 0.07 0.08 0.09 0.09 0.09 0.01 0.01 0.02 0.03 0.04 0.05 0.07 0.08 0.09 0.09 0.09 0.09 0.09 0.09 0.09 0.09 0.09 <td< td=""><td>Countries 23 7 23 1 22 14 45 16 45 17 22 18 Total 0.05 Total 0.05 Surement and the degree of 0.17 Development 17 S 17 S 17 17 8 17</td><td>Countries 23 7 23 1 22 14 45 15 45 16 45 17 22 18 1 10 1 10 1 10 1 11 5</td><td>Countries Countries 16 7 23 15 7 22</td><td>Countries Countries</td><td>Countries Countries</td><td>of less</td><td>is not</td><td>of less
is not</td><td>of less
is not</td><td>of less
is not</td><td>of less
is not</td><td>of less
is not</td><td>of less</td><td>of less</td><td>of less
is not</td><td>of the liss in ot</td><td>of the liss in ot</td><td>of the liss in ot</td><td>of the liss in the list of the</td><td>of tess
is not</td><td>of tess
is not</td><td>of the is not</td><td>of less
is not</td><td>of tess
is not</td><td>of the liss in ot</td><td>of the liss in ot</td><td>of the liss in ot</td><td>of less is not</td><td>of less is not</td><td>of the</td><td>of the</td><td>of less
is not</td><td>of the sismot</td><td>of the sismot</td><td>of less
is not</td><td>of less
is not</td><td>of less
is not</td><td>of less
is not</td><td>of less
is not</td><td>of less</td><td>of less</td><td>of less</td><td>of less</td></td<>
 | Countries 23 7 23 1 22 14 45 16 45 17 22 18 Total 0.05 Total 0.05 Surement and the degree of 0.17 Development 17 S 17 S 17 17 8 17
 | Countries 23 7 23 1 22 14 45 15 45 16 45 17 22 18 1 10 1 10 1 10 1 11 5 | Countries Countries 16 7 23 15 7 22 | Countries Countries | Countries Countries
 | of less | is not
 | of less
is not | of less
is not | of less
is not
 | of less
is not | of less
is not | of less
 | of less

 | of less
is not | of the liss in ot
 | of the liss in ot | of the liss in ot | of the liss in the list of the | of tess
is not
 | of tess
is not | of the is not | of less
is not
 | of tess
is not | of the liss in ot
 | of the liss in ot | of the liss in ot | of less is not | of less is not
 | of the | of the | of less
is not
 | of less
is not | of less
is not | of less
is not
 | of less
is not | of less
is not | of less
is not
 | of the sismot | of the sismot | of less
is not
 | of less
is not | of less
is not | of less
is not
 | of less
is not | of less | of less
 | of less | of less
 | |
| Developing Total Countries 23 7 23 7 22 14 45 nouped as 'other views'. 0.05 Burrement and the degree of a development Development 1 1 1 1 1 1 1 1
 | Developing Total Countries 23 7 23 7 23 1 22 14 45 nouped as 'other views'. 0.05 0.05 0.05 surement and the degree of <i>of development</i> Total <i>of development</i> Total 0.05 1 1 10 1 10 1 10
 | Developing Total Countries 23 7 23 7 23 1 22 14 45 nouped as 'other views'. 0.05 asurement and the degree of <i>of development Countries</i> 1 8 1 1 1 1

 | Developing Total Countries 23 7 23 7 23 1 22 14 45 nouped as 'other views'. 0.05 0.05 0.05 surement and the degree of <i>of development</i> Total <i>of development</i> Total 0.05 17 8 17 8 17 1 10 14 44
 | Developing Total Countries 23 7 23 1 22 14 45 rouped as 'other views'. 0.05 asurement and the degree of <i>of development Contries</i> 1 1 1 1 1 1 1 1 1 1
 | Developing Total Countries 23 7 23 1 22 14 45 14 45 15 45 16 45 17 22 14 45 15 45 16 45 17 22 0.05 asurement and the degree of asurement and the degree of Countries 1 17 8 17 1 10
 | Developing Total Countries 23 7 23 1 22 14 45 14 45 1005 22 0.05 9.05 asurement and the degree of of development Development 5 17 8 17
 | Developing Total
Countries 23
7 7 22
14 45
0.05
0.05
0.05
asurement and the degree of
asurement and the degree of
<i>of development</i> Total
Countries Total | Developed Developing Total
Countries Countries 23
16 7 23
15 7 22 | Developed Developing Total
Countries Countries 16
16 7 23
 | Developed Developing Total
Countries Countries 33 | of less
is not | of less
is not
 | of less
is not | of less
is not
 | of less
is not | of less
is not | of less
 | of less
is not | of less
is not

 | of less
is not
 | of the | of the size of test | of the
 | of the | of the size of less | of the size of less | of the size of less
 | of less | of the size of less
 | of the size of test | of the | of the
 | of less
is not | of the | of the | of the
 | of less
is not | of less
is not | of less
is not
 | of less
is not | of less
is not | of less
is not
 | of less
is not | of less
is not | of less
is not
 | of less
is not | of the sin ot | of the sin ot
 | f the
of less
is not | of less | of less
 | of less | of less
 | of less | |
| Intercontinue Total Developing Total Developing T 7 23 7 23 14 45 iouped as 'other views'. 0.05 asurement and the degree of 0.05 1 1 1 1 1 1 1
 | revelopment
Development
T
T
T
T
T
T
T
T
T
T
T
T
T
T
T
T
T
T
T
 | Intercontinue Total Development T T T

 | Intercontinue Total Developing Total Developing T 7 23 7 23 14 45 interviews'. 22 0.05 0.05 estructurent and the degree of 17 0.05 0.01 0.05 0.01 1 10 14 44
 | Intercontinue Total Development T T 23 T 22 Ide color 14 S 17 B 17 Ide contries 17 Ide det degree of 17
 | Intercontinue Total Development Total Development 14 23 T 23 14 T 22 14 T 22 23 Ide control 22 23 0.05 0.05 0.05 asurement and the degree of 0.05 Development Total 0 1 0 1 0 1
 | everopment
Development
T T 23
T 23
T 23
T 23
rouped as 'other views'.
0.05
0.05
0.05
0.05
0.05
0.05
0.05
0.05
0.05
0.05
0.05
0.05
0.05
0.05
0.05
0.05
0.05
0.05
0.05
0.05
0.05
0.05
0.05
0.05
0.05
0.05
0.05
0.05
0.05
0.05
0.05
0.05
0.05
0.05
0.05
0.05
0.05
0.05
0.05
0.05
0.05
0.05
0.05
0.05
0.05
0.05
0.05
0.05
0.05
0.05
0.05
0.05
0.05
0.05
0.05
0.05
0.05
0.05
0.05
0.05
0.05
0.05
0.05
0.05
0.05
0.05
0.05
0.05
0.05
0.05
0.05
0.05
0.05
0.05
0.05
0.05
0.05
0.05
0.05
0.05
0.05
0.05
0.05
0.05
0.05
0.05
0.05
0.05
0.05
0.05
0.05
0.05
0.05
0.05
0.05
0.05
0.05
0.05
0.05
0.05
0.05
0.05
0.05
0.05
0.05
0.05
0.05
0.05
0.05
0.05
0.05
0.05
0.05
0.05
0.05
0.05
0.05
0.05
0.05
0.05
0.05
0.05
0.05
0.05
0.05
0.05
0.05
0.05
0.05
0.05
0.05
0.05
0.05
0.05
0.05
0.05
0.05
0.05
0.05
0.05
0.05
0.05
0.05
0.05
0.05
0.05
0.05
0.05
0.05
0.05
0.05
0.05
0.05
0.05
0.05
0.05
0.05
0.05
0.05
0.05
0.05
0.05
0.05
0.05
0.05
0.05
0.05
0.05
0.05
0.05
0.05
0.05
0.05
0.05
0.05
0.05
0.05
0.05
0.05
0.05
0.05
0.05
0.05
0.05
0.05
0.05
0.05
0.05
0.05
0.05
0.05
0.05
0.05
0.05
0.05
0.05
0.05
0.05
0.05
0.05
0.05
0.05
0.05
0.05
0.05
0.05
0.05
0.05
0.05
0.05
0.05
0.05
0.05
0.05
0.05
0.05
0.05
0.05
0.05
0.05
0.05
0.05
0.05
0.05
0.05
0.05
0.05
0.05
0.05
0.05
0.05
0.05
0.05
0.05
0.05
0.05
0.05
0.05
0.05
0.05
0.05
0.05
0.05
0.05
0.05
0.05
0.05
0.05
0.05
0.05
0.05
0.05
0.05
0.05
0.05
0.05
0.05
0.05
0.05
0.05
0.05
0.05
0.05
0.05
0.05
0.05
0.05
0.05
0.05
0.05
0.05
0.05
0.05
0.05
0.05
0.05
0.05
0.05
0.05
0.05
0.05
0.05
0.05
0.05
0.05
0.05
0.05
0.05
0.05
0.05
0.05
0.05
0.05
0.05
0.05
0.05
0.05
0.05
0.05
0.05
0.05
0.05
0.05
0.05
0.05
0.05
0.05
0.05
0.05
0.05
0.05
0.05
0.05
0.05
0.05
0.05
0.05
0.05
0.05
0.05
0.05
0.05
0.05
0.05
0.05
0.05
0.05
0.05
0
 | Intervention Total Developming Total Development 23 1 23 1 23 14 45 14 45 0.05 0.05 surement and the degree of 0.05 0.01 0.05 0.05 0.05 0.05 0.05 0.01 0.05 0.01 0.05 0.01 0.05 0.01 0.05 0.01 0.05 0.01 0.05 0.01 0.05 0.01 0.05 0.02 0.05 0.05 | Development Total Developed Developing Total Countries Countries 1 16 7 23 15 7 22 | Degree of development
Developed Developing Total
Countries Countries 23
 | Degree of development
Developed Developing Total
Countries Countries 33 | of less
is not | of less
is not
 | of less
is not | of less
is not
 | of less
is not | of less
is not | of less
 | of less
is not | of less

 | of the liss not
 | of the liss not | of the sin not | of the liss not
 | of the sis not | of the since the | of the since the | of less is not | of less
 | of the since the | of the sin not | of the liss not
 | of the sis not | of the | of the liss not
 | of the liss not | of the liss not | of the liss not | of the list of the
 | of less is not | of less is not | of the since the
 | of less is not | of less is not | of less is not
 | of less is not | of less | of less
is not
 | of less
is not | of less | |
| development Total Developing Total Countries 23 7 23 7 22 14 45 0.05 0.05 surrement and the degree of 0.05 0.05 0.05 0.05 0.05 0.05 0.05 0.06 0.07 0.08 0.09 0.01 0.01 0.02 0.03 0.04 0.05 0.05 0.06 0.07 0.08 0.09 1 <
 | development Total Developing Total Countries 23 7 23 7 22 1 45 idevelopment 17 0.05 0.05 surrement and the degree of 0.05 17 8 17 8 17 1 10 1 44
 | development Total Developing Total Countries 23 7 23 7 22 1 45 rouped as 'other views'. 0.05 Burrennet and the degree of 0.05 1 0 5 17 8 17 8 1 1 1 1

 | development Total Developing Total Countries 23 7 23 7 22 1 45 rouped as 'other views'. 0.05 Burrennent and the degree of 0.05 0.05 0.05 0.05 0.05 0.05 0.05 0.05 0.05 0.05 0.06 0.07 0.08 0.09 0.01 0.01 0.02 0.03 0.04 0.05 0.05 0.06 0.07 0.08 0.09 1 1 1 1 1 1 1 1 1 1
 | development Total Developing Total Countries 23 7 23 7 22 14 45 nouped as 'other views'. 0.05 Buretent and the degree of <i>of development Countries</i> 17 28 17 29 17 8 17 8 17 8 17 8 17 10 14 44
 | development Total Developing Total Countries 23 7 23 7 22 14 45 nouped as 'other views'. 0.05 Buretent and the degree of <i>other views other views</i>
 | evelopment Total Developing Total Countries 23 7 23 14 45 14 45 10 22 14 45 0.05 0.05 Bsurement and the degree of 0.17 20 0.05 17 0.05 17 0.06 17 0.07 17
 | development Total Developing Total Countries 23 7 23 14 45 14 45 1005 0.05 asurement and the degree of 0.05 0.01 0.05 0.05 0.05 0.05 0.05 0.01 0.05 0.01 0.05 0.01 0.05 0.01 0.05 0.01 0.05 0.01 0.05 0.01 0.05 0.01 0.05 0.01 0.05 0.02 0.05 0.02 0.05 0.02 0.05 0.02 0.05 0.02 | Degree of development Developed Developing Countries Countries 16 7 23 15 7 22 | Degree of development Total Developed Developing Total Countries Countries 23 16 7 23
 | Degree of development Developed Developing Total Countries Countries Is 7 73 | of less
is not | of less
is not
 | of less
is not | of less
is not
 | of less
is not | of less
is not | of less
is not
 | of less | of less
is not

 | of less
is not
 | of the liss in the list of the | of the liss in the list of the | of the liss in the list of the | of the | of the liss in the list of the | of the liss in the list of the | of less
 | of the | of the liss in the list of the | of the liss in the list of the | of the liss
in the list of the | of the liss not | of less
is not | of less
is not
 | of the | of the | of less
is not | of less
is not
 | of less
is not | of less
is not | of less
is not
 | of less
is not | of less
is not | of less
is not
 | of less
is not | of iess
is not | of less
is not
 | of less
is not | of less
is not | of less
is not
 | of less
is not | of less
is not
 | of less | of less
is not | |
| expondent s nome country
evelopment
Development
Countries
T 23
T 23
T 23
rouped as 'other views'.
0.05
0.05
0.05
0.05
0.05
0.05
0.05
0.05
0.05
0.05
0.05
1.1
0.05
0.05
0.05
0.05
0.05
0.05
0.05
0.05
0.05
0.05
0.05
0.05
0.05
0.05
0.05
0.05
0.05
0.05
0.05
0.05
0.05
0.05
0.05
0.05
0.05
0.05
0.05
0.05
0.05
0.05
0.05
0.05
0.05
0.05
0.05
0.05
0.05
0.05
0.05
0.05
0.05
0.05
0.05
0.05
0.05
0.05
0.05
0.05
0.05
0.05
0.05
0.05
0.05
0.05
0.05
0.05
0.05
0.05
0.05
0.05
0.05
0.05
0.05
0.05
0.05
0.05
0.05
0.05
0.05
0.05
0.05
0.05
0.05
0.05
0.05
0.05
0.05
0.05
0.05
0.05
0.05
0.05
0.05
0.05
0.05
0.05
0.05
0.05
0.05
0.05
0.05
0.05
0.05
0.05
0.05
0.05
0.05
0.05
0.05
0.05
0.05
0.05
0.05
0.05
0.05
0.05
0.05
0.05
0.05
0.05
0.05
0.05
0.05
0.05
0.05
0.05
0.05
0.05
0.05
0.05
0.05
0.05
0.05
0.05
0.05
0.05
0.05
0.05
0.05
0.05
0.05
0.05
0.05
0.05
0.05
0.05
0.05
0.05
0.05
0.05
0.05
0.05
0.05
0.05
0.05
0.05
0.05
0.05
0.05
0.05
0.05
0.05
0.05
0.05
0.05
0.05
0.05
0.05
0.05
0.05
0.05
0.05
0.05
0.05
0.05
0.05
0.05
0.05
0.05
0.05
0.05
0.05
0.05
0.05
0.05
0.05
0.05
0.05
0.05
0.05
0.05
0.05
0.05
0.05
0.05
0.05
0.05
0.05
0.05
0.05
0.05
0.05
0.05
0.05
0.05
0.05
0.05
0.05
0.05
0.05
0.05
0.05
0.05
0.05
0.05
0.05
0.05
0.05
0.05
0.05
0.05
0.05
0.05
0.05
0.05
0.05
0.05
0.05
0.05
0.05
0.05
0.05
0.05
0.05
0.05
0.05
0.05
0.05
0.05
0.05
0.05
0.05
0.05
0.05
0.05
0.05
0.05
0.05
0.05
0.05
0.05
0.05
0.05
0.05
0.05
0.05
0.05
0.05
0.05
0.05
0.05
0.05
0.05
0.05
0.05
0.05
0.05
0.05
0.05
0.05
0.05
0.05
0.05
0.05
0.05
0.05
0.05
0.05
0.05
0.05
0.05
0.05
0.05
0.05
0.05
0.05
0.05
0.05
0.05
0.05
0.05
0.05
0.05
0.05
0.05
0.05
0.05
0.05
0.05
0.05
0.05
0.05
0.05
0.05
0.05
0.05
0.05
0.05
0.05
0.05
0.05
0.05
0.05
0.05
0.05
0.05
0.05
0.05
0.05
0.05
0.05
0.0
 | expondent 5 nonre country
evelopment
Development
T 23
T 23
T 23
T 23
T 22
I4 45
0.05
surement and the degree of
Buretopment
Development
I 1 10
I 4 44
 | expondent 5 none country
evelopment
Development
T 23
T 23
T 23
T 23
T 22
I4 45
0.05
estimation
outlet views'.
0.05
asurement and the degree of
Development
T 22
I4 45
I 44
I 44

 | expondent 5 none country
evelopment
Development
T 23
T 23
T 23
T 23
rouped as 'other views'.
0.05
asurement and the degree of
Development
Development
1 1, 10
1 4 44
 | expondent 5 none country
<u>evelopment</u> Total
<u>Countries</u> Total
<u>Countries</u>
in 23
14 45
0.05
outer views':
0.05
asurement and the degree of
<u>of development</u>
<u>Countries</u>
17 23
14 45
00
17 23
12 23
14 45
17 23
10 20
005
005
005
005
005
005
005
0
 | expondent 5 none country
<u>evelopment</u> Total
<u>Countries</u> Total
<u>Countries</u>
14 45
14 45
10 22
14 45
0.05
asurement and the degree of
<u>of development</u>
<u>Countries</u>
17 23
14 45
0.05
asurement and the degree of
<u>Countries</u>
17 23
14 45
14 45
15 17
17 10
17 23
18 17
17 10
18 17
17 10
18 17
19 17
10 10
17 10
18 17
19 17
10 10
10 17
10 10
10 10
 | expondent 5 none country
<u>evelopment</u> Total
<u>Countries</u> Total
<u>Countries</u>
in 23
14 45
0.05
evelopment
<u>outher views'</u>
0.05
<u>evelopment</u>
<u>Countries</u>
17
22
14 45
14 45
14 45
14 45
14 45
14 45
15 17
17 12
14 45
15 17
17 12
18 10
19 10
10 | espondent 5 nome country
<u>evelopment</u> Total
<u>Counties</u> Total
<u>Counties</u>
1 23
1 2
1 2
1 2
1 2
1 2
1 2
1 2
1 2
 | | | | of less
is not
 | of less
is not | of less
is not
 | of less
is not | of less
is not
 | of less
is not | of less | of less
is not | of less

 | of less
is not | of less
is not | of less
is not
 | of less
is not | of the | of the
 | of the | of the | of less
is not
 | of the | of less
is not | of less
is not
 | of the | of less
is not | of the
 | of the | of the | of less
is not
 | of less
is not | of the | of the
 | of the liss not | of the sis not | of the sin ot
 | f the liss not | of the less is not | of less
 | of less | of less
is not
 | of less | |
| espondent's home country
tereforment
Developing
Total
Countries
T
T
T
Countries
T
T
T
T
T
T
T
T
T
T
T
T
T
 | espondent's home country
ereforment
Developing Total
Countries 23
1 22
1 23
1 23
1 23
1 25
1 23
1 25
1 2
1 25
1 2
1 2
1 2
1 2
1 2
1 2
1 2
1 2
 | espondent's home country
respondent's home country
<i>Developing</i> Total
Countries 23
1 22
1 22
1 3 23
rouped as 'other views'.
0.05
asurement and the degree of
<i>other views</i> '.
0.05
<i>asurement</i> and the degree of
<i>asurement</i> and the degree of
<i>based</i> as <i>asurement</i> and the degree of
<i>based</i> as <i>asurement</i> and <i>based</i> as <i>asurement</i> as <i>as</i>

 | espondent's home country
respondent's home country
<i>Developing</i> Total
Countries 23
1 7 23
1 22
1 4
45
0.05
0.05
0.05
0.05
0.05
0.05
0.05
0.05
0.05
0.05
0.05
0.06
0.01
0.05
0.05
0.05
0.05
0.05
0.05
0.05
0.05
0.05
0.05
0.05
0.05
0.05
0.05
0.05
0.05
0.05
0.05
0.05
0.05
0.05
0.05
0.05
0.05
0.05
0.05
0.05
0.05
0.05
0.05
0.05
0.05
0.05
0.05
0.05
0.05
0.05
0.05
0.05
0.05
0.05
0.05
0.05
0.05
0.05
0.05
0.05
0.05
0.05
0.05
0.05
0.05
0.05
0.05
0.05
0.05
0.05
0.05
0.05
0.05
0.05
0.05
0.05
0.05
0.05
0.05
0.05
0.05
0.05
0.05
0.05
0.05
0.05
0.05
0.05
0.05
0.05
0.05
0.05
0.05
0.05
0.05
0.05
0.05
0.05
0.05
0.05
0.05
0.05
0.05
0.05
0.05
0.05
0.05
0.05
0.05
0.05
0.05
0.05
0.05
0.05
0.05
0.05
0.05
0.05
0.05
0.05
0.05
0.05
0.05
0.05
0.05
0.05
0.05
0.05
0.05
0.05
0.05
0.05
0.05
0.05
0.05
0.05
0.05
0.05
0.05
0.05
0.05
0.05
0.05
0.05
0.05
0.05
0.05
0.05
0.05
0.05
0.05
0.05
0.05
0.05
0.05
0.05
0.05
0.05
0.05
0.05
0.05
0.05
0.05
0.05
0.05
0.05
0.05
0.05
0.05
0.05
0.05
0.05
0.05
0.05
0.05
0.05
0.05
0.05
0.05
0.05
0.05
0.05
0.05
0.05
0.05
0.05
0.05
0.05
0.05
0.05
0.05
0.05
0.05
0.05
0.05
0.05
0.05
0.05
0.05
0.05
0.05
0.05
0.05
0.05
0.05
0.05
0.05
0.05
0.05
0.05
0.05
0.05
0.05
0.05
0.05
0.05
0.05
0.05
0.05
0.05
0.05
0.05
0.05
0.05
0.05
0.05
0.05
0.05
0.05
0.05
0.05
0.05
0.05
0.05
0.05
0.05
0.05
0.05
0.05
0.05
0.05
0.05
0.05
0.05
0.05
0.05
0.05
0.05
0.05
0.05
0.05
0.05
0.05
0.05
0.05
0.05
0.05
0.05
0.05
0.05
0.05
0.05
0.05
0.05
0.05
0.05
0.05
0.05
0.05
0.05
0.05
0.05
0.05
0.05
0.05
0.05
0.05
0.05
0.05
0.05
0.05
0.05
0.05
0.05
0.05
0.05
0.05
0.05
0.05
0.05
0.05
0.05
0.05
0.05
0.05
0.05
0.05
0.05
0.05
0.05
0.05
0.05
0.05
0.05
0.05
0.05
0.05
0.05
0.05
0.05
0.05
0.05
0.05
0.05
0.05
0.05
0.05
0.05
0.05
0.05
0.05
0.05
0.05 | espondent's home
country
evelopment
Developing
Countries
T
T
T
T
T
23
14
45
0.05
0.05
0.05
0.05
0.05
0.05
0.05
0.05
0.05
0.05
0.05
0.05
0.05
0.05
0.05
0.05
0.05
0.05
0.05
0.05
0.05
0.05
0.05
0.05
0.05
0.05
0.05
0.05
0.05
0.05
0.05
0.05
0.05
0.05
0.05
0.05
0.05
0.05
0.05
0.05
0.05
0.05
0.05
0.05
0.05
0.05
0.05
0.05
0.05
0.05
0.05
0.05
0.05
0.05
0.05
0.05
0.05
0.05
0.05
0.05
0.05
0.05
0.05
0.05
0.05
0.05
0.05
0.05
0.05
0.05
0.05
0.05
0.05
0.05
0.05
0.05
0.05
0.05
0.05
0.05
0.05
0.05
0.05
0.05
0.05
0.05
0.05
0.05
0.05
0.05
0.05
0.05
0.05
0.05
0.05
0.05
0.05
0.05
0.05
0.05
0.05
0.05
0.05
0.05
0.05
0.05
0.05
0.05
0.05
0.05
0.05
0.05
0.05
0.05
0.05
0.05
0.05
0.05
0.05
0.05
0.05
0.05
0.05
0.05
0.05
0.05
0.05
0.05
0.05
0.05
0.05
0.05
0.05
0.05
0.05
0.05
0.05
0.05
0.05
0.05
0.05
0.05
0.05
0.05
0.05
0.05
0.05
0.05
0.05
0.05
0.05
0.05
0.05
0.05
0.05
0.05
0.05
0.05
0.05
0.05
0.05
0.05
0.05
0.05
0.05
0.05
0.05
0.05
0.05
0.05
0.05
0.05
0.05
0.05
0.05
0.05
0.05
0.05
0.05
0.05
0.05
0.05
0.05
0.05
0.05
0.05
0.05
0.05
0.05
0.05
0.05
0.05
0.05
0.05
0.05
0.05
0.05
0.05
0.05
0.05
0.05
0.05
0.05
0.05
0.05
0.05
0.05
0.05
0.05
0.05
0.05
0.05
0.05
0.05
0.05
0.05
0.05
0.05
0.05
0.05
0.05
0.05
0.05
0.05
0.05
0.05
0.05
0.05
0.05
0.05
0.05
0.05
0.05
0.05
0.05
0.05
0.05
0.05
0.05
0.05
0.05
0.05
0.05
0.05
0.05
0.05
0.05
0.05
0.05
0.05
0.05
0.05
0.05
0.05
0.05
0.05
0.05
0.05
0.05
0.05
0.05
0.05
0.05
0.05
0.05
0.05
0.05
0.05
0.05
0.05
0.05
0.05
0.05
0.05
0.05
0.05
0.05
0.05
0.05
0.05
0.05
0.05
0.05
0.05
0.05
0.05
0.05
0.05
0.05
0.05
0.05
0.05
0.05
0.05
0.05
0.05
0.05
0.05
0.05
0.05
0.05
0.05
0.05
0.05
0.05
0.05
0.05
0.05
0.05
0.05
0.05
0.05
0.05
0.05
0.05
0.05
0.05
0.05
0.05
0.05
0.05
0.05
0.05
0.05
0.05
0.05
0.
 | espondent's home country
evelopment
Developing
Countries
T
T
T
T
Countries
0.05
0.05
asurement and the degree of
Development
Countries
T
0.05
0.05
0.05
0.05
0.05
0.05
0.05
0.05
0.05
0.05
0.05
0.05
0.05
0.05
0.05
0.05
0.05
0.05
0.05
0.05
0.05
0.05
0.05
0.05
0.05
0.05
0.05
0.05
0.05
0.05
0.05
0.05
0.05
0.05
0.05
0.05
0.05
0.05
0.05
0.05
0.05
0.05
0.05
0.05
0.05
0.05
0.05
0.05
0.05
0.05
0.05
0.05
0.05
0.05
0.05
0.05
0.05
0.05
0.05
0.05
0.05
0.05
0.05
0.05
0.05
0.05
0.05
0.05
0.05
0.05
0.05
0.05
0.05
0.05
0.05
0.05
0.05
0.05
0.05
0.05
0.05
0.05
0.05
0.05
0.05
0.05
0.05
0.05
0.05
0.05
0.05
0.05
0.05
0.05
0.05
0.05
0.05
0.05
0.05
0.05
0.05
0.05
0.05
0.05
0.05
0.05
0.05
0.05
0.05
0.05
0.05
0.05
0.05
0.05
0.05
0.05
0.05
0.05
0.05
0.05
0.05
0.05
0.05
0.05
0.05
0.05
0.05
0.05
0.05
0.05
0.05
0.05
0.05
0.05
0.05
0.05
0.05
0.05
0.05
0.05
0.05
0.05
0.05
0.05
0.05
0.05
0.05
0.05
0.05
0.05
0.05
0.05
0.05
0.05
0.05
0.05
0.05
0.05
0.05
0.05
0.05
0.05
0.05
0.05
0.05
0.05
0.05
0.05
0.05
0.05
0.05
0.05
0.05
0.05
0.05
0.05
0.05
0.05
0.05
0.05
0.05
0.05
0.05
0.05
0.05
0.05
0.05
0.05
0.05
0.05
0.05
0.05
0.05
0.05
0.05
0.05
0.05
0.05
0.05
0.05
0.05
0.05
0.05
0.05
0.05
0.05
0.05
0.05
0.05
0.05
0.05
0.05
0.05
0.05
0.05
0.05
0.05
0.05
0.05
0.05
0.05
0.05
0.05
0.05
0.05
0.05
0.05
0.05
0.05
0.05
0.05
0.05
0.05
0.05
0.05
0.05
0.05
0.05
0.05
0.05
0.05
0.05
0.05
0.05
0.05
0.05
0.05
0.05
0.05
0.05
0.05
0.05
0.05
0.05
0.05
0.05
0.05
0.05
0.05
0.05
0.05
0.05
0.05
0.05
0.05
0.05
0.05
0.05
0.05
0.05
0.05
0.05
0.05
0.05
0.05
0.05
0.05
0.05
0.05
0.05
0.05
0.05
0.05
0.05
0.05
0.05
0.05
0.05
0.05
0.05
0.05
0.05
0.05
0.05
0.05
0.05
0.05
0.05
0.05
0.05
0.05
0.05
0.05
0.05
0.05
0.05
0.05
0.05
0.05
0.05
0.05
0.05
0.05
0.05
0.05
0.05
 | espondent's home country
eveloping Total
Countries Total
Countries 23
14 23
14 45
0.05
0.05
0.05
surement and the degree of
Countries Total
Countries Total
Countries Total
Countries Total
 | espondent's home country
eveloping Total
Developing Total
Countries 23
14 23
14 45
0.05
0.05
0.05
asurement and the degree of
<i>of development</i> Total
<i>Countries</i> Total
<i>Countries</i> Total | | |
 | of less
is not | of less
is not
 | of less
is not | of less
is not | of less
is not
 | of less
is not | of less
is not | of less
 | of less

 | of less | of the is not
 | of less
is not | of the is not | of the liss is not
 | of less
is not | of less
is not | of less is not
 | of less is not | of less
is not | of less
is not
 | of the is not | of the list not | of less is not
 | of less is not | of the | of the
 | of less | of less | of less
 | of less | of less | of less | of less
 | of the fiss not | of the fiss not | of the sign of the
 | of less is not | of less is not | of less is not
 | of less is not | of less | of less
 | of less | of less
 | |
| ical assets and agricultural
espondent's home country
eveloping Total
Countries 23
7 22
14 45
0.05
0.05
0.05
0.05
0.05
0.05
0.05
0.
 | sical assets and agricultural
espondent's home country
eveloping Total
Countries 23
7 22
14 45
0.05
0.05
0.05
asurement and the degree of
<i>a surement</i> and the degree of
 | ical assets and agricultural
espondent's home country
eveloping Total
Countries 23
1 22
14 45
0.05
0.05
0.05
0.05
0.05
0.05
0.05
0.

 | sical assets and agricultural
espondent's home country
eveloping Total
Countries 23
7 22
14 45
0.05
0.05
asurement and the degree of
<i>of development</i> Total
<i>of development</i> Total
<i>of development</i> 17
1 1 10
14 44
 | sical assets and agricultural
espondent's home country
teretoping Total
Countres 23
7 23
14 45
10 05
0.05
0.05
asurement and the degree of
asurement and the degree of
<i>Countries Total</i>
0.05
14 44
 | sical assets and agricultural
espondent's home country
everyment
Developing Total
Countres 23
7 22
14 45
0.05
0.05
0.05
asurement and the degree of
asurement and the degree of
<i>of development</i> Total
<i>Development</i> 10
0.05
0.05
0.05
0.05
0.05
0.05
0.05
0.
 | sical assets and agricultural
espondent's home country
everloping Total
Countries 23
14 45
14 45
0.05
asurement and the degree of
asurement and the degree of
<i>of development</i> Total
<i>Development</i> Total
<i>Countries</i> 17
8 17
8 17
 | sical assets and agricultural
espondent's home country
eveloping Total
Countries Total
Countries 23
1 23
1 23
1 23
0.05
0.05
0.05
0.05
0.05
0.05
0.05
0.0 | |
 | | 6-5 adjusted, 4 of 6 or 66.7% of cells have an expected frequency of less one cell contains an expected frequency less than one so χ^2 is not | 6-5 adjusted, 4 of 6 or 66.7% of cells have an expected frequency of less one cell contains an expected frequency less than one so χ^2 is not
 | 6-5 adjusted, 4 of 6 or 66.7% of cells have an expected frequency of less one cell contains an expected frequency less than one so χ^2 is not | 6-5 adjusted, 4 of 6 or 66.7% of cells have an expected frequency of less one cell contains an expected frequency less than one so χ^2 is not
 | Total 1 0 1 1 0 1 1 0 1 1 1 1 1 1 1 1 1 1 1 | Total 1 0 1 0 1 0 1 0 0 1 0 0 0 0 0 0 0 0 0 | the further processing $\begin{bmatrix} 2 & 1 & 3 \\ 1 & 0 & 1 \\ \hline Total & 24 & 16 & 40 \end{bmatrix}$
6-5 adjusted, 4 of 6 or 66.7% of cells have an expected frequency of less
one cell contains an expected frequency less than one so χ^2 is not | Total 24 15 30
further processing 21 1 3
Total 24 16 10 1
6-5 adjusted, 4 of 6 or 66.7% of cells have an expected frequency of less
one cell contains an expected frequency less than one so χ^2 is not
 | Jress further processing 21 15 36
s further processing 2 1 1 3
Total 2 1 3
1 0 0 1
6-5 adjusted, 4 of 6 or 66.7% of cells have an expected frequency of less
one cell contains an expected frequency less than one so χ^2 is not

 | χ^2 Test
djusted: Scope of the standard and the degree of development of the
's home country
's home country
's home country
<u>Developed Development</u>
<u>Total</u>
dress further processing 21 15 36
further processing 21 15 36
further processing 21 15 36
for the procesing 21 15 36
for th | djusted: Scope of the standard and the degree of development of the
's home country
's home country
Degree of development
Total Development
Total Development
tress further processing 21 15 36
a further processing 21 15 36
threshore a spected frequency of less
total 24 of 6 or 66.7% of cells have an expected frequency of less
one cell contains an expected frequency less than one so χ^2 is not
 | | |
 | | |
 | Appendix OA
χ^2 Test
χ^2 Test
's home country
's home country
's home country
's home country
<u>Developed Total Total</u>
for the processing 21 to 15 36
s further processing 21 to 15 36
s for the formation of the second frequency less than one so χ^2 is not | djusted: Scope of the standard and the degree of development of the
's home country
's home country
's home country
's home country
<u>Degree of development</u>
<u>Total</u> <u>Development</u>
<u>Total</u> <u>Development</u>
(-5 adjusted, 4 of 6 or 66.7% of cells have an expected frequency of less
one cell contains an expected frequency less than one so χ^2 is not | djusted: Scope of the standard and the degree of development of the
's home country
's home country
's home country
's home country
<u>Developed</u> of the degree of development of the
's home country
<u>Developed</u> <u>Development</u>
(a further processing 21 15 36
(a further processing 21 15 36
(a further processing 21 15 36
(a further processing 21 15 36
(b for the formation of the second frequency less than one so χ^2 is not
 | djusted: Scope of the standard and the degree of development of the
's home country
's home country
Degree of development
Total Development
Total Development
tress further processing 21 15 36
a further processing 21 15 36
threshore a spected frequency of less
total 24 of 6 or 66.7% of cells have an expected frequency of less
one cell contains an expected frequency less than one so χ^2 is not | djusted: Scope of the standard and the degree of development of the
's home country' $\frac{2}{2}$ Test
's home country' $\frac{2}{2}$ Test
$\frac{2}{3}$ home country' $\frac{2}{2}$ and $\frac{2}{2}$ \frac | djusted: Scope of the standard and the degree of development of the
's home country
's home country
Degree of development
Total Development
Total Development
Total Development
Total Development
Commers
Total Development
Total Deve | djusted: Scope of the standard and the degree of development of the
's home country
<i>Degree of development</i>
<i>Development</i>
<i>Development</i>
<i>Development</i>
<i>Development</i>
<i>Development</i>
<i>Development</i>
<i>Development</i>
<i>Development</i>
<i>Development</i>
<i>Development</i>
<i>Development</i>
<i>Development</i>
<i>Development</i>
<i>Development</i>
<i>Development</i>
<i>Development</i>
<i>Development</i>
<i>Development</i>
<i>Development</i>
<i>Development</i>
<i>Development</i>
<i>Development</i>
<i>Development</i>
<i>Development</i>
<i>Development</i>
<i>Development</i>
<i>Development</i>
<i>Development</i>
<i>Development</i>
<i>Development</i>
<i>Development</i>
<i>Development</i>
<i>Development</i>
<i>Development</i>
<i>Development</i>
<i>Development</i>
<i>Development</i>
<i>Development</i>
<i>Development</i>
<i>Development</i>
<i>Development</i>
<i>Development</i>
<i>Development</i>
<i>Development</i>
<i>Development</i>
<i>Development</i>
<i>Development</i>
<i>Development</i>
<i>Development</i>
<i>Development</i>
<i>Development</i>
<i>Development</i>
<i>Development</i>
<i>Development</i>
<i>Development</i>
<i>Development</i>
<i>Development</i>
<i>Development</i>
<i>Development</i>
<i>Development</i>
<i>Development</i>
<i>Development</i>
<i>Development</i>
<i>Development</i>
<i>Development</i>
<i>Development</i>
<i>Development</i>
<i>Development</i>
<i>Development</i>
<i>Development</i>
<i>Development</i>
<i>Development</i>
<i>Development</i>
<i>Development</i>
<i>Development</i>
<i>Development</i>
<i>Development</i>
<i>Development</i>
<i>Development</i>
<i>Development</i>
<i>Development</i>
<i>Development</i>
<i>Development</i>
<i>Development</i>
<i>Development</i>
<i>Development</i>
<i>Development</i>
<i>Development</i>
<i>Development</i>
<i>Development</i>
<i>Development</i>
<i>Development</i>
<i>Development</i>
<i>Development</i>
<i>Development</i>
<i>Development</i>
<i>Development</i>
<i>Development</i>
<i>Development</i>
<i>Development</i>
<i>Development</i>
<i>Development</i>
<i>Development</i>
<i>Development</i>
<i>Development</i>
<i>Development</i>
<i>Development
<i>Development
<i>Development
<i>Development
<i>Development
<i>Development
<i>Development
<i>Development
<i>Development
<i>Development
<i>Development
<i>Development
<i>Development
<i>Development
<i>Development
<i>Development
<i>Development
<i>Development
<i>Development
<i>Development
<i>Development
<i>Development
<i>Development
</i></i></i></i></i></i></i></i></i></i></i></i></i></i></i></i></i></i></i></i></i></i></i> | χ^2 Test
djusted: Scope of the standard and the degree of development of the
's home country
's home country
's home country
<u>Developed Total</u>
<u>Total</u>
dress further processing 21 15 36
(unther processing 21 15 36
(unther processing 21 15 36
(10 1 1 15 36)
for a djusted, 4 of 6 or 66.7% of cells have an expected frequency of less
one cell contains an expected frequency less than one so χ^2 is not
 | χ^2 Test
djusted: Scope of the standard and the degree of development of the
's home country
's home country
's home country
<u>Developed Total</u>
<u>Total</u>
dress further processing 21 15 36
(unther processing 21 15 36
(unther processing 21 15 36
(10 1 1 15 36)
for a djusted, 4 of 6 or 66.7% of cells have an expected frequency of less
one cell contains an expected frequency less than one so χ^2 is not | χ^2 Test
djusted: Scope of the standard and the degree of development of the
's home country
's home country
's home country
<u>Developed Development</u>
<u>Total</u>
dress further processing 21 15 36
further processing 21 15 36
further processing 2 1 15 36
for the processing 2 15 36
for the proc | χ^2 Test
djusted: Scope of the standard and the degree of development of the
's home country
's home country
's home country
<u>Developed Development</u>
<u>Total</u>
ters further processing 21 15 36
further processing 21 15 36
further processing 21 1 3
foral 24 0f 6 or 66.7% of cells have an expected frequency of less
one cell contains an expected frequency less than one so χ^2 is not | χ^2 Test
djusted: Scope of the standard and the degree of development of the
's home country
's home country
's home country
<u>Developed Development</u>
<u>Total Development</u>
a further processing 21 15 36
further processing 21 15 36
further processing 21 15 36
further processing 21 15 36
further processing 21 15 36
for the processing 21 15
 | χ^2 Test
djusted: Scope of the standard and the degree of development of the
's home country
's home country
's home country
<u>Developed Development</u>
<u>Total Development</u>
a further processing 21 15 36
further processing 21 15 36
further processing 21 15 36
further processing 21 15 36
further processing 21 15 36
for the processing 21 15 | χ^2 Test
djusted: Scope of the standard and the degree of development of the
's home country
's home country
's home country
<u>Developed Development</u>
<u>Total Development</u>
a further processing 21 15 36
further processing 21 15 36
further processing 21 15 36
further processing 21 15 36
further processing 21 15 36
for the processing 21 15 | χ^2 Test
djusted: Scope of the standard and the degree of development of the
's home country
's home country
's home country
<u>Developed Development</u>
<u>Total Development</u>
a further processing 21 15 36
further processing 21 15 36
further processing 21 15 36
further processing 21 15 36
further processing 21 15 36
for the processing 21 15 | χ^2 Test
djusted: Scope of the standard and the degree of development of the
's home country
's home country
's home country
<u>Developed Development</u>
<u>Total Development</u>
a further processing 21 15 36
further processing 21 15 36
further processing 21 15 36
further processing 21 15 36
further processing 21 15 36
for the processing 21 15 | χ^2 Test
djusted: Scope of the standard and the degree of development of the
's home country
's home country
<u>Developed Development</u>
<u>Total Development</u>
<u>Total Development</u>
(commers
<u>Commers</u>
<u>Total Development</u>
(commers)
<u>Total Development</u>
(commers)
(commers)
(commers)
(commers)
(commers)
(commers)
(commers)
(commers)
(commers)
(commers)
(commers)
(commers)
(commers)
(commers)
(commers)
(commers)
(commers)
(commers)
(commers)
(commers)
(commers)
(commers)
(commers)
(commers)
(commers)
(commers)
(commers)
(commers)
(commers)
(commers)
(commers)
(commers)
(commers)
(commers)
(commers)
(commers)
(commers)
(commers)
(commers)
(commers)
(commers)
(commers)
(commers)
(commers)
(commers)
(commers)
(commers)
(commers)
(commers)
(commers)
(commers)
(commers)
(commers)
(commers)
(commers)
(commers)
(commers)
(commers)
(commers)
(commers)
(commers)
(commers)
(commers)
(commers)
(commers)
(commers)
(commers)
(commers)
(commers)
(commers)
(commers)
(commers)
(commers)
(commers)
(commers)
(commers)
(commers)
(commers)
(commers)
(commers)
(commers)
(commers)
(commers)
(commers)
(commers)
(commers)
(commers)
(commers)
(commers)
(commers)
(commers)
(commers)
(commers)
(commers)
(commers)
(commers)
(commers)
(commers)
(commers)
(commers)
(commers)
(commers)
(commers)
(commers)
(commers)
(commers)
(commers)
(commers)
(commers)
(commers)
(commers)
(commers)
(commers)
(commers)
(commers)
(commers)
(commers)
(commers)
(commers)
(commers)
(commers)
(commers)
(commers)
(commers)
(commers)
(commers)
(commers)
(commers)
(commers)
(commers)
(commers)
(commers)
(commers)
(commers)
(commers)
(commers)
(commers)
(commers)
(commers)
(commers)
(commers)
(commers)
(commers)
(commers)
(commers)
(commers)
(commers)
(commers)
(commers)
(commers)
(commers)
(commers)
(commers)
(commers)
(commers)
(commers)
(commers)
(commers)
(commers)
(commers)
(commers)
(commers)
(commers)
(commers)
(commers)
(commers)
(commers)
(commers)
(commers)
(commers)
(commers)
(commers)
(commers)
(commers)
(commers)
(commers)
(commers)
(commers)
(commers)
(commers)
(c | χ^2 Test
djusted: Scope of the standard and the degree of development of the
's home country
's home country
<u>Developed Development</u>
<u>Total Development</u>
<u>Total Development</u>
(commers
<u>Commers</u>
<u>Total Development</u>
(commers)
<u>Total
Development</u>
(commers)
(commers)
(commers)
(commers)
(commers)
(commers)
(commers)
(commers)
(commers)
(commers)
(commers)
(commers)
(commers)
(commers)
(commers)
(commers)
(commers)
(commers)
(commers)
(commers)
(commers)
(commers)
(commers)
(commers)
(commers)
(commers)
(commers)
(commers)
(commers)
(commers)
(commers)
(commers)
(commers)
(commers)
(commers)
(commers)
(commers)
(commers)
(commers)
(commers)
(commers)
(commers)
(commers)
(commers)
(commers)
(commers)
(commers)
(commers)
(commers)
(commers)
(commers)
(commers)
(commers)
(commers)
(commers)
(commers)
(commers)
(commers)
(commers)
(commers)
(commers)
(commers)
(commers)
(commers)
(commers)
(commers)
(commers)
(commers)
(commers)
(commers)
(commers)
(commers)
(commers)
(commers)
(commers)
(commers)
(commers)
(commers)
(commers)
(commers)
(commers)
(commers)
(commers)
(commers)
(commers)
(commers)
(commers)
(commers)
(commers)
(commers)
(commers)
(commers)
(commers)
(commers)
(commers)
(commers)
(commers)
(commers)
(commers)
(commers)
(commers)
(commers)
(commers)
(commers)
(commers)
(commers)
(commers)
(commers)
(commers)
(commers)
(commers)
(commers)
(commers)
(commers)
(commers)
(commers)
(commers)
(commers)
(commers)
(commers)
(commers)
(commers)
(commers)
(commers)
(commers)
(commers)
(commers)
(commers)
(commers)
(commers)
(commers)
(commers)
(commers)
(commers)
(commers)
(commers)
(commers)
(commers)
(commers)
(commers)
(commers)
(commers)
(commers)
(commers)
(commers)
(commers)
(commers)
(commers)
(commers)
(commers)
(commers)
(commers)
(commers)
(commers)
(commers)
(commers)
(commers)
(commers)
(commers)
(commers)
(commers)
(commers)
(commers)
(commers)
(commers)
(commers)
(commers)
(commers)
(commers)
(commers)
(commers)
(commers)
(commers)
(commers)
(commers)
(commers)
(commers)
(commers)
(commers)
(commers)
(c | χ^2 Test
djusted: Scope of the standard and the degree of development of the
's home country
<u>Developed Development</u>
<u>Total Developing Total</u>
<u>Aress further processing 21 13 36
s further processing 21 1 3
further processing 21 1 3
foral 24 0 f 6 or 66.7% of cells have an expected frequency of less
one cell contains an expected frequency less than one so χ^2 is not</u> | χ^2 Test
djusted: Scope of the standard and the degree of development of the
's home country
's home country
's home country
<u>Developed Development</u>
<u>Total Development</u>
<u>Total Development</u>
(countres)
<u>1 0 1 3 3 40 100000000000000000000000000</u>
 | χ^2 Test
djusted: Scope of the standard and the degree of development of the
's home country
's home country
's home country
<u>Developed Development</u>
<u>Total Development</u>
<u>Total Development</u>
<u>Total Development</u>
<u>Total Development</u>
<u>Total Development</u>
<u>Total Development</u>
<u>Total Development</u>
<u>Total Development</u>
<u>1 0 1</u>
<u>3 3</u>
(-5 adjusted, 4 of 6 or 66.7% of cells have an expected frequency of less
one cell contains an expected frequency less than one so χ^2 is not | χ^2 Test
djusted: Scope of the standard and the degree of development of the
's home country
's home country
's home country
<u>Developed Development</u>
<u>Total Development</u>
<u>Total Development</u>
<u>Total Development</u>
(-5 adjusted, 4 of 6 or 66.7% of cells have an expected frequency of less
one cell contains an expected frequency less than one so χ^2 is not | χ^2 Test
djusted: Scope of the standard and the degree of development of the
-s home country
-s home country
-s home country
-s home country
-s further processing 2 to 15
-s further processing 2 to 15
-s djusted, 4 of 6 or 66.7% of cells have an expected frequency of less
one cell contains an expected frequency less than one so χ^2 is not
 | is home country
$\begin{array}{c c} \hline country \\ \hline Developed \\ \hline Developing \\ \hline Developed \\ \hline Developed \\ \hline \hline Developed \\ \hline Developed \\ \hline \hline \hline Developed \\ \hline \hline Developed \\ \hline \hline Developed \\ \hline \hline Developed \\ \hline \hline Developed \\ \hline \hline Developed \hline \hline Developed \\ \hline Developed \\ \hline Developed \hline \hline Developed \hline \hline Developed \hline \hline Developed \hline \hline$ | 's home country
$\begin{array}{c c c c c c c c c c c c c c c c c c c $ | 's home country
$\begin{array}{c c c c c c c c c c c c c c c c c c c $ | $\begin{array}{c c} \hline Degree of development \\ \hline Developed \\ \hline Developed \\ \hline Developed \\ \hline Countries \\ \hline 1 \\ \hline 24 \\ \hline 16 \\ \hline 10 \\ \hline 1 \\ 1$ | |
| ical assets and agricultural
espondent's home country
<u>evelopment</u>
<u>Development</u>
7
23
7
23
14
45
0.05
asurement and the degree of
<u>asurement and the degree of</u>
<u>asurement and the degree of</u>
<u>14
0.05
17
0.05
17
0.05
17
0.05
17
0.05
17
0.05
17
0.05
17
0.05
17
0.05
17
0.05
17
0.05
17
0.05
17
0.05
17
0.05
17
0.05
17
0.05
17
0.05
17
0.05
17
0.05
17
0.05
17
0.05
17
0.05
17
0.05
17
0.05
17
0.05
17
0.05
17
0.05
17
0.05
17
0.05
17
0.05
17
0.05
17
0.05
17
0.05
17
0.05
17
0.05
17
0.05
17
0.05
17
0.05
17
0.05
17
0.05
17
0.05
17
0.05
17
0.05
17
0.05
17
0.05
17
0.05
17
0.05
17
0.05
17
0.05
17
0.05
17
0.05
17
0.05
17
0.05
17
0.05
17
0.05
17
0.05
17
0.05
17
0.05
17
0.05
17
0.05
17
0.05
17
0.05
17
0.05
17
0.05
17
0.05
17
0.05
17
0.05
17
0.05
17
0.05
17
0.05
17
0.05
17
0.05
17
0.05
17
0.05
17
0.05
17
0.05
17
0.05
17
0.05
17
0.05
17
0.05
17
0.05
17
0.05
17
0.05
17
0.05
17
0.05
17
0.05
17
0.05
17
0.05
17
0.05
17
0.05
17
0.05
17
0.05
17
0.05
17
0.05
17
0.05
17
0.05
17
0.05
17
0.05
17
0.05
17
0.05
17
0.05
17
0.05
17
0.05
17
0.05
17
0.05
17
0.05
17
0.05
17
0.05
17
0.05
17
0.05
17
0.05
17
0.05
17
0.05
17
0.05
17
0.05
17
0.05
17
0.05
17
0.05
17
17
17
17
17
17
17
17
17
17
17
17
17
</u>
 | espondent's home country
espondent's home country
tevelopment
Developming
Countries
Total
Countries
14 45
12
14 45
0.05
asurement and the degree of
countries
0.05
14 44
17 22
14 45
0.05
1 17 23
10 22
14 45
17 22
18 17
19 10
10 10
19 10
10 10 | espondent's home country
espondent's home country
evelopment
Developming Total
Countries Total
Countries Total
14 45
1005
0.05
0.05
0.05
asurement and the degree of
0.05
0.05
0.05
0.05
0.05
0.01
0.05
0.01
0.05
0.01
0.05
0.01
0.01

 | ical assets and agricultural
espondent's home country
<u>evelopment</u>
<u>Development</u>
<u>Countries</u>
<u>14</u>
<u>23</u>
<u>17</u>
<u>23</u>
<u>14</u>
<u>5</u>
0.05
asurement and the degree of
<u>outerelopment</u>
<u>countries</u>
<u>17</u>
<u>8</u>
<u>17</u>
<u>8</u>
<u>17</u>
<u>8</u>
<u>17</u>
<u>8</u>
<u>17</u>
<u>14</u>
<u>23</u>
<u>14</u>
<u>45</u>
<u>14</u>
<u>44</u>
<u>17</u>
<u>8</u>
<u>17</u>
<u>17</u>
<u>23</u>
<u>14</u>
<u>44</u>
<u>17</u>
<u>8</u>
<u>17</u>
<u>17</u>
<u>23</u>
<u>7</u>
<u>7</u>
<u>7</u>
<u>7</u>
<u>7</u>
<u>7</u>
<u>7</u>
<u>7</u>
<u>7</u>
<u>7</u> | ical assets and
agricultural
espondent's home country
eveloping Total
Countries T 23
1 23
1 23
1 23
1 23
1 23
1 23
1 23
1
 | ical assets and agricultural
espondent's home country
(evelopment
Developing Total
Countries 23
1 23
1 23
1 23
1 23
1 23
1 23
1 23
1
 | ical assets and agricultural
espondent's home country
(eveloping Total
Developing Total
Countries 23
1 22
14 45
0.05
0.05
0.05
0.05
0.05
0.05
0.05
0.
 | ical assets and agricultural
espondent's home country
teveloping Total
Developing Total
Countries 23
14 45
0.05
0.05
0.05
0.05
asurement and the degree of
countries Total
Countries Total
0.05
0.05
0.05
0.05
0.05
0.05
0.05
0.0 | | |
 | 6-5 adjusted, 4 of 6 or 66.7% of cells have an expected frequency of less one cell contains an expected frequency less than one so χ^2 is not | 6-5 adjusted, 4 of 6 or 66.7% of cells have an expected frequency of less one cell contains an expected frequency less than one so χ^2 is not
 | 6-5 adjusted, 4 of 6 or 66.7% of cells have an expected frequency of less one cell contains an expected frequency less than one so χ^2 is not | 6-5 adjusted, 4 of 6 or 66.7% of cells have an expected frequency of less one cell contains an expected frequency less than one so χ^2 is not | Total 1 0 1 160 1 100
100 10 | Total 1 total 1 0 1 0 1 0 1 0 1 0 0 1 0 0 0 0 0 0 0 | s further processing $\begin{bmatrix} 2 & 1 & 3 \\ 1 & 0 & 1 \\ \hline Total & 24 & 16 & 40 \end{bmatrix}$
6-5 adjusted, 4 of 6 or 66.7% of cells have an expected frequency of less one cell contains an expected frequency less than one so χ^2 is not | Total Total 24 13 3
Total 24 16 40
6-5 adjusted, 4 of 6 or 66.7% of cells have an expected frequency of less
one cell contains an expected frequency less than one so χ^2 is not
 | dress further processing 21 15 36
s further processing 2 1 3
Total 24 16 40
6-5 adjusted, 4 of 6 or 66.7% of cells have an expected frequency of less
one cell contains an expected frequency less than one so χ^2 is not

 | χ^2 Test
djusted: Scope of the standard and the degree of development of the
's home country
's home country
<u>Developed Development</u>
<u>Total Development</u>
<u>Total Development</u>
(ountries <u>Countries</u>
(countries <u>15 36</u>)
(countries <u>21 15 36</u>)
(countries <u>24 16 40</u>)
(contains an expected frequency of less
one cell contains an expected frequency of less
one cell contains an expected frequency less than one so χ^2 is not | djusted: Scope of the standard and the degree of development of the
's home country
's home country
's home country
's home country
Developed Development
Total Development
or the processing 21 15 36
s further processing 21 15 36
further processing 21 15 36
further processing 21 15 36
for the processing 21 15
 | | | |
 | | | Appendix OA
χ^2 Test
χ^2 Test
χ^2 home country
χ^2 home country
χ^2 home country
χ^2 home country
χ^2 home country
$\frac{Degree of
development}{Development}$ $Total\frac{Degree of development}{Development} Total\frac{Degree of development}{Development} Total\frac{Degree of development}{Development} Total\frac{Degree of development}{Development} Total\frac{1}{24} \frac{1}{10} \frac{3}{1} \frac{36}{10}6-5 adjusted, 4 of 6 or 66.7% of cells have an expected frequency of lessone cell contains an expected frequency less than one so \chi^2 is not$ | djusted: Scope of the standard and the degree of development of the 's home country χ^2 Test
's home country $\frac{D_{egree} of development}{D_{egree} of development}$ Total $\frac{D_{egree} of development}{D_{eveloping}}$ Total $\frac{D_{ereloping}}{1}$ $\frac{Total}{24}$ $\frac{21}{15}$ $\frac{1}{36}$ $\frac{36}{11}$ further processing $\frac{21}{1}$ $\frac{1}{15}$ $\frac{3}{36}$ (unther processing $\frac{21}{1}$ $\frac{1}{16}$ $\frac{3}{10}$ $\frac{1}{10}$ $\frac{3}{10}$ $\frac{1}{10}$ $\frac{3}{10}$ $\frac{1}{10}$ $\frac{1}{10}$ $\frac{1}{10}$ $\frac{1}{10}$ $\frac{3}{10}$ $\frac{1}{10}$ $\frac{1}{$ | djusted: Scope of the standard and the degree of development of the 's home country χ^2 Test
's home country $\frac{D_{egree} of development}{D_{eveloped}} \frac{1}{D_{eveloped}} \frac{1}{D_{ev$ | djusted: Scope of the standard and the degree of development of the
's home country
's home country
's home country
's home country
Developed Development
Total Development
or the processing 21 15 36
s further processing 21 15 36
further processing 21 15 36
further processing 21 15 36
for the processing 21 15 | djusted: Scope of the standard and the degree of development of the
's home country
's home country
's home country
$\frac{Degree of development}{Development}$ Total
$\frac{Development}{Development}$ Total
$\frac{Development}{Development}$ Total
$\frac{Development}{Development}$ Total
$\frac{1}{24}$ $\frac{1}{16}$ $\frac{3}{40}$
6-5 adjusted, 4 of 6 or 66.7% of cells have an expected frequency of less
one cell contains an expected frequency less than one so χ^2 is not
 | χ^2 Test
djusted: Scope of the standard and the degree of development of the
's home country
's home country
's home country
$\frac{Development}{Development}$ Total
$\frac{Development}{Development}$ Total
$\frac{Development}{Development}$ Total
$\frac{Development}{Development}$ Total
$\frac{21}{1}$ $\frac{15}{1}$ $\frac{3}{36}$
(unther processing $\frac{2}{1}$ $\frac{1}{1}$ $\frac{3}{24}$
$\frac{1}{10}$ $\frac{1}{10}$ $\frac{3}{10}$
6.5 adjusted, 4 of 6 or 66.7% of cells have an expected frequency of less
one cell contains an expected frequency less than one so χ^2 is not | χ^2 Test
djusted: Scope of the standard and the degree of development of the
's home country
's home country
's home country
<u>Development</u>
<u>Development</u>
<u>Development</u>
<u>Development</u>
<u>Development</u>
<u>Development</u>
<u>Development</u>
<u>Development</u>
<u>Development</u>
<u>Development</u>
<u>Development</u>
<u>Development</u>
<u>Development</u>
<u>Development</u>
<u>Development</u>
<u>Development</u>
<u>Development</u>
<u>Development</u>
<u>Development</u>
<u>Development</u>
<u>Development</u>
<u>Development</u>
<u>Development</u>
<u>Development</u>
<u>Development</u>
<u>Development</u>
<u>Development</u>
<u>Development</u>
<u>Development</u>
<u>Development</u>
<u>Development</u>
<u>Development</u>
<u>Development</u>
<u>Development</u>
<u>Development</u>
<u>Development</u>
<u>Development</u>
<u>Development</u>
<u>Development</u>
<u>Development</u>
<u>Development</u>
<u>Development</u>
<u>Development</u>
<u>Development</u>
<u>Development</u>
<u>Development</u>
<u>Development</u>
<u>Development</u>
<u>Development</u>
<u>Development</u>
<u>Development</u>
<u>Development</u>
<u>Development</u>
<u>Development</u>
<u>Development</u>
<u>Development</u>
<u>Development</u>
<u>Development</u>
<u>Development</u>
<u>Development</u>
<u>Development</u>
<u>Development</u>
<u>Development</u>
<u>Development</u>
<u>Development</u>
<u>Development</u>
<u>Development</u>
<u>Development</u>
<u>Development</u>
<u>Development</u>
<u>Development</u>
<u>Development</u>
<u>Development</u>
<u>Development</u>
<u>Development</u>
<u>Development</u>
<u>Development</u>
<u>Development</u>
<u>Development</u>
<u>Development</u>
<u>Development</u>
<u>Development</u>
<u>Development</u>
<u>Development</u>
<u>Development</u>
<u>Development</u>
<u>Development</u>
<u>Development</u>
<u>Development</u>
<u>Development</u>
<u>Development</u>
<u>Development</u>
<u>Development</u>
<u>Development</u>
<u>Development</u>
<u>Development</u>
<u>Development</u>
<u>Development</u>
<u>Development</u>
<u>Development</u>
<u>Development</u>
<u>Development</u>
<u>Development</u>
<u>Development</u>
<u>Development</u>
<u>Development</u>
<u>Development</u>
<u>Development</u>
<u>Development</u>
<u>Development</u>
<u>Development</u>
<u>Development</u>
<u>Development</u>
<u>Development</u>
<u>Development</u>
<u>Development</u>
<u>Development</u>
<u>Development</u>
<u>Development</u>
<u>Development</u>
<u>Development</u>
<u>Development</u>
<u>Development</u>
<u>Development</u>
<u>Development</u>
<u>Development</u>
<u>Development</u>
<u>Development</u>
<u>Development</u>
<u>Development</u>
<u>Development</u>
<u>Development</u>
<u>Development</u>
<u>Development</u>
<u>Development</u>
<u>Development</u>
<u>Development</u> | χ^2 Test
djusted: Scope of the standard and the degree of development of the
's home country
's home country
<u>Development</u>
<u>Total</u>
sturther processing 21 15 36
sturther processing 21 15 36
of unther processing 21 15 36
of adjusted, 4 of 6 or 66.7% of cells have an expected frequency of less
one cell contains an expected frequency less than one so χ^2 is not | χ^2 Test
djusted: Scope of the standard and the degree of development of the
's home country
's home country
<u>Development</u>
<u>Total</u>
sturther processing 21 15 36
sturther processing 21 15 36
of unther processing 21 15 36
of adjusted, 4 of 6 or 66.7% of cells have an expected frequency of less
one cell contains an expected frequency less than one so χ^2 is not
 | χ^2 Test
djusted: Scope of the standard and the degree of development of the
's home country
's home country
<u>Developed Development</u>
<u>Total Development</u>
<u>Total Development</u>
(ountries <u>Countries</u>
(countries <u>15 36</u>)
(countries <u>21 15 36</u>)
(countries <u>24 16 40</u>)
(contains an expected frequency of less
one cell contains an expected frequency of less
one cell contains an expected frequency less than one so χ^2 is not | χ^2 Test
djusted: Scope of the standard and the degree of development of the
's home country
's home country
<u>Developed Development</u>
<u>Total Development</u>
<u>Total Developed Development</u>
<u>Total Developed Development</u>
(0 1 15 36
(0 1 15 36)
(0 1 15 | χ^2 Test
djusted: Scope of the standard and the degree of development of the
's home country
's home country
<u>Developed Development</u>
<u>Total Development</u>
<u>Total Development</u>
(countries <u>Countries</u>
(countries <u>Countries</u>)
(countries <u>Countries</u>)
(countries)
(countries)
(countries)
(countries)
(countries)
(countries)
(countries)
(countries)
(countries)
(countries)
(countries)
(countries)
(countries)
(countries)
(countries)
(countries)
(countries)
(countries)
(countries)
(countries)
(countries)
(countries)
(countries)
(countries)
(countries)
(countries)
(countries)
(countries)
(countries)
(countries)
(countries)
(countries)
(countries)
(countries)
(countries)
(countries)
(countries)
(countries)
(countries)
(countries)
(countries)
(countries)
(countries)
(countries)
(countries)
(countries)
(countries)
(countries)
(countries)
(countries)
(countries)
(countries)
(countries)
(countries)
(countries)
(countries)
(countries)
(countries)
(countries)
(countries)
(countries)
(countries)
(countries)
(countries)
(countries)
(countries)
(countries)
(countries)
(countries)
(countries)
(countries)
(countries)
(countries)
(countries)
(countries)
(countries)
(countries)
(countries)
(countries)
(countries)
(countries)
(countries)
(countries)
(countries)
(countries)
(countries)
(countries)
(countries)
(countries)
(countries)
(countries)
(countries)
(countries)
(countries)
(countries)
(countries)
(countries)
(countries)
(countries)
(countries)
(countries)
(countries)
(countries)
(countries)
(countries)
(countries)
(countries)
(countries)
(countries)
(countries)
(countries)
(countries)
(countries)
(countries)
(countries)
(countries)
(countries)
(countries)
(countries)
(countries)
(countries)
(countries)
(countries)
(countries)
(countries)
(countries)
(countries)
(countries) | χ^2 Test
djusted: Scope of the standard and the degree of development of the
's home country
's home country
<u>Developed Development</u>
<u>Total Development</u>
<u>Total Development</u>
(countries <u>Countries</u>
(countries <u>Countries</u>)
(countries <u>Countries</u>
)
(countries)
(countries)
(countries)
(countries)
(countries)
(countries)
(countries)
(countries)
(countries)
(countries)
(countries)
(countries)
(countries)
(countries)
(countries)
(countries)
(countries)
(countries)
(countries)
(countries)
(countries)
(countries)
(countries)
(countries)
(countries)
(countries)
(countries)
(countries)
(countries)
(countries)
(countries)
(countries)
(countries)
(countries)
(countries)
(countries)
(countries)
(countries)
(countries)
(countries)
(countries)
(countries)
(countries)
(countries)
(countries)
(countries)
(countries)
(countries)
(countries)
(countries)
(countries)
(countries)
(countries)
(countries)
(countries)
(countries)
(countries)
(countries)
(countries)
(countries)
(countries)
(countries)
(countries)
(countries)
(countries)
(countries)
(countries)
(countries)
(countries)
(countries)
(countries)
(countries)
(countries)
(countries)
(countries)
(countries)
(countries)
(countries)
(countries)
(countries)
(countries)
(countries)
(countries)
(countries)
(countries)
(countries)
(countries)
(countries)
(countries)
(countries)
(countries)
(countries)
(countries)
(countries)
(countries)
(countries)
(countries)
(countries)
(countries)
(countries)
(countries)
(countries)
(countries)
(countries)
(countries)
(countries)
(countries)
(countries)
(countries)
(countries)
(countries)
(countries)
(countries)
(countries)
(countries)
(countries)
(countries)
(countries)
(countries)
(countries)
(countries)
(countries)
(countries)
(countries)
(countries)
(countries)
(countries)
(countries) | χ^2 Test
djusted: Scope of the standard and the degree of development of the
's home country
's home country
<u>Developed Development</u>
<u>Total Development</u>
<u>Total Development</u>
(countries <u>Countries</u>
(countries <u>Countries</u>)
(countries <u>Countries</u>)
(countries)
(countries)
(countries)
(countries)
(countries)
(countries)
(countries)
(countries)
(countries)
(countries)
(countries)
(countries)
(countries)
(countries)
(countries)
(countries)
(countries)
(countries)
(countries)
(countries)
(countries)
(countries)
(countries)
(countries)
(countries)
(countries)
(countries)
(countries)
(countries)
(countries)
(countries)
(countries)
(countries)
(countries)
(countries)
(countries)
(countries)
(countries)
(countries)
(countries)
(countries)
(countries)
(countries)
(countries)
(countries)
(countries)
(countries)
(countries)
(countries)
(countries)
(countries)
(countries)
(countries)
(countries)
(countries)
(countries)
(countries)
(countries)
(countries)
(countries)
(countries)
(countries)
(countries)
(countries)
(countries)
(countries)
(countries)
(countries)
(countries)
(countries)
(countries)
(countries)
(countries)
(countries)
(countries)
(countries)
(countries)
(countries)
(countries)
(countries)
(countries)
(countries)
(countries)
(countries)
(countries)
(countries)
(countries)
(countries)
(countries)
(countries)
(countries)
(countries)
(countries)
(countries)
(countries)
(countries)
(countries)
(countries)
(countries)
(countries)
(countries)
(countries)
(countries)
(countries)
(countries)
(countries)
(countries)
(countries)
(countries)
(countries)
(countries)
(countries)
(countries)
(countries)
(countries)
(countries)
(countries)
(countries)
(countries)
(countries)
(countries)
(countries)
(countries)
(countries)
(countries)
(countries)
(countries)
(countries) | χ^2 Test
djusted: Scope of the standard and the degree of development of the
's home country
's home country
<u>Developed Development</u>
<u>Total Development</u>
<u>Total Development</u>
(countries <u>Countries</u>
(countries <u>Countries</u>)
(countries <u>Countries</u>)
(countries)
(countries)
(countries)
(countries)
(countries)
(countries)
(countries)
(countries)
(countries)
(countries)
(countries)
(countries)
(countries)
(countries)
(countries)
(countries)
(countries)
(countries)
(countries)
(countries)
(countries)
(countries)
(countries)
(countries)
(countries)
(countries)
(countries)
(countries)
(countries)
(countries)
(countries)
(countries)
(countries)
(countries)
(countries)
(countries)
(countries)
(countries)
(countries)
(countries)
(countries)
(countries)
(countries)
(countries)
(countries)
(countries)
(countries)
(countries)
(countries)
(countries)
(countries)
(countries)
(countries)
(countries)
(countries)
(countries)
(countries)
(countries)
(countries)
(countries)
(countries)
(countries)
(countries)
(countries)
(countries)
(countries)
(countries)
(countries)
(countries)
(countries)
(countries)
(countries)
(countries)
(countries)
(countries)
(countries)
(countries)
(countries)
(countries)
(countries)
(countries)
(countries)
(countries)
(countries)
(countries)
(countries)
(countries)
(countries)
(countries)
(countries)
(countries)
(countries)
(countries)
(countries)
(countries)
(countries)
(countries)
(countries)
(countries)
(countries)
(countries)
(countries)
(countries)
(countries)
(countries)
(countries)
(countries)
(countries)
(countries)
(countries)
(countries)
(countries)
(countries)
(countries)
(countries)
(countries)
(countries)
(countries)
(countries)
(countries)
(countries)
(countries)
(countries)
(countries)
(countries)
(countries)
(countries)
(countries) | χ^2 Test
djusted: Scope of the standard and the degree of development of the
's home country
's home country
<u>Developed Development</u>
<u>Total Development</u>
<u>Total Development</u>
(countries <u>Countries</u>
(countries <u>Countries</u>)
(countries <u>Countries</u>
)
(countries)
(countries)
(countries)
(countries)
(countries)
(countries)
(countries)
(countries)
(countries)
(countries)
(countries)
(countries)
(countries)
(countries)
(countries)
(countries)
(countries)
(countries)
(countries)
(countries)
(countries)
(countries)
(countries)
(countries)
(countries)
(countries)
(countries)
(countries)
(countries)
(countries)
(countries)
(countries)
(countries)
(countries)
(countries)
(countries)
(countries)
(countries)
(countries)
(countries)
(countries)
(countries)
(countries)
(countries)
(countries)
(countries)
(countries)
(countries)
(countries)
(countries)
(countries)
(countries)
(countries)
(countries)
(countries)
(countries)
(countries)
(countries)
(countries)
(countries)
(countries)
(countries)
(countries)
(countries)
(countries)
(countries)
(countries)
(countries)
(countries)
(countries)
(countries)
(countries)
(countries)
(countries)
(countries)
(countries)
(countries)
(countries)
(countries)
(countries)
(countries)
(countries)
(countries)
(countries)
(countries)
(countries)
(countries)
(countries)
(countries)
(countries)
(countries)
(countries)
(countries)
(countries)
(countries)
(countries)
(countries)
(countries)
(countries)
(countries)
(countries)
(countries)
(countries)
(countries)
(countries)
(countries)
(countries)
(countries)
(countries)
(countries)
(countries)
(countries)
(countries)
(countries)
(countries)
(countries)
(countries)
(countries)
(countries)
(countries)
(countries)
(countries)
(countries)
(countries)
(countries)
(countries)
(countries)
(countries) | χ^2 Test
djusted: Scope of the standard and the degree of development of the
's home country
's home country
's home country
<u>Developed Development</u>
<u>Total Development</u>
$\frac{Development}{Development}$
$\frac{Development}{Development}$
$\frac{Development}{Development}$
$\frac{Development}{Development}$
$\frac{Development}{Development}$
$\frac{Development}{Development}$
$\frac{Development}{Development}$
$\frac{Development}{Development}$
$\frac{Development}{Development}$
$\frac{Development}{Development}$
$\frac{Development}{Development}$
$\frac{Development}{Development}$
$\frac{Development}{Development}$
$\frac{Development}{Development}$
$\frac{Development}{Development}$
$\frac{Development}{Development}$
$\frac{Development}{Development}$
$\frac{Development}{Development}$
$\frac{Development}{Development}$
$\frac{Development}{Development}$
$\frac{Development}{Development}$
$\frac{Development}{Development}$
$\frac{Development}{Development}$
$\frac{Development}{Development}$
$\frac{Development}{Development}$
$\frac{Development}{Development}$
$\frac{Development}{Development}$
$\frac{Development}{Development}$
$\frac{Development}{Development}$
$\frac{Development}{Development}$
$\frac{Development}{Development}$
$\frac{Development}{Development}$
$\frac{Development}{Development}$
$\frac{Development}{Development}$
$\frac{Development}{Development}$
$\frac{Development}{Development}$
$\frac{Development}{Development}$
$\frac{Development}{Development}$
$\frac{Development}{Development}$
$\frac{Development}{Development}$
$\frac{Development}{Development}$
$\frac{Development}{Development}$
$\frac{Development}{Development}$
$\frac{Development}{Development}$
$\frac{Development}{Development}$
$\frac{Development}{Development}$
$\frac{Development}{Development}$
$\frac{Development}{Development}$
$\frac{Development}{Development}$
$\frac{Development}{Development}$
$\frac{Development}{Development}$
$\frac{Development}{Development}$
$\frac{Development}{Development}$
$\frac{Development}{Development}$
$\frac{Development}{Development}$
$\frac{Development}{Development}$
$\frac{Development}{Development}$
$\frac{Development}{Development}$
$\frac{Development}{Development}$
$\frac{Development}{Development}$
$\frac{Development}{Development}$
$\frac{Development}{Development}$
$\frac{Development}$ | χ^2 Test
djusted: Scope of the standard and the degree of development of the
's home country
's home country
's home country
<u>Developed Development</u>
<u>Total Development</u>
$\frac{Development}{Development}$
$\frac{Development}{Development}$
$\frac{Development}{Development}$
$\frac{Development}{Development}$
$\frac{Development}{Development}$
$\frac{Development}{Development}$
$\frac{Development}{Development}$
$\frac{Development}{Development}$
$\frac{Development}{Development}$
$\frac{Development}{Development}$
$\frac{Development}{Development}$
$\frac{Development}{Development}$
$\frac{Development}{Development}$
$\frac{Development}{Development}$
$\frac{Development}{Development}$
$\frac{Development}{Development}$
$\frac{Development}{Development}$
$\frac{Development}{Development}$
$\frac{Development}{Development}$
$\frac{Development}{Development}$
$\frac{Development}{Development}$
$\frac{Development}{Development}$
$\frac{Development}{Development}$
$\frac{Development}{Development}$
$\frac{Development}{Development}$
$\frac{Development}{Development}$
$\frac{Development}{Development}$
$\frac{Development}{Development}$
$\frac{Development}{Development}$
$\frac{Development}{Development}$
$\frac{Development}{Development}$
$\frac{Development}{Development}$
$\frac{Development}{Development}$
$\frac{Development}{Development}$
$\frac{Development}{Development}$
$\frac{Development}{Development}$
$\frac{Development}{Development}$
$\frac{Development}{Development}$
$\frac{Development}{Development}$
$\frac{Development}{Development}$
$\frac{Development}{Development}$
$\frac{Development}{Development}$
$\frac{Development}{Development}$
$\frac{Development}{Development}$
$\frac{Development}{Development}$
$\frac{Development}{Development}$
$\frac{Development}{Development}$
$\frac{Development}{Development}$
$\frac{Development}{Development}$
$\frac{Development}{Development}$
$\frac{Development}{Development}$
$\frac{Development}{Development}$
$\frac{Development}{Development}$
$\frac{Development}{Development}$
$\frac{Development}{Development}$
$\frac{Development}{Development}$
$\frac{Development}{Development}$
$\frac{Development}{Development}$
$\frac{Development}{Development}$
$\frac{Development}{Development}$
$\frac{Development}{Development}$
$\frac{Development}{Development}$
$\frac{Development}$ | χ^2 Test
djusted: Scope of the standard and the degree of development of the
's home country
's home country
's home country
<u>Developed Development</u>
<u>Total Developed Total</u>
<u>Countries Countries</u>
in 15
s turther processing 21
10
for 15
10
10
10
10
10
10
10
10
10
10
10
10
10
 | χ^2 Test
djusted: Scope of the standard and the degree of development of the
's home country
's home country
's home country
<u>Developed Development</u>
<u>Total Developm</u> | χ^2 Test
djusted: Scope of the standard and the degree of development of the
's home country
's home country
's home country
<u>Degree of development</u>
<u>Degree of development</u> | χ^2 Test
djusted: Scope of the standard and the degree of development of the
's home country
's home country
<u>Degree of development</u>
<u>Total</u>
tress further processing 21 15 36
thuther processing 21 15 36
thuther processing 21 15 40
for divided, 4 of 6 or 66.7% of cells have an expected frequency of less
one cell contains an expected frequency less than one so χ^2 is not | χ^2 Test
djusted: Scope of the standard and the degree of development of the
's home country
's home country
<u>Degree of development</u>
<u>Degree of development</u>
<u>Development</u>
<u>Degree of development</u>
<u></u> | is home country
Degree of development
Developed
Countries
Countries
Countries
21
15
36
1
Total
24
1
1
24
15
36
1
1
24
15
36
1
1
24
15
36
1
1
24
16
40
1
1
10
1
1
1
10
1
1
10
1
1
10
1
1
1
10
1
1
1
1
1
1
1
1
 | 's home country
$\begin{array}{c c} \hline Development \\ \hline Developed \\ \hline \hline \hline Developed \\ \hline \hline \hline Developed \\ \hline \hline Developed \hline \hline Developed \\ \hline Developed \\ \hline Developed \\ \hline $ | 's home country
$\begin{array}{c c} \hline Development \\ \hline Developed \\ \hline Developed \\ \hline Countries \\ \hline Countries \\ \hline Countries \\ \hline Countries \\ \hline Total \\ \hline 1 \\ \hline $ | Degree of developmentDevelopmentTotalDevelopmentDeve | |
| jical assets and agricultural
espondent's home country
leveloping Total
Countries Total
Countries 23
14 45
0.05
0.05
0.05
0.05
0.05
0.05
0.05
0.
 | jical assets and agricultural
espondent's home country
leveloping Total
Countries 23
7 22
14 45
0.05
0.05
asurement and the degree of
asurement and the degree of
<u>of development</u>
1 10
14 44
 | jical assets and agricultural
espondent's home country
leveloping Total
Countries 23
7 22
14 45
0.05
0.05
asurement and the degree of
<i>of development</i>
<i>of development</i>
1 10
14 44

 | jical assets and agricultural
espondent's home country
leveloping Total
Countries Total
Countries 23
14 45
0.05
0.05
0.05
asurement and the degree of
<i>of development</i>
<i>Countries</i> Total
<i>Development</i>
1 10
14 44
 | jical assets and agricultural
espondent's home country
leveloping Total
Countres 23
7 23
14 45
1005
0.05
asurement and the degree of
asurement and the degree of
<i>Counties</i> 17
0.05
asurement and the degree of
1
1 1
1 1
1 1
1 1
1 1
1 1
1 1
1 1
1 1
 | jical assets and agricultural
espondent's home country
leveloping Total
Countres 23
7 22
14 45
0.05
0.05
asurement and the degree of
asurement and the degree of
<i>cuntics</i> 17
0.05
0.05
0.05
14 development Total
Countries 17
0.05
0.05
0.05
0.05
0.05
0.05
0.05
0.0
 | jical assets and agricultural
espondent's home country
tereloping Total
Countries 23
7 23
14 45
0.05
asurement and the degree of
asurement and the degree of
<i>of development</i> Total
<i>Countries</i> 17
8 17
8 17
8 17
 | jeal assets and agricultural
espondent's home country
leveloping Total
Countries Total
Countries 1
14 45
123
14 45
0.05
0.05
asurement and the degree of
asurement and the degree of
Development Total
Countries Total | |
 | | 6-5 adjusted, 4 of 6 or 66.7% of cells have an expected frequency of less one cell contains an expected frequency less than one so χ^2 is not | 6-5 adjusted, 4 of 6 or 66.7% of cells have an expected frequency of less one cell contains an expected frequency less than one so χ^2 is not
 | 6-5 adjusted, 4 of 6 or 66.7% of cells have an expected frequency of less one cell contains an expected frequency less than one so χ^2 is not | 6-5 adjusted, 4 of 6 or 66.7% of cells have an expected frequency of less one cell contains an expected frequency less than one so χ^2 is not
 | Total 1 0 1
6-5 adjusted, 4 of 6 or 66.7% of cells have an expected frequency of less one cell contains an expected frequency less than one so χ^2 is not | Total Total 24 1 0 1 0 1 0 1 0 1 0 1 0 1 0 1 0 1 0 1 0 0 1 0 0 0 0 0 0 0 0 0 0 | s further processing $\begin{bmatrix} 2 & 1 & 3 \\ 1 & 0 & 1 \\ \hline Total & 24 & 16 & 40 \\ 6-5 adjusted, 4 of 6 or 66.7\% of cells have an expected frequency of less one cell contains an expected frequency less than one so \chi^2 is not$
 | Total Total 24 13 3
Total 24 16 1
5-5 adjusted, 4 of 6 or 66.7% of cells have an expected frequency of less
one cell contains an expected frequency less than one so χ^2 is not | Lress further processing 21 15 36
s further processing 2 1 1 3
Total 2 1 0 1
Total 2 4 0f 6 or 66.7% of cells have an expected frequency of less
one cell contains an expected frequency less than one so χ^2 is not

 | χ^2 Test
djusted: Scope of the standard and the degree of development of the
's home country
's home country
's home country
<u>Degree of development</u>
<u>Total</u>
fress further processing 21 0.000
for a djusted, 4 of 6 or 66.7% of cells have an expected frequency of less
one cell contains an expected frequency less than one so χ^2 is not
 | djusted: Scope of the standard and the degree of development of the
's home country
's home country
's home country
<u>Degree of development</u>
Total <u>Development</u>
$\frac{Development}{Development}$
$\frac{Development}{Development}$
$\frac{Development}{Development}$
$\frac{Development}{Development}$
$\frac{Development}{Development}$
$\frac{Development}{Development}$
$\frac{Development}{Development}$
$\frac{Development}{Development}$
$\frac{Development}{Development}$
$\frac{Development}{Development}$
$\frac{Development}{Development}$
$\frac{Development}{Development}$
$\frac{Development}{Development}$
$\frac{Development}{Development}$
$\frac{Development}{Development}$
$\frac{Development}{Development}$
$\frac{Development}{Development}$
$\frac{Development}{Development}$
$\frac{Development}{Development}$
$\frac{Development}{Development}$
$\frac{Development}{Development}$
$\frac{Development}{Development}$
$\frac{Development}{Development}$
$\frac{Development}{Development}$
$\frac{Development}{Development}$
$\frac{Development}{Development}$
$\frac{Development}{Development}$
$\frac{Development}{Development}$
$\frac{Development}{Development}$
$\frac{Development}{Development}$
$\frac{Development}{Development}$
$\frac{Development}{Development}$
$\frac{Development}{Development}$
$\frac{Development}{Development}$
$\frac{Development}{Development}$
$\frac{Development}{Development}$
$\frac{Development}{Development}$
$\frac{Development}{Development}$
$\frac{Development}{Development}$
$\frac{Development}{Development}$
$\frac{Development}{Development}$
$\frac{Development}{Development}$
$\frac{Development}{Development}$
$\frac{Development}{Development}$
$\frac{Development}{Development}$
$\frac{Development}{Development}$
$\frac{Development}{Development}$
$\frac{Development}{Development}$
$\frac{Development}{Development}$
$\frac{Development}{Development}$
$\frac{Development}{Development}$
$\frac{Development}{Development}$
$\frac{Development}{Development}$
$\frac{Development}{Development}$
$\frac{Development}{Development}$
$\frac{Development}{Development}$
$\frac{Development}{Development}$
$\frac{Development}{Development}$
$\frac{Development}{Development}$
$\frac{Development}{Development}$
$\frac{Development}{Dev$ | |
 | | | |
 | Appendix OA
χ^2 Test
χ^2 Test
χ^2 is home country
χ^2 home country
χ^2 related and the degree of development of the
χ^2 home country
$\frac{Degree of development}{Developing}$ Total
$\frac{Development}{Developing}$ Total
$\frac{Development}{Developing}$ Total
$\frac{Development}{Developing}$ Total
$\frac{Development}{Developing}$ Total
$\frac{1}{24}$ $\frac{1}{16}$ $\frac{1}{24}$
$\frac{1}{24}$ $\frac{1}{16}$ $\frac{1}{24}$
6-5 adjusted, 4 of 6 or 66.7% of cells have an expected frequency of less
one cell contains an expected frequency less than one so χ^2 is not | djusted: Scope of the standard and the degree of development of the
's home country
's home country
's home country
<u>Degree of development</u>
Total <u>Development</u>
$\frac{Development}{Countries}$ Total
ther processing 21 15 36
(unther processing 21 15 36
(outlier processing 21 15 36
(outlier processing 21 15 36
(outlier processing 21 15 36
(other pro | djusted: Scope of the standard and the degree of development of the
's home country
's home country
's home country
Degree of development
Total Development
Total Development
tress further processing 21 15 36
turther processing 21 15 36
turther processing 21 15 36
of turther processing 21 15 36
turther processing 21 15 36
of turther processing 21 15 36
turther processing 21 15 36
turther processing 21 15 36
of turther processing 21 15 36
turther procesing 21 15 36
turther processing 21 1
 | djusted: Scope of the standard and the degree of development of the
's home country
's home country
's home country
<u>Degree of development</u>
Total <u>Development</u>
$\frac{Development}{Development}$
$\frac{Development}{Development}$
$\frac{Development}{Development}$
$\frac{Development}{Development}$
$\frac{Development}{Development}$
$\frac{Development}{Development}$
$\frac{Development}{Development}$
$\frac{Development}{Development}$
$\frac{Development}{Development}$
$\frac{Development}{Development}$
$\frac{Development}{Development}$
$\frac{Development}{Development}$
$\frac{Development}{Development}$
$\frac{Development}{Development}$
$\frac{Development}{Development}$
$\frac{Development}{Development}$
$\frac{Development}{Development}$
$\frac{Development}{Development}$
$\frac{Development}{Development}$
$\frac{Development}{Development}$
$\frac{Development}{Development}$
$\frac{Development}{Development}$
$\frac{Development}{Development}$
$\frac{Development}{Development}$
$\frac{Development}{Development}$
$\frac{Development}{Development}$
$\frac{Development}{Development}$
$\frac{Development}{Development}$
$\frac{Development}{Development}$
$\frac{Development}{Development}$
$\frac{Development}{Development}$
$\frac{Development}{Development}$
$\frac{Development}{Development}$
$\frac{Development}{Development}$
$\frac{Development}{Development}$
$\frac{Development}{Development}$
$\frac{Development}{Development}$
$\frac{Development}{Development}$
$\frac{Development}{Development}$
$\frac{Development}{Development}$
$\frac{Development}{Development}$
$\frac{Development}{Development}$
$\frac{Development}{Development}$
$\frac{Development}{Development}$
$\frac{Development}{Development}$
$\frac{Development}{Development}$
$\frac{Development}{Development}$
$\frac{Development}{Development}$
$\frac{Development}{Development}$
$\frac{Development}{Development}$
$\frac{Development}{Development}$
$\frac{Development}{Development}$
$\frac{Development}{Development}$
$\frac{Development}{Development}$
$\frac{Development}{Development}$
$\frac{Development}{Development}$
$\frac{Development}{Development}$
$\frac{Development}{Development}$
$\frac{Development}{Development}$
$\frac{Development}{Development}$
$\frac{Development}{Dev$ | djusted: Scope of the standard and the degree of development of the
's home country
's home country
Country Degree of development
Total Development
tress further processing 21 15 36
there processing 21 15 36
there processing 2 1 15 36
there processing 2 15 36
there procesing 2 15 36
there pro | djusted: Scope of the standard and the degree of development of the
's home country
's home country
Degree of development
Total Development
Total Development
$\frac{Development}{Development}$
$\frac{Development}{Development}$
$\frac{Development}{Development}$
$\frac{Development}{Development}$
$\frac{Development}{Development}$
$\frac{Development}{Development}$
$\frac{Development}{Development}$
$\frac{Development}{Development}$
$\frac{Development}{Development}$
$\frac{Development}{Development}$
$\frac{Development}{Development}$
$\frac{Development}{Development}$
$\frac{Development}{Development}$
$\frac{Development}{Development}$
$\frac{Development}{Development}$
$\frac{Development}{Development}$
$\frac{Development}{Development}$
$\frac{Development}{Development}$
$\frac{Development}{Development}$
$\frac{Development}{Development}$
$\frac{Development}{Development}$
$\frac{Development}{Development}$
$\frac{Development}{Development}$
$\frac{Development}{Development}$
$\frac{Development}{Development}$
$\frac{Development}{Development}$
$\frac{Development}{Development}$
$\frac{Development}{Development}$
$\frac{Development}{Development}$
$\frac{Development}{Development}$
$\frac{Development}{Development}$
$\frac{Development}{Development}$
$\frac{Development}{Development}$
$\frac{Development}{Development}$
$\frac{Development}{Development}$
$\frac{Development}{Development}$
$\frac{Development}{Development}$
$\frac{Development}{Development}$
$\frac{Development}{Development}$
$\frac{Development}{Development}$
$\frac{Development}{Development}$
$\frac{Development}{Development}$
$\frac{Development}{Development}$
$\frac{Development}{Development}$
$\frac{Development}{Development}$
$\frac{Development}{Development}$
$\frac{Development}{Development}$
$\frac{Development}{Development}$
$\frac{Development}{Development}$
$\frac{Development}{Development}$
$\frac{Development}{Development}$
$\frac{Development}{Development}$
$\frac{Development}{Development}$
$\frac{Development}{Development}$
$\frac{Development}{Development}$
$\frac{Development}{Development}$
$\frac{Development}{Development}$
$\frac{Development}{Development}$
$\frac{Development}{Development}$
$\frac{Development}{Development}$
$\frac{Development}{Devel$ | djusted: Scope of the standard and the degree of development of the
's home country $\frac{2}{2}$ Test
's home country $\frac{2}{2}$ Test
$\frac{2}{2}$ the development of the degree of development of the $\frac{2}{2}$ | χ^2 Test
djusted: Scope of the standard and the degree of development of the
's home country
's home country
's home country
<u>Degree of development</u>
<u>Development</u>
<u>Total</u>
tress further processing
21
10
10
10
10
10
10
10
1
 | χ^2 Test
djusted: Scope of the standard and the degree of development of the
's home country
's home country
's home country
<u>Degree of development</u>
<u>Development</u>
<u>Total</u>
tress further processing
21
10
10
10
10
10
10
10
1 | χ^2 Test
djusted: Scope of the standard and the degree of development of the
's home country
's home country
's home country
<u>Degree of development</u>
<u>Total</u>
fress further processing 21 0.000
for a djusted, 4 of 6 or 66.7% of cells have an expected frequency of less
one cell contains an expected frequency less than one so χ^2 is not | χ^2 Test
djusted: Scope of the standard and the degree of development of the
's home country
's home country
's home country
<u>Degree of development</u>
<u>Total</u>
fress further processing 21 0.000
for a divided of 60.7% of cells have an expected frequency of less
one cell contains an expected frequency less than one so χ^2 is not
 | djusted: Scope of the standard and the degree of development of the
s home country
s home country
s home country
2^{s} home country
$\frac{Development}{Countries}$
$\frac{Development}{Countries}$
$\frac{Development}{Countries}$
$\frac{1}{2}$
$\frac{1}{2}$
$\frac{1}{2}$
$\frac{1}{2}$
$\frac{1}{2}$
$\frac{1}{2}$
$\frac{1}{2}$
$\frac{1}{2}$
$\frac{1}{2}$
$\frac{1}{2}$
$\frac{1}{2}$
$\frac{1}{2}$
$\frac{1}{2}$
$\frac{1}{2}$
$\frac{1}{2}$
$\frac{1}{2}$
$\frac{1}{2}$
$\frac{1}{2}$
$\frac{1}{2}$
$\frac{1}{2}$
$\frac{1}{2}$
$\frac{1}{2}$
$\frac{1}{2}$
$\frac{1}{2}$
$\frac{1}{2}$
$\frac{1}{2}$
$\frac{1}{2}$
$\frac{1}{2}$
$\frac{1}{2}$
$\frac{1}{2}$
$\frac{1}{2}$
$\frac{1}{2}$
$\frac{1}{2}$
$\frac{1}{2}$
$\frac{1}{2}$
$\frac{1}{2}$
$\frac{1}{2}$
$\frac{1}{2}$
$\frac{1}{2}$
$\frac{1}{2}$
$\frac{1}{2}$
$\frac{1}{2}$
$\frac{1}{2}$
$\frac{1}{2}$
$\frac{1}{2}$
$\frac{1}{2}$
$\frac{1}{2}$
$\frac{1}{2}$
$\frac{1}{2}$
$\frac{1}{2}$
$\frac{1}{2}$
$\frac{1}{2}$
$\frac{1}{2}$
$\frac{1}{2}$
$\frac{1}{2}$
$\frac{1}{2}$
$\frac{1}{2}$
$\frac{1}{2}$
$\frac{1}{2}$
$\frac{1}{2}$
$\frac{1}{2}$
$\frac{1}{2}$
$\frac{1}{2}$
$\frac{1}{2}$
$\frac{1}{2}$
$\frac{1}{2}$
$\frac{1}{2}$
$\frac{1}{2}$
$\frac{1}{2}$
$\frac{1}{2}$
$\frac{1}{2}$
$\frac{1}{2}$
$\frac{1}{2}$
$\frac{1}{2}$
$\frac{1}{2}$
$\frac{1}{2}$
$\frac{1}{2}$
$\frac{1}{2}$
$\frac{1}{2}$
$\frac{1}{2}$
$\frac{1}{2}$
$\frac{1}{2}$
$\frac{1}{2}$
$\frac{1}{2}$
$\frac{1}{2}$
$\frac{1}{2}$
$\frac{1}{2}$
$\frac{1}{2}$
$\frac{1}{2}$
$\frac{1}{2}$
$\frac{1}{2}$
$\frac{1}{2}$
$\frac{1}{2}$
$\frac{1}{2}$
$\frac{1}{2}$
$\frac{1}{2}$
$\frac{1}{2}$
$\frac{1}{2}$
$\frac{1}{2}$
$\frac{1}{2}$
$\frac{1}{2}$
$\frac{1}{2}$
$\frac{1}{2}$
$\frac{1}{2}$
$\frac{1}{2}$
$\frac{1}{2}$
$\frac{1}{2}$
$\frac{1}{2}$
$\frac{1}{2}$
$\frac{1}{2}$
$\frac{1}{2}$
$\frac{1}{2}$
$\frac{1}{2}$
$\frac{1}{2}$
$\frac{1}{2}$
$\frac{1}{2}$
$\frac{1}{2}$
$\frac{1}{2}$
$\frac{1}{2}$
$\frac{1}{2}$
$\frac{1}{2}$
$\frac{1}{2}$
$\frac{1}{2}$
$\frac{1}{2}$
$\frac{1}{2}$
$\frac{1}{2}$
$\frac{1}{2}$
$\frac{1}{2}$
$\frac{1}{2}$
$\frac{1}{2}$
$\frac{1}{2}$
$\frac{1}{2}$
$\frac{1}{2}$
$\frac{1}{2}$
$\frac{1}{2}$
$\frac{1}{2}$
$\frac{1}{2}$
$\frac{1}{2}$
$\frac{1}{2}$
$\frac{1}{2}$
$\frac{1}{2}$
$\frac{1}{2}$
$\frac{1}{2}$
$\frac{1}{2}$
$\frac{1}{2}$
$\frac{1}{2}$
$\frac{1}{2}$
$\frac{1}{2}$
$\frac{1}{2}$
$\frac{1}{2}$
$\frac{1}{2}$
$\frac{1}{2}$
$\frac{1}{2}$
$\frac{1}{2}$
$\frac{1}{2}$
$\frac{1}{2}$
$\frac{1}{2}$
$\frac{1}{2}$
$\frac{1}{2}$
$\frac{1}{2}$
$\frac{1}{2}$
$\frac{1}{2}$
$\frac{1}{2}$
$\frac{1}{2}$
$\frac{1}{2}$
1 | djusted: Scope of the standard and the degree of development of the
s home country
s home country
s home country
2^{s} home country
$\frac{Development}{Countries}$
$\frac{Development}{Countries}$
$\frac{Development}{Countries}$
$\frac{1}{2}$
$\frac{1}{2}$
$\frac{1}{2}$
$\frac{1}{2}$
$\frac{1}{2}$
$\frac{1}{2}$
$\frac{1}{2}$
$\frac{1}{2}$
$\frac{1}{2}$
$\frac{1}{2}$
$\frac{1}{2}$
$\frac{1}{2}$
$\frac{1}{2}$
$\frac{1}{2}$
$\frac{1}{2}$
$\frac{1}{2}$
$\frac{1}{2}$
$\frac{1}{2}$
$\frac{1}{2}$
$\frac{1}{2}$
$\frac{1}{2}$
$\frac{1}{2}$
$\frac{1}{2}$
$\frac{1}{2}$
$\frac{1}{2}$
$\frac{1}{2}$
$\frac{1}{2}$
$\frac{1}{2}$
$\frac{1}{2}$
$\frac{1}{2}$
$\frac{1}{2}$
$\frac{1}{2}$
$\frac{1}{2}$
$\frac{1}{2}$
$\frac{1}{2}$
$\frac{1}{2}$
$\frac{1}{2}$
$\frac{1}{2}$
$\frac{1}{2}$
$\frac{1}{2}$
$\frac{1}{2}$
$\frac{1}{2}$
$\frac{1}{2}$
$\frac{1}{2}$
$\frac{1}{2}$
$\frac{1}{2}$
$\frac{1}{2}$
$\frac{1}{2}$
$\frac{1}{2}$
$\frac{1}{2}$
$\frac{1}{2}$
$\frac{1}{2}$
$\frac{1}{2}$
$\frac{1}{2}$
$\frac{1}{2}$
$\frac{1}{2}$
$\frac{1}{2}$
$\frac{1}{2}$
$\frac{1}{2}$
$\frac{1}{2}$
$\frac{1}{2}$
$\frac{1}{2}$
$\frac{1}{2}$
$\frac{1}{2}$
$\frac{1}{2}$
$\frac{1}{2}$
$\frac{1}{2}$
$\frac{1}{2}$
$\frac{1}{2}$
$\frac{1}{2}$
$\frac{1}{2}$
$\frac{1}{2}$
$\frac{1}{2}$
$\frac{1}{2}$
$\frac{1}{2}$
$\frac{1}{2}$
$\frac{1}{2}$
$\frac{1}{2}$
$\frac{1}{2}$
$\frac{1}{2}$
$\frac{1}{2}$
$\frac{1}{2}$
$\frac{1}{2}$
$\frac{1}{2}$
$\frac{1}{2}$
$\frac{1}{2}$
$\frac{1}{2}$
$\frac{1}{2}$
$\frac{1}{2}$
$\frac{1}{2}$
$\frac{1}{2}$
$\frac{1}{2}$
$\frac{1}{2}$
$\frac{1}{2}$
$\frac{1}{2}$
$\frac{1}{2}$
$\frac{1}{2}$
$\frac{1}{2}$
$\frac{1}{2}$
$\frac{1}{2}$
$\frac{1}{2}$
$\frac{1}{2}$
$\frac{1}{2}$
$\frac{1}{2}$
$\frac{1}{2}$
$\frac{1}{2}$
$\frac{1}{2}$
$\frac{1}{2}$
$\frac{1}{2}$
$\frac{1}{2}$
$\frac{1}{2}$
$\frac{1}{2}$
$\frac{1}{2}$
$\frac{1}{2}$
$\frac{1}{2}$
$\frac{1}{2}$
$\frac{1}{2}$
$\frac{1}{2}$
$\frac{1}{2}$
$\frac{1}{2}$
$\frac{1}{2}$
$\frac{1}{2}$
$\frac{1}{2}$
$\frac{1}{2}$
$\frac{1}{2}$
$\frac{1}{2}$
$\frac{1}{2}$
$\frac{1}{2}$
$\frac{1}{2}$
$\frac{1}{2}$
$\frac{1}{2}$
$\frac{1}{2}$
$\frac{1}{2}$
$\frac{1}{2}$
$\frac{1}{2}$
$\frac{1}{2}$
$\frac{1}{2}$
$\frac{1}{2}$
$\frac{1}{2}$
$\frac{1}{2}$
$\frac{1}{2}$
$\frac{1}{2}$
$\frac{1}{2}$
$\frac{1}{2}$
$\frac{1}{2}$
$\frac{1}{2}$
$\frac{1}{2}$
$\frac{1}{2}$
$\frac{1}{2}$
$\frac{1}{2}$
$\frac{1}{2}$
$\frac{1}{2}$
$\frac{1}{2}$
$\frac{1}{2}$
$\frac{1}{2}$
$\frac{1}{2}$
$\frac{1}{2}$
$\frac{1}{2}$
$\frac{1}{2}$
$\frac{1}{2}$
$\frac{1}{2}$
$\frac{1}{2}$
$\frac{1}{2}$
$\frac{1}{2}$
$\frac{1}{2}$
1 | djusted: Scope of the standard and the degree of development of the
s home country
s home country
s home country
2^{s} home
country
$\frac{Development}{Countries}$
$\frac{Development}{Countries}$
$\frac{Development}{Countries}$
$\frac{1}{2}$
$\frac{1}{2}$
$\frac{1}{2}$
$\frac{1}{2}$
$\frac{1}{2}$
$\frac{1}{2}$
$\frac{1}{2}$
$\frac{1}{2}$
$\frac{1}{2}$
$\frac{1}{2}$
$\frac{1}{2}$
$\frac{1}{2}$
$\frac{1}{2}$
$\frac{1}{2}$
$\frac{1}{2}$
$\frac{1}{2}$
$\frac{1}{2}$
$\frac{1}{2}$
$\frac{1}{2}$
$\frac{1}{2}$
$\frac{1}{2}$
$\frac{1}{2}$
$\frac{1}{2}$
$\frac{1}{2}$
$\frac{1}{2}$
$\frac{1}{2}$
$\frac{1}{2}$
$\frac{1}{2}$
$\frac{1}{2}$
$\frac{1}{2}$
$\frac{1}{2}$
$\frac{1}{2}$
$\frac{1}{2}$
$\frac{1}{2}$
$\frac{1}{2}$
$\frac{1}{2}$
$\frac{1}{2}$
$\frac{1}{2}$
$\frac{1}{2}$
$\frac{1}{2}$
$\frac{1}{2}$
$\frac{1}{2}$
$\frac{1}{2}$
$\frac{1}{2}$
$\frac{1}{2}$
$\frac{1}{2}$
$\frac{1}{2}$
$\frac{1}{2}$
$\frac{1}{2}$
$\frac{1}{2}$
$\frac{1}{2}$
$\frac{1}{2}$
$\frac{1}{2}$
$\frac{1}{2}$
$\frac{1}{2}$
$\frac{1}{2}$
$\frac{1}{2}$
$\frac{1}{2}$
$\frac{1}{2}$
$\frac{1}{2}$
$\frac{1}{2}$
$\frac{1}{2}$
$\frac{1}{2}$
$\frac{1}{2}$
$\frac{1}{2}$
$\frac{1}{2}$
$\frac{1}{2}$
$\frac{1}{2}$
$\frac{1}{2}$
$\frac{1}{2}$
$\frac{1}{2}$
$\frac{1}{2}$
$\frac{1}{2}$
$\frac{1}{2}$
$\frac{1}{2}$
$\frac{1}{2}$
$\frac{1}{2}$
$\frac{1}{2}$
$\frac{1}{2}$
$\frac{1}{2}$
$\frac{1}{2}$
$\frac{1}{2}$
$\frac{1}{2}$
$\frac{1}{2}$
$\frac{1}{2}$
$\frac{1}{2}$
$\frac{1}{2}$
$\frac{1}{2}$
$\frac{1}{2}$
$\frac{1}{2}$
$\frac{1}{2}$
$\frac{1}{2}$
$\frac{1}{2}$
$\frac{1}{2}$
$\frac{1}{2}$
$\frac{1}{2}$
$\frac{1}{2}$
$\frac{1}{2}$
$\frac{1}{2}$
$\frac{1}{2}$
$\frac{1}{2}$
$\frac{1}{2}$
$\frac{1}{2}$
$\frac{1}{2}$
$\frac{1}{2}$
$\frac{1}{2}$
$\frac{1}{2}$
$\frac{1}{2}$
$\frac{1}{2}$
$\frac{1}{2}$
$\frac{1}{2}$
$\frac{1}{2}$
$\frac{1}{2}$
$\frac{1}{2}$
$\frac{1}{2}$
$\frac{1}{2}$
$\frac{1}{2}$
$\frac{1}{2}$
$\frac{1}{2}$
$\frac{1}{2}$
$\frac{1}{2}$
$\frac{1}{2}$
$\frac{1}{2}$
$\frac{1}{2}$
$\frac{1}{2}$
$\frac{1}{2}$
$\frac{1}{2}$
$\frac{1}{2}$
$\frac{1}{2}$
$\frac{1}{2}$
$\frac{1}{2}$
$\frac{1}{2}$
$\frac{1}{2}$
$\frac{1}{2}$
$\frac{1}{2}$
$\frac{1}{2}$
$\frac{1}{2}$
$\frac{1}{2}$
$\frac{1}{2}$
$\frac{1}{2}$
$\frac{1}{2}$
$\frac{1}{2}$
$\frac{1}{2}$
$\frac{1}{2}$
$\frac{1}{2}$
$\frac{1}{2}$
$\frac{1}{2}$
$\frac{1}{2}$
$\frac{1}{2}$
$\frac{1}{2}$
$\frac{1}{2}$
$\frac{1}{2}$
$\frac{1}{2}$
$\frac{1}{2}$
$\frac{1}{2}$
$\frac{1}{2}$
$\frac{1}{2}$
$\frac{1}{2}$
$\frac{1}{2}$
$\frac{1}{2}$
$\frac{1}{2}$
$\frac{1}{2}$
$\frac{1}{2}$
$\frac{1}{2}$
$\frac{1}{2}$
1 | djusted: Scope of the standard and the degree of development of the
s home country
s home country
s home country
2^{s} home country
$\frac{Development}{Countries}$
$\frac{Development}{Countries}$
$\frac{Development}{Countries}$
$\frac{1}{2}$
$\frac{1}{2}$
$\frac{1}{2}$
$\frac{1}{2}$
$\frac{1}{2}$
$\frac{1}{2}$
$\frac{1}{2}$
$\frac{1}{2}$
$\frac{1}{2}$
$\frac{1}{2}$
$\frac{1}{2}$
$\frac{1}{2}$
$\frac{1}{2}$
$\frac{1}{2}$
$\frac{1}{2}$
$\frac{1}{2}$
$\frac{1}{2}$
$\frac{1}{2}$
$\frac{1}{2}$
$\frac{1}{2}$
$\frac{1}{2}$
$\frac{1}{2}$
$\frac{1}{2}$
$\frac{1}{2}$
$\frac{1}{2}$
$\frac{1}{2}$
$\frac{1}{2}$
$\frac{1}{2}$
$\frac{1}{2}$
$\frac{1}{2}$
$\frac{1}{2}$
$\frac{1}{2}$
$\frac{1}{2}$
$\frac{1}{2}$
$\frac{1}{2}$
$\frac{1}{2}$
$\frac{1}{2}$
$\frac{1}{2}$
$\frac{1}{2}$
$\frac{1}{2}$
$\frac{1}{2}$
$\frac{1}{2}$
$\frac{1}{2}$
$\frac{1}{2}$
$\frac{1}{2}$
$\frac{1}{2}$
$\frac{1}{2}$
$\frac{1}{2}$
$\frac{1}{2}$
$\frac{1}{2}$
$\frac{1}{2}$
$\frac{1}{2}$
$\frac{1}{2}$
$\frac{1}{2}$
$\frac{1}{2}$
$\frac{1}{2}$
$\frac{1}{2}$
$\frac{1}{2}$
$\frac{1}{2}$
$\frac{1}{2}$
$\frac{1}{2}$
$\frac{1}{2}$
$\frac{1}{2}$
$\frac{1}{2}$
$\frac{1}{2}$
$\frac{1}{2}$
$\frac{1}{2}$
$\frac{1}{2}$
$\frac{1}{2}$
$\frac{1}{2}$
$\frac{1}{2}$
$\frac{1}{2}$
$\frac{1}{2}$
$\frac{1}{2}$
$\frac{1}{2}$
$\frac{1}{2}$
$\frac{1}{2}$
$\frac{1}{2}$
$\frac{1}{2}$
$\frac{1}{2}$
$\frac{1}{2}$
$\frac{1}{2}$
$\frac{1}{2}$
$\frac{1}{2}$
$\frac{1}{2}$
$\frac{1}{2}$
$\frac{1}{2}$
$\frac{1}{2}$
$\frac{1}{2}$
$\frac{1}{2}$
$\frac{1}{2}$
$\frac{1}{2}$
$\frac{1}{2}$
$\frac{1}{2}$
$\frac{1}{2}$
$\frac{1}{2}$
$\frac{1}{2}$
$\frac{1}{2}$
$\frac{1}{2}$
$\frac{1}{2}$
$\frac{1}{2}$
$\frac{1}{2}$
$\frac{1}{2}$
$\frac{1}{2}$
$\frac{1}{2}$
$\frac{1}{2}$
$\frac{1}{2}$
$\frac{1}{2}$
$\frac{1}{2}$
$\frac{1}{2}$
$\frac{1}{2}$
$\frac{1}{2}$
$\frac{1}{2}$
$\frac{1}{2}$
$\frac{1}{2}$
$\frac{1}{2}$
$\frac{1}{2}$
$\frac{1}{2}$
$\frac{1}{2}$
$\frac{1}{2}$
$\frac{1}{2}$
$\frac{1}{2}$
$\frac{1}{2}$
$\frac{1}{2}$
$\frac{1}{2}$
$\frac{1}{2}$
$\frac{1}{2}$
$\frac{1}{2}$
$\frac{1}{2}$
$\frac{1}{2}$
$\frac{1}{2}$
$\frac{1}{2}$
$\frac{1}{2}$
$\frac{1}{2}$
$\frac{1}{2}$
$\frac{1}{2}$
$\frac{1}{2}$
$\frac{1}{2}$
$\frac{1}{2}$
$\frac{1}{2}$
$\frac{1}{2}$
$\frac{1}{2}$
$\frac{1}{2}$
$\frac{1}{2}$
$\frac{1}{2}$
$\frac{1}{2}$
$\frac{1}{2}$
$\frac{1}{2}$
$\frac{1}{2}$
$\frac{1}{2}$
$\frac{1}{2}$
$\frac{1}{2}$
$\frac{1}{2}$
$\frac{1}{2}$
$\frac{1}{2}$
$\frac{1}{2}$
$\frac{1}{2}$
$\frac{1}{2}$
$\frac{1}{2}$
$\frac{1}{2}$
$\frac{1}{2}$
$\frac{1}{2}$
$\frac{1}{2}$
$\frac{1}{2}$
$\frac{1}{2}$
1 | djusted: Scope of the standard and the degree of development of the
s home country
s home country
s home country
2^{s} home country
$\frac{Development}{Countries}$
$\frac{Development}{Countries}$
$\frac{Development}{Countries}$
$\frac{1}{2}$
$\frac{1}{2}$
$\frac{1}{2}$
$\frac{1}{2}$
$\frac{1}{2}$
$\frac{1}{2}$
$\frac{1}{2}$
$\frac{1}{2}$
$\frac{1}{2}$
$\frac{1}{2}$
$\frac{1}{2}$
$\frac{1}{2}$
$\frac{1}{2}$
$\frac{1}{2}$
$\frac{1}{2}$
$\frac{1}{2}$
$\frac{1}{2}$
$\frac{1}{2}$
$\frac{1}{2}$
$\frac{1}{2}$
$\frac{1}{2}$
$\frac{1}{2}$
$\frac{1}{2}$
$\frac{1}{2}$
$\frac{1}{2}$
$\frac{1}{2}$
$\frac{1}{2}$
$\frac{1}{2}$
$\frac{1}{2}$
$\frac{1}{2}$
$\frac{1}{2}$
$\frac{1}{2}$
$\frac{1}{2}$
$\frac{1}{2}$
$\frac{1}{2}$
$\frac{1}{2}$
$\frac{1}{2}$
$\frac{1}{2}$
$\frac{1}{2}$
$\frac{1}{2}$
$\frac{1}{2}$
$\frac{1}{2}$
$\frac{1}{2}$
$\frac{1}{2}$
$\frac{1}{2}$
$\frac{1}{2}$
$\frac{1}{2}$
$\frac{1}{2}$
$\frac{1}{2}$
$\frac{1}{2}$
$\frac{1}{2}$
$\frac{1}{2}$
$\frac{1}{2}$
$\frac{1}{2}$
$\frac{1}{2}$
$\frac{1}{2}$
$\frac{1}{2}$
$\frac{1}{2}$
$\frac{1}{2}$
$\frac{1}{2}$
$\frac{1}{2}$
$\frac{1}{2}$
$\frac{1}{2}$
$\frac{1}{2}$
$\frac{1}{2}$
$\frac{1}{2}$
$\frac{1}{2}$
$\frac{1}{2}$
$\frac{1}{2}$
$\frac{1}{2}$
$\frac{1}{2}$
$\frac{1}{2}$
$\frac{1}{2}$
$\frac{1}{2}$
$\frac{1}{2}$
$\frac{1}{2}$
$\frac{1}{2}$
$\frac{1}{2}$
$\frac{1}{2}$
$\frac{1}{2}$
$\frac{1}{2}$
$\frac{1}{2}$
$\frac{1}{2}$
$\frac{1}{2}$
$\frac{1}{2}$
$\frac{1}{2}$
$\frac{1}{2}$
$\frac{1}{2}$
$\frac{1}{2}$
$\frac{1}{2}$
$\frac{1}{2}$
$\frac{1}{2}$
$\frac{1}{2}$
$\frac{1}{2}$
$\frac{1}{2}$
$\frac{1}{2}$
$\frac{1}{2}$
$\frac{1}{2}$
$\frac{1}{2}$
$\frac{1}{2}$
$\frac{1}{2}$
$\frac{1}{2}$
$\frac{1}{2}$
$\frac{1}{2}$
$\frac{1}{2}$
$\frac{1}{2}$
$\frac{1}{2}$
$\frac{1}{2}$
$\frac{1}{2}$
$\frac{1}{2}$
$\frac{1}{2}$
$\frac{1}{2}$
$\frac{1}{2}$
$\frac{1}{2}$
$\frac{1}{2}$
$\frac{1}{2}$
$\frac{1}{2}$
$\frac{1}{2}$
$\frac{1}{2}$
$\frac{1}{2}$
$\frac{1}{2}$
$\frac{1}{2}$
$\frac{1}{2}$
$\frac{1}{2}$
$\frac{1}{2}$
$\frac{1}{2}$
$\frac{1}{2}$
$\frac{1}{2}$
$\frac{1}{2}$
$\frac{1}{2}$
$\frac{1}{2}$
$\frac{1}{2}$
$\frac{1}{2}$
$\frac{1}{2}$
$\frac{1}{2}$
$\frac{1}{2}$
$\frac{1}{2}$
$\frac{1}{2}$
$\frac{1}{2}$
$\frac{1}{2}$
$\frac{1}{2}$
$\frac{1}{2}$
$\frac{1}{2}$
$\frac{1}{2}$
$\frac{1}{2}$
$\frac{1}{2}$
$\frac{1}{2}$
$\frac{1}{2}$
$\frac{1}{2}$
$\frac{1}{2}$
$\frac{1}{2}$
$\frac{1}{2}$
$\frac{1}{2}$
$\frac{1}{2}$
$\frac{1}{2}$
$\frac{1}{2}$
$\frac{1}{2}$
$\frac{1}{2}$
$\frac{1}{2}$
$\frac{1}{2}$
$\frac{1}{2}$
$\frac{1}{2}$
$\frac{1}{2}$
$\frac{1}{2}$
$\frac{1}{2}$
1 | χ^2 Test
djusted: Scope of the standard and the degree of development of the
's home country
's home country
's home country
<u>Degree of development</u>
<u>Total</u>
fress further processing 21 0.15 36
(a further processing 21 1.5 36
(a further processing 21 1.5 36
(a further processing 2.1 1.5 36
(a further processing 2.1 1.5 36
(a further processing 2.1 1.5 36
(b fu
 | χ^2 Test
djusted: Scope of the standard and the degree of development of the
's home country
's home country
's home country
<u>Degree of development</u>
<u>Total</u>
fress further processing 21 0.15 36
(a further processing 21 1.5 36
(a further processing 21 1.5 36
(a further processing 2.1 1.5 36
(a further processing 2.1 1.5 36
(a further processing 2.1 1.5 36
(b fu | χ^2 Test
djusted: Scope of the standard and the degree of development of the
's home country
's home country
's home country
<u>Developed Development</u>
<u>Total Developed Total</u>
<u>Total Developed Developing</u>
(countries 10 15 36
(countries 21 15 36
(countries 21 15 36
(contains an expected frequency of less
one cell contains an expected frequency of less than one so χ^2 is not | χ^2 Test
djusted: Scope of the standard and the degree of development of the
's home country
's home country
<u>Developed Development</u>
<u>Total Development</u>
<u>Aress further processing 21 15 36</u>
s further processing 21 1 3
found
<u>Countries 36</u>
6-5 adjusted, 4 of 6 or 66.7% of cells have an expected frequency of less
one cell contains an expected frequency less than one so χ^2 is not
 | χ^2 Test
djusted: Scope of the standard and the degree of development of the
's home country
's home country
's home country
's home country
Developed Development
Total Development
Countries Total Total
Areas further processing 21 15 36
turther processing 21 15 36
turther processing 21 15 36
for the total total Countries 15 36
on the total start of the total tot | χ^2 Test
djusted: Scope of the standard and the degree of development of the
's home country
's home country
's home country
's home country
Developed Development
Total Development
Countries Countries Total
Areas further processing 21 15 36
turther processing 21 15 36
of turther processing 21 15 36
for the force of 60 for 66 7% of cells have an expected frequency of less
one cell contains an expected frequency less than one so χ^2 is not | χ^2 Test
djusted: Scope of the standard and the degree of development of the
-s home country
-s home country
-s home country
-s home country
-s further processing 21 Developing Total
-dress further processing 21 15 36
- turther processing 21 15 36
- turther processing 21 15 36
- turther processing 21 15 36
- total 24 of 6 or 66.7% of cells have an expected frequency of less
one cell contains an expected frequency less than one so χ^2 is not | 's home country
Degree of development
$\frac{Developed}{Developing}$ Total
$\frac{Developed}{Countries}$ Total
further processing 21 15 36
turther processing 2 1 5 36
further processing 2 1 6 40
6-5 adjusted, 4 of 6 or 66.7% of cells have an expected frequency of less
one cell contains an expected frequency less than one so χ^2 is not
 | 's home country
$\begin{array}{c c} \hline Degree of development \\ \hline Developed \\ \hline Countries \\ \hline 1 \\ $ | 's home country
$\begin{array}{c c c c c c c c c c c c c c c c c c c $ | Degree of developmentDeveloped </td
 | |
| ical assets and agricultural
espondent's home country
<u>evelopment</u>
<u>Development</u>
<u>Countries</u>
14 45
12
14 45
0.05
asurement and the degree of
<u>countries</u>
0.05
asurement and the degree of
<u>countries</u>
17
1
10
14 44
 | ical assets and agricultural
esepondent's home country
<u>evelopment</u>
<u>Development</u>
<u>Countres</u>
14 45
12
14 45
0.05
asurement and the degree of
<u>countres</u>
0.05
asurement and the degree of
<u>asurement</u> Total
<u>Countres</u>
17 22
14 45
0.05
<u>asurement</u> Total
<u>Countres</u>
17 22
19 45
10 45
11 10
11 1 | ical assets and agricultural
espondent's home country
levelopment
Developing Total
Curries 23
14 45
0.05
asurement and the degree of
<i>counties</i> 17
0.05
asurement and the degree of
<i>counties</i> 17
0.05
<i>counties</i> 17
<i>counties</i> 17

 | ical assets and agricultural
espondent's home country
<u>evelopment</u>
<u>Developing</u>
<u>asurement and the degree of</u>
<u>or Counties</u>
<u>or Counties</u>
 | ical assets and agricultural
espondent's home country
levelopment
Development
T 23
T 23
I 4 45
0.05
asurement and the degree of
asurement and the degree of
Development
T 22
I 4 44
asurement and the degree of
Development
T 22
I 4 45
0.05
asurement and the degree of
Development
I 1 10
Development
I 1 10
Development
 | ical assets and agricultural
espondent's home country
levelopment
Developing Total
Developing Total
Cumped as 'other views'.
0.05
asurement and the degree of
<i>of development</i>
<i>Countries</i>
<i>1</i>
<i>1</i>
<i>1</i>
<i>1</i>
<i>1</i>
<i>1</i>
<i>1</i>
<i>1</i>
<i>1</i>
<i>1</i>
 | ical assets and agricultural
espondent's home country
levelopment
Development
T 23
14 45
0.05
0.05
asurement and the degree of
Baurenter and the degree of
Countries
0.05
0.05
0.05
0.05
0.05
0.05
0.05
0.0
 | ical assets and agricultural
espondent's home country
tevelopment
Countries
14
13
12
14
14
23
14
23
14
23
14
23
14
23
14
23
14
23
14
23
14
23
14
23
14
23
14
23
14
23
14
23
14
23
14
23
14
23
14
23
14
23
14
23
14
23
14
23
14
23
14
23
14
23
14
23
14
14
23
14
14
23
14
14
23
14
14
14
14
14
14
14
14
14
14
14
14
14
 | | | |
 | |
 | | |
 | | |

 | | | |
 | | |
 | | |
 | | |
 | | |
 | | | |
 | | |
 | | |
 | | |
 | | |
 | |
 | | | |
| jical assets and agricultural
espondent's home country
leveloping Total
Countries Total
Countries Total
14 45
0.05
0.05
0.05
0.05
0.05
0.05
0.05
0.
 | jical assets and agricultural
espondent's home country
leveloping Total
Countries Total
Countries 1 23
1 23
1 23
1 23
0.05
0.05
0.05
Bsurement and the degree of
Bsurement and the degree of
1 1 10
1 1 10
1 1 10
1 1 10
1 1 10
1 1 10
1 10 | ical assets and agricultural
espondent's home country
leveloping Total
Countries Total
Countries 23
1 22
14 45
0.05
0.05
0.05
asurement and the degree of
asurement and the degree of
<i>af development</i>
<i>Countries</i> Total
<i>Countries</i> Total
1 1 10

 | ical assets and agricultural
espondent's home country
leveloping Total
Countries Total
Countries 23
1 22
14 45
0.05
0.05
0.05
asurement and the degree of
asurement and the degree of
<i>af development</i>
<i>Countries</i> Total
<i>Development</i>
1 1 10
 | ical assets and agricultural
espondent's home country
leveloping Total
Countries Total
Countries 1
1 23
1 23
1 23
1 23
1 23
0.05
0.05
0.05
asurement and the degree of
<i>counties</i> 1
0.05
0.05
1 1 23
0.05
0.05
1 1 22
0.05
0.05
0.05
0.05
0.05
0.05
0.05
0.

 | ical assets and agricultural
espondent's home country
leveloping Total
Countries Total
Countries 1
1 23
14 45
0.05
0.05
0.05
asurement and the degree of
<i>of development</i> Total
<i>Development</i> Total
<i>Countries</i> 1
0.05
0.05
0.05
0.05
0.05
0.05
0.05
0.0
 | ical assets and agricultural
espondent's home country
leveloping Total
Countries Total
Countries 1
14 45
12 23
14 45
0.05
asurement and the degree of
asurement and the degree of
Countries 17
5 17
0.05
asurement and the degree of
Countries 1
0.05
asurement and the degree of
Countries 1
0.05
asurement and the degree of
Development 1
0.05
asurement and the degree of
Countries 1
0.05
asurement and the degree of 1
0.05
0.05
0.05
0.05
0.05
0.05
0.05
0.0 | ical assets and agricultural
espondent's home country
leveloping Total
Developing Total
Countries 23
14 45
19 22
14
45
0.05
0.05
0.05
asurement and the degree of
Development Total
Countries Total | | | |
 |
 | | |
 | | |
 |

 | |
 | | | |
 | | |
 | | |
 | | |
 | | | |
 | | |
 | | |
 | | |
 | | |
 | | |
 | |
 | |
| ical assets and agricultural
espondent's home country
teretymment
Developing Total
Countries Total
Countries 14 45
1005
asurement and the degree of
asurement and the degree of
countries Total
Countries Total
14 44
 | ical assets and agricultural
espondent's home country
teretopment
Developing Total
Countries 23
1 23
1 23
1 23
1 23
1 23
1 23
1 23
1
 | ical assets and agricultural
espondent's home country
tereforment
Developing Total
Countries 23
1 22
14 45
0.05
asurement and the degree of
0.05
asurement and the degree of
0.05
1 0.04
0.05
1 1 10
1 10
1 1 10
1 1

 | ical assets and agricultural
espondent's home country
tereforment
Developing Total
Countries 23
1 22
14 45
0.05
0.05
0.05
asurement and the degree of
countries Total
0.05
0.05
1 1 4 44
1 4 44
 | ical assets and agricultural
espondent's home country
levelopment
Developing Total
Cumtries 23
14 45
0.05
asurement and the degree of
asurement and the degree of
<i>Countries</i> 17
0.05
asurement and the degree of
<i>Countries</i> 17
1 1
0.05
asurement and the degree of
<i>Countries</i> 17
1 1
0.05
asurement and the degree of
<i>Countries</i> 17
1 1
1 1
1 1
1 1
1 1
1 1
1 1
1 1
1 1

 | ical assets and agricultural
espondent's home country
levelopment
Developing Total
Countries Total
Countries
0.05
asurement and the degree of
<i>of development</i>
<i>Countries</i>
1
<i>of development</i>
<i>Countries</i>
1
<i>1</i>
<i>1</i>
<i>1</i>
<i>1</i>
<i>1</i>
<i>1</i>
<i>1</i>
<i>1</i>
<i>1</i>
 | ical assets and agricultural
espondent's home country
levelopment
Development
T 23
14 45
0.05
0.05
asurement and the degree of
Baurentent and the degree of
Countries Total
Countries Total
Countries Total
 | ical assets and agricultural
espondent's home country
tevelopment
Countries
14
13
12
14
14
14
23
14
23
14
23
14
23
14
23
14
23
14
23
14
23
14
23
14
23
14
23
14
23
14
23
14
23
14
23
14
23
14
23
14
23
14
23
14
23
14
23
14
23
14
23
14
23
14
23
14
23
14
14
23
14
14
23
14
14
23
14
14
23
14
14
23
14
14
23
14
14
23
14
14
23
14
14
14
14
14
14
14
14
14
14
14
14
14 | | |
 | |
 | •
 | |
 | | |
 |

 | |
 | | | |
 | | |
 | | |
 | | |
 | | | |
 | | |
 | | |
 | | |
 | |
 | | |
 | | |
 | |
| luency less than one so χ is not
gical assets and agricultural
espondent's home country
leveloping Total
Countries 2.3
7 2.3
14 4.5
0.05
0.05
0.05
asurement and the degree of
a late total
$\frac{development}{1}$ Total
$\frac{development}{1}$ Total
$\frac{development}{1}$ Total
$\frac{1}{2}$ 4.4
 | luency less than one so χ is not
gical assets and agricultural
espondent's home country
erveloping Total
Countres 2.3
7 2.3
14 45
0.05
0.05
0.05
0.05
0.05
0.05
0.05
0.
 | luency less than one so χ is not
gical assets and agricultural
espondent's home country
terelopment
Developing TotalCountres 237 2214 450.050.050.050.050.050.050.050.

 | luency less than one so χ is not
gical assets and agricultural
espondent's home country
tereloping Total
Countres 2.3
7 2.3
14 45
0.05
0.05
0.05
0.05
0.05
0.05
0.05
0.
 | luency less than one so χ is not
gical assets and agricultural
espondent's home country
evelopment
Development
rouped as 'other views'.
0.05
asurement and the degree of
$\frac{1}{1}$ $\frac{22}{23}$
14 $\frac{45}{12}$
0.05
asurement and the degree of
$\frac{1}{14}$ $\frac{1}{12}$
$\frac{1}{12}$
$\frac{1}{12}$
$\frac{1}{12}$
$\frac{1}{12}$
$\frac{1}{12}$
$\frac{1}{12}$
 | luency less than one so χ is not
gical assets and agricultural
espondent's home country
evelopment
Development
rouped as 'other views'.
0.05
0.05
0.05
$\frac{7}{23}$
14
$\frac{45}{45}$
0.05
0.05
asurement and the degree of
$\frac{1}{2}$ $\frac{1}{17}$
$\frac{1}{22}$
$\frac{1}{22}$
$\frac{1}{22}$
$\frac{1}{22}$
$\frac{1}{22}$
$\frac{1}{22}$
$\frac{1}{22}$
$\frac{1}{22}$
$\frac{1}{22}$
$\frac{1}{22}$
$\frac{1}{22}$
$\frac{1}{22}$
$\frac{1}{22}$
$\frac{1}{22}$
$\frac{1}{22}$
$\frac{1}{22}$
$\frac{1}{22}$
$\frac{1}{22}$
$\frac{1}{22}$
$\frac{1}{22}$
$\frac{1}{22}$
$\frac{1}{22}$
$\frac{1}{22}$
$\frac{1}{22}$
$\frac{1}{22}$
$\frac{1}{22}$
$\frac{1}{22}$
$\frac{1}{22}$
$\frac{1}{22}$
$\frac{1}{22}$
$\frac{1}{22}$
$\frac{1}{22}$
$\frac{1}{22}$
$\frac{1}{22}$
$\frac{1}{22}$
$\frac{1}{22}$
$\frac{1}{22}$
$\frac{1}{22}$
$\frac{1}{22}$
$\frac{1}{22}$
$\frac{1}{22}$
$\frac{1}{22}$
$\frac{1}{22}$
$\frac{1}{22}$
$\frac{1}{22}$
$\frac{1}{22}$
$\frac{1}{22}$
$\frac{1}{22}$
$\frac{1}{22}$
$\frac{1}{22}$
$\frac{1}{22}$
$\frac{1}{22}$
$\frac{1}{22}$
$\frac{1}{22}$
$\frac{1}{2}$
$\frac{1}{2}$
$\frac{1}{2}$
$\frac{1}{2}$
$\frac{1}{2}$
$\frac{1}{2}$
$\frac{1}{2}$
$\frac{1}{2}$
$\frac{1}{2}$
$\frac{1}{2}$
$\frac{1}{2}$
$\frac{1}{2}$
$\frac{1}{2}$
$\frac{1}{2}$
$\frac{1}{2}$
$\frac{1}{2}$
$\frac{1}{2}$
$\frac{1}{2}$
$\frac{1}{2}$
$\frac{1}{2}$
$\frac{1}{2}$
$\frac{1}{2}$
$\frac{1}{2}$
$\frac{1}{2}$
$\frac{1}{2}$
$\frac{1}{2}$
$\frac{1}{2}$
$\frac{1}{2}$
$\frac{1}{2}$
$\frac{1}{2}$
$\frac{1}{2}$
$\frac{1}{2}$
$\frac{1}{2}$
$\frac{1}{2}$
$\frac{1}{2}$
$\frac{1}{2}$
$\frac{1}{2}$
$\frac{1}{2}$
$\frac{1}{2}$
$\frac{1}{2}$
$\frac{1}{2}$
$\frac{1}{2}$
$\frac{1}{2}$
$\frac{1}{2}$
$\frac{1}{2}$
$\frac{1}{2}$
$\frac{1}{2}$
$\frac{1}{2}$
$\frac{1}{2}$
$\frac{1}{2}$
$\frac{1}{2}$
$\frac{1}{2}$
$\frac{1}{2}$
$\frac{1}{2}$
$\frac{1}{2}$
$\frac{1}{2}$
$\frac{1}{2}$
$\frac{1}{2}$
$\frac{1}{2}$
$\frac{1}{2}$
$\frac{1}{2}$
$\frac{1}{2}$
$\frac{1}{2}$
$\frac{1}{2}$
$\frac{1}{2}$
$\frac{1}{2}$
$\frac{1}{2}$
$\frac{1}{2}$
$\frac{1}{2}$
$\frac{1}{2}$
$\frac{1}{2}$
$\frac{1}{2}$
$\frac{1}{2}$
$\frac{1}{2}$
$\frac{1}{2}$
$\frac{1}{2}$
$\frac{1}{2}$
$\frac{1}{2}$
$\frac{1}{2}$
$\frac{1}{2}$
$\frac{1}{2}$
$\frac{1}{2}$
$\frac{1}{2}$
$\frac{1}{2}$
$\frac{1}{2}$
$\frac{1}{2}$
$\frac{1}{2}$
$\frac{1}{2}$
$\frac{1}{2}$
$\frac{1}{2}$
$\frac{1}{2}$
$\frac{1}{2}$
$\frac{1}{2}$
$\frac{1}{2}$
$\frac{1}{2}$
$\frac{1}{2}$
$\frac{1}{2}$
$\frac{1}{2}$
$\frac{1}{2}$
$\frac{1}{2}$
$\frac{1}{2}$
$\frac{1}{2}$
$\frac{1}{2}$
$\frac{1}{2}$
$\frac{1}{2}$
$\frac{1}{2}$
$\frac{1}{2}$
$\frac{1}{2}$
$\frac{1}{2}$
$\frac{1}{2}$
$\frac{1}{2}$
$\frac{1}{2}$
$\frac{1}{2}$
$\frac{1}{2}$
$\frac{1}{2}$
$\frac{1}{2}$
$\frac{1}{2}$
$\frac{1}{2}$
$\frac{1}{2}$
$\frac{1}{2}$
$\frac{1}{2}$
 | luency less than one so χ is not
gical assets and agricultural
espondent's home country
evelopment
T 23
T 23
T 23
ruped as 'other views'
0.05
asurement and the degree of
<i>counties</i>
0.05
asurement and the degree of
<i>counties</i>
0.05
asurement and the degree of
<i>counties</i>
0.05
asurement and the degree of
<i>counties</i>
0.05
asurement and the degree of
<i>counties</i>
0.05
<i>counties</i>
0.05
<i>counties</i>
0.05
<i>counties</i>
0.05
<i>counties</i>
0.05
<i>counties</i>
0.05
<i>counties</i>
0.05
<i>counties</i>
0.05
<i>counties</i>
0.05
<i>counties</i>
0.05
<i>counties</i>
0.05
<i>counties</i>
0.05
<i>counties</i>
0.05
<i>counties</i>
0.05
<i>counties</i>
0.05
<i>counties</i>
0.05
<i>counties</i>
0.05
<i>counties</i>
0.05
<i>counties</i>
0.05
<i>counties</i>
0.05
<i>counties</i>
0.05
<i>counties</i>
0.05
<i>counties</i>
0.05
<i>counties</i>
0.05
<i>counties</i>
0.05
<i>counties</i>
0.05
<i>counties</i>
0.05
<i>counties</i>
0.05
<i>counties</i>
0.05
<i>counties</i>
0.05
<i>counties</i>
0.05
<i>counties</i>
0.05
<i>counties</i>
0.05
<i>counties</i>
0.05
<i>counties</i>
0.05
<i>counties</i>
0.05
<i>counties</i>
0.05
<i>counties</i>
0.05
<i>counties</i>
0.05
<i>counties</i>
0.05
<i>counties</i>
0.05
<i>counties</i>
0.05
<i>counties</i>
0.05
<i>counties</i>
0.05
<i>counties</i>
0.05
<i>counties</i>
0.05
<i>counties</i>
0.05
<i>counties</i>
0.05
<i>counties</i>
0.05
<i>counties</i>
0.05
<i>counties</i>
0.05
<i>counties</i>
0.05
<i>counties</i>
0.05
<i>counties</i>
0.05
<i>counties</i>
0.05
<i>counties</i>
0.05
<i>counties</i>
0.05
<i>counties</i>
0.05
<i>counties</i>
0.05
<i>counties</i>
0.05
<i>counties</i>
0.05
<i>counties</i>
0.05
<i>counties</i>
0.05
<i>counties</i>
0.05
<i>counties</i>
0.05
<i>counties</i>
0.05
<i>counties</i>
0.05
<i>counties</i>
0.05
<i>counties</i>
0.05
<i>counties</i>
0.05
<i>counties</i>
0.05
<i>counties</i>
0.05
<i>counties</i>
0.05
<i>counties</i>
0.05
0.05
<i>counties</i>
0.05
<i>counties</i>
0.05
<i>counties</i>
0.05
<i>counties</i>
0.05
<i>counties</i>
0.05
<i>counties</i>
0.05
<i>counties</i>
0.05
<i>counties</i>
0.05
<i>counties</i>
0.05
<i>counties</i>
0.05
<i>counties</i>
0.05
<i>counties</i>
0.05
<i>counties</i>
0.05
<i>counties</i>
0.05
<i>counties</i>
0.05
<i>counties</i>
0.05
<i>counties</i>
0.05
<i>counties</i>
0.05
<i>counties</i>
0.05
<i>counties</i>
0.05
<i>counties</i>
0.05
<i>counties</i>
0.05
<i>counties</i>
0.05
<i>counties</i>
0.05
<i>counties</i>
0.05
<i>counties</i>
0.05
<i>counties</i>
0.05
<i>counties</i>
0.05
<i>counties</i>
0.05
<i>counties</i>
0.05
<i>counties</i>
0.05
<i>counties</i>
0
 | luency less than one so χ is not
gical assets and agricultural
espondent's home country
evelopment
Development
rouped as 'other views'.
0.05
$\frac{7}{23}$
0.05
0.05
$\frac{7}{23}$
0.05
0.05
$\frac{7}{23}$
0.05
0.05
$\frac{7}{23}$
14
$\frac{23}{45}$
0.05
0.05
$\frac{7}{23}$
14
$\frac{23}{45}$
0.05
$\frac{7}{23}$
14
$\frac{23}{45}$
0.05
$\frac{7}{23}$
17
$\frac{23}{45}$
0.05
$\frac{7}{23}$
0.05
$\frac{7}{23}$
0.05
$\frac{7}{23}$
0.05
$\frac{7}{23}$
0.05
$\frac{7}{23}$
0.05
$\frac{7}{23}$
0.05
$\frac{7}{23}$
0.05
$\frac{7}{23}$
0.05
$\frac{7}{23}$
0.05
$\frac{7}{23}$
0.05
$\frac{7}{23}$
0.05
$\frac{7}{23}$
0.05
$\frac{7}{23}$
0.05
$\frac{7}{23}$
0.05
$\frac{7}{23}$
0.05
$\frac{7}{23}$
0.05
$\frac{7}{23}$
0.05
$\frac{7}{23}$
0.05
$\frac{7}{23}$
0.05
$\frac{7}{23}$
0.05
$\frac{7}{23}$
0.05
$\frac{7}{23}$
0.05
$\frac{7}{23}$
0.05
$\frac{7}{23}$
0.05
$\frac{7}{23}$
0.05
$\frac{7}{23}$
0.05
$\frac{7}{23}$
0.05
$\frac{7}{23}$
0.05
$\frac{7}{23}$
0.05
$\frac{7}{23}$
0.05
$\frac{7}{23}$
0.05
$\frac{7}{23}$
0.05
$\frac{7}{23}$
0.05
$\frac{7}{23}$
0.05
$\frac{7}{23}$
0.05
$\frac{7}{23}$
0.05
$\frac{7}{23}$
0.05
$\frac{7}{23}$
0.05
$\frac{7}{23}$
0.05
$\frac{7}{23}$
0.05
$\frac{7}{23}$
0.05
$\frac{7}{23}$
0.05
$\frac{7}{23}$
0.05
$\frac{7}{23}$
0.05
$\frac{7}{23}$
0.05
$\frac{7}{23}$
0.05
$\frac{7}{23}$
0.05
$\frac{7}{23}$
0.05
$\frac{7}{23}$
0.05
$\frac{7}{23}$
0.05
$\frac{7}{23}$
0.05
$\frac{7}{23}$
0.05
$\frac{7}{23}$
0.05
$\frac{7}{23}$
0.05
$\frac{7}{23}$
0.05
$\frac{7}{23}$
0.05
$\frac{7}{23}$
0.05
$\frac{7}{23}$
0.05
$\frac{7}{23}$
0.05
$\frac{7}{23}$
0.05
$\frac{7}{23}$
0.05
$\frac{7}{23}$
0.05
$\frac{7}{23}$
0.05
$\frac{7}{23}$
0.05
$\frac{7}{23}$
0.05
$\frac{7}{23}$
0.05
$\frac{7}{23}$
0.05
$\frac{7}{23}$
0.05
$\frac{7}{23}$
0.05
$\frac{7}{23}$
0.05
$\frac{7}{23}$
0.05
$\frac{7}{23}$
0.05
$\frac{7}{23}$
0.05
$\frac{7}{23}$
0.05
$\frac{7}{23}$
0.05
$\frac{7}{23}$
0.05
$\frac{7}{23}$
0.05
$\frac{7}{23}$
0.05
$\frac{7}{23}$
0.05
$\frac{7}{23}$
0.05
$\frac{7}{23}$
0.05
$\frac{7}{23}$
0.05
$\frac{7}{23}$
0.05
$\frac{7}{23}$
0.05
$\frac{7}{23}$
0.05
$\frac{7}{23}$
0.05
$\frac{7}{23}$
0.05
$\frac{7}{23}$
0.05
$\frac{7}{23}$
0.05
$\frac{7}{23}$
0.05
$\frac{7}{23}$
0.05
$\frac{7}{23}$
0.05
$\frac{7}{23}$
0.05
$\frac{7}{23}$
0.05
$\frac{7}{23}$
0.05
$\frac{7}{23}$
0.05
$\frac{7}{23}$
0.05
$\frac{7}{23}$
0.05
$\frac{7}{23}$
0.05
$\frac{7}{23}$
0.05
$\frac{7}{23}$
0.05
$\frac{7}{23}$
0.05
$\frac{7}{23}$
0.05
$\frac{7}{23}$
0.05
$\frac{7}{23}$
0.05
$\frac{7}{23}$
0.05
$\frac{7}{23}$
0.0 | 201 | 2 uot
 | | |
 | |
 | Total 1 0 1 Total 24 16 40 le 6-5 adjusted, 4 of 6 or 66.7% of cells have an expected frequency of less 1 1 | Total processing 1 0 1 0 1
Total 24 16 40
If $6-5$ adjusted, 4 of 6 or 66.7% of cells have an expected frequency of less | ess further processing 2 1 3
Total 24 16 40
le 6-5 adjusted, 4 of 6 or 66.7% of cells have an expected frequency of less
 | ter further processing 21 13 56
ever further processing 2 1 3
Total 24 16 40
le 6-5 adjusted, 4 of 6 or 66.7% of cells have an expected frequency of less | iddress further processing211536est further processing213Total241640fe 6-5 adjusted, 4 of 6 or 66.7% of cells have an expected frequency of less

 | χ^2 Test
adjusted: Scope of the standard and the degree of development of the
fif's home country
if's home country
$\frac{Degree of development}{Development}$ Total
$\frac{Development}{Countries}$ Total
evaluation
$\frac{21}{1}$ $\frac{15}{15}$ $\frac{36}{36}$
evaluation
$\frac{21}{1}$ $\frac{1}{15}$ $\frac{3}{10}$
for all $\frac{24}{16}$ $\frac{16}{16}$ $\frac{40}{40}$
le 6-5 adjusted, 4 of 6 or 66.7% of cells have an expected frequency of less
 | χ^2 Test χ^2 Test χ^2 Test nt's home country $Degree of development Degree of development Developed Development Dotal Development $ | |
 | | | |
 | |
 | adjusted: Scope of the standard and the degree of development of the nt's home country $\frac{Degree of development}{2}$ and $\frac{Degree of development}{2}$ and $\frac{Development}{2}$ and $\frac{1}{2}$ and | χ^2 Test χ^2 Test χ^2 Test nt's home country $Degree of development Degree of development Developed Development Dotal Development $ | χ^2 Test
adjusted: Scope of the standard and the degree of development of the
it's home country
$\frac{Degree of development}{Development}$ Total
$\frac{Developed}{Countries}$ Total
evaluation $\frac{21}{15}$ $\frac{1}{36}$
evaluation $\frac{21}{1}$ $\frac{1}{15}$ $\frac{36}{1}$
for a djusted, 4 of 6 or 66.7% of cells have an expected frequency of less | adjusted: Scope of the standard and the degree of development of the $r's$ home country
r's home country
$p_{eveloped}$ and the degree of development of the $rotal$
$p_{evelopment}$ $rotal$ $rotal$
$p_{evelopment}$ $rotal$ $rotal$ $rotal$
$p_{evelopment}$ $rotal$ $rota$ | adjusted: Scope of the standard and the degree of development of the $ris home country$
ris home country
pereod development
pereinput Total Total Countries Total Countries Total Countries 1 3 36 evaluation 2 1 5 36 evaluation 2 1 0 1 3 Total 24 of 6 or 66.7% of cells have an expected frequency of less
 | χ^2 Testadjusted: Scope of the standard and the degree of development of thent's home countryDegree of developmentDegree of developmentDeve | χ^2 Testadjusted: Scope of the standard and the degree of development of thent's home countryDegree of developmentDegree of developmentDeve | χ^2 Test
adjusted: Scope of the standard and the degree of development of the
fif's home country
if's home country
$\frac{Degree of development}{Development}$ Total
$\frac{Development}{Countries}$ Total
evaluation
$\frac{21}{1}$ $\frac{15}{15}$ $\frac{36}{36}$
evaluation
$\frac{21}{1}$ $\frac{1}{15}$ $\frac{3}{10}$
for all $\frac{24}{16}$ $\frac{16}{16}$ $\frac{40}{40}$
le 6-5 adjusted, 4 of 6 or 66.7% of cells have an expected frequency of less
 | χ^2 Test
adjusted: Scope of the standard and the degree of development of the
nt's home country
$\frac{Degree of development}{1}$ Total
$\frac{Development}{1}$ Total
$\frac{Development}{1}$ Total
$\frac{1}{24}$ $\frac{1}{16}$ $\frac{36}{16}$
es durther processing $\frac{21}{1}$ $\frac{1}{15}$ $\frac{3}{16}$
for the processing $\frac{21}{1}$ $\frac{1}{16}$ $\frac{3}{16}$
for all sted, 4 of 6 or 66.7% of cells have an expected frequency of less | χ^2 Test
adjusted: Scope of the standard and the degree of development of the
nt's home country
$\frac{Degree of development}{Countries}$ Total
evelopment
$\frac{Development}{Countries}$ Total
evelopment
$\frac{21}{Countries}$ $\frac{1}{15}$ $\frac{36}{16}$
evelopment
$\frac{21}{10}$ $\frac{1}{10}$ $\frac{3}{10}$
for the processing $\frac{21}{10}$ $\frac{1}{10}$ $\frac{3}{10}$
for all sted, 4 of 6 or 66.7% of cells have an expected frequency of less | χ^2 Test
adjusted: Scope of the standard and the degree of development of the
nt's home country
$\frac{Degree of development}{Countries}$ Total
evelopment
$\frac{Development}{Countries}$ Total
evelopment
$\frac{21}{Countries}$ $\frac{1}{15}$ $\frac{36}{16}$
evelopment
$\frac{21}{10}$ $\frac{1}{10}$ $\frac{3}{10}$
for the processing $\frac{21}{10}$ $\frac{1}{10}$ $\frac{3}{10}$
for all sted, 4 of 6 or 66.7% of cells have an expected frequency of less
 | χ^2 Test
adjusted: Scope of the standard and the degree of development of the
nt's home country
$\frac{Degree of development}{Countries}$ Total
evelopment
$\frac{Development}{Countries}$ Total
evelopment
$\frac{21}{Countries}$ $\frac{1}{15}$ $\frac{36}{16}$
evelopment
$\frac{21}{10}$ $\frac{1}{10}$ $\frac{3}{10}$
for the processing $\frac{21}{10}$ $\frac{1}{10}$ $\frac{3}{10}$
for all sted, 4 of 6 or 66.7% of cells have an expected frequency of less | χ^2 Test
adjusted: Scope of the standard and the degree of development of the
nt's home country
$\frac{Degree of development}{Countries}$ Total
evelopment
$\frac{Development}{Countries}$ Total
evelopment
$\frac{21}{Countries}$ $\frac{1}{15}$ $\frac{36}{16}$
evelopment
$\frac{21}{10}$ $\frac{1}{10}$ $\frac{3}{10}$
for the processing $\frac{21}{10}$ $\frac{1}{10}$ $\frac{3}{10}$
for all sted, 4 of 6 or 66.7% of cells have an expected frequency of less | χ^2 Test
adjusted: Scope of the standard and the degree of development of the
nt's home country
$\frac{Degree of development}{Countries}$ Total
evelopment
$\frac{Development}{Countries}$ Total
evelopment
$\frac{1}{1}$ $\frac{1}{1}$ $\frac{3}{1}$
$\frac{1}{1}$ $\frac{1}{1}$ $\frac{3}{1}$
$\frac{1}{1}$ $\frac{1}{1}$ $\frac{3}{1}$
folal 24 of 6 or 66.7% of cells have an expected frequency of less
 | χ^2 Test
adjusted: Scope of the standard and the degree of development of the
nt's home country
$\frac{Degree of development}{Countries}$ Total
$\frac{Development}{Countries}$ Total
evidness further processing 21 15 36
evidences 21 15 36
evidence of 065.7% of cells have an expected frequency of less | χ^2 Test
adjusted: Scope of the standard and the degree of development of the
nt's home country
$\frac{Degree of development}{Countries}$ Total
$\frac{Development}{Countries}$ Total
evidness further processing 21 15 36
evidences 21 15 36
evidence of 065.7% of cells have an expected frequency of less | χ^2 Test
adjusted: Scope of the standard and the degree of development of the
it's home country
$\frac{Degree of development}{Development}$ Total
$\frac{Developed}{Countries}$ Total
evintue processing 21 15 36
evintue processing 21 15 36
evintue processing 21 1 3
1 0 1 1
Total 24 06 or 66.7% of cells have an expected frequency of less
 | χ^2 Test
adjusted: Scope of the standard and the degree of development of the
int's home country
$\frac{Degree of development}{Development}$ Total
$\frac{Developed}{Countries}$ Total
est further processing 21 15 36
est further processing 21 15 36
for the processing 21 16 40
Total 24 0f 6 or 66.7% of cells have an expected frequency of less | χ^2 Test
adjusted: Scope of the standard and the degree of development of the
nt's home country
$\frac{Degree of development}{Developed} \frac{Total}{Development}$ Total
defress further processing 21 15 36
evaluation 24 16 or 66.7% of cells have an expected frequency of less | χ^2 Test
adjusted: Scope of the standard and the degree of development of the
nt's home country
$\frac{Degree of development}{Developed}$ Tatal
$\frac{Developed}{Countries}$ Tatal
ex further processing 21 15 36
ex further processing 21 15 36
for for for 66.7% of cells have an expected frequency of less
 | χ^{2} Test
adjusted: Scope of the standard and the degree of development of the
nt's home country
$\frac{Degree of development}{Countries}$ Tatal
$\frac{Development}{Countries}$ Tatal
est further processing 21 15 36
est further processing 2 1 15 36
est further processing 2 1 16 40
Total 24 0f 6 or 66.7% of cells have an expected frequency of less | It's home country $D_{egree of development}$ $D_{eveloped}$ $D_{evelopment}$ $D_{eveloped}$ $D_{evelopmig}$ $Total$ $Countries$ $Countries$ $Total$ $Countries$ 15 36 est further processing 21 15 36 $Countries$ 10 1 36 $Countries$ 21 15 36 $Total$ 2 1 6 $Total$ 24 16 40 $e.5$ adjusted, 4 of 6 or 66.7% of cells have an expected frequency of less | If 's home country Degree of development Development Development Development Development Countries Countries <th< td=""><td>It's home country $\begin{array}{c c c c c c c c c c c c c c c c c c c$</td><td>Degree of developmentDevelopedDevelopmentDevelopedTotalCommires<th cols<="" td=""></th></td></th<>
 | It's home country $\begin{array}{c c c c c c c c c c c c c c c c c c c $ | Degree of developmentDevelopedDevelopmentDevelopedTotalCommires <th cols<="" td=""></th> | |
| uency less than one so χ^2 is not
gieal assets and agricultural
espondent's home country
teveloping Total
Developing Total
Countries 23
7 23
14 45
0.05
asurement and the degree of
countries Total
0.05
asurement and the degree of
14 44
17 22
14 45
0.05
17 23
14 45
17 23
14 45
17 23
14 45
17 23
18 17
19 17
19 17
19 17
10 10
10 17
10 10
10
 | uency less than one so χ^2 is not
gieal assets and agricultural
espondent's home country
teveloping Total
Developing Total
Countries Total
$\frac{1}{14}$, $\frac{23}{45}$
trouped as 'other views'.
0.05
asurement and the degree of
$\frac{1}{2}$ asurement and the degree of as $\frac{1}{2}$ asurement and the degree of as $\frac{1}{2}$ asurement and the degree of as $\frac{1}{2}$ a | uency less than one so χ^2 is not
gical assets and agricultural
espondent's home country
tevelopment
Countries
Total
Countries
14
3
0.05
0.05
0.05
14
0.05
0.05
0.05
14
0.05
0.05
0.05
14
0.05
0.05
0.05
0.05
0.05
0.05
0.05
0.05
0.05
0.05
0.05
0.05
0.05
0.05
0.05
0.05
0.05
0.05
0.05
0.05
0.05
0.05
0.05
0.05
0.05
0.05
0.05
0.05
0.05
0.05
0.05
0.05
0.05
0.05
0.05
0.05
0.05
0.05
0.05
0.05
0.05
0.05
0.05
0.05
0.05
0.05
0.05
0.05
0.05
0.05
0.05
0.05
0.05
0.05
0.05
0.05
0.05
0.05
0.05
0.05
0.05
0.05
0.05
0.05
0.05
0.05
0.05
0.05
0.05
0.05
0.05
0.05
0.05
0.05
0.05
0.05
0.05
0.05
0.05
0.05
0.05
0.05
0.05
0.05
0.05
0.05
0.05
0.05
0.05
0.05
0.05
0.05
0.05
0.05
0.05
0.05
0.05
0.05
0.05
0.05
0.05
0.05
0.05
0.05
0.05
0.05
0.05
0.05
0.05
0.05
0.05
0.05
0.05
0.05
0.05
0.05
0.05
0.05
0.05
0.05
0.05
0.05
0.05
0.05
0.05
0.05
0.05
0.05
0.05
0.05
0.05
0.05
0.05
0.05
0.05
0.05
0.05
0.05
0.05
0.05
0.05
0.05
0.05
0.05
0.05
0.05
0.05
0.05
0.05
0.05
0.05
0.05
0.05
0.05
0.05
0.05
0.05
0.05
0.05
0.05
0.05
0.05
0.05
0.05
0.05
0.05
0.05
0.05
0.05
0.05
0.05
0.05
0.05
0.05
0.05
0.05
0.05
0.05
0.05
0.05
0.05
0.05
0.05
0.05
0.05
0.05
0.05
0.05
0.05
0.05
0.05
0.05
0.05
0.05
0.05
0.05
0.05
0.05
0.05
0.05
0.05
0.05
0.05
0.05
0.05
0.05
0.05
0.05
0.05
0.05
0.05
0.05
0.05
0.05
0.05
0.05
0.05
0.05
0.05
0.05
0.05
0.05
0.05
0.05
0.05
0.05
0.05
0.05
0.05
0.05
0.05
0.05
0.05
0.05
0.05
0.05
0.05
0.05
0.05
0.05
0.05
0.05
0.05
0.05
0.05
0.05
0.05
0.05
0.05
0.05
0.05
0.05
0.05
0.05
0.05
0.05
0.05
0.05
0.05
0.05
0.05
0.05
0.05
0.05
0.05
0.05
0.05
0.05
0.05
0.05
0.05
0.05
0.05
0.05
0.05
0.05
0.05
0.05
0.05
0.05
0.05
0.05
0.05
0.05
0.05
0.05
0.05
0.05
0.05
0.05
0.05
0.05
0.05
0.05
0.05
0.05
0.05
0.05
0.05
0.05
0.05
0.05
0.05
0.05
0.05
0.05

 | uency less than one so χ^2 is not
espondent's home country
espondent's home country
teveloping Total
Countries Total
Countries
Total
$\frac{7}{23}$
$\frac{7}{23}$
$\frac{7}{23}$
$\frac{7}{23}$
$\frac{7}{23}$
$\frac{7}{23}$
$\frac{7}{23}$
$\frac{7}{23}$
$\frac{7}{23}$
$\frac{7}{23}$
$\frac{7}{23}$
$\frac{7}{23}$
$\frac{7}{23}$
$\frac{7}{23}$
$\frac{7}{23}$
$\frac{7}{23}$
$\frac{7}{23}$
$\frac{7}{23}$
$\frac{7}{23}$
$\frac{7}{23}$
$\frac{7}{23}$
$\frac{7}{23}$
$\frac{7}{23}$
$\frac{7}{23}$
$\frac{7}{23}$
$\frac{7}{23}$
$\frac{7}{23}$
$\frac{7}{23}$
$\frac{7}{23}$
$\frac{7}{23}$
$\frac{7}{23}$
$\frac{7}{23}$
$\frac{7}{23}$
$\frac{7}{23}$
$\frac{7}{23}$
$\frac{7}{23}$
$\frac{7}{23}$
$\frac{7}{23}$
$\frac{7}{23}$
$\frac{7}{23}$
$\frac{7}{23}$
$\frac{7}{23}$
$\frac{7}{23}$
$\frac{7}{23}$
$\frac{7}{23}$
$\frac{7}{23}$
$\frac{7}{23}$
$\frac{7}{23}$
$\frac{7}{23}$
$\frac{7}{23}$
$\frac{7}{23}$
$\frac{7}{23}$
$\frac{7}{23}$
$\frac{7}{23}$
$\frac{7}{23}$
$\frac{7}{23}$
$\frac{7}{23}$
$\frac{7}{23}$
$\frac{7}{23}$
$\frac{7}{23}$
$\frac{7}{23}$
$\frac{7}{23}$
$\frac{7}{23}$
$\frac{7}{23}$
$\frac{7}{23}$
$\frac{7}{23}$
$\frac{7}{23}$
$\frac{7}{23}$
$\frac{7}{23}$
$\frac{7}{23}$
$\frac{7}{23}$
$\frac{7}{23}$
$\frac{7}{23}$
$\frac{7}{23}$
$\frac{7}{23}$
$\frac{7}{23}$
$\frac{7}{23}$
$\frac{7}{23}$
$\frac{7}{23}$
$\frac{7}{23}$
$\frac{7}{23}$
$\frac{7}{23}$
$\frac{7}{23}$
$\frac{7}{23}$
$\frac{7}{23}$
$\frac{7}{23}$
$\frac{7}{23}$
$\frac{7}{23}$
$\frac{7}{23}$
$\frac{7}{23}$
$\frac{7}{23}$
$\frac{7}{23}$
$\frac{7}{23}$
$\frac{7}{23}$
$\frac{7}{23}$
$\frac{7}{23}$
$\frac{7}{23}$
$\frac{7}{23}$
$\frac{7}{23}$
$\frac{7}{23}$
$\frac{7}{23}$
$\frac{7}{23}$
$\frac{7}{23}$
$\frac{7}{23}$
$\frac{7}{23}$
$\frac{7}{23}$
$\frac{7}{23}$
$\frac{7}{23}$
$\frac{7}{23}$
$\frac{7}{23}$
$\frac{7}{23}$
$\frac{7}{23}$
$\frac{7}{23}$
$\frac{7}{23}$
$\frac{7}{23}$
$\frac{7}{23}$
$\frac{7}{23}$
$\frac{7}{23}$
$\frac{7}{23}$
$\frac{7}{23}$
$\frac{7}{23}$
$\frac{7}{23}$
$\frac{7}{23}$
$\frac{7}{23}$
$\frac{7}{23}$
$\frac{7}{23}$
$\frac{7}{23}$
$\frac{7}{23}$
$\frac{7}{23}$
$\frac{7}{23}$
$\frac{7}{23}$
$\frac{7}{23}$
$\frac{7}{23}$
$\frac{7}{23}$
$\frac{7}{23}$
$\frac{7}{23}$
$\frac{7}{23}$
$\frac{7}{23}$
$\frac{7}{23}$
$\frac{7}{23}$
$\frac{7}{23}$
$\frac{7}{23}$
$\frac{7}{23}$
$\frac{7}{23}$
$\frac{7}{23}$
$\frac{7}{23}$
$\frac{7}{23}$
$\frac{7}{23}$
$\frac{7}{23}$
$\frac{7}{23}$
$\frac{7}{23}$
$\frac{7}{23}$
$\frac{7}{23}$
$\frac{7}{23}$
$\frac{7}{23}$
$\frac{7}{23}$
$\frac{7}{23}$
$\frac{7}{23}$
$\frac{7}{23$ | uency less than one so χ^2 is not
gical assets and agricultural
espondent's home
country
terelopment
Developing
Countries
14
32
14
32
14
32
14
32
14
32
14
32
14
32
14
32
14
32
14
45
17
23
14
45
14
45
17
23
14
45
14
45
14
14
17
14
17
14
14
17
14
14
17
14
14
17
14
14
17
14
14
14
14
14
14
14
14
14
14
 | uency less than one so χ^2 is not
gical assets and agricultural
espondent's home country
terelopment
Development
Countries
T
T
T
T
T
T
T
T
T
T
T
T
T
 | uency less than one so χ^2 is not
gical assets and agricultural
espondent's home country
terelopment
Developing
Countries
14
12
14
14
23
14
23
14
23
14
23
14
23
14
23
14
23
14
23
14
23
14
23
14
23
14
23
14
23
14
23
14
23
14
23
14
23
14
23
14
23
14
23
14
23
14
23
14
23
14
23
14
23
14
23
14
23
14
23
14
23
14
23
14
23
14
23
14
23
14
23
14
23
14
23
14
23
14
23
14
23
14
23
14
23
14
23
14
23
14
23
14
23
14
23
23
14
23
23
14
23
23
23
23
23
23
23
23
23
23
 | uency less than one so χ^2 is not
gical assets and agricultural
espondent's home country
teretopment
Developing Total
Countries 23
14 45
0.05
0.05
0.05
asurement and the degree of
countries Total
0.05
0.05
0.05
0.05
0.05
0.05
0.05
0.05
0.05
0.05
0.05
0.05
0.05
0.05
0.05
0.05
0.05
0.05
0.05
0.05
0.05
0.05
0.05
0.05
0.05
0.05
0.05
0.05
0.05
0.05
0.05
0.05
0.05
0.05
0.05
0.05
0.05
0.05
0.05
0.05
0.05
0.05
0.05
0.05
0.05
0.05
0.05
0.05
0.05
0.05
0.05
0.05
0.05
0.05
0.05
0.05
0.05
0.05
0.05
0.05
0.05
0.05
0.05
0.05
0.05
0.05
0.05
0.05
0.05
0.05
0.05
0.05
0.05
0.05
0.05
0.05
0.05
0.05
0.05
0.05
0.05
0.05
0.05
0.05
0.05
0.05
0.05
0.05
0.05
0.05
0.05
0.05
0.05
0.05
0.05
0.05
0.05
0.05
0.05
0.05
0.05
0.05
0.05
0.05
0.05
0.05
0.05
0.05
0.05
0.05
0.05
0.05
0.05
0.05
0.05
0.05
0.05
0.05
0.05
0.05
0.05
0.05
0.05
0.05
0.05
0.05
0.05
0.05
0.05
0.05
0.05
0.05
0.05
0.05
0.05
0.05
0.05
0.05
0.05
0.05
0.05
0.05
0.05
0.05
0.05
0.05
0.05
0.05
0.05
0.05
0.05
0.05
0.05
0.05
0.05
0.05
0.05
0.05
0.05
0.05
0.05
0.05
0.05
0.05
0.05
0.05
0.05
0.05
0.05
0.05
0.05
0.05
0.05
0.05
0.05
0.05
0.05
0.05
0.05
0.05
0.05
0.05
0.05
0.05
0.05
0.05
0.05
0.05
0.05
0.05
0.05
0.05
0.05
0.05
0.05
0.05
0.05
0.05
0.05
0.05
0.05
0.05
0.05
0.05
0.05
0.05
0.05
0.05
0.05
0.05
0.05
0.05
0.05
0.05
0.05
0.05
0.05
0.05
0.05
0.05
0.05
0.05
0.05
0.05
0.05
0.05
0.05
0.05
0.05
0.05
0.05
0.05
0.05
0.05
0.05
0.05
0.05
0.05
0.05
0.05
0.05
0.05
0.05
0.05
0.05
0.05
0.05
0.05
0.05
0.05
0.05
0.05
0.05
0.05
0.05
0.05
0.05
0.05
0.05
0.05
0.05
0.05
0.05
0.05
0.05
0.05
0.05
0.05
0.05
0.05
0.05
0.05
0.05
0.05
0.05
0.05
0.05
0.05
0.05
0.05
0.05
0.05
0.05
0.05
0.05
0.05
0.05
0.05
0.05
0.05
0.05
0.05
0.05
0.05
0.05
0.05
0.05
0.05
0.05
0.05
0.05
0.05
0.05
0.05
0.05
0.05 | is not | is not | is not
 | |
 | | Total 30 14 | 1 0 1 Agree with a) 11 8 Total 24 16 40 0ther views 19 6 a 6 5 adjusted 1 of 6 are 67 70 of 10 human second formation 10 14 14 14
 | Continues 2 1 0 1 Contines | est further processing 2 1 3 Countries | $\begin{array}{c ccccccccccccccccccccccccccccccccccc$ | iddress further processing211536 $deresting213evelopedDevelopedDevelopedderesting213eveloped13deresting218deresting241640deresting241630deresting11014$

 | χ^2 Test
adjusted: Scope of the standard and the degree of development of the
it's home country
$\frac{Developed}{Development}$ Total
$\frac{Developed}{Development}$ Total
$\frac{Developed}{Development}$ Total
$\frac{Developed}{Development}$ $\frac{1}{2}$ $\frac{1}{3}$
es further processing $\frac{2}{2}$ $\frac{1}{2}$ $\frac{1}{3}$ $\frac{3}{3}$
$\frac{1}{2}$ $\frac{1}{2}$ $\frac{1}{2}$ $\frac{1}{2}$ $\frac{1}{2}$ | adjusted: Scope of the standard and the degree of development of the it's home country $\begin{array}{c c} \chi^2 Test \\ \pi's home country \\ \hline Degree of development \\ \hline Developed \\ \hline Development \\ \hline \hline Developed \hline \hline Developed \\ \hline \hline Developed \hline $ | |
 | | |
 | |
 | | χ^2 Test χ^2 Test adjusted: Scope of the standard and the degree of development of the tris home country $\frac{Degree of development}{Development}$ Total $\frac{Development}{Development}$ and the triangle standard and the degree of development $\frac{Development}{Development}$ and $\frac{Development}{Development}$ an | adjusted: Scope of the standard and the degree of development of the it's home country $\begin{array}{c c} \chi^2 Test \\ \pi's home country \\ \hline Degree of development \\ \hline Developed \\ \hline Development \\ \hline \hline Developed \hline \hline Developed \\ \hline \hline Developed \hline $ | adjusted: Scope of the standard and the degree of development of the nt's home country $\begin{array}{c c} Test \\ \hline Test \\ \hline Total \\ \hline \\ $ | χ^2 Testadjusted: Scope of the standard and the degree of development of theif's home country $Degree of developmentDeveloped$
 | adjusted: Scope of the standard and the degree of development of the rt^2 shome country
$\frac{Degree of development}{Development}$ Taial
$\frac{Developed}{Countres}$ Taial
$\frac{Developed}{Countres}$ $\frac{1}{2}$ $\frac{1}{3}$ $\frac{3}{6}$
es further processing $\frac{2}{2}$ $\frac{1}{2}$ $\frac{1}{16}$ $\frac{3}{40}$ | adjusted: Scope of the standard and the degree of development of the rt^2 shore country
rt^2 shore country $\frac{Degree of development}{Development}$ $Total \frac{Development}{Countries} Total \frac{Dotalopment}{Countries} Total \frac{Dotalopment}{Countries} \frac{1}{2} \frac{1}{3} \frac{3}{6} es further processing \frac{21}{2} \frac{1}{2} \frac{1}{16} \frac{1}{40}$ | adjusted: Scope of the standard and the degree of development of the rt^2 shore country
rt^2 shore country $\frac{Degree of development}{Development}$ $Total \frac{Development}{Countries} Total \frac{Dotalopment}{Countries} Total \frac{Dotalopment}{Countries} \frac{1}{2} \frac{1}{3} \frac{3}{6} es further processing \frac{21}{2} \frac{1}{2} \frac{1}{16} \frac{1}{40}$ | χ^2 Test
adjusted: Scope of the standard and the degree of development of the
it's home country
$\frac{Developed}{Development}$ Total
$\frac{Developed}{Development}$ Total
$\frac{Developed}{Development}$ Total
$\frac{Developed}{Development}$ $\frac{1}{2}$ $\frac{1}{3}$
es further processing $\frac{2}{2}$ $\frac{1}{2}$ $\frac{1}{3}$ $\frac{3}{3}$
$\frac{1}{2}$ $\frac{1}{2}$ $\frac{1}{2}$ $\frac{1}{2}$ $\frac{1}{2}$
 | χ^2 Test
adjusted: Scope of the standard and the degree of development of the
nt's home country
$\frac{Developed}{Development}$ Total
$\frac{Developed}{Countries}$ Total
$\frac{Countries}{Countries}$ Total
es further processing 2 1 15 36
es further processing 2 2 1 5 0 1
Total 24 16 40 | χ^2 Test
adjusted: Scope of the standard and the degree of development of the
int's home country
$\frac{Degree of development}{Development}$ Total
$\frac{Developed}{Countries}$ Total
$\frac{Countries}{Countries}$ Total
es further processing 2 1 15 36
es further processing 2 1 16 40 | χ^2 Test
adjusted: Scope of the standard and the degree of development of the
int's home country
$\frac{Degree of development}{Development}$ Total
$\frac{Developed}{Countries}$ Total
$\frac{Countries}{Countries}$ Total
es further processing 2 1 15 36
es further processing 2 1 16 40
 | χ^2 Test
adjusted: Scope of the standard and the degree of development of the
int's home country
$\frac{Degree of development}{Development}$ Total
$\frac{Developed}{Countries}$ Total
$\frac{Countries}{Countries}$ Total
es further processing 2 1 15 36
es further processing 2 1 16 40 | χ^2 Test
adjusted: Scope of the standard and the degree of development of the
int's home country
$\frac{Degree of development}{Development}$ Total
$\frac{Developed}{Countries}$ Total
$\frac{Countries}{Countries}$ Total
es further processing 2 1 15 36
es further processing 2 1 16 40 | χ^2 Test
adjusted: Scope of the standard and the degree of development of the
int's home country
$\frac{Degree of development}{Development}$ Total
$\frac{Developed}{Countries}$ Total
$\frac{Countries}{Countries}$ Total
es further processing 2 1 15 36
es further processing 2 1 16 40
 | χ^2 Test
adjusted: Scope of the standard and the degree of development of the
int's home country
$\frac{Degree of development}{Development}$ Total
$\frac{Developed}{Development}$ Total
$\frac{Developed}{Development}$ Total
$\frac{Developed}{Development}$ Total
$\frac{Developed}{Development}$ Total
$\frac{21}{21}$ $\frac{15}{15}$ $\frac{36}{16}$
es further processing $\frac{2}{2}$ $\frac{1}{16}$ $\frac{1}{16}$ $\frac{40}{40}$ | χ^2 Test
adjusted: Scope of the standard and the degree of development of the
int's home country
$\frac{Degree of development}{Development}$ Total
$\frac{Developed}{Development}$ Total
$\frac{Developed}{Development}$ Total
$\frac{Developed}{Development}$ Total
$\frac{Developed}{Development}$ Total
$\frac{21}{21}$ $\frac{15}{15}$ $\frac{36}{16}$
es further processing $\frac{2}{2}$ $\frac{1}{16}$ $\frac{1}{16}$ $\frac{40}{40}$ | χ^2 Test
adjusted: Scope of the standard and the degree of development of the
int's home country
$\frac{Degree of development}{Development}$ Total
$\frac{Developed}{Development}$ Total
$\frac{Developed}{Development}$ Total
$\frac{Developed}{Development}$ Total
$\frac{Developed}{Development}$ Total
$\frac{21}{21}$ $\frac{15}{15}$ $\frac{36}{16}$
es further processing $\frac{2}{2}$ $\frac{1}{10}$ $\frac{1}{16}$ $\frac{40}{40}$
 | χ^2 Test
adjusted: Scope of the standard and the degree of development of the
nt's home country <u>Degree of development</u> Total
<u>Developed Development</u> Total
<u>Developed Development</u> Total
<u>Countries</u> 1 15 36
es further processing 2 1 15 36
es further processing 2 1 16 40 | χ^2 Test
adjusted: Scope of the standard and the degree of development of the
nt's home country
$\frac{Degree of development}{Developming}$ Total
$\frac{Developed}{Developming}$ Total
$\frac{Developed}{Developming}$ Total
$\frac{Developed}{Developming}$ Total
$\frac{Developed}{Developming}$ Total
$\frac{1}{21}$ $\frac{15}{15}$ $\frac{36}{36}$
es further processing $\frac{2}{1}$ $\frac{1}{16}$ $\frac{1}{40}$ | χ^2 Test
adjusted: Scope of the standard and the degree of development
of the
inf's home country
$\frac{Degree of development}{Development}$ Total
$\frac{Developed}{Development}$ Total
$\frac{Developed}{Development}$ Total
$\frac{Developed}{Development}$ Total
$\frac{1}{21}$ $\frac{15}{15}$ $\frac{36}{36}$
evaluated to 6.6 or 6.6 or 6.6 or 0.1 becaused formated formated to 6.5 or 6.6 or 6 | χ^{\star} Test
adjusted: Scope of the standard and the degree of development of the
nt's home country
$\frac{Degree of development}{Development}$ Total
$\frac{Degree of development}{Development}$ Total
$\frac{Developed}{Development}$ Total
$\frac{Developed}{Development}$ Total
$\frac{1}{2}$ $\frac{1}{15}$ $\frac{36}{36}$
evaluated to 6.6 or 6.6 or 6.6 or 0.1 becaused formation forma | It's home country $Degree of development$ $Developed$ $Development$ $Devel$ | If's home country $Degree of developmentDevelopment$ | If's home countryDegree of
developmentDevelopedDevelopedCountriesCountrie | Degree of development Development Developed Developing Total Developed Countries 36 Countries 21 15 36 est further processing 21 1 3 Indicessing 24 16 40 | |
| uency less than one so χ^2 is not
gical assets and agricultural
espondent's home country
leveloping Total
Countries 23
1 22
14 45
0.05
0.05
0.05
Burrement and the degree of
$\frac{of development}{1}$ Total
Countries Total
$\frac{of development}{1}$ Total
$\frac{of development}{1}$ Total
$\frac{1}{2}$ $\frac{1}{2}$
 | uency less than one so χ^2 is not
gical assets and agricultural
espondent's home country
leveloping Total
Countries 23
1 22
14 45
0.05
0.05
asurement and the degree of
asurement and the degree of
$\frac{of development}{Countries}$ Total
$\frac{of development}{Countries}$ Total
$\frac{of development}{1}$ Total
$\frac{of development}{1}$ Total
$\frac{1}{1}$ $\frac{1}{10}$
 | uency less than one so χ^2 is not
gical assets and agricultural
espondent's home country
leveloping Total
Countries 23
1 22
14 45
0.05
0.05
0.05
asurement and the degree of
<i>of development</i>
1 1 22
14 44
0.05
17 22
14 45
0.05
14 45
17 22
14 45
17 22
18 10
17 22
18 10
17 22
18 10
18 10

 | uency less than one so χ^2 is not
gical assets and agricultural
espondent's home country
leveloping Total
Countries 23
7 22
14 45
0.05
0.05
asurement and the degree of
asurement and the degree of
$\frac{of development}{Countries}$
Total
$\frac{of development}{Countries}$ Total
$\frac{of development}{1}$ Total
$\frac{of development}{1}$ Total
$\frac{1}{2}$ $\frac{1}{2}$ | luency less than one so χ^2 is not
gical assets and agricultural
espondent's home country
teretopment
Developing TotalCountres 11 2214 450.05asurement and the degree of $gi development$ Total
Countries 10.05asurement and the degree of $gi development$ Total
Countries 10.05asurement and the degree of1 4 44

 | uency less than one so χ^2 is not
gical assets and agricultural
espondent's home country
teretopment
$Developing TotalCountres 237 2314 450.050.05asurement and the degree ofasurement and the degree of\frac{of development}{Countres} Total\frac{of development}{Countres} Total\frac{of development}{Countres} Total\frac{of development}{Countres} Total\frac{of development}{Countres} Total\frac{of development}{Countres} Total$
 | uency less than one so χ^2 is not
gical assets and agricultural
espondent's home country
evelopment
Developing Total Countries 237 2214 450.05asurement and the degree ofasurement and the degree of $Development Total Countries 2317 2214 450.05asurement and the degree ofDevelopment Total Countries 2317 2214 4517 2214 4517 2217 2214 4517 2217 2214 4517 2217 2214 4517 2214 4517 2217 2218 1218 $
 | uency less than one so χ^2 is not
gieal assets and agricultural
espondent's home country
evelopment
Development
rouped as 'other views'.
0.05
$\frac{7}{23}$
0.05
0.05
asurement and the degree of
<i>other views</i> and the degree of <i>other views</i> and the degree of <i>other views</i> and <i>other</i> | is not | | is not |
 | | 30 14
 | Total 30 14 | 1 0 1 Agree with a) 11 8 Total 24 16 40 0 19 6 Total 24 16 40 19 6
 | Contract | es further processing 2 1 3
es further processing 2 1 0 1
Total 24 16 40
Total 24 16 40
Total 30 14 | $\begin{array}{cccccccccccccccccccccccccccccccccccc$ | iddress further processing 21 15 36 Developed Developing css further processing 2 1 3 Agree with a) 11 8 css further processing 2 1 3 Agree with a) 11 8 countries 0 1 0 1 8 0 11 8 Total 24 16 40 Other views 19 6 16 14 30 14

 | χ^2 Testadjusted: Scope of the standard and the degree of development of thent's home countryDegree of developmentDevelopmentDevelopmentCountriesCountriesCountries21124162416 | adjusted: Scope of the standard and the degree of development of the nt's home country $\frac{Degree of development}{Development}$ Total $\frac{Development}{Countries}$ Total $\frac{Development}{2}$ $\frac{15}{36}$ est further processing $\frac{21}{1}$ $\frac{15}{16}$ $\frac{16}{40}$ | χ^2 Test χ^2 Test filte standard and the degree of development of the $\frac{Degree of development}{Development}$ Total $\frac{Development}{Countries}$ Total $\frac{Development}{1}$ $\frac{1.36}{3.6}$ and $\frac{2.1}{1.5}$ $\frac{1.5}{3.6}$ and $\frac{2.1}{1.5}$ $\frac{1.5}{3.6}$ and $\frac{2.1}{1.5}$ and 2.1 | χ^2 Test χ^2 Test file standard and the degree of development of the $\frac{Degree of development}{Development}$ Total $\frac{Development}{Countries}$ Total $\frac{Development}{1}$ $\frac{1}{15}$ $\frac{36}{36}$ $\frac{21}{15}$ $\frac{1}{15}$ $\frac{3}{16}$ $\frac{1}{15}$ $\frac{3}{10}$ $\frac{24}{10}$ $\frac{1}{16}$ $\frac{1}{16}$ $\frac{1}{16}$
 | χ^2 Test χ^2 Test fille standard and the degree of development of the $\frac{Degree of development}{Developmen}$ Total $\frac{Development}{Countries}$ Total $\frac{Development}{Countries}$ $\frac{1}{15}$ $\frac{36}{36}$ $\frac{21}{1}$ $\frac{1}{15}$ $\frac{3}{1}$ $\frac{21}{1}$ $\frac{1}{16}$ $\frac{1}{40}$ | χ^2 Test χ^2 Test filte standard and the degree of development of the $\frac{Degree of development}{Development}$ Total $\frac{Development}{Countries}$ Total $\frac{Development}{1}$ $\frac{15}{2}$ $\frac{15}{16}$ $\frac{36}{40}$ | χ^2 Test χ^2 Test filte standard and the degree of development of the $\frac{Degree of development}{Development}$ Total $\frac{Development}{Countries}$ Total $\frac{Development}{1}$ $\frac{15}{2}$ $\frac{15}{16}$ $\frac{36}{40}$
 | $\chi^2 Test \chi^2^{control X} \text{ or } \chi^2$ file standard and the degree of development of the
$\frac{Degree of development}{Development} \qquad Total \\ 0 \qquad 1 \qquad 36 \\ 0 \qquad 1 \qquad 36 \\ 2 \qquad 1 \qquad 3 \\ 2 \qquad 1 \qquad 6 \qquad 40 \\ 2 \qquad 1 \qquad 6 \qquad 40 \\ \end{array}$ | Appendix OA
χ^2 Test
if the standard and the degree of development of the
$\frac{Degree of development}{Countries}$ Total
$\frac{Development}{Countries}$ $\frac{Total}{Countries}$ $\frac{36}{36}$
$\frac{21}{1}$ $\frac{15}{3}$ $\frac{3}{10}$ | χ^2
Test χ^2 Test filte standard and the degree of development of the $\frac{Degree of development}{Development}$ Total $\frac{Development}{Countries}$ Total $\frac{Development}{1}$ $\frac{15}{2}$ $\frac{15}{16}$ $\frac{36}{40}$ | adjusted: Scope of the standard and the degree of development of the nt's home country $\frac{Degree of development}{Development}$ Total $\frac{Development}{Countries}$ Total $\frac{Development}{2}$ $\frac{15}{36}$ set further processing $\frac{21}{1}$ $\frac{15}{16}$ $\frac{16}{40}$ | adjusted: Scope of the standard and the degree of development of the nt's home country $\frac{Degree of development}{Development}$ Total $\frac{Development}{Countries}$ Total $\frac{Development}{2}$ $\frac{15}{36}$ est further processing $\frac{21}{1}$ $\frac{15}{16}$ $\frac{16}{40}$ | adjusted: Scope of the standard and the degree of development of the from country $\frac{Degree of development}{Development}$ Total Total Total 24 16 40
 | χ^2 Testadjusted: Scope of the standard and the degree of development of theif's home country $Degree of developmentDegree of developmentDevelopedDevelopedDevelopedDevelopmingTotal211536101110111111111111111111111111111111111241640$ | adjusted: Scope of the standard and the degree of development of the first home country $\frac{Degree of development}{Development}$ $\frac{Total}{Countries}$ $\frac{Total}{Countries}$ $\frac{Total}{1}$ $\frac{1}{15}$ $\frac{36}{36}$ est further processing $\frac{21}{1}$ $\frac{1}{15}$ $\frac{1}{16}$ $\frac{1}{40}$ | adjusted: Scope of the standard and the degree of development of the fright from country $\frac{Degree of development}{Developmen}$ $\frac{Degree of development}{1}$ $\frac{Degree of development}{1}$ $\frac{Degree of development}{1}$ $\frac{Development}{2}$ $\frac{1}{15}$ $\frac{36}{36}$ evelopment from the processing $\frac{21}{1}$ $\frac{1}{15}$ $\frac{1}{15}$ $\frac{3}{10}$ $\frac{1}{10}$ $\frac{1}{10}$ $\frac{1}{10}$ $\frac{1}{10}$
 | adjusted: Scope of the standard and the degree of development of the fright from country $\frac{Degree of development}{Developmen}$ $\frac{Degree of development}{1}$ $\frac{Degree of development}{1}$ $\frac{Degree of development}{1}$ $\frac{Development}{2}$ $\frac{1}{15}$ $\frac{36}{36}$ evelopment from the processing $\frac{21}{1}$ $\frac{1}{15}$ $\frac{1}{15}$ $\frac{3}{10}$ $\frac{1}{10}$ $\frac{1}{10}$ $\frac{1}{10}$ $\frac{1}{10}$ | χ^2 Testadjusted: Scope of the standard and the degree of development of thent's home countryDegree of developmentDevelopmentDevelopmentCountriesCountriesCountries21124162416 | χ^2 Test
adjusted: Scope of the standard and the degree of development of the
nt's home country
$\frac{Degree of development}{Countries}$ Total
$\frac{Development}{Countries}$ Total
evaluation $\frac{21}{15}$ $\frac{1}{36}$
evaluation $\frac{21}{1}$ $\frac{1}{15}$ $\frac{36}{1}$
Total $\frac{24}{10}$ $\frac{1}{16}$ $\frac{1}{40}$
 | χ^2 Test
adjusted: Scope of the standard and the degree of development of the
nt's home country
$\frac{Degree of development}{Countries}$ Total
$\frac{Development}{Countries}$ Total
evaluation $\frac{21}{15}$ $\frac{1}{36}$
evaluation $\frac{21}{1}$ $\frac{1}{15}$ $\frac{3}{10}$
Total $\frac{24}{10}$ $\frac{1}{16}$ $\frac{1}{40}$ | χ^2 Test
adjusted: Scope of the standard and the degree of development of the
nt's home country
$\frac{Degree of development}{Countries}$ Total
$\frac{Development}{Countries}$ Total
evaluation $\frac{21}{15}$ $\frac{1}{36}$
evaluation $\frac{21}{1}$ $\frac{1}{15}$ $\frac{3}{10}$
Total $\frac{24}{10}$ $\frac{1}{16}$ $\frac{1}{40}$ | χ^2 Test
adjusted: Scope of the standard and the degree of development of the
nt's home country
$\frac{Degree of development}{Countries}$ Total
$\frac{Development}{Countries}$ Total
evaluation $\frac{21}{15}$ $\frac{1}{36}$
evaluation $\frac{21}{1}$ $\frac{1}{15}$ $\frac{3}{10}$
Total $\frac{24}{10}$ $\frac{1}{16}$ $\frac{1}{40}$
 | χ^2 Test
adjusted: Scope of the standard and the degree of development of the
nt's home country
$\frac{Degree of development}{Countries}$ Total
$\frac{Development}{Countries}$ Total
evaluation $\frac{21}{15}$ $\frac{1}{36}$
evaluation $\frac{21}{1}$ $\frac{1}{15}$ $\frac{3}{10}$
Total $\frac{24}{10}$ $\frac{1}{16}$ $\frac{1}{40}$ | χ^2 Test
adjusted: Scope of the standard and the degree of development of the
nt's home country
$\frac{Degree of development}{Countries}$ Total
$\frac{Development}{Countries}$ Total
evaluation $\frac{21}{15}$ $\frac{1}{36}$
evaluation $\frac{21}{1}$ $\frac{1}{15}$ $\frac{3}{10}$
Total $\frac{24}{10}$ $\frac{1}{16}$ $\frac{1}{40}$ | χ^2 Test
adjusted: Scope of the standard and the degree of development of the
nt's home country
$\frac{Degree of development}{Countries}$ Total
$\frac{Development}{Countries}$ Total
evaluation $\frac{21}{15}$ $\frac{1}{36}$
evaluation $\frac{21}{1}$ $\frac{1}{15}$ $\frac{3}{1}$
Total $\frac{24}{10}$ $\frac{1}{16}$ $\frac{1}{40}$
 | χ^2 Test
adjusted: Scope of the standard and the degree of development of the
nt's home country
$\frac{Degree of development}{Countries}$ Total
$\frac{Development}{Countries}$ Total
evaluation $\frac{21}{15}$ $\frac{1}{36}$
evaluation $\frac{21}{1}$ $\frac{1}{15}$ $\frac{3}{1}$
Total $\frac{24}{10}$ $\frac{1}{16}$ $\frac{1}{40}$ | χ^2 Test
adjusted: Scope of the standard and the degree of development of the
nt's home country
$\frac{Degree of development}{Countries}$ Total
$\frac{Development}{Countries}$ Total
evaluation $\frac{21}{15}$ $\frac{1}{36}$
evaluation $\frac{21}{1}$ $\frac{1}{15}$ $\frac{3}{1}$
Total $\frac{24}{10}$ $\frac{1}{16}$ $\frac{1}{40}$ | χ^2 Test
adjusted: Scope of the standard and the degree of development of the
it's home country
$\frac{Degree of development}{Countries}$ Total
eveloped Development
for the processing 21 15 36
evelopment 15 36
evelopment 21 15 36
evelopment 21 15 36
rotal 24 16 40
 | χ^2 Test
adjusted: Scope of the standard and the degree of development of the
it's home country
$\frac{Degree of development}{Countries}$ Total
defress further processing 21 15 36
evelopment 15 | χ^2 Test
adjusted: Scope of the standard and the degree of development of the
nt's home country
$\frac{Degree of development}{Development}$ Total
$\frac{Developed}{Countries}$ Total
evaluation $\frac{21}{1}$ $\frac{15}{15}$ $\frac{36}{36}$
evaluation $\frac{21}{1}$ $\frac{1}{15}$ $\frac{3}{10}$ | χ^{\star} Test
adjusted: Scope of the standard and the degree of development of the
nt's home country
$\frac{Degree of development}{Countries}$ Total
$\frac{Development}{Countries}$ Total
est further processing 2 1 15 36
est further processing 2 1 15 40 | It's home country $Degree of development$ $Developed$ $Developing$ $Developed$ $Developing$ $Countries$ $Countries$ $Countries$ 15 36 est further processing 21 1 0 1 0 1 16 10 16
 | If's home countryDegree of developmentDevelopedDevelopingTotalCountries <th co<="" td=""><td>It's home countryDegree of developmentDevelopmentDevelopmentCountriesCountriesCountriesTotalTotalTotalTotalTotalTotalTotalCountriesTotalTotalCountriesTotalCountriesTotalCountriesTotalCountriesTotalCountriesTotalCountriesTotalCountriesTotalCountriesTotalCountriesTotalCountriesTotalCountriesTotalCountriesTotalCountriesTotalTotalCountriesTotalTotalCountriesTotalCountriesTotalCountriesTotalTotalTot</td><td>$\begin{array}{c c c c c c c c c c c c c c c c c c c$</td></th> | <td>It's home countryDegree of developmentDevelopmentDevelopmentCountriesCountriesCountriesTotalTotalTotalTotalTotalTotalTotalCountriesTotalTotalCountriesTotalCountriesTotalCountriesTotalCountriesTotalCountriesTotalCountriesTotalCountriesTotalCountriesTotalCountriesTotalCountriesTotalCountriesTotalCountriesTotalCountriesTotalTotalCountriesTotalTotalCountriesTotalCountriesTotalCountriesTotalTotalTot</td> <td>$\begin{array}{c c c c c c c c c c c c c c c c c c c$</td>
 | It's home countryDegree of developmentDevelopmentDevelopmentCountriesCountriesCountriesTotalTotalTotalTotalTotalTotalTotalCountriesTotalTotalCountriesTotalCountriesTotalCountriesTotalCountriesTotalCountriesTotalCountriesTotalCountriesTotalCountriesTotalCountriesTotalCountriesTotalCountriesTotalCountriesTotalCountriesTotalTotalCountriesTotalTotalCountriesTotalCountriesTotalCountriesTotalTotalTot | $\begin{array}{c c c c c c c c c c c c c c c c c c c $ |
| 16 40 have an expected frequency of less uency less than one so χ^2 is not gical assets and agricultural espondent's home country eveloping Total Developing Total 0.05 14 45 0.05 0.05 Burrement and the degree of 0.05 1 1 1 44
 | 16 40 have an expected frequency of less uency less than one so χ^2 is not gical assets and agricultural espondent's home country eveloping Total $Countries$ 23 7 23 7 23 7 23 14 45 0.05 souther views'. 0.05 surement and the degree of astrend the degree of $\frac{af development}{Countries}$ 1 10 1 10 1 10
 | 16 40 have an expected frequency of less quency less than one so χ^2 is not gical assets and agricultural espondent's home country eveloping Total $Developing$ Total 0.05 14 45 0.05 0.05 asurement and the degree of 0.05 0.05 0.05

 | 16 40 have an expected frequency of less puency less than one so χ^2 is not gical assets and agricultural espondent's home country eveloping Total Developing Total 0.05 14 assurement and the degree of assurement and the degree of 1 10 1 10 1 10
 | 16 40 have an expected frequency of less puency less than one so χ^2 is not eretopinent eretoping Total Developing Total 0.05 asurement and the degree of of development Total 0.05 asurement and the degree of 1 10 1 10 1 10 1 10 1 10 1 10 1 10 1 10
 | 16 40 have an expected frequency of less puency less than one so χ^2 is not gical assets and agricultural espondent's home country eretoping Total $Developing$ Total 14 45 14 45 0.05 asurement and the degree of $of development$ Total 0.05 0.01
 | 16 40 have an expected frequency of less puency less than one so χ^2 is not gical assets and agricultural espondent's home country ereforment $Developing$ 7 23 7 23 14 45 0.05 asurement and the degree of $Out development Development Out development $
 | 16 40 have an expected frequency of less puency less than one so χ^2 is not gical assets and agricultural espondent's home country erstopment Developming 7 23 7 23 7 23 7 23 14 45 0.05 surement and the degree of countries Total 0.05 | of less
is not | of less
is not
 | of less
is not | 24 16 40 Other views 19 6 | 24 16 40 Other views 19 6
 | |
 | | | ess further processing 2 1 3 Countries Countries
 | totress further processing 21 13 36 Developed Developing
evaluation 2 1 3 Countries Countries Countries Countries | ddress further processing 21 15 36 Developing
ess further processing 2 1 3 Countries Countries Countries Countries

 | χ^2 Test
adjusted: Scope of the standard and the degree of development of the
nt's home country
$\frac{Degree of development}{Development}$ Total
$\frac{Development}{Countries}$ Total
deress further processing 21 15 36
evaluation 21 15 36
 | adjusted: Scope of the standard and the degree of development of the from country $\frac{Degree of development}{Development}$ Total $\frac{Development}{Countries}$ Total $\frac{Development}{21}$ 15 36 es further processing 2 1 15 3 | χ^2 Test χ^2 Test filte standard and the degree of development of the $\frac{Degree of development}{Development}$ Total $\frac{Development}{Countries}$ Total $\frac{Development}{1}$ $\frac{1}{15}$ $\frac{36}{36}$ | χ^2 Test χ^2 Test filte standard and the degree of development of the $\frac{Degree of development}{Development}$ Total $\frac{Development}{Countries}$ Total $\frac{Development}{1}$ $\frac{1}{15}$ $\frac{36}{36}$
 | χ^2 Test
χ^2 Test
if the standard and the degree of development of the
<u>Degree of development</u>
<u>Developed</u>
Countries
Countries
Countries
2
1
36
2
1
3
36
2
1
3
36
2
1
3
36
2
1
3
36
2
1
1
3
36
2
1
1
3
36
2
1
1
3
36
2
1
1
3
2
1
1
3
36
2
1
1
36
2
1
1
36
2
1
1
36
2
1
1
36
2
1
1
2
1
1
2
1
1
36
2
1
1
2
1
1
36
2
1
1
2
1
1
2
1
1
2
1
1
2
1
1
2
1
1
2
1
1
2
1
1
2
1
1
2
1
1
2
1
1
2
1
1
2
1
1
2
1
1
2
1
1
2
1
1
2
1
1
2
1
1
2
1
1
2
1
1
2
1
1
2
1
1
2
1
1
2
1
2
1
2
1
1
2
1
2
1
2
1
2
1
2
1
2
1
2
1
2
1
2
1
2
1
2
1
2
1
2
1
2
1
2
2
1
1
2
2
1
2
2
1
2
2
1
2
2
1
2
2
1
2
2
1
2
2
1
2
2
2
1
2
2
1
2
2
1
2
2
1
2
2
2
1
2
2
1
2
2
2
1
2
2
2
2
2
2
2
2 | χ^2 Test χ^2 Test filte standard and the degree of development of the $\frac{Degree of development}{Development}$ Total $\frac{Development}{Countries}$ Total $\frac{Development}{1}$ $\frac{1}{15}$ $\frac{36}{36}$ | χ^2 Test χ^2 Test filte standard and the degree of development of the $\frac{Degree of development}{Development}$ Total $\frac{Development}{Countries}$ Total $\frac{Development}{1}$ $\frac{1}{15}$ $\frac{36}{36}$ | $\chi^{2} Test \chi^{2}$ file standard and the degree of development of the
$\frac{Degree of development}{Development}$ Total $\frac{Development}{Countries}$ Total $\frac{Development}{1}$ $\frac{Development}{1}$ $\frac{1}{2}$
 | Appendix OA
χ^2 Test
if the standard and the degree of development of the
$\frac{Degree of development}{Development}$ Total
$\frac{Developed}{Countries}$ Total
$\frac{21}{15}$ $\frac{15}{36}$ | χ^2 Test χ^2 Test filte standard and the degree of development of the $\frac{Degree of development}{Development}$ Total $\frac{Development}{Countries}$ Total $\frac{Development}{1}$ $\frac{1}{15}$ $\frac{36}{36}$
 | adjusted: Scope of the standard and the degree of development of the from country $\frac{Degree of development}{Development}$ Total $\frac{Development}{Countries}$ Total $\frac{Development}{21}$ 15 36 es further processing 2 1 15 3 $\frac{36}{3}$ | adjusted: Scope of the standard and the degree of development of the from country $\frac{Degree of development}{Development}$ Total $\frac{Development}{Countries}$ Total $\frac{Development}{21}$ 15 36 es further processing 2 1 15 3 | adjusted: Scope of the standard and the degree of development of the from country $\frac{Degree of development}{Development}$ Total $\frac{Degree of development}{Countries}$ Total $\frac{Development}{21}$ 15 36 es further processing 2 1 15 3
 | adjusted: Scope of the standard and the degree of development of the from country $\frac{Degree of development}{Development}$ $\frac{Total}{Countries}$ $\frac{Total}{Countries}$ $\frac{Total}{21}$ $\frac{15}{15}$ $\frac{36}{36}$ est further processing $\frac{2}{21}$ $\frac{1}{15}$ $\frac{3}{3}$ | adjusted: Scope of the standard and the degree of development of the frome country $\frac{Degree of development}{Development}$ $\frac{Total}{Countries}$ $\frac{Total}{Countries}$ $\frac{Total}{21}$ $\frac{15}{15}$ $\frac{36}{36}$ es further processing $\frac{2}{21}$ $\frac{1}{15}$ $\frac{3}{3}$ | adjusted: Scope of the standard and the degree of development of the from country $\frac{Degree of development}{Developmen}$ Total $\frac{Development}{Countries}$ Total $\frac{Development}{Countries}$ $\frac{1}{15}$ $\frac{36}{36}$ es further processing $\frac{2}{21}$ $\frac{1}{15}$ $\frac{3}{3}$ | adjusted: Scope of the standard and the degree of development of the from country $\frac{Degree of development}{Developmen}$ Total $\frac{Development}{Countries}$ Total $\frac{Development}{Countries}$ $\frac{1}{15}$ $\frac{36}{36}$ es further processing $\frac{2}{21}$ $\frac{1}{15}$ $\frac{3}{3}$
 | χ^2 Test
adjusted: Scope of the standard and the degree of development of the
nt's home country
$\frac{Degree of development}{Development}$ Total
$\frac{Development}{Countries}$ Total
deress further processing 21 15 36
evaluation 21 15 36 | χ^2 Test
adjusted: Scope of the standard and the degree of development of the
nt's home country
$\frac{Degree of development}{Countries}$ Total
$\frac{Development}{Countries}$ Total
deress further processing 21 15 36
evaluation 2 1 15 36 | χ^2 Test
adjusted: Scope of the standard and the degree of development of the
nt's home country
$\frac{Degree of development}{Countries}$ Total
$\frac{Development}{Countries}$ Total
deress further processing 21 15 36
evaluation 2 1 15 36
 | χ^2 Test
adjusted: Scope of the standard and the degree of development of the
nt's home country
$\frac{Degree of development}{Countries}$ Total
$\frac{Development}{Countries}$ Total
deress further processing 21 15 36
evaluation 2 1 15 36 | χ^2 Test
adjusted: Scope of the standard and the degree of development of the
nt's home country
$\frac{Degree of development}{Countries}$ Total
$\frac{Development}{Countries}$ Total
deress further processing 21 15 36
evaluation 2 1 15 36 | χ^2 Test
adjusted: Scope of the standard and the degree of development of the
nt's home country
$\frac{Degree of development}{Countries}$ Total
$\frac{Development}{Countries}$ Total
deress further processing 21 15 36
evaluation 2 1 15 36
 | χ^2 Test
adjusted: Scope of the standard and the degree of development of the
nt's home country
$\frac{Degree of development}{Countries}$ Total
$\frac{Development}{Countries}$ Total
deress further processing 21 15 36
evaluation 2 1 15 36 | χ^2 Test
adjusted: Scope of the standard and the degree of development of the
nt's home country
$\frac{Degree of development}{Countries}$ Total
$\frac{Development}{Countries}$ Total
deress further processing 21 15 36
evaluation 21 15 36 | χ^2 Test
adjusted: Scope of the standard and the degree of development of the
nt's home country
$\frac{Degree of development}{Countries}$ Total
$\frac{Development}{Countries}$ Total
deress further processing 21 15 36
evaluation 21 15 36
 | χ^2 Test
adjusted: Scope of the standard and the degree of development of the
nt's home country
$\frac{Degree of development}{Countries}$ Total
$\frac{Development}{Countries}$ Total
deress further processing 21 15 36
evaluation 21 15 36 | χ^2 Test
adjusted: Scope of the standard and the degree of development of the
nt's home country
$\frac{Degree of development}{Countries}$ Total
$\frac{Development}{Countries}$ Total
eventue processing 21 15 36
eventue processing 2 1 15 36 | χ^2 Test
adjusted: Scope of the standard and the degree of development of the
it's home country
$\frac{Degree of development}{Countries}$ Total
$\frac{Development}{Countries}$ Total
evides solution 21 15 36
evidencessing 2 1 15 36
 | χ^2 Test
adjusted: Scope of the standard and the degree of development of the
it's home country
$\frac{Degree of development}{Development}$ Total
$\frac{Developed}{Countries}$ Total
defress further processing 21 15 36
evaluation 21 15 36 | χ^{\star} Test
adjusted: Scope of the standard and the degree of development of the
nt's home country
$\frac{Degree of development}{Development}$ Total
$\frac{Developed}{Countries}$ Total
defress further processing 21 15 36
eventue processing 21 15 36 | $\begin{array}{c c} \text{nt's home country} & \underbrace{Degree of development} & \underbrace{Development} & \underbrace{Development} & Total \\ \hline Developed & \underbrace{Developmg} & Total \\ \hline Countries & Countries & 36 \\ es turther processing & 2 & 1 & 3 \\ es turther processing & 2 & 1 & 3 \\ \end{array}$
 | nt's home country
Developed contribution Total
Countries Countries Total
es further processing 2 1 15 36
es further processing 2 1 1 3 | nt's home country Degree of development Total Developed Developing Total Countries Countries 36 ess further processing 2 1 3
 | Degree of development Total Developed Developing Total Commises Commises Total est further processing 21 15 36 est further processing 2 1 3 | |
| 16 40 have an expected frequency of less uency less than one so χ^2 is not gieal assets and agricultural espondent's home country eveloping Total $Developing$ Total 23 7 7 23 7 23 7 23 7 23 7 23 7 23 7 23 7 23 7 23 7 23 7 23 7 23 7 23 7 23 7 23 7 23 7 23 7 23 7 33 0.05 9.06 33 urement and the degree of 6 17 8 17 14 44
 | 16 40 have an expected frequency of less uency less than one so χ^2 is not giral assets and agricultural espondent's home country evelopment 14 23 7 23 7 23 7 23 7 23 7 23 7 23 7 23 7 23 7 23 7 23 7 23 7 23 7 23 14 45 10 14 44
 | 16 40 have an expected frequency of less uency less than one so χ^2 is not giral assets and agricultural espondent's home country evelopment $Development$ 14 7 23 7 23 7 23 7 23 7 23 7 23 7 23 7 23 7 23 7 23 7 23 7 23 14 45 0.05 6.0017 6.0017 6.0017 6.0017 7 6.017 6.017 6.017 6.0017 6.017 6.017 6.17 6.17 </td <td>16 40 have an expected frequency of less uency less than one so χ^2 is not giral assets and agricultural espondent's home country evelopment $Development$ 14 23 7 23 14 45 10 14</td> <td>16 40 have an expected frequency of less uency less than one so χ^2 is not ieal assets and agricultural espondent's home country estondent's home country evelopment T 23 7 23 14 6.05 Burrelopment 14 6.05 6.05 7 7 23 16 16 6.05 6.06 6.07 8 17 8 17 8 17 8 17 8</td> <td>16 40 have an expected frequency of less uency less than one so χ^2 is not iteal assets and agricultural espondent's home country evelopment $Development$ 1 23 7 23 14 60.05 Burrelopment 0.05 6 7 6 17 8 17 8 17 8 17 10</td> <td>16 40 have an expected frequency of less quency less than one so χ^2 is not gical assets and agricultural espondent's home country erelopment 14 23 24 23 24 25 14 25 26</td> <td>16 40 have an expected frequency of less uency less than one so χ^2 is not ical assets and agricultural espondent's home country eveloping Total $Countries$ 1 23 7 23 1 23 1 23 1 23 1 23 1 23 0.05 14 asurement and the degree of asurement Total $Countries$ Total $Countries$ Countries $\sigma_1 = \frac{foreloping}{Gountries}$ Total</td> <td>of less
is not</td> <td>of less
is not</td> <td>of less
is not</td> <td>Total 24 16 40 0 Other views 0 19 6</td> <td>Total 24 16 40 Other views 19 6</td> <td></td> <td></td> <td></td> <td></td> <td>es further processing 2 1 3 Countries Countries</td> <td>doress numer processing 21 13 36 Developing
ess further processing 2 1 3 Countries Countries Countries</td> <td>ddress further processing 21 15 36 Developed Developing
ess further processing 2 1 3 Countries Countries Countries</td> <td>adjusted: Scope of the standard and the degree of development of the from country $\frac{Degree of development}{Development}$ Tatal $\frac{Development}{Countries}$ Tatal $\frac{Development}{Countries}$ and the rocessing 21 15 36 evelopment of the standard the processing 2 1 1 3 to the standard test further processing 2 1 1 3 to the standard test further processing 2 1 1 3 to the standard test further processing 2 1 1 3 to the standard test further processing 2 1 1 3 to the standard test further processing 2 1 1 3 to the standard test further processing 2 1 1 3 to the standard test further processing 2 1 1 3 to the standard test further processing 2 1 1 3 to the standard test further processing 2 1 1 3 to the standard test further processing 2 1 1 3 to the standard test further processing 2 1 1 3 to the standard test further processing 2 1 1 3 to the standard test further processing 2 1 1 3 to the standard test further processing 2 1 1 3 to the standard test further processing 2 1 1 3 to the standard test further processing 2 1 1 3 to the standard test further processing 2 1 1 1 3 to the standard test further processing 2 1 1 1 3 to the standard test further processing 2 1 1 5 to the standard test further processing 2 1 1 5 to the standard test further processing 2 1 1 5 to the standard test further processing 2 1 1 5 to the standard test further processing 2 1 1 5 to the standard test further processing 2 1 1 5 to the standard test further processing 2 1 1 5 to the standard test further processing 2 1 1 5 to the standard test further processing 2 1 1 5 to the standard test further processing 2 1 1 5 to the standard test further processing 2 1 1 5 to the standard test further processing 2 1 1 5 to the standard test further processing 2 1 1 5 to the standard test further processing 2 1 1 5 to the standard test further processing 2 1 1 5 to the standard test further processing 2 1 1 5 to the standard test further processing 2 1 1 5 to the standard test further processing 2 1 1 5 to the standard test further processing 2 1 1</td> <td>adjusted: Scope of the standard and the degree of development of the it's home country $\begin{array}{c c} \hline \chi^2 Test \\ \hline \muerelopment \\ \hline Developed \\ \hline Developed \\ \hline Countries \\ \hline Countries \\ \hline Countries \\ \hline \hline State \\ \hline Total \\ \hline \hline Countries \\ \hline Countries \\ \hline \hline State \\ \hline \hline State \\ \hline \hline Total \\ \hline \hline Countries \\ \hline \hline State \\ \hline \hline State \\ \hline \hline Countries \\ \hline \hline \hline State \\ \hline \hline \hline State \\ \hline \hline Countries \\ \hline \hline Countries \\ \hline \hline \hline Countries \\ \hline \hline \hline Countries \\ \hline \hline Countries \\ \hline \hline \hline Countries \\ \hline \hline \hline Countries \\ \hline \hline \hline \hline Countries \\ \hline \hline \hline \hline Countries \\ \hline \hline \hline \hline Countries \\ \hline \hline Countries \\ \hline \hline \hline Countries \\ \hline \hline \hline Countries \\ \hline \hline Countries \\ \hline \hline Countries \\ \hline \hline Countries \\ \hline \hline Countries \\ \hline \hline Countries \\ \hline \hline Countries \\ \hline \hline \hline Countries \\ \hline \hline Countries \\ \hline \hline \hline Countries \hline \hline \hline Countries \hline \hline \hline Countries \hline \hline \hline \hline Countries \hline \hline \hline Countries \hline \hline \hline \hline Countries \hline \hline \hline \hline Countries \hline$</td> <td>$\chi^2$ Test χ^2 Test fitte standard and the degree of development of the
$\frac{Degree of development}{Countries}$ Total $\frac{Development}{Countries}$ $Total$</td> <td>χ^2 Test χ^2 Test filte standard and the degree of development of the $\frac{Degree of development}{Countries}$ Total $\frac{Development}{Countries}$ $Total$</td> <td>χ^2 Test
f the standard and the degree of development of the
$\frac{Degree of development}{Countries}$ Total
$\frac{Developed}{Countries}$ Total
$\frac{15}{2}$ $\frac{36}{1}$</td> <td>χ^2 Test χ^2 Test fithe standard and the degree of development of the
$\frac{Degree of development}{Countries}$ Total $\frac{Development}{Countries}$ $Total$</td> <td>χ^2 Test χ^2 Test fithe standard and the degree of development of the
$\frac{Degree of development}{Countries}$ Total $\frac{Development}{Countries}$ $Total$</td> <td><math display="block">\chi^2 Test \chi^2 Test fithe standard and the degree of development of the $\frac{Degree of development}{Countries}$ Total $\frac{Development}{Countries}$ Total $\frac{Development}{Countries}$ Total $\frac{Development}{21}$ $\frac{15}{15}$ $\frac{36}{36}$</math></td> <td>Appendix OA
χ^2 Test
if the standard and the degree of development of the
$\frac{Degree of development}{Countries}$ Total
$\frac{Development}{Countries}$ Total
$\frac{21}{2}$ 1 3
2 1 3</td> <td>χ^2 Test χ^2 Test fithe standard and the degree of development of the
$\frac{Degree of development}{Countries}$ Total $\frac{Development}{Countries}$ $Total$</td> <td>adjusted: Scope of the standard and the degree of development of the it's home country $\frac{Degree of development}{Development} Total$ $\frac{Development}{Countries} Total$ eventuation of the degree of development of the degree of development of the development</td> <td>adjusted: Scope of the standard and the degree of development of the it's home country $\begin{array}{c c} \hline \chi^2 Test \\ \hline \muerelopment \\ \hline Developed \\ \hline Developed \\ \hline Countries \\ \hline Countries \\ \hline Countries \\ \hline \hline State \\ \hline Total \\ \hline \hline Countries \\ \hline Countries \\ \hline \hline State \\ \hline \hline State \\ \hline \hline Total \\ \hline \hline Countries \\ \hline \hline State \\ \hline \hline
State \\ \hline \hline Countries \\ \hline \hline \hline State \\ \hline \hline \hline State \\ \hline \hline Countries \\ \hline \hline Countries \\ \hline \hline \hline Countries \\ \hline \hline \hline Countries \\ \hline \hline Countries \\ \hline \hline \hline Countries \\ \hline \hline \hline Countries \\ \hline \hline \hline \hline Countries \\ \hline \hline \hline \hline Countries \\ \hline \hline \hline \hline Countries \\ \hline \hline Countries \\ \hline \hline \hline Countries \\ \hline \hline \hline Countries \\ \hline \hline Countries \\ \hline \hline Countries \\ \hline \hline Countries \\ \hline \hline Countries \\ \hline \hline Countries \\ \hline \hline Countries \\ \hline \hline \hline Countries \\ \hline \hline Countries \\ \hline \hline \hline Countries \hline \hline \hline Countries \hline \hline \hline Countries \hline \hline \hline \hline Countries \hline \hline \hline Countries \hline \hline \hline \hline Countries \hline \hline \hline \hline Countries \hline$</td> <td>adjusted: Scope of the standard and the degree of development of the T^2 Test T^2 Test it's home country $\frac{Degree of development}{Development}$ Total $\frac{Development}{Countries}$ Total $\frac{Development}{Countries}$ and the standard standard the forcesting 21 15 36 events 21 1 3 30 events 1 1 3 1 30 events 1 1 1 3 1 30 events 1 1 1 3 1 30 events 1 1 1 30 events 1 1 1 30 events 1 1 1 3 1 30 events 1 1 1 30 events 1 1 1 3 1 30 events 1 1 1 30 events 1 1 1 3 1 30 events 1 1 1 30 events 1 1 1 30 events 1 1 1 1 1 1 1 1 1 1 1 1 1 1 1 1 1 1 1</td> <td>adjusted: Scope of the standard and the degree of development of the nt's home country $\frac{Degree of development}{Development}$ Total $\frac{Development}{Countries}$ Total $\frac{Development}{Countries}$ and the terroresting 21 15 36 eventual terroresting 2 1 3 30 eventual terroresting 2 1 4 30 eventual terroresting 2 1 4 30 eventual terroresting 2 4 4 4 4 4 4 4 4 4 4 4 4 4 4 4 4 4 4</td> <td>adjusted: Scope of the standard and the degree of development of the nt's home country $\begin{array}{c c} \hline Degree of development \\ \hline Development \\ \hline Development \\ \hline Countries \\\hline Countries \\\hline \hline 1 \\\hline 0 \\ est further processing \\\hline 2 \\\hline 1 \\\hline 2 \\\hline 1 \\\hline 2 \\\hline 1 \\\hline 3 \\\hline 3 \\\hline 1 \\\hline 3 \\\hline 1 \\\hline 3 \\\hline 3$</td> <td>adjusted: Scope of the standard and the degree of development of the nt's home country
$\frac{Degree of development}{Development}$ Tatal
$\frac{Developed}{Countries}$ Tatal
$\frac{Development}{Countries}$ and $\frac{1}{2}$ and $\frac{1}{2}$</td> <td>adjusted: Scope of the standard and the degree of development of the nt's home country
$\frac{Degree of development}{Development}$ Tatal
$\frac{Developed}{Countries}$ Tatal
$\frac{Development}{Countries}$ and $\frac{1}{2}$ and $\frac{1}{2}$</td> <td>adjusted: Scope of the standard and the degree of development of the from country $\frac{Degree of development}{Development}$ Tatal $\frac{Development}{Countries}$ Tatal $\frac{Development}{Countries}$ and the rocessing 21 15 36 evelopment of the standard the processing 2 1 1 3 to the standard test further processing 2 1 1 3 to the standard test further processing 2 1 1 3 to the standard test further processing 2 1 1 3 to the standard test further processing 2 1 1 3 to the standard test further processing 2 1 1 3 to the standard test further processing 2 1 1 3 to the standard test further processing 2 1 1 3 to the standard test further processing 2 1 1 3 to the standard test further processing 2 1 1 3 to the standard test further processing 2 1 1 3 to the standard test further processing 2 1 1 3 to the standard test further processing 2 1 1 3 to the standard test further processing 2 1 1 3 to the standard test further processing 2 1 1 3 to the standard test further processing 2 1 1 3 to the standard test further processing 2 1 1 3 to the standard test further processing 2 1 1 1 3 to the standard test further processing 2 1 1 1 3 to the standard test further processing 2 1 1 5 to the standard test further processing 2 1 1 5 to the standard test further processing 2 1 1 5 to the standard test further processing 2 1 1 5 to the standard test further processing 2 1 1 5 to the standard test further processing 2 1 1 5 to the standard test further processing 2 1 1 5 to the standard test further processing 2 1 1 5 to the standard test further processing 2 1 1 5 to the standard test further processing 2 1 1 5 to the standard test further processing 2 1 1 5 to the standard test further processing 2 1 1 5 to the standard test further processing 2 1 1 5 to the standard test further processing 2 1 1 5 to the standard test further processing 2 1 1 5 to the standard test further processing 2 1 1 5 to the standard test further processing 2 1 1 5 to the standard test further processing 2 1 1 5 to the standard test further processing 2 1 1</td> <td>χ^2 Testadjusted: Scope of the standard and the degree of development of thenf's home country<math>Degree of development$Developed$<math>Development<math>Development<math>Development<math>Development<math>Development<math>Development<math>Development<math>Development<math>Development<math>Development<math>Development<math>Development<math>Development<math>Development<math>Development<math>Development<math>Development<math>Development<math>Development<math>Development<math>Development<math>Development<math>Development<math>Development<math>Development<math>Development<math>Development<math>Development<math>Development<math>Development<math>Development<math>Development<math>Development<math>Development<math>Development<math>Development<math>Development<math>Development<math>Development<math>Development<math>Development<math>Development<math>Development<math>Development<math>Development<math>Development<math>Development<math>Development<math>Development<math>Development<math>Development<math>Development<math>Development<math>Development<math>Development<math>Development<math>Development<math>Development<math>Development<math>Development$Developmen$</math></math></math></math></math></math></math></math></math></math></math></math></math></math></math></math></math></math></math></math></math></math></math></math></math></math></math></math></math></math></math></math></math></math></math></math></math></math></math></math></math></math></math></math></math></math></math></math></math></math></math></math></math></math></math></math></math></math></math></math></math></td> <td>χ^2 Test
adjusted: Scope of the standard and the degree of development of the
nt's home country $\frac{Degree of development}{Developmen}$ Total
$\frac{Developed}{Countries}$ Total
eventual to a standard the the test of test of</td> <td>χ^2 Test
adjusted: Scope of the standard and the degree of development of the
nt's home country $\frac{Degree of development}{Developmen}$ Total
$\frac{Developed}{Countries}$ Total
eventual to a standard the the test of test of</td> <td>χ^2 Test
adjusted: Scope of the standard and the degree of development of the
nt's home country $\frac{Degree of development}{Developmen}$ Total
$\frac{Developed}{Countries}$ Total
eventual to a standard the the test of test of</td> <td>χ^2 Test
adjusted: Scope of the standard and the degree of development of the
nt's home country $\frac{Degree of development}{Developmen}$ Total
$\frac{Developed}{Countries}$ Total
eventual to a standard the the test of test of</td> <td>χ^2 Test
adjusted: Scope of the standard and the degree of development of the
nt's home country $\frac{Degree of development}{Developmen}$ Total
$\frac{Developed}{Countries}$ Total
eventual to a standard the the test of test of</td> <td>χ^2 Test
adjusted: Scope of the standard and the degree of development of the
nt's home country $\frac{Degree of development}{Developmen}$ <math>Total $\frac{Development}{Countries}$ $Total defress further processing 21 15 36 eventual countries 21 1 5 36 eventual construction 2 1 1 3 6 eventual countries 2 1 1 5 5 5 6 eventual countries 2 1 1 5 5 5 6 eventual countries 2 1 1 5 5 5 6 eventual countries 2 1 1 5 5 5 6 eventual countries 2 1 1 5 5 5 6 eventual countries 2 1 1 5 5 5 6 eventual countries 2 1 1 5 5 5 6 eventual countries 2 1 1 5 5 5 6 eventual countries 2 1 1 5 5 5 6 eventual countries 2 1 1 5 5 5 6 eventual countries 2 1 1 5 5 5 6 eventual countries 2 1 1 5 5 6 ev$</math></td> <td>$\chi^2$ Test
adjusted: Scope of the standard and the degree of development of the
nt's home country $\frac{Degree of development}{Developmen}$ <math>Total $\frac{Development}{Countries}$ $Total defress further processing 21 15 36 eventual countries 21 1 5 36 eventual construction 2 1 1 3 6 eventual countries 2 1 1 5 5 5 6 eventual countries 2 1 1 5 5 5 6 eventual countries 2 1 1 5 5 5 6 eventual countries 2 1 1 5 5 5 6 eventual countries 2 1 1 5 5 5 6 eventual countries 2 1 1 5 5 5 6 eventual countries 2 1 1 5 5 5 6 eventual countries 2 1 1 5 5 5 6 eventual countries 2 1 1 5 5 5 6 eventual countries 2 1 1 5 5 5 6 eventual countries 2 1 1 5 5 5 6 eventual countries 2 1 1 5 5 6 ev$</math></td> <td>$\chi^2$ Test
adjusted: Scope of the standard and the degree of development of the
nt's home country $\frac{Degree of development}{Developmen}$ <math>Total $\frac{Development}{Countries}$ $Total defress further processing 21 15 36 eventual countries 21 1 5 36 eventual construction 2 1 1 3 6 eventual countries 2 1 1 1 3 6 eventual countries 2 1 1 1 3 1 1 3 1 1 3 1 1 3 1 1 3 1 1 3 1 1 3 1 1 1 3 1 1 3 1 1 1 3 1$</math></td> <td>$\chi^2$ Test
adjusted: Scope of the standard and the degree of development of the
nt's home country
$\frac{Degree of development}{Development}$ Total
$\frac{Developed}{Countries}$
Total
eventuer processing 21 15 36
eventuer processing 2 1 5 36</td> <td>χ^2 Test
adjusted: Scope of the standard and the degree of development of the
nt's home country
$\frac{Degree of development}{Development}$ Total
$\frac{Developed}{Countries}$ Total
eventuer processing 21 15 36
eventuer processing 2 1 36</td> <td>χ^2 Test
adjusted: Scope of the standard and the degree of development of the
nt's home country
$\frac{Degree of development}{Development}$ Total
$\frac{Developed}{Countries}$ Total
eventuer processing 21 15 36
eventuer processing 2 1 3</td> <td>χ^{\star} Test
adjusted: Scope of the standard and the degree of development of the
nt's home country
$\frac{Degree of development}{Development}$ Total
$\frac{Developed}{Countries}$ Total
eventies 21 15 36
eventuer processing 2 1 3</td> <td>nt's home country
Degree of development
Developed Developing Total
Countries Countries 36
ess further processing 2 1 1 3</td> <td>nt's home country Degree of development Development Developed Developing Total Commines Commines 36 ess further processing 21 1 3</td> <td>nt's home country
<u>Developed development</u>
<u>Developed Developing</u>
<u>Countries</u>
address further processing 21 15 36
ess further processing 2 1 3</td> <td>Degree of development Total Developed Developing Total Countries Countries 36 est further processing 21 15 36</td> | 16 40 have an expected frequency of less uency less than one so χ^2 is not giral assets and agricultural espondent's home country evelopment $Development$ 14 23 7 23 7 23 7 23 7 23 7 23 7 23 7 23 7 23 7 23 7 23 7 23 7 23 7 23 14 45 10 14
 | 16 40 have an expected frequency of less uency less than one so χ^2 is not ieal assets and agricultural espondent's home country estondent's home country evelopment T 23 7 23 7 23 7 23 7 23 7 23 7 23 7 23 7 23 7 23 7 23 7 23 7 23 7 23 14 6.05 Burrelopment 14 6.05 6.05 7 7 23 16 16 6.05 6.06 6.07 8 17 8 17 8 17 8 17 8
 | 16 40 have an expected frequency of less uency less than one so χ^2 is not iteal assets and agricultural espondent's home country evelopment $Development$ 1 23 7 23 7 23 7 23 7 23 7 23 7 23 7 23 7 23 7 23 7 23 14 60.05 Burrelopment 0.05 6 7 6 17 8 17 8 17 8 17 10
 | 16 40 have an expected frequency of less quency less than one so χ^2 is not gical assets and agricultural espondent's home country erelopment 14 23 14 23 14 23 14 23 14 23 14 23 14 23 14 23 14 23 14 23 14 23 14 23 24 23 24 25 14 25 14 25 14 25 14 25 14 25 14 25 14 25 26
 | 16 40 have an expected frequency of less uency less than one so χ^2 is not ical assets and agricultural espondent's home country eveloping Total $Countries$ 1 23 7 23 1 23 1 23 1 23 1 23 1 23 0.05 14 asurement and the degree of asurement Total $Countries$ Total $Countries$ Countries $\sigma_1 = \frac{foreloping}{Gountries}$ Total | of less
is not | of less
is not
 | of less
is not | Total 24 16 40 0 Other views 0 19 6 | Total 24 16 40 Other views 19 6
 | |
 | | | es further processing 2 1 3 Countries Countries
 | doress numer processing 21 13 36 Developing
ess further processing 2 1 3 Countries Countries Countries | ddress further processing 21 15 36 Developed Developing
ess further processing 2 1 3 Countries Countries Countries

 | adjusted: Scope of the standard and the degree of development of the from country $\frac{Degree of development}{Development}$ Tatal $\frac{Development}{Countries}$ Tatal $\frac{Development}{Countries}$ and the rocessing 21 15 36 evelopment of the standard the processing 2 1 1 3 to the standard test further processing 2 1 1 3 to the standard test further processing 2 1 1 3 to the standard test further processing 2 1 1 3 to the standard test further processing 2 1 1 3 to the standard test further processing 2 1 1 3 to the standard test further processing 2 1 1 3 to the standard test further processing 2 1 1 3 to the standard test further processing 2 1 1 3 to the standard test further processing 2 1 1 3 to the standard test further processing 2 1 1 3 to the standard test further processing 2 1 1 3 to the standard test further processing 2 1 1 3 to the standard test further processing 2 1 1 3 to the standard test further processing 2 1 1 3 to the standard test further processing 2 1 1 3 to the standard test further processing 2 1 1 3 to the standard test further processing 2 1 1 1 3 to the standard test further processing 2 1 1 1 3 to the standard test further processing 2 1 1 5 to the standard test further processing 2 1 1 5 to the standard test further processing 2 1 1 5 to the standard test further processing 2 1 1 5 to the standard test further processing 2 1 1 5 to the standard test further processing 2 1 1 5 to the standard test further processing 2 1 1 5 to the standard test further processing 2 1 1 5 to the standard test further processing 2 1 1 5 to the standard test further processing 2 1 1 5 to the standard test further processing 2 1 1 5 to the standard test further processing 2 1 1 5 to the standard test further processing 2 1 1 5 to the standard test further processing 2 1 1 5 to the standard test further processing 2 1 1 5 to the standard test further processing 2 1 1 5 to the standard test further processing 2 1 1 5 to the standard test further processing 2 1 1 5 to the standard test further processing 2 1 1
 | adjusted: Scope of the standard and the degree of development of the it's home country $\begin{array}{c c} \hline \chi^2 Test \\ \hline \muerelopment \\ \hline Developed \\ \hline Developed \\ \hline Countries \\ \hline Countries \\ \hline Countries \\ \hline \hline State \\ \hline Total \\ \hline \hline Countries \\ \hline Countries \\ \hline \hline State \\ \hline \hline State \\ \hline \hline Total \\ \hline \hline Countries \\ \hline \hline State \\ \hline \hline State \\ \hline \hline Countries \\ \hline \hline \hline State \\ \hline \hline \hline State \\ \hline \hline Countries \\ \hline \hline Countries \\ \hline \hline \hline Countries \\ \hline \hline \hline Countries \\ \hline \hline Countries \\ \hline \hline \hline Countries \\ \hline \hline \hline Countries \\ \hline \hline \hline \hline Countries \\ \hline \hline \hline \hline Countries \\ \hline \hline \hline \hline Countries \\ \hline \hline Countries \\ \hline \hline \hline Countries \\ \hline \hline \hline Countries \\ \hline \hline Countries \\ \hline \hline Countries \\ \hline \hline Countries \\ \hline \hline Countries \\ \hline \hline Countries \\ \hline \hline Countries \\ \hline \hline \hline Countries \\ \hline \hline Countries \\ \hline \hline \hline Countries \hline \hline \hline Countries \hline \hline \hline Countries \hline \hline \hline \hline Countries \hline \hline \hline Countries \hline \hline \hline \hline Countries \hline \hline \hline \hline Countries \hline $ | χ^2 Test χ^2 Test fitte standard and the degree of development of the
$\frac{Degree of development}{Countries}$ Total $\frac{Development}{Countries}$ $Total$ | χ^2 Test χ^2 Test filte standard and the degree of development of the $\frac{Degree of development}{Countries}$ Total $\frac{Development}{Countries}$ $Total$ | χ^2 Test
f the standard and the degree of development of the
$\frac{Degree of development}{Countries}$ Total
$\frac{Developed}{Countries}$ Total
$\frac{15}{2}$ $\frac{36}{1}$
 | χ^2 Test χ^2 Test fithe standard and the degree of development of the
$\frac{Degree of development}{Countries}$ Total $\frac{Development}{Countries}$ $Total$ | χ^2 Test χ^2 Test fithe standard and the degree of development of the
$\frac{Degree of development}{Countries}$ Total $\frac{Development}{Countries}$ $Total$ | $\chi^2 Test \chi^2 Test fithe standard and the degree of development of the \frac{Degree of development}{Countries} Total \frac{Development}{Countries} Total \frac{Development}{Countries} Total \frac{Development}{21} \frac{15}{15} \frac{36}{36}$
 | Appendix OA
χ^2 Test
if the standard and the degree of development of the
$\frac{Degree of development}{Countries}$ Total
$\frac{Development}{Countries}$ Total
$\frac{21}{2}$ 1 3
2 1 3 | χ^2 Test χ^2 Test fithe standard and the degree of development of the
$\frac{Degree of development}{Countries}$ Total $\frac{Development}{Countries}$ $Total$ | adjusted: Scope of the standard and the degree of development of the it's home country $\frac{Degree of development}{Development} Total$ $\frac{Development}{Countries} Total$ eventuation of the degree of development of the degree of development of the development |
adjusted: Scope of the standard and the degree of development of the it's home country $\begin{array}{c c} \hline \chi^2 Test \\ \hline \muerelopment \\ \hline Developed \\ \hline Developed \\ \hline Countries \\ \hline Countries \\ \hline Countries \\ \hline \hline State \\ \hline Total \\ \hline \hline Countries \\ \hline Countries \\ \hline \hline State \\ \hline \hline State \\ \hline \hline Total \\ \hline \hline Countries \\ \hline \hline State \\ \hline \hline State \\ \hline \hline Countries \\ \hline \hline \hline State \\ \hline \hline \hline State \\ \hline \hline Countries \\ \hline \hline Countries \\ \hline \hline \hline Countries \\ \hline \hline \hline Countries \\ \hline \hline Countries \\ \hline \hline \hline Countries \\ \hline \hline \hline Countries \\ \hline \hline \hline \hline Countries \\ \hline \hline \hline \hline Countries \\ \hline \hline \hline \hline Countries \\ \hline \hline Countries \\ \hline \hline \hline Countries \\ \hline \hline \hline Countries \\ \hline \hline Countries \\ \hline \hline Countries \\ \hline \hline Countries \\ \hline \hline Countries \\ \hline \hline Countries \\ \hline \hline Countries \\ \hline \hline \hline Countries \\ \hline \hline Countries \\ \hline \hline \hline Countries \hline \hline \hline Countries \hline \hline \hline Countries \hline \hline \hline \hline Countries \hline \hline \hline Countries \hline \hline \hline \hline Countries \hline \hline \hline \hline Countries \hline $ | adjusted: Scope of the standard and the degree of development of the T^2 Test T^2 Test it's home country $\frac{Degree of development}{Development}$ Total $\frac{Development}{Countries}$ Total $\frac{Development}{Countries}$ and the standard standard the forcesting 21 15 36 events 21 1 3 30 events 1 1 3 1 30 events 1 1 1 3 1 30 events 1 1 1 3 1 30 events 1 1 1 30 events 1 1 1 30 events 1 1 1 3 1 30 events 1 1 1 30 events 1 1 1 3 1 30 events 1 1 1 30 events 1 1 1 3 1 30 events 1 1 1 30 events 1 1 1 30 events 1 1 1 1 1 1 1 1 1 1 1 1 1 1 1 1 1 1 1 | adjusted: Scope of the standard and the degree of development of the nt's home country $\frac{Degree of development}{Development}$ Total $\frac{Development}{Countries}$ Total $\frac{Development}{Countries}$ and the terroresting 21 15 36 eventual terroresting 2 1 3 30 eventual terroresting 2 1 4 30 eventual terroresting 2 1 4 30 eventual terroresting 2 4 4 4 4 4 4 4 4 4 4 4 4 4 4 4 4 4 4 | adjusted: Scope of the standard and the degree of development of the nt's home country $\begin{array}{c c} \hline Degree of development \\ \hline Development \\ \hline Development \\ \hline Countries \\\hline Countries \\\hline \hline 1 \\\hline 0 \\ est further processing \\\hline 2 \\\hline 1 \\\hline 2 \\\hline 1 \\\hline 2 \\\hline 1 \\\hline 3 \\\hline 3 \\\hline 1 \\\hline 3 \\\hline 1 \\\hline 3 \\\hline 3$ | adjusted: Scope of the standard and the degree of development of the nt 's home country
$\frac{Degree of development}{Development}$ Tatal
$\frac{Developed}{Countries}$ Tatal
$\frac{Development}{Countries}$ and $\frac{1}{2}$
 | adjusted: Scope of the standard and the degree of development of the nt 's home country
$\frac{Degree of development}{Development}$ Tatal
$\frac{Developed}{Countries}$ Tatal
$\frac{Development}{Countries}$ and $\frac{1}{2}$ | adjusted: Scope of the standard and the degree of development of the from country $\frac{Degree of development}{Development}$ Tatal $\frac{Development}{Countries}$ Tatal $\frac{Development}{Countries}$ and the rocessing 21 15 36 evelopment of the standard the processing 2 1 1 3 to the standard test further processing 2 1 1 3 to the standard test further processing 2 1 1 3 to the standard test further processing 2 1 1 3 to the standard test further processing 2 1 1 3 to the standard test further processing 2 1 1 3 to the standard test further processing 2 1 1 3 to the standard test further processing 2 1 1 3 to the standard test further processing 2 1 1 3 to the standard test further processing 2 1 1 3 to the standard test further processing 2 1 1 3 to the standard test further processing 2 1 1 3 to the standard test further processing 2 1 1 3 to the standard test further processing 2 1 1 3 to the standard test further processing 2 1 1 3 to the standard test further processing 2 1 1 3 to the standard test further processing 2 1 1 3 to the standard test further processing 2 1 1 1 3 to the standard test further processing 2 1 1 1 3 to the standard test further processing 2 1 1 5 to the standard test further processing 2 1 1 5 to the standard test further processing 2 1 1 5 to the standard test further processing 2 1 1 5 to the standard test further processing 2 1 1 5 to the standard test further processing 2 1 1 5 to the standard test further processing 2 1 1 5 to the standard test further processing 2 1 1 5 to the standard test further processing 2 1 1 5 to the standard test further processing 2 1 1 5 to the standard test further processing 2 1 1 5 to the standard test further processing 2 1 1 5 to the standard test further processing 2 1 1 5 to the standard test further processing 2 1 1 5 to the standard test further processing 2 1 1 5 to the standard test further processing 2 1 1 5 to the standard test further processing 2 1 1 5 to the standard test further processing 2 1 1 5 to the standard test further processing 2 1 1 | χ^2 Testadjusted: Scope of the standard and the degree of development of thenf's home country $Degree of developmentDevelopedDevelopmentDevelopmen$ | χ^2 Test
adjusted: Scope of the standard and the degree of development of the
nt's home country $\frac{Degree of development}{Developmen}$ Total
$\frac{Developed}{Countries}$ Total
eventual to a standard the the test of | χ^2 Test
adjusted: Scope of the standard and the degree of development of the
nt's home country $\frac{Degree of development}{Developmen}$ Total
$\frac{Developed}{Countries}$ Total
eventual to a standard the the test of
 | χ^2 Test
adjusted: Scope of the standard and the degree of development of the
nt's home country $\frac{Degree of development}{Developmen}$ Total
$\frac{Developed}{Countries}$ Total
eventual to a standard the the test of | χ^2 Test
adjusted: Scope of the standard and the degree of development of the
nt's home country $\frac{Degree of development}{Developmen}$ Total
$\frac{Developed}{Countries}$ Total
eventual to a standard the the test of | χ^2 Test
adjusted: Scope of the standard and the degree of development of the
nt's home country $\frac{Degree of development}{Developmen}$ Total
$\frac{Developed}{Countries}$ Total
eventual to a standard the the test of | χ^2 Test
adjusted: Scope of the standard and the degree of development of the
nt's home country $\frac{Degree of development}{Developmen}$ $Total \frac{Development}{Countries} Total defress further processing 21 15 36 eventual countries 21 1 5 36 eventual construction 2 1 1 3 6 eventual countries 2 1 1 5 5 5 6 eventual countries 2 1 1 5 5 5 6 eventual countries 2 1 1 5 5 5 6 eventual countries 2 1 1 5 5 5 6 eventual countries 2 1 1 5 5 5 6 eventual countries 2 1 1 5 5 5 6 eventual countries 2 1 1 5 5 5 6 eventual countries 2 1 1 5 5 5 6 eventual countries 2 1 1 5 5 5 6 eventual countries 2 1 1 5 5 5 6 eventual countries 2 1 1 5 5 5 6 eventual countries 2 1 1 5 5 6 ev$ | χ^2 Test
adjusted: Scope of the standard and the degree of development of the
nt's home country $\frac{Degree of development}{Developmen}$ $Total \frac{Development}{Countries} Total defress further processing 21 15 36 eventual countries 21 1 5 36 eventual construction 2 1 1 3 6 eventual countries 2 1 1 5 5 5 6 eventual countries 2 1 1 5 5 5 6 eventual countries 2 1 1 5 5 5 6 eventual countries 2 1 1 5 5 5 6 eventual countries 2 1 1 5 5 5 6 eventual countries 2 1 1 5 5 5 6 eventual countries 2 1 1 5 5 5 6 eventual countries 2 1 1 5 5 5 6 eventual countries 2 1 1 5 5 5 6 eventual countries 2 1 1 5 5 5 6 eventual countries 2 1 1 5 5 5 6 eventual countries 2 1 1 5 5 6 ev$ | χ^2 Test
adjusted: Scope of the standard and the degree of development of the
nt's home country $\frac{Degree of development}{Developmen}$ $Total \frac{Development}{Countries} Total defress further processing 21 15 36 eventual countries 21 1 5 36 eventual construction 2 1 1 3 6 eventual countries 2 1 1 1 3 6 eventual countries 2 1 1 1 3 1 1 3 1 1 3 1 1 3 1 1 3 1 1 3 1 1 3 1 1 1 3 1 1 3 1 1 1 3 1$
 | χ^2 Test
adjusted: Scope of the standard and the degree of development of the
nt's home country
$\frac{Degree of development}{Development}$ Total
$\frac{Developed}{Countries}$ Total
eventuer processing 21 15 36
eventuer processing 2 1 5 36 | χ^2 Test
adjusted: Scope of the standard and the degree of development of the
nt's home country
$\frac{Degree of development}{Development}$ Total
$\frac{Developed}{Countries}$ Total
eventuer processing 21 15 36
eventuer processing 2 1 36 | χ^2 Test
adjusted: Scope of the standard and the degree of development of the
nt's home country
$\frac{Degree of development}{Development}$ Total
$\frac{Developed}{Countries}$ Total
eventuer processing 21 15 36
eventuer processing 2 1 3
 | χ^{\star} Test
adjusted: Scope of the standard and the degree of development of the
nt's home country
$\frac{Degree of development}{Development}$ Total
$\frac{Developed}{Countries}$ Total
eventies 21 15 36
eventuer processing 2 1 3 | nt's home country
Degree of development
Developed Developing Total
Countries Countries 36
ess further processing 2 1 1 3 | nt's home country Degree of development Development Developed Developing Total Commines Commines 36 ess further processing 21 1 3
 | nt's home country
<u>Developed development</u>
<u>Developed Developing</u>
<u>Countries</u>
address further processing 21 15 36
ess further processing 2 1 3 | Degree of development Total Developed Developing Total Countries Countries 36 est further processing 21 15 36
 | |
| countres 36 15 36 16 1 16 1 16 1 16 1 17 23 13 23 14 45 14 45 14 45 14 45 0.05 0.05 8surement and the degree of 1 10 1 10 1 10 1 10
 | Countres 36 15 36 16 1 16 1 16 1 16 1 17 23 18 10 19 16 10 16 11 3 11 3 11 10 11 23 11 23 11 23 12 14 13 33 14 45 0.05 17 13 17 14 44 14 44
 | countrest 36 15 36 16 1 16 1 16 1 16 1 17 23 17 23 14 45 14 45 14 45 0.05 9.05 surement and the degree of $af development$ Total $countries$ 1 13 7 23 7 23 7 14 45 0.05 8surement and the degree of $af development$ Total $af 1 + 44$ 44

 | countres 36 15 36 16 1 16 1 16 1 16 1 16 1 17 23 13 1 14 45 14 45 14 45 0.05 9.05 8surement and the degree of 14 17 17 23 16 45 0.05 9.05 0.05 9.06 14 45 14 44
 | countres 36 15 36 16 1 16 1 16 1 16 1 16 1 16 1 16 1 16 1 16 1 17 23 1 23 1 23 1 23 1 23 1 23 1 23 1 23 1 23 1 23 1 23 1 23 1 33 1 23 1 23 1 23 1 33 1 1 0.05 9.05 8 17 8 17 1 10 1 10 1 10
 | countres 36 15 36 16 1 16 40 16 40 16 10 16 10 16 10 16 10 16 10 16 10 16 10 17 23 1 23 1 23 1 23 1 23 1 23 1 23 1 23 1 23 1 23 1 23 1 23 1 23 1 23 1 23 1 23 1 23 1 23 1 10 0.05 9.05 8 17 8 17 8 17 10 10
 | $\frac{countres}{15} = \frac{36}{36}$ $\frac{1}{15} = \frac{3}{3}$ have an expected frequency of less
have an expected frequency of less
puency less than one so χ^2 is not
gical assets and agricultural
espondent's home country
$\frac{eveloping}{1}$ Total
$\frac{1}{2}$ $\frac{23}{3}$
$\frac{1}{2}$ $\frac{23}{23}$
countries
$\frac{1}{2}$ $\frac{23}{3}$
$\frac{1}{2}$ $\frac{22}{3}$
$\frac{1}{2}$ $\frac{22}{3}$
$\frac{1}{2}$ $\frac{22}{3}$
$\frac{1}{2}$ $\frac{22}{3}$
$\frac{1}{2}$ $\frac{22}{3}$
$\frac{1}{2}$ $\frac{22}{3}$
$\frac{1}{2}$ $\frac{22}{3}$
$\frac{1}{2}$ $\frac{22}{3}$
$\frac{1}{2}$ $\frac{23}{3}$
$\frac{1}{2}$ $\frac{23}{3}$
$\frac{1}{3}$ $\frac{1}{3}$ $\frac{2}{3}$
$\frac{1}{3}$ $\frac{1}{3}$ $\frac{1}{3}$ $\frac{1}{3}$
\frac
 | countres 36 36 1 3 1 1 3 1 1 3 1 1 1 3 1 16 40 1 16 40 have an expected frequency of less luency less than one so χ^2 is not uency less than one so χ^2 is not less ical assets and agricultural espondent's home country espondent's home country I and $eveloping$ T and 0.05 1 0.05 0.05 asurement and the degree of 0.05 0.05 17 0.05 17 0.05 17 | of less | of less | of less
 | ddress further processingCommesCommes211536211536es further processing2115213es further processing21133Agree with a)111241640124196 | ddress further processing $Countries$ $Countries$ $Degree of development$ so ddress further processing 21 15 36 set further processing 2 1 3 set further processing 2 1 3 for all 1 3 24 16 40 for all 24 16 40 19 6
 | ddress further processing 21 15 36 evs further processing 21 15 36 evs further processing 2 1 3 for a logic logi | ddress further processing Committes Committes 21 15 36 es further processing 21 13 es further processing 2 1 1 3 Agree with a) 11 | Commers Commers Degree of development
21 15 36 Development Development
 | Committee Committee Degree of development
21 15 36 Development Development | Committes Committes
Degree of development |
 | Countries

 | χ^2 Test
of the standard and the degree of development of the
$\frac{Degree of development}{Dovelopment}$ | χ^2 Test χ^2 the formula of the standard and the degree of development of the
$\frac{Degree of development}{Dovelopment}$ Total
 | $\chi^2 Test$
$\chi^2 Test$
of the standard and the degree of development of the
<u>Degree of development</u>
<u>Development</u>
<u>Development</u> | χ^2 Test χ^2 the formula of the standard and the degree of development of the
$\frac{Degree of development}{Dovelopment}$ Total | χ^2 Test
χ^2 Test
of the standard and the degree of development of the
$\frac{Degree of development}{Dovelopment}$ Total
 | $\chi^2 Test$
$\chi^2 Test$
of the standard and the degree of development of the
Degree of development Total | $\chi^2 Test$
$\chi^2 Test$
of the standard and the degree of development of the
Degree of development Total | $\chi^2 Test$
$\chi^2 Test$
of the standard and the degree of development of the
Degree of development Total
 | Appendix OA
χ^2 Test
of the standard and the degree of development of the
$\frac{Degree of development}{Dovelopment}$ Total | $\chi^2 Test$
$\chi^2 Test$
of the standard and the degree of development of the
Degree of development Total | $\chi^2 Test$
$\chi^2 Test$
of the standard and the degree of development of the
<u>Degree of development</u>
<u>Development</u>
<u>Development</u>
 | χ^2 Test χ^2 the formula of the standard and the degree of development of the
$\frac{Degree of development}{Dovelopment}$ Total | χ^2 Test
χ^2 Test
of the standard and the degree of development of the
$\frac{Degree of development}{Dovelopment}$ Total | χ^2 Test
χ^2 Test
of the standard and the degree of development of the
$\frac{Degree of development}{Dovelopment}$ | χ^2 Test
of the standard and the degree of development of the
$\frac{Degree of development}{Dovelopment}$
 | χ^2 Test
of the standard and the degree of development of the
$\frac{Degree of development}{Dovelopment}$ | χ^2 Test
of the standard and the degree of development of the
$\frac{Degree of development}{Dovelopment}$ | χ^2 Test
of the standard and the degree of development of the
$\frac{Degree of development}{Dovelopment}$
 | χ^2 Test
of the standard and the degree of development of the
Degree of development
Development
Development
Development
Development | χ^2 Test
of the standard and the degree of development of the
$\frac{Degree of development}{Dovelopment}$ Total | χ^2 Test
of the standard and the degree of development of the
$\frac{Degree of development}{Dovelopment}$ Total
 | χ^2 Test
of the standard and the degree of development of the
$\frac{Degree of development}{Dovelopment}$ Total | χ^2 Test
of the standard and the degree of development of the
$\frac{Degree of development}{Dovelopment}$ Total | χ^2 Test
of the standard and the degree of development of the
$\frac{Degree of development}{Dovelopment}$ Total
 | χ^2 Test
of the standard and the degree of development of the
$\frac{Degree of development}{Dovelopment}$ Total | χ^2 Test
of the standard and the degree of development of the
$\frac{Degree of development}{Dovelopment}$ Total | χ^2 Test
of the standard and the degree of development of the
$\frac{Degree of development}{Development}$ Total
 | χ^2 Test
of the standard and the degree of development of the
$\frac{Degree of development}{Dovelopment}$ Total | $\chi^2 \operatorname{Test}$
of the standard and the degree of development of the
$\frac{Degree of development}{Dovelopment}$ Total | χ^2 Test
of the standard and the degree of development of the
$\frac{Degree of development}{Dovelopment}$ Total
 | χ^2 Test
of the standard and the degree of development of the
$\frac{Degree of development}{Dovelomino}$ Total | Degree of development
Development Development Total | Degree of development
Development Total
 | Degree of development
Development Total | Degree of development
Development Development Total
 | |
| Countries 36 15 36 16 40 16 40 have an expected frequency of less uency less than one so χ^2 is not uency less than one so χ^2 is not respondent's home country estpondent's home country evelopinent 14 45 0.05 asurement and the degree of 17 23 13 7 14 45 0.05 9.01 0.05 17 18 17 19 17 14 44
 | Countries 36 15 36 16 40 Iave an expected frequency of less have an expected frequency of less uency less than one so χ^2 is not ical assets and agricultural espondent's home country eveloping Total Countries 23 14 45 0.05 0.05 Burrement and the degree of 17 as 17 17
 | Countries 36 15 36 16 40 have an expected frequency of less espondent's home country eveloping $articloping$ <t< td=""><td>Countries 36 15 36 16 40 have an expected frequency of less espondent's home country eveloping <math>are country <math>are countries <math>are countries <tr< math=""></tr<></math></math></math></math></math></math></math></math></math></math></math></math></math></math></math></math></math></math></math></math></math></math></math></math></math></td><td>Countries 36 15 36 16 40 16 40 have an expected frequency of less luency less than one so χ^2 is not uency less than one so χ^2 is not lice assets and agricultural espondent's home country lice assets T 23 T 23 I 45 not 17 loted 2001 loted 21 loted 17 lot</td><td>Countries 36 15 36 16 1 1 3 1 1 1 1 1 1 1 1 1 1 1 1 1 1 1 1 1 23 1 23 1 23 1 23 1 3 1 3 1 3 1 3 1 3 1 45 1 45 0.05 17 8 17 8 17 1 10 1 10 1 10</td><td>Countries 36 15 36 16 1 1 3 16 40 have an expected frequency of less quency less than one so χ^2 is not uency less than one so χ^2 is not icelopment <math>erolopment 7 23 14 45 0.05 0.05 6005 0.016 6005 0.016 6005 0.016 6005 0.016 6005 0.016 </math></td><td>Countries 36 15 36 16 1 16 40 have an expected frequency of less puency less than one so χ^2 is not preciping Total 0.05 0.05 surrement and the degree of countries Total 0.05 0.05 5 17 5 17</td><td>of less</td><td>of less
is not</td><td>of less</td><td>CountriesCountriesDegree of developmentiddress further processing211536eveloped13$Developed$$Developing$eveloped213$Agree with a)$118for all241640$Ohher views$196</td><td>CountriesCountriesDegree of developmentddress further processing$21$$15$$36$eveloped$1$$3$$2$eveloped$1$$3$eveloped$1$$3$further processing$2$$1$$1$$0$$1$$24$$16$$40$$10$$19$$6$</td><td>CountriesCountriesDegree of developmentddress further processing211536ess further processing213ess further processing213and the processing213Total101Total301Total101Total101Total101Total101Total101Total101Total101Total101Total101Total101Total101Total101Total101Total101Total1011101110110110110110110110110110111111111111111111111111111111</td><td>CountriesCountriesDegree of developmentIddress further processing211536eveloped13DevelopedDevelopedeveloped213Agree with a)1181018</td><td>Countries Countries Degree of development
21 15 36 Developed Developed Developed Developed Developed Developed Developed Developed Developing</td><td>Countries Countries Degree of development
21 15 36 Development</td><td>Countries Countries Degree of development</td><td>Countries</td><td></td><td>$\chi^2 { m Test}$ of the standard and the degree of development of the $Degree$ of development</td><td>$\chi^2 Test$
f the standard and the degree of development of the Degree of development</td><td>$\chi^2 Test$
$\chi^2 Test$
of the standard and the degree of development of the
Degree of development</td><td>$\chi^2 Test$
f the standard and the degree of development of the Degree of development</td><td>$\chi^2 \mathrm{Test}$
f the standard and the degree of development of the
Degree of development</td><td>$\chi^2 Test$
$\chi^2 Test$
of the standard and the degree of development of the
Degree of development</td><td>$\chi^2 Test$
$\chi^2 Test$
of the standard and the degree of development of the
Degree of development</td><td>χ^2 Test χ^2 Test of the standard and the degree of development of the Degree of development</td><td>Appendix OA χ^2 Test χ^2 Test of the standard and the degree of development of the Degree of development</td><td>$\chi^2 Test$
$\chi^2 Test$
of the standard and the degree of development of the
Degree of development</td><td>$\chi^2 Test$
$\chi^2 Test$
of the standard and the degree of development of the
Degree of development</td><td>$\chi^2 Test$
f the standard and the degree of development of the Degree of development</td><td>$\chi^2 \mathrm{Test}$
f the standard and the degree of development of the Degree of development</td><td>$\chi^2 \mathrm{Test}$
of the standard and the degree of development of the
Degree of development</td><td>$\chi^2 { m Test}$ if the standard and the degree of development of the Degree of development</td><td>$\chi^2 { m Test}$ file standard and the degree of development of the Degree of development</td><td>$\chi^2 { m Test}$ file standard and the degree of development of the Degree of development</td><td>$\chi^2 { m Test}$ of the standard and the degree of development of the $Degree$ of development</td><td>$\chi^2 \mathrm{Test}$
of the standard and the degree of development of the
Degree of development</td><td>$\chi^2 \mathrm{Test}$
of the standard and the degree of development of the
Degree of development</td><td>$\chi^2 \mathrm{Test}$
of the standard and the degree of development of the
Degree of development</td><td>$\chi^2 \mathrm{Test}$
of the standard and the degree of development of the
Degree of development</td><td>$\chi^2 \mathrm{Test}$
of the standard and the degree of development of the
Degree of development</td><td>$\chi^2 \mathrm{Test}$
of the standard and the degree of development of the
Degree of development</td><td>$\chi^2 { m Test}$
of the standard and the degree of development of the
$_{Degree of development}$</td><td>$\chi^2 { m Test}$
of the standard and the degree of development of the
$_{Degree of development}$</td><td>$\chi^2 \mathrm{Test}$
of the standard and the degree of development of the
$_{Degree of development}$</td><td>$\chi^2 { m Test}$ of the standard and the degree of development of the $Degree of development$</td><td>$\chi^2 { m Test}$ of the standard and the degree of development of the D_{egree} of $development$</td><td>$\chi^{2} \mathrm{Test}$
of the standard and the degree of development of the
$_{Degree of development}$</td><td>$\chi^{\star} \mathrm{Test}$
of the standard and the degree of development of the
$_{Degree \ of \ development}$</td><td>Degree of development</td><td>Degree of development</td><td>Degree of development</td><td>Degree of development</td></t<>

 | Countries 36 15 36 16 40 have an expected frequency of less espondent's home country eveloping $are country are countries are countries $
 | Countries 36 15 36 16 40 16 40 have an expected frequency of less luency less than one so χ^2 is not uency less than one so χ^2 is not lice assets and agricultural espondent's home country lice assets T 23 T 23 I 45 not 17 loted 2001 loted 21 loted 17 lot
 | Countries 36 15 36 16 1 1 3 1 1 1 1 1 1 1 1 1 1 1 1 1 1 1 1 1 23 1 23 1 23 1 23 1 3 1 3 1 3 1 3 1 3 1 45 1 45 0.05 17 8 17 8 17 1 10 1 10 1 10
 | Countries 36 15 36 16 1 1 3 16 40 have an expected frequency of less quency less than one so χ^2 is not uency less than one so χ^2 is not icelopment $erolopment 7 23 7 23 7 23 7 23 7 23 7 23 7 23 7 23 7 23 7 23 7 23 7 23 7 23 7 23 7 23 7 23 7 23 14 45 0.05 0.05 6005 0.016 6005 0.016 6005 0.016 6005 0.016 6005 0.016 $
 | Countries 36 15 36 16 1 16 40 have an expected frequency of less puency less than one so χ^2 is not preciping Total 0.05 0.05 surrement and the degree of countries Total 0.05 0.05 5 17 5 17
 | of less | of less
is not | of less | CountriesCountriesDegree of developmentiddress further processing211536eveloped13 $Developed$ $Developing$ eveloped213 $Agree with a)$ 118for all241640 $Ohher views$ 196
 | CountriesCountriesDegree of developmentddress further processing 21 15 36 eveloped 1 3 2 eveloped 1 3 eveloped 1 3 further processing 2 1 1 0 1 24 16 40 10 19 6 | CountriesCountriesDegree of developmentddress further processing211536ess further processing213ess further processing213and the processing213Total101Total301Total101Total101Total101Total101Total101Total101Total101Total101Total101Total101Total101Total101Total101Total101Total1011101110110110110110110110110110111111111111111111111111111111
 | CountriesCountriesDegree of developmentIddress further processing211536eveloped13DevelopedDevelopedeveloped213Agree with a)1181018 | Countries Countries Degree of development
21 15 36 Developed Developed Developed Developed Developed Developed Developed Developed Developing | Countries Countries Degree of development
21 15 36 Development
 | Countries Countries Degree of development | Countries |

 | $\chi^2 { m Test}$ of the standard and the degree of development of the $Degree$ of development | $\chi^2 Test$
f the standard and the degree of development of the Degree of development | $\chi^2 Test$
$\chi^2 Test$
of the standard and the degree of development of the
Degree of development
 | $\chi^2 Test$
f the standard and the degree of development of the Degree of development | $\chi^2 \mathrm{Test}$
f the standard and the degree of development of the
Degree of development | $\chi^2 Test$
$\chi^2 Test$
of the standard and the degree of development of the
Degree of development
 | $\chi^2 Test$
$\chi^2 Test$
of the standard and the degree of development of the
Degree of development | χ^2 Test χ^2 Test of the standard and the degree of development of the Degree of development | Appendix OA χ^2 Test χ^2 Test of the standard and the degree of development of the Degree of development
 | $\chi^2 Test$
$\chi^2 Test$
of the standard and the degree of development of the
Degree of development | $\chi^2 Test$
$\chi^2 Test$
of the standard and the degree of development of the
Degree of development | $\chi^2 Test$
f the standard and the degree of development of the Degree of development
 | $\chi^2 \mathrm{Test}$
f the standard and the degree of development of the Degree of development | $\chi^2 \mathrm{Test}$
of the standard and the degree of development of the
Degree of development | $\chi^2 { m Test}$ if the standard and the degree of development of the Degree of development
 | $\chi^2 { m Test}$ file standard and the degree of development of the Degree of development | $\chi^2 { m Test}$ file standard and the degree of development of the Degree of development | $\chi^2 { m Test}$ of the standard and the degree of development of the $Degree$ of development | $\chi^2 \mathrm{Test}$
of the standard and the degree of development of the
Degree of development
 | $\chi^2 \mathrm{Test}$
of the standard and the degree of development of the
Degree of development | $\chi^2 \mathrm{Test}$
of the standard and the degree of development of the
Degree of development | $\chi^2 \mathrm{Test}$
of the standard and the degree of development of the
Degree of development
 | $\chi^2 \mathrm{Test}$
of the standard and the degree of development of the
Degree of development | $\chi^2 \mathrm{Test}$
of the standard and the degree of development of the
Degree of development | $\chi^2 { m Test}$
of the standard and the degree of development of the
$_{Degree of development}$
 | $\chi^2 { m Test}$
of the standard and the degree of development of the
$_{Degree of development}$ | $\chi^2 \mathrm{Test}$
of the standard and the degree of development of the
$_{Degree of development}$ | $\chi^2 { m Test}$ of the standard and the degree of development of the $Degree of development$
 | $\chi^2 { m Test}$ of the standard and the degree of development of the D_{egree} of $development$ | $\chi^{2} \mathrm{Test}$
of the standard and the degree of development of the
$_{Degree of development}$ | $\chi^{\star} \mathrm{Test}$
of the standard and the degree of development of the
$_{Degree \ of \ development}$
 | Degree of development | Degree of development
 | Degree of development | Degree of development | |
| Developing Total $Countries 36 1 3 0 1 1 3 1 3 1 1 1 3 1 1 1 1 1 3 1 1 1 3 1 3 1 3 1 3 1 3 1 40 1 45 1 45 1 45 1 45 0.05 1 1 45 0.05 1 1 10 1 10 1 10 $
 | Developing Total Countries 3 15 36 16 40 16 40 16 40 16 40 16 40 16 40 16 40 16 40 17 21 14 45 14 45 17 23 14 45 17 23 18 17 14 45 17 23 19 44
 | Developing Total Countries 3 15 36 16 40 16 40 16 40 16 40 16 40 16 40 16 40 16 40 16 40 16 40 16 40 16 40 16 40 16 21 17 23 14 45 0.05 9.05 asurement and the degree of 0.05 1 10 1 10 1 10

 | Developing Total Countries 36 1 3 0 1 1 3 1 3 1 3 1 1 1 3 1 1 1 3 1 3 1 3 1 3 1 3 1 3 1 3 1 40 1 23 1 4 1 23 1 3 1 23 1 3 1 3 1 3 1 3 1 45 0.05 17 1 10 1 10 1 10
 | Developing Total $Countries 36 1 3 1 3 1 3 1 3 1 1 1 3 1 1 1 3 1 1 1 3 1 3 1 3 1 3 1 3 1 3 1 3 1 23 1 4 1 23 1 3 1 1 1 23 1 1 1 23 1 23 1 1 1 23 1 1 1 1 0.05 1 8 17 8 17 1 10 $
 | Developing Total $Countries 36 1 3 1 3 1 3 1 3 1 1 1 3 1 1 1 3 1 1 1 3 1 3 1 3 1 3 1 3 1 3 1 23 1 4 1 23 1 4 1 23 1 1 1 23 1 1 1 23 1 1 1 23 1 1 1 1 1 1 0.05 1 8 17 8 17 1 10 $
 | Developing Total $Countries 36 15 36 15 36 16 40 16 40 16 10 16 10 16 10 16 10 16 10 16 10 16 10 16 10 16 10 16 10 16 10 16 10 16 10 16 10 17 23 17 23 17 23 17 23 17 23 17 23 17 23 17 23 17 23 17 23 17 23 17 23 17 23 17 200 200 200 200 200 200 23 17 23 200 200 200 $
 | Developing Total $Countries 36 15 36 15 36 10 1 16 40 have an expected frequency of less uency less than one so \chi^2 is not gical assets and agricultural espondent's home country teveloping 7 23 14 45 14 23 14 23 14 23 14 23 14 23 14 45 0.05 asurement and the degree of 5 5 17 5 17 5 17 5 17 5 17 5 17 5 17 5 17 $ | of less | of less
 | of less | Developing
CountriesTotalTotalCountriesCountriesTotalCountriesCountriesDegree of developmentCountries211536est further processing213est further processing213est further processing218fotal2418fotal241640 | Developing
CountriesTotalTotalControlCountriesCountriesCountriesDegree of developmentCountriesCountriesDegree of developmentCountries13Developmentcost turber processing213cost turber processing213control213Developmentcontrol213Developmentcontrol241640Developmentcolal241640Development
 | Developing
CountriesTotaldevelopment of the respondent S nome countryCountriesCountriesCountriesCountriesCountriesDegree of developmentdeferst further processing 21 15 36 es further processing 2 1 3 es further processing 2 1 3 1 0 1 3 1 0 1 8 1 0 1 8 1 0 1 8 1 0 1 8 1 0 1 8 1 0 1 8 | Developing Total Aevelopment of the respondent s nome country Countries Countries Countries Desceptionent Countries Countries Countries Desceptionent address further processing 21 15 36 es further processing 2 1 3 es further processing 2 1 3
 | Developed Developing Total Developing Total Countries Countries Countries Descendent s norme 21 15 36 | Development of the respondent S nome country Development Countries Countries 21 15 36 | Developed Developing Total Gevelopment of the respondent S nome country
Countries Countries Degree of development
 | Development of the respondent's nome
Countries | Developing Total Terespondent S nome

 | $\chi^2 { m Test}$ of the standard and the degree of development of the
 | $\chi^2 \mathrm{Test}$ | $\chi^2 \mathrm{Test}$ | $\chi^2 \mathrm{Test}$
 | $\chi^2 { m Test}$ of the standard and the degree of development of the | $\chi^2 Test$
χ^2 Test of the standard and the degree of development of the | $\chi^2 Test$
χ^2 Test of the standard and the degree of development of the | $\chi^2 Test$
$\chi^2 Tast$ of the standard and the degree of development of the
 | Appendix OA $\chi^2 Test$ if the standard and the degree of development of the | $\chi^2 Test$
χ^2 Test of the standard and the degree of development of the
 | $\chi^2 \mathrm{Test}$ | $\chi^2 \mathrm{Test}$ | $\chi^2 { m Test}$ of the standard and the degree of development of the
 | $\chi^2 { m Test}$ if the standard and the degree of development of the | $\chi^2 { m Test}$ if the standard and the degree of development of the | $\chi^2 { m Test}$ if the standard and the degree of development of the | $\chi^2 { m Test}$ if the standard and the degree of development of the
 | $\chi^2 { m Test}$ of the standard and the degree of development of the | $\chi^2 { m Test}$ of the standard and the degree of development of the | $\chi^2 { m Test}$ of the standard and the degree of development of the
 | $\chi^2 { m Test}$ of the standard and the degree of development of the | $\chi^2 { m Test}$ of the standard and the degree of development of the | $\chi^2 { m Test}$ of the standard and the degree of development of the
 | $\chi^2 { m Test}$ of the standard and the degree of development of the | $\chi^2 { m Test}$ of the standard and the degree of development of the | $\chi^2 { m Test}$ of the standard and the degree of development of the
 | $\chi^2 { m Test}$ of the standard and the degree of development of the | $\chi^2{ m Test}$ of the standard and the degree of development of the | $\chi^2 { m Test}$ of the standard and the degree of development of the
 | $\chi^2 { m Test}$ of the standard and the degree of development of the | $\chi^{\star} \mathrm{Test}$ of the standard and the degree of development of the |
 | |
 | | |
| Contribution Total Development 36 15 36 15 36 15 36 16 1 16 1 16 1 16 1 16 1 16 1 16 1 16 1 16 10 16 10 16 10 16 10 14 45 12 23 14 45 14 45 14 45 17 23 12 23 14 45 14 44
 | Total Total Development 15 36 15 36 1 16 1 3 16 1 3 16 1 3 16 1 3 16 1 3 16 1 3 16 1 3 16 1 3 16 1 3 17 23 1 45 1 45 1 45 1 45 1 23 1 23 1 23 1 45 1 45 0.05 0.05 0.05 0.05 1 1 1 1 1 1 1 1 1 1 1 1 1 1 1 1 1 1 1 1 1 1 1 1
 | Contribution Total Development 15 36 1 3 1 1 3 1 1 1 3 1 1 3 1 1 3 1 1 3 1 1 3 1 1 3 1 1 3 1 1 2 1 2 3 1 2 3 1 2 3 1 2 3 1 2 3 1 2 3 1 2 3 1 2 3 1 3 1 1 3 1 1 3 1 1 3 1 1 4 1 1 1 1 1 1 1

 | Contribution Total Development 36 15 36 15 36 15 36 16 40 have an expected frequency of less uency less than one so χ^2 is not uency less than one so χ^2 is not $uency less than one so \chi^2 is not uency less than one so \chi^2 <$
 | Total Total Development 36 1 3 1 3 1 3 1 3 1 1 1 3 1 1 1 3 1 1 1 3 1 3 1 3 1 3 1 3 1 3 1 3 1 40 gical assets and agricultural espondent's home country evelopment Developing 1 1 2 1 2 1 2 1 1 0 1 <td>development Total Development 1 15 36 15 36 10 1 10 2 10 2 10 23 11 22 12 23 14 45 14 45 14 45 10 0 0.05 0.05 0.05 17 0.05 17</td> <td>fereiopment Total Development 36 1 3 1 3 1 3 1 3 1 1 1 3 1 1 1 3 1 1 1 3 1 1 1 3 1 3 1 3 1 3 1 3 1 4 1 45 1 45 1 45 1 45 1 45 1 45 0.05 0.05 asurement and the degree of 0.05 0.05 0.05 17 0 5 1 5 1 5 1 5 1 5 1 5 1 17 1 5 1 17</td> <td>ferelogment Total Development 15 36 1 3 1 1 3 1 1 3 1 1 1 3 1 1 3 1 1 3 1 1 3 1 1 3 1 1 3 1 1 3 1 2 1 1 23 1 1 3 23 1 4 5 1 3 23 1 3 3 1 1 23 1 45 1 1 3 1 1 3 1 1 45 1 1 1 23 1 1 1 0.05 1 1 Surformer 1 1 1 1 1 1 1 1</td> <td>of less</td> <td>of less</td> <td>of less</td> <td>$\begin{array}{c c c c c c c c c c c c c c c c c c c$</td> <td>$\begin{array}{c c c c c c c c c c c c c c c c c c c$</td> <td>$\begin{array}{c c} \hline Degree of development \\ \hline Developed \\ \hline Countries \\ Countries \\ \hline Countries$</td> <td>$\begin{array}{c c} \hline Define \\ \hline Development \\ \hline Developed \\ \hline \hline Developed \hline \hline Developed \\ \hline Developed \hline \hline Developed \\ \hline Developed \hline \hline De$</td> <td>Degree of development
Developed Developing Total
Countries Countries 36
21 15 36</td> <td>Deverse of development
Developed Developing Total
Countries Countries 36
21 IS 36</td> <td>Degree of development
Developed Developing Total
Countries Countries</td> <td>of development
Developing Total</td> <td>of development
Developing Total</td> <td>$\hat{\chi}^2 { m Test}$ if the standard and the degree of development of the</td> <td>$\chi^2 { m Test}$. Test χ^2 the test of development of the</td> <td>$\chi^2 { m Test}$. Test for the standard and the degree of development of the</td> <td>$\chi^2 { m Test}$. Test χ^2 the test of development of the</td> <td>$\chi^2 \mathrm{Test}$</td> <td>$\chi^2 \mathrm{Test}$ or χ^2 is the standard and the degree of development of the</td> <td>$\chi^2 \mathrm{Test}$ or χ^2 is the standard and the degree of development of the</td> <td>Appendix OA $\chi^2 Test$ for the standard and the degree of development of the</td> <td>Appendix OA $\chi^2 Test$ for the standard and the degree of development of the</td> <td>$\chi^2 \mathrm{Test}$ or χ^2 is the standard and the degree of development of the</td> <td>$\chi^2 { m Test}$. Test for the standard and the degree of development of the</td> <td>$\chi^2 { m Test}$. Test χ^2 the test of development of the</td> <td>$\chi^2 { m Test}$. Test χ^2 the test of development of the</td> <td>$\chi^2 \mathrm{Test}$. The standard and the degree of development of the</td> <td>$\chi^2 \mathrm{Test}$, the standard and the degree of development of the</td> <td>$\chi^2 { m Test}$ if the standard and the degree of development of the</td> <td>$\chi^2 { m Test}$ if the standard and the degree of development of the</td> <td>$\hat{\chi}^2 { m Test}$ if the standard and the degree of development of the</td> <td>$\hat{\chi}^2 { m Test}$ if the standard and the degree of development of the</td> <td>$\hat{\chi}^2 { m Test}$ of the standard and the degree of development of the</td> <td>$\hat{\chi}^2 { m Test}$ of the standard and the degree of development of the</td> <td>$\hat{\chi}^2 { m Test}$ of the standard and the degree of development of the</td> <td>$\hat{\chi}^2 { m Test}$ of the standard and the degree of development of the</td> <td>$\hat{\chi}^2 { m Test}$ of the standard and the degree of development of the</td> <td>$\int_{a} \chi^2 { m Test}$ of the standard and the degree of development of the</td> <td>$\int_{a} \chi^2 { m Test}$ of the standard and the degree of development of the</td> <td>$\chi^2 { m Test}$ if the standard and the degree of development of the</td> <td>$\chi^2 { m Test}$ of the standard and the degree of development of the</td> <td>$\chi^2 { m Test}$ of the standard and the degree of development of the</td> <td>$\chi^2 { m Test}$ of the standard and the degree of development of the</td> <td>$\chi^{\star} \mathrm{Test}$ of the standard and the degree of development of the</td> <td></td> <td></td> <td></td> <td></td> | development Total Development 1 15 36 15 36 10 1 10 1 10 1 10 1 10 1 10 1 10 1 10 1 10 2 10 2 10 23 11 22 12 23 14 45 14 45 14 45 10 0 0.05 0.05 0.05 17 0.05 17 0.05 17 0.05 17 0.05 17 0.05 17 0.05 17 0.05 17 0.05 17 0.05 17 0.05 17 0.05 17 0.05 17 0.05 17
 | fereiopment Total Development 36 1 3 1 3 1 3 1 3 1 1 1 3 1 1 1 3 1 1 1 3 1 1 1 3 1 3 1 3 1 3 1 3 1 4 1 45 1 45 1 45 1 45 1 45 1 45 0.05 0.05 asurement and the degree of 0.05 0.05 0.05 17 0 5 1 5 1 5 1 5 1 5 1 5 1 17 1 5 1 17
 | ferelogment Total Development 15 36 1 3 1 1 3 1 1 3 1 1 1 3 1 1 3 1 1 3 1 1 3 1 1 3 1 1 3 1 1 3 1 2 1 1 23 1 1 3 23 1 4 5 1 3 23 1 3 3 1 1 23 1 45 1 1 3 1 1 3 1 1 45 1 1 1 23 1 1 1 0.05 1 1 Surformer 1 1 1 1 1 1 1 1
 | of less | of less | of less | $\begin{array}{c c c c c c c c c c c c c c c c c c c $
 | $\begin{array}{c c c c c c c c c c c c c c c c c c c $ | $\begin{array}{c c} \hline Degree of development \\ \hline Developed \\ \hline Countries \\ Countries \\ \hline Countries$ | $\begin{array}{c c} \hline Define \\ \hline Development \\ \hline Developed \\ \hline \hline Developed \hline \hline Developed \\ \hline Developed \hline \hline Developed \\ \hline Developed \hline \hline De$ | Degree of development
Developed Developing Total
Countries Countries 36
21 15 36
 | Deverse of development
Developed Developing Total
Countries Countries 36
21 IS 36 | Degree of development
Developed Developing Total
Countries Countries | of development
Developing Total | of development
Developing Total

 | $\hat{\chi}^2 { m Test}$ if the standard and the degree of development of the | $\chi^2 { m Test}$. Test χ^2 the test of development of the
 | $\chi^2 { m Test}$. Test for the standard and the degree of development of the | $\chi^2 { m Test}$. Test χ^2 the test of development of the | $\chi^2 \mathrm{Test}$ | $\chi^2 \mathrm{Test}$ or χ^2 is the standard and the degree of development of the
 | $\chi^2 \mathrm{Test}$ or χ^2 is the standard and the degree of development of the | Appendix OA $\chi^2 Test$ for the standard and the degree of development of the | Appendix OA $\chi^2 Test$ for the standard and the degree of development of the
 | $\chi^2 \mathrm{Test}$ or χ^2 is the standard and the degree of development of the | $\chi^2 { m Test}$. Test for the standard and the degree of development of the
 | $\chi^2 { m Test}$. Test χ^2 the test of development of the | $\chi^2 { m Test}$. Test χ^2 the test of development of the | $\chi^2 \mathrm{Test}$. The standard and the degree of development of the | $\chi^2 \mathrm{Test}$, the standard and the degree of development of the
 | $\chi^2 { m Test}$ if the standard and the degree of development of the | $\chi^2 { m Test}$ if the standard and the degree of development of the | $\hat{\chi}^2 { m Test}$ if the standard and the degree of development of the
 | $\hat{\chi}^2 { m Test}$ if the standard and the degree of development of the | $\hat{\chi}^2 { m Test}$ of the standard and the degree of development of the | $\hat{\chi}^2 { m Test}$ of the standard and the degree of development of the
 | $\hat{\chi}^2 { m Test}$ of the standard and the degree of development of the | $\hat{\chi}^2 { m Test}$ of the standard and the degree of development of the | $\hat{\chi}^2 { m Test}$ of the standard and the degree of development of the
 | $\int_{a} \chi^2 { m Test}$ of the standard and the degree of development of the | $\int_{a} \chi^2 { m Test}$ of the standard and the degree of development of the | $\chi^2 { m Test}$ if the standard and the degree of development of the
 | $\chi^2 { m Test}$ of the standard and the degree of development of the | $\chi^2 { m Test}$ of the standard and the degree of development of the | $\chi^2 { m Test}$ of the standard and the degree of development of the
 | $\chi^{\star} \mathrm{Test}$ of the standard and the degree of development of the | |
 | |
 | |
| development Total Developing Total Countries 3 15 36 16 1 16 1 16 1 16 1 16 1 16 1 16 1 16 1 17 23 14 45 17 23 14 45 17 23 18 17 14 44 14 44
 | development Total $Developing Total Developing Total Countres 36 1 3 0 1 1 3 0 1 1 3 1 3 1 3 1 3 1 3 1 3 1 3 1 1 1 1 1 23 1 23 1 23 1 23 1 23 1 23 1 23 1 23 1 23 1 23 1 23 1 23 1 23 1 23 1 32 1 33 countries 0.05 asurement and the degree of 1 1 1 1 1 1 1 1 1 1 1 1 $
 | development Total Developing Total $Countres 15 36 1 3 1 Countres 16 40 have an expected frequency of less 1 3 have an expected frequency of less 1 1 have an expected frequency of less 1 1 ice alone 0 1 1 gieal assets and agricultural espondent's home country 1 erelopment Total 23 2 1 45 14 45 0.05 0.05 asurement and the degree of 1 14 44 $

 | development Total Developing Total Countries 3 15 36 16 1 16 1 16 1 16 1 16 1 16 1 16 1 16 1 16 1 16 1 16 1 16 1 17 23 14 45 14 45 0.05 17 17 23 18 17 19 17 11 45 0.05 17 1 10 1 10 14 44
 | development Total Development 15 36 15 36 1 10 1 3 10 1 3 10 1 3 10 1 3 10 1 3 10 16 40 have an expected frequency of less have an expected frequency of less have an expected frequency of less 16 40 have an expected frequency of less 16 40 have an expected frequency of less 100 16 10 16 10 10 11 23 17 23 12 23 17 23 11 23 12 23 11 23 12 23 11 23 12 23 11 23 12 23 11 23 12 23 11 23 12 23 11 12 23 20 11 12 23 20 11 25 11
 | development Total Developing Total $Countries 36 1 3 1 3 1 3 1 3 1 1 1 1 1 3 1 1 1 3 1 1 1 3 1 3 1 3 1 40 Idevelopment Total Countries Total Countries Total 0.05 1 asurement and the degree of 0.05 5 1 40 1 10 $
 | development Total Developing Total $Countries 36 1 3 1 3 1 3 1 3 1 1 1 3 1 1 1 3 1 3 1 1 1 3 1 3 1 3 1 3 1 3 1 3 1 3 1 40 1 23 1 23 1 23 1 23 1 23 1 23 1 3 1 23 1 23 1 23 1 3 0.05 0.05 asurement and the degree of 0.05 0 0 0 0 0 1 1 1 1 $
 | development Total Development 13 36 15 36 15 15 36 16 10 1 3 10 1 3 10 1 3 10 1 3 10 16 40 have an expected frequency of less 16 have an expected frequency of less 16 10 12 21 10 22 11 14 45 14 45 14 45 0.05 0.05 0.05 0.05 0.05 0.05 0.05 0.05 5 17 5 17 | of less | of less
 | of less | $\begin{array}{c c c c c c c c c c c c c c c c c c c $ | $\begin{array}{c c c c c c c c c c c c c c c c c c c $
 | Degree of development Total Developed Developing Total Countries Countries 36 est further processing 2 1 3 Total 1 0 1 Total 2 1 0 | Degree of development Total Developed Developing Total Countries Countries 36 eveloped 21 15 36 eveloped 2 1 3 eveloped 1 0 1
 | Degree of development Total Development Total Countries Countries 21 15 | Degree of development Total Developed Developing Total Countries Countries 36 | Degree of development
Developmed Developing Total
Countries Countries
 | of development
Developing Total
Countries | of development
Developing Total

 | $\chi^2 { m Test}$ if the standard and the degree of development of the
 | $\chi^2 { m Test}$ | $\chi^2 \mathrm{Test}$ of the standard and the degree of development of the | $\chi^2 { m Test}$
 | $\chi^2 { m Test}$ of the standard and the degree of development of the | $\chi^2 Test$
χ^2 Test of the standard and the degree of development of the | $\chi^2 Test$
χ^2 Test of the standard and the degree of development of the | $\chi^2 Test$
$\chi^2 Test$ of the standard and the degree of development of the
 | Appendix OA $\chi^2 Test$ if the standard and the degree of development of the | $\chi^2 Test$
χ^2 Test of the standard and the degree of development of the
 | $\chi^2 \mathrm{Test}$ of the standard and the degree of development of the | $\chi^2 { m Test}$ | $\chi^2 { m Test}$
 | $\chi^2 { m Test}$. It is the standard and the degree of development of the | $\chi^2 { m Test}$ of the standard and the degree of development of the | $\chi^2 { m Test}$ if the standard and the degree of development of the | $\chi^2 { m Test}$ if the standard and the degree of development of the
 | $\chi^2 { m Test}$ if the standard and the degree of development of the | $\hat{\chi}^2 { m Test}$ of the standard and the degree of development of the | $\hat{\chi}^2 { m Test}$ if the standard and the degree of development of the
 | $\hat{\chi}^2 { m Test}$ if the standard and the degree of development of the | $\hat{\chi}^2 { m Test}$ if the standard and the degree of development of the | $\hat{\chi}^2 { m Test}$ if the standard and the degree of development of the
 | $\hat{\chi}^2 { m Test}$ if the standard and the degree of development of the | $\chi^2 { m Test}$ is the standard and the degree of development of the | $\chi^2 { m Test}$ is the standard and the degree of development of the
 | $\chi^2 { m Test}$ is the standard and the degree of development of the | $\chi^2 { m Test}$ is the standard and the degree of development of the | $\chi^2 { m Test}$ of the standard and the degree of development of the
 | $\chi^2 { m Test}$ of the standard and the degree of development of the | $\chi^{\star} \mathrm{Test}$ of the standard and the degree of development of the |
 | |
 | | |
| tereforment Total Countries 36 15 36 15 36 15 36 16 1 16 1 15 36 16 1 15 36 16 1 16 1 16 40 have an expected frequency of less levelopment 16 14 45 14 45 14 45 0.05 17 22 14 23 17 14 45 0.05 0.05 asurement and the degree of 14 44
 | development Total Development Total Development 15 36 15 36 1 16 1 3 16 1 3 16 1 3 16 1 3 16 1 3 16 1 3 17 23 14 45 13 1 14 45 0.05 0.05 0.05 0.05 14 44 14 44 14 44
 | development Total Development Total 15 36 15 36 15 36 16 40 have an expected frequency of less have an agricultural espondent's home country espondent's home country $evelopning 7 23 14 45 0.05 Bsurement and the degree of 14 14 14 14 14 14 14 14 14 14 14 14 $

 | tereforment Total $Countries 36 15 36 15 36 15 36 15 36 16 1 16 1 16 1 16 1 15 36 16 1 16 1 16 1 16 1 16 1 16 1 16 1 16 10 16 12 14 45 14 45 12 12 14 45 0.05 17 8 17 8 17 8 17 14 44 $
 | tereforment Total $Countries 36 15 36 15 36 15 36 15 36 16 40 have an expected frequency of less quency less than one so \chi^2 is not uency less than one so \chi^2 is not espondent's home country espondent's home country ereforment 14 23 14 23 14 23 14 23 14 23 14 23 14 23 14 23 14 35 12 23 14 45 17 8 17 8 17 17 17 17 17 17 17 17 17 17 17 17 17 17 17 $
 | tereforment Total $Development$ $Total$ $Development$ 15 36 15 36 1 15 36 1 16 1 3 16 1 36 16 1 36 16 1 36 16 16 40 have an expected frequency of less 16 40 have an expected frequency of less 16 40 plot cylical assets and agricultural espondent's home country $espondent's home country eveloping 7 23 14 45 14 45 17 23 17 0.05 0.05 0.05 0.05 0.05 asurement and the degree of 0.05 0.05 0.05 $
 | tereforment Total Development Total $Development Total 15 36 15 36 15 36 16 40 have an expected frequency of less 16 40 have an expected frequency of less have an expected frequency of less 16 40 gical assets and agricultural espondent's home country evelopment 14 45 0.05 asurement and the degree of 0.05 0.05 0.05 0.05 0.05 0.05 0.05 0.05 0.05 0.05 0.05 $
 | terelogment Total Development Total $Counties$ 36 1 3 1 3 1 3 1 3 1 3 1 3 1 3 1 3 1 3 1 3 1 3 1 3 1 1 1 2 1 2 1 2 1 4 1 4 1 4 1 4 2 1 2 1 2 1 2 1 2 1 2 1 2 1 2 1 2 1 2 1 2 1 2 1 2 <t< td=""><td>of less</td><td>of less</td><td>of less</td><td>$\begin{array}{c ccccccccccccccccccccccccccccccccccc$</td><td>Degree of development Total Developed Developing Total Developed Developing Total Commiss Commiss 36 Constrince 21 15 36 est further processing 2 1 3 Total 24 16 40</td><td>$\begin{array}{c cccc} \hline Degree of development \\ \hline Developed \\ \hline Development \\ \hline Countries \\ \hline Countries \\ \hline \hline Countries \\ \hline \hline \\ ddress further processing \\ \hline 2 \\ \hline 1 \\ \hline$</td><td>Degree of development Degree of development Developed Developing Total Developing Countries Countries Contries Countries Set further processing 21 1 3 5 1 1 1</td><td>Degree of developmentDevelopedDevelopingTotalCountriesCountries11536</td><td>Degree of development Developed Developming Total Countries Countries 10 ng 21 36</td><td>Degree of development
Developed Developing Total
Countries Countries</td><td>Degree of development
Developed Developing Total
Countries Countries</td><td>Degree of development
Developed Developing Total</td><td></td><td></td><td></td><td></td><td></td><td></td><td></td><td></td><td></td><td></td><td></td><td></td><td></td><td></td><td></td><td></td><td></td><td></td><td></td><td></td><td></td><td></td><td></td><td></td><td></td><td></td><td></td><td></td><td></td><td></td><td></td><td></td><td></td><td></td><td></td></t<> | of less | of less | of less | $\begin{array}{c ccccccccccccccccccccccccccccccccccc$
 | Degree of development Total Developed Developing Total Developed Developing Total Commiss Commiss 36 Constrince 21 15 36 est further processing 2 1 3 Total 24 16 40
 | $\begin{array}{c cccc} \hline Degree of development \\ \hline Developed \\ \hline Development \\ \hline Countries \\ \hline Countries \\ \hline \hline Countries \\ \hline \hline \\ ddress further processing \\ \hline 2 \\ \hline 1 \\ \hline $ | Degree of development Degree of development Developed Developing Total Developing Countries Countries Contries Countries Set further processing 21 1 3 5 1 1 1 | Degree of developmentDevelopedDevelopingTotalCountriesCountries11536 | Degree of development Developed Developming Total Countries Countries 10 ng 21 36 | Degree of development
Developed Developing Total
Countries Countries
 | Degree of development
Developed Developing Total
Countries Countries | Degree of development
Developed Developing Total

 |
 | | |
 | | |
 | |
 | | | |
 | | |
 | | |
 | | |
 | | |
 | | |
 | | |
 | | |
 | | |
| development Total $\frac{evelopment}{Countries}$ Total $\frac{Development}{Countries}$ $\frac{1}{15}$ $\frac{3}{36}$ $\frac{1}{16}$ $\frac{1}{3}$ $\frac{3}{36}$ $\frac{1}{16}$ $\frac{1}{3}$ $\frac{3}{36}$ have an expected frequency of less $\frac{1}{16}$ $\frac{3}{40}$ have an expected frequency of less $\frac{1}{3}$ $\frac{3}{2}$ gical assets and agricultural $\frac{1}{2}$ $\frac{1}{2}$ evelopment $Totat$ $Totat$ $\frac{1}{2}$ $\frac{1}{2}$ $\frac{2}{2}$ $\frac{1}{2}$ $\frac{2}{2}$ $\frac{1}{2}$ $\frac{1}{2}$ $\frac{1}{2}$ $\frac{1}{2}$ $\frac{1}{2}$ $\frac{1}{2}$ $\frac{1}{2}$ <
 | development Total $\frac{Development}{Countries}$ Total $\frac{Development}{13}$ Total 1 3 1 3 1 3 1 3 1 3 1 3 1 3 1 3 1 3 1 3 1 3 1 3 1 3 1 3 1 3 1 3 1 3 1 2 1 2 1 2 1 2 1 2 1 2 1 2 1 2 1 2 1 1 2 1 1 1 2 1 1 1 2 1 1 1 2 1 1 1 2 1 1 1 2 </td <td>development Total $\frac{Development}{Countries}$ Total $\frac{Development}{13}$ $\frac{1}{3}$ $\frac{1}{13}$ $\frac{3}{36}$ $\frac{1}{10}$ $\frac{1}{3}$ $\frac{1}{10}$ $\frac{1}{3}$ $\frac{1}{10}$ $\frac{1}{3}$ $\frac{1}{10}$ $\frac{1}{23}$ $\frac{1}{14}$ $\frac{23}{3}$ $\frac{1}{14}$ $\frac{23}{3}$ $\frac{1}{14}$ $\frac{1}{23}$ $\frac{1}{14}$ $\frac{1}{44}$</td> <td>development Total Developming Total Countries 3 15 36 16 40 16 1 16 1 16 1 16 1 16 1 16 1 16 1 16 1 16 1 16 1 16 1 16 1 17 23 14 45 14 45 0.05 17 17 23 18 17 19 23 14 45 0.05 17 1 10 1 10 14 44</td> <td>development Total Development Total Countries 36 15 36 16 40 16 1 16 1 16 1 16 1 16 1 16 1 16 1 16 1 16 1 16 1 16 1 16 1 16 1 17 23 14 45 14 45 14 45 005 1 14 45 005 1 17 23 18 17 19 17 10 1 1 10 1 10 1 10 1 10</td> <td>development Total <math>Levelopment Total <math>Development Total $Countries 36 1 3 1 3 1 3 1 3 1 3 1 3 1 3 1 3 1 3 1 3 1 3 1 3 1 3 1 3 1 3 1 40 country 1 espondent's home country eveloping Total Countries Total 0.05 0.05 surrenent and the degree of 0 1 1 1 2 17 1 17 1 17 1 17 1 17 1 17 1 17 1 17 1 17 1 17 1 17 1 17 1 17$</math></math></td> <td>development Total <math>Levelopment Total $Countries 36 1 3 1 3 1 3 1 3 1 3 1 3 1 3 1 3 1 3 1 3 1 3 1 3 1 3 1 3 1 3 1 3 1 23 1 23 1 23 1 23 1 23 1 23 1 23 1 23 1 23 1 23 1 23 1 23 1 23 1 23 1 3 1 23 1 23 1 3 1 45 0.05 9.05 asurement and the degree of 0 0.05 0 5 1 5 1 5<$</math></td> <td>development Total <math>Levelopment Total <math>Development Total $Countries 36 15 36 16 40 18 1 19 1 10 1 1 3 1 3 1 3 1 3 1 1 10 1 11 22 12 23 13 22 14 45 0.05 0.05 seurement and the degree of 0.05 0.05 0.05 0.05 0.05 0.05 0.05 0.05$</math></math></td> <td>of less</td> <td>of less</td> <td>of less</td> <td>Developed DevelopingTotalCountriesCountriesTotalcountriesCountriesTotalCountries<td>If's home countryDegree of developmentDevelopmentCountriesCountr</td><td>nt's home country Degree of development Total Development Total Development Total Comminer Commines Address further processing 21 1 36 est further processing 2 1 0 1 1</td><td>nt's home country
<u>Developed development</u>
<u>Countries</u>
address further processing
es further processing
1 3
1 0 1</td><td>Degree of developmentTotalDevelopedDevelopingTotalCountriesCountries36ng211536</td><td>Degree of developmentDevelopedDevelopingTotalCountriesCountries11536</td><td>Degree of development
Developed Developing Total
Countries Countries</td><td>Degree of development
Developed Developing Total
Countries Countries</td><td>Degree of development
Developed Developing Total</td><td></td><td></td><td></td><td></td><td></td><td></td><td></td><td></td><td></td><td></td><td></td><td></td><td></td><td></td><td></td><td></td><td></td><td></td><td></td><td></td><td></td><td></td><td></td><td></td><td></td><td></td><td></td><td></td><td></td><td></td><td></td><td></td><td></td><td></td><td>-</td></td>
 | development Total $\frac{Development}{Countries}$ Total $\frac{Development}{13}$ $\frac{1}{3}$ $\frac{1}{13}$ $\frac{3}{36}$ $\frac{1}{10}$ $\frac{1}{3}$ $\frac{1}{10}$ $\frac{1}{3}$ $\frac{1}{10}$ $\frac{1}{3}$ $\frac{1}{10}$ $\frac{1}{23}$ $\frac{1}{14}$ $\frac{23}{3}$ $\frac{1}{14}$ $\frac{23}{3}$ $\frac{1}{14}$ $\frac{1}{23}$ $\frac{1}{14}$ $\frac{1}{44}$

 | development Total Developming Total Countries 3 15 36 16 40 16 1 16 1 16 1 16 1 16 1 16 1 16 1 16 1 16 1 16 1 16 1 16 1 17 23 14 45 14 45 0.05 17 17 23 18 17 19 23 14 45 0.05 17 1 10 1 10 14 44
 | development Total Development Total Countries 36 15 36 16 40 16 1 16 1 16 1 16 1 16 1 16 1 16 1 16 1 16 1 16 1 16 1 16 1 16 1 17 23 14 45 14 45 14 45 005 1 14 45 005 1 17 23 18 17 19 17 10 1 1 10 1 10 1 10 1 10
 | development Total $Levelopment Total Development Total Countries 36 1 3 1 3 1 3 1 3 1 3 1 3 1 3 1 3 1 3 1 3 1 3 1 3 1 3 1 3 1 3 1 40 country 1 espondent's home country eveloping Total Countries Total 0.05 0.05 surrenent and the degree of 0 1 1 1 2 17 1 17 1 17 1 17 1 17 1 17 1 17 1 17 1 17 1 17 1 17 1 17 1 17 $
 | development Total $Levelopment Total Countries 36 1 3 1 3 1 3 1 3 1 3 1 3 1 3 1 3 1 3 1 3 1 3 1 3 1 3 1 3 1 3 1 3 1 23 1 23 1 23 1 23 1 23 1 23 1 23 1 23 1 23 1 23 1 23 1 23 1 23 1 23 1 3 1 23 1 23 1 3 1 45 0.05 9.05 asurement and the degree of 0 0.05 0 5 1 5 1 5<$
 | development Total $Levelopment Total Development Total Countries 36 15 36 16 40 18 1 19 1 10 1 1 3 1 3 1 3 1 3 1 1 10 1 11 22 12 23 13 22 14 45 0.05 0.05 seurement and the degree of 0.05 0.05 0.05 0.05 0.05 0.05 0.05 0.05 $ | of less | of less
 | of less | Developed DevelopingTotalCountriesCountriesTotalcountriesCountriesTotalCountries <td>If's home countryDegree of developmentDevelopmentCountriesCountr</td> <td>nt's home country Degree of development Total Development Total Development Total Comminer Commines Address further processing 21 1 36 est further processing 2 1 0 1 1</td> <td>nt's home country
<u>Developed development</u>
<u>Countries</u>
address further processing
es further processing
1 3
1 0 1</td> <td>Degree of developmentTotalDevelopedDevelopingTotalCountriesCountries36ng211536</td> <td>Degree of developmentDevelopedDevelopingTotalCountriesCountries11536</td> <td>Degree of development
Developed Developing Total
Countries Countries</td> <td>Degree of development
Developed Developing Total
Countries Countries</td> <td>Degree of development
Developed Developing Total</td> <td></td> <td>-</td> | If's home countryDegree of developmentDevelopmentCountriesCountr
 | nt's home country Degree of development Total Development Total Development Total Comminer Commines Address further processing 21 1 36 est further processing 2 1 0 1 1 | nt's home country
<u>Developed development</u>
<u>Countries</u>
address further processing
es further processing
1 3
1 0 1
 | Degree of developmentTotalDevelopedDevelopingTotalCountriesCountries36ng211536 | Degree of developmentDevelopedDevelopingTotalCountriesCountries11536 | Degree of development
Developed Developing Total
Countries Countries | Degree of development
Developed Developing Total
Countries Countries
 | Degree of development
Developed Developing Total

 |
 | | | |
 | | |
 | |
 | | | |
 | | |
 | | |
 | | |
 | | |
 | | |
 | | |
 | |
 | - | |
| $\frac{\text{development}}{\frac{\text{development}}{15}} Total \\ \frac{\frac{\text{development}}{15}}{\frac{1}{5}} 36} \\ \frac{1}{15} 36}{\frac{1}{5}} \\ \frac{1}{15} 36} \\ \frac{1}{15} 36 \\ \frac{1}{15} $
 | $\frac{\frac{\frac{1}{\frac{1}{\frac{1}{\frac{1}{\frac{1}{\frac{1}{\frac{1}{$ | $\frac{\text{development}}{\frac{\text{development}}{1}} Total \\ \frac{\frac{\text{development}}{2}}{\frac{1}{2}} Total \\ \frac{\frac{1}{2}}{\frac{1}{2}} \frac{1}{3} \frac{3}{36} \\ \frac{1}{1} \frac{1}{3} \frac{3}{3} \\ \frac{1}{1} \frac{1}{3} \frac{3}{3} \\ \frac{1}{1} \frac{1}{3} \frac{3}{3} \\ \frac{1}{2} \frac{1}{2} \frac{3}{2} \\ \frac{1}{2} \frac{1}{2} \frac{1}{2} \\ \frac{1}{2} \frac{1}{2} \frac{2}{3} \\ \frac{1}{2} \frac{1}{2} \frac{1}{2} \frac{1}{2} \\ \frac{1}{2} \frac{1}{2} \frac{1}{2} \frac{1}{2} $

 | $\frac{\frac{\text{development}}{\text{levelopment}}}{\frac{\frac{\text{development}}{18}}{\frac{1}{2}}} \frac{Total}{\frac{1}{10}}}{\frac{1}{10}} \frac{\frac{1}{10}}{\frac{1}{10}}}{\frac{1}{10}}$ $\frac{\frac{1}{10}}{\frac{1}{10}} \frac{1}{\frac{1}{10}} \frac{1}{\frac{1}{10}}}{\frac{1}{10}}$ $\frac{1}{10}$
 | $\frac{\text{development}}{\text{levelopment}} Total \\ \frac{\text{development}}{\text{Countries}} Total \\ \frac{\text{Development}}{\text{Countries}} Total \\ \frac{1}{16} \frac{3}{40} \\ \frac{1}{16} \frac{1}{16} \\ $
 | $\frac{\text{development}}{\text{levelopment}} Total \\ \frac{\text{development}}{\text{Countries}} Total \\ \frac{\text{Development}}{\text{Countries}} Total \\ \frac{1}{16} \frac{3}{40} \\ \frac{1}{16} \frac{3}{40} \\ \frac{1}{16} \frac{3}{40} \\ \frac{1}{16} \frac{3}{40} \\ \frac{1}{16} \frac{1}{16} \\ \frac{1}{16} \\ \frac{1}{16} \frac{1}{16} \\ $
 | $\frac{\text{treelopment}}{\text{treelopment}} Total$ $\frac{\text{treelopment}}{\text{Counties}} Total$ $\frac{\text{Development}}{\text{Counties}} Total$ $\frac{1}{10} \frac{3}{10} \frac{3}{10}$ $\frac{1}{10} \frac{3}{10} \frac{3}{10}$ $\frac{1}{10} \frac{3}{10} \frac{3}{10}$ $\frac{1}{10} \frac{3}{10} \frac{3}{10}$ $\frac{1}{10} \frac{2}{10} \frac{2}{10}$ $\frac{1}{10} \frac{2}{10} \frac{2}{10} \frac{2}{10}$ $\frac{1}{10} \frac{2}{10} \frac{2}$
 | $\frac{\text{treelopment}}{\text{treelopment}} Total \\ \frac{\text{treelopment}}{100000000000000000000000000000000000$ | of less | of less | of less
 | any low curry Degree of development any uncomprehent of the standard and the uncomplete of development of the standard development Total Degree of development Total Developed Development Total Developed Countries 36 eveloped 21 15 36 eveloped 21 1 3 Total 24 16 40 | adjusted. Support the standard and the degree of development of the found of the following Total Developed Developing Total Developing Total Commiss 36 estimate processing 21 15 36 estimate rocessing 2 2 1 0 1 Total 24 16 40
 | acquesce. Scripe of the standard and the degree of development of the fourth of the standard and the verticities and the verticitities and the verticities and the ver | adjusted. Support the standard and the degree of development of the found of the foresting 21 15 36 for the foresting 2 2 1 1 3 for the foresting 2 2 1 0 1 1 1 1 1 1 1 1 1 1 1 1 1 1 1 1 | n in contrat u and the uegree of development
Developed Developing Total
Countries Countries 36
ng 21 15 36
 | Degree of development
Degree of development
Developed Development
Commiss Total
af 21 15 36 | Degree of development
Developed Development
Countries Countries | Degree of development
Developed Development
Countries Countries | Degree of development
Developed Development
Developed Developming Total

 | |
 | | | |
 | | |
 | |
 | | | |
 | | |
 | | |
 | | |
 | | |
 | | |
 | | |
 | |
 | |
| the degree of development of the
$\frac{\text{tereforment}}{\text{Levelopment}}$ Total
$\frac{\text{Levelopment}}{\text{Countries}}$ Total
$\frac{15 36}{10}$ $\frac{3}{36}$
$15 36$ $\frac{1}{3}$ $\frac{3}{36}$
$16 \frac{1}{3}$ $\frac{3}{36}$
$16 \frac{1}{3}$ $\frac{3}{36}$
have an expected frequency of less
uency less than one so χ^2 is not
have an expected frequency of less
$\frac{1}{16}$ $\frac{3}{40}$ $\frac{1}{23}$ $\frac{1}{23}$ $\frac{2}{23}$ $\frac{1}{23}$ $\frac{1}{23}$ $\frac{2}{23}$ $\frac{1}{23}$ $\frac{1}{2}$ $\frac{2}{23}$ $\frac{1}{2}$ $\frac{1}{2}$ $\frac{1}{2}$ $\frac{2}{23}$ $\frac{1}{2}$ $\frac{1}{$
 | the degree of development of the
<u>tereforment</u> Total
<u>Countries</u> 36
<u>Countries</u> 36
<u>1 5 36</u>
<u>1 5 36</u>
have an expected frequency of less
uency less than one so χ^2 is not
there are expected frequency of less
uency less than one so χ^2 is not
there are expected frequency of less
uency less than one so χ^2 is not
there are expected frequency of less
uency less than one so χ^2 is not
<u>1 9 36</u>
<u>1 1 336</u>
<u>1 1 136</u>
<u>1 1 1 136</u>
<u>1 1 136</u>
<u>1 1 1 136</u>
<u>1 1 1 136</u>
<u>1 1 1 136</u>
<u>1 1 1 116</u>
<u>1 1 1 1 116
<u>1 1 1 1 116
<u>1 1 1 1 1 116</u></u></u> | the degree of development of the
$\frac{\text{tereforment}}{\text{Levelopment}}$ Total
$\frac{\text{Levelopment}}{\text{Levelopment}}$ Total
$\frac{15 36}{15 36}$
16 40
have an expected frequency of less
uency less than one so χ^2 is not
have an expected frequency of less
uency less than one so χ^2 is not
$\frac{1}{16} \frac{3}{10}$
$\frac{1}{23} \frac{23}{23}$
$\frac{1}{14} \frac{23}{23}$
rouped as 'other views'.
0.05
asurement and the degree of
$\frac{1}{14} \frac{1}{44}$
$\frac{5}{11} \frac{1}{10}$
$\frac{1}{14} \frac{1}{44}$
$\frac{1}{14} \frac{1}{10}$
$\frac{1}{14} \frac{1}{10}$
$\frac{1}{14} \frac{1}{10}$
$\frac{1}{14} \frac{1}{10}$
$\frac{1}{14} \frac{1}{10}$
$\frac{1}{14} \frac{1}{10}$
$\frac{1}{10}$
$\frac{1}{10}$
$\frac{1}{10}$
$\frac{1}{10}$
$\frac{1}{10}$
$\frac{1}{10}$
$\frac{1}{10}$
$\frac{1}{10}$
$\frac{1}{10}$
$\frac{1}{10}$
$\frac{1}{10}$
$\frac{1}{10}$
$\frac{1}{10}$
$\frac{1}{10}$
$\frac{1}{10}$
$\frac{1}{10}$
$\frac{1}{10}$
$\frac{1}{10}$
$\frac{1}{10}$
$\frac{1}{10}$
$\frac{1}{10}$
$\frac{1}{10}$
$\frac{1}{10}$
$\frac{1}{10}$
$\frac{1}{10}$
$\frac{1}{10}$
$\frac{1}{10}$
$\frac{1}{10}$
$\frac{1}{10}$
$\frac{1}{10}$
$\frac{1}{10}$
$\frac{1}{10}$
$\frac{1}{10}$
$\frac{1}{10}$
$\frac{1}{10}$
$\frac{1}{10}$
$\frac{1}{10}$
$\frac{1}{10}$
$\frac{1}{10}$
$\frac{1}{10}$
$\frac{1}{10}$
$\frac{1}{10}$
$\frac{1}{10}$
$\frac{1}{10}$
$\frac{1}{10}$
$\frac{1}{10}$
$\frac{1}{10}$
$\frac{1}{10}$
$\frac{1}{10}$
$\frac{1}{10}$
$\frac{1}{10}$
$\frac{1}{10}$
$\frac{1}{10}$
$\frac{1}{10}$
$\frac{1}{10}$
$\frac{1}{10}$
$\frac{1}{10}$
$\frac{1}{10}$
$\frac{1}{10}$
$\frac{1}{10}$
$\frac{1}{10}$
$\frac{1}{10}$
$\frac{1}{10}$
$\frac{1}{10}$
$\frac{1}{10}$
$\frac{1}{10}$
$\frac{1}{10}$
$\frac{1}{10}$
$\frac{1}{10}$
$\frac{1}{10}$
$\frac{1}{10}$
$\frac{1}{10}$
$\frac{1}{10}$
$\frac{1}{10}$
$\frac{1}{10}$
$\frac{1}{10}$
$\frac{1}{10}$
$\frac{1}{10}$
$\frac{1}{10}$
$\frac{1}{10}$
$\frac{1}{10}$
$\frac{1}{10}$
$\frac{1}{10}$
$\frac{1}{10}$
$\frac{1}{10}$
$\frac{1}{10}$
$\frac{1}{10}$
$\frac{1}{10}$
$\frac{1}{10}$
$\frac{1}{10}$
$\frac{1}{10}$
$\frac{1}{10}$
$\frac{1}{10}$
$\frac{1}{10}$
$\frac{1}{10}$
$\frac{1}{10}$
$\frac{1}{10}$
$\frac{1}{10}$
$\frac{1}{10}$
$\frac{1}{10}$
$\frac{1}{10}$
$\frac{1}{10}$
$\frac{1}{10}$
$\frac{1}{10}$
$\frac{1}{10}$
$\frac{1}{10}$
1

 | the degree of development of the
$\frac{\text{tereforment}}{\text{Lowners}}$ Total
$\frac{\text{Lowners}}{\text{Countres}}$ Total
$\frac{15}{36}$ $\frac{36}{40}$
have an expected frequency of less
uency less than one so χ^2 is not
have an expected frequency of less
uency less than one so χ^2 is not
$\frac{1}{16}$ $\frac{3}{40}$
$\frac{1}{23}$ $\frac{7}{23}$ $\frac{2}{3}$ $\frac{1}{3}$ (countres)
$\frac{1}{2}$ $\frac{1}{2}$ $\frac{2}{3}$ $\frac{1}{3}$ $\frac{1}{2}$ $\frac{2}{3}$ (countres)
$\frac{1}{2}$ $\frac{1}{2}$ $\frac{2}{3}$ $\frac{1}{3}$ $\frac{1}{2}$ $\frac{2}{3}$ $\frac{1}{3}$ $\frac{1}{3}$ $\frac{2}{3}$ $\frac{1}{3}$ $\frac{1}{3}$ $\frac{2}{3}$ $\frac{1}{3}$ $\frac{1}{3}$ $\frac{1}{3}$ $\frac{2}{3}$ $\frac{1}{3}$ $\frac{1}{3}$ $\frac{2}{3}$ $\frac{1}{3}$ $\frac{1}$
 | the degree of development of the
$\frac{\text{teretorpment}}{\text{Levelopment}}$ Total
$\frac{\text{Levelopment}}{\text{Countries}}$ Total
$\frac{1,5}{3,6}$ $\frac{3}{36}$
$\frac{1,5}{1,5}$ $\frac{3}{3,6}$
$\frac{1,5}{1,5}$ $\frac{3}{3,6}$
$\frac{1,6}{1,6}$ $\frac{1}{40}$
have an expected frequency of less
uency less than one so χ^2 is not
$\frac{1,6}{1,6}$ $\frac{1}{40}$ $\frac{1}{40}$
$\frac{1,4}{2,3}$ $\frac{2,3}{1,7}$ $\frac{1}{2,3}$ $\frac{2,3}{2,3}$
$\frac{1,4}{1,4}$ $\frac{4,5}{4,5}$
founded as 'other views'.
$\frac{1,4}{2,3}$ $\frac{2,3}{1,7}$ $\frac{1}{2,3}$ $\frac{2,3}{2,3}$ $\frac{1}{2,4}$ $\frac{2,3}{2,3}$ $\frac{1}{2,4}$ $\frac{2,3}{2,3}$ $\frac{1}{2,4}$ $\frac{1}{2,4}$ $\frac{1}{4,5}$ $\frac{1}{2,4}$ $\frac{1}{2,4}$ $\frac{1}{4,5}$ $\frac{1}{2,4}$ $\frac{1}{2,4}$ $\frac{1}{4,5}$ $\frac{1}{2,4}$ 1
 | the degree of development of the the degree of development of the the degree of development of the the development $Total$ $Total Development Total Total Countries 36 15 36 16 40 15 36 16 40 15 36 16 40 15 36 16 40 15 36 16 40 15 36 16 40 15 36 16 40 15 36 16 40 15 36 16 40 15 36 16 40 16 16 40 16 16 40 16 16 40 16 16 16 16 16 16 16 16 16 16 16 16 16 $
 | the degree of development of the
$\frac{\text{development}}{\text{development}}$ Total
$\frac{\text{development}}{\text{Countries}}$ Total
$\frac{1}{2}$ $\frac{3}{36}$ $\frac{1}{3}$ $\frac{3}{36}$ $\frac{1}{10}$ $\frac{3}{10}$ $\frac{1}{10}$ $\frac{2}{10}$ $\frac{1}{10}$ $\frac{2}{10}$ $\frac{2}{10}$ $\frac{1}{10}$ $\frac{2}{10}$ $\frac{1}{10}$ $\frac{2}{10}$ $\frac{1}{10}$ $\frac{2}{10}$ $\frac{1}{10}$ $\frac{2}{10}$ $\frac{1}{10}$
 | the degree of development of the terevolopment $Total$ $Total \\ Countries 36 15 36 15 36 15 Countries 15 36 15 0 15 0 15 0 16 40 have an expected frequency of less have an expected frequency of less uncervelopment 16 40 16 40 16 16 40 16 16 16 16 16 16 16 16$ | of the | of the
 | of less | adjusted: Scope of the standard and the degree of development of the nt's home country Degree of development Total Developed Developing Total Countries Countries 36 eveloped 1 3 ddress further processing 21 15 36 Total 24 16 40 | adjusted: Scope of the standard and the degree of development of the nt's home country Degree of development Total Developed Development Commines Commines Commines Commines address further processing 2 1 3 eveloped 2 1 3 1 3 1 1 1 1 1 1 1 1
 | adjusted: Scope of the standard and the degree of development of the nt's home country <u>Degree of development</u> Total <u>Development</u> Total <u>Commises</u> Total commises 21 15 36 est further processing 21 15 0 1 15 3 15 15 15 15 15 15 15 15 15 15 15 15 15 | adjusted: Scope of the standard and the degree of development of the nt's home country <u>Degree of development</u> Total <u>Developed Developing</u> Total <u>Countries</u> <u>Countries</u> <u>36</u> ddress further processing <u>2</u> 1 1 3 est further processing <u>2</u> 1 0 1
 | of the standard and the degree of development of the
<u>Degree of development</u>
<u>Developed</u>
<u>Countries</u>
ng 21 15 36
ng 21 15 36 | of the standard and the degree of development of the
Degree of development
Developed Developing Total
Countries Countries 36
ng 21 15 36 | of the standard and the degree of development of the
<u>Degree of development</u>
<u>Developed</u>
<u>Countries</u>
<u>Countries</u>
<u>Countries</u>
 | of the standard and the degree of development of the
Degree of development
Developed Developing Total
Countries Countries | of the standard and the degree of development of the
Degree of development
Developed Developming Total

 |
 | | |
 | | | |
 | |
 | | | |
 | | | |
 | | |
 | | |
 | | |
 | | |
 | | |
 | |
 | of the standard and the degree of development of the | |
| the degree of development of the
$\frac{\frac{1}{evelopment}}{\frac{1}{Countries}}$ $\frac{1}{2otal}$ $\frac{1}{2otal}$ $\frac{1}{2}$ $\frac{1}{3}$ $$
 | the degree of development of the
$\frac{feretopment}{Evelopment}$ Total
$\frac{feretopment}{Countres}$ Total
$\frac{15}{Countres}$ 36
15 36
15 36
15 36
15 36
16 $40have an expected frequency of lesspuency less than one so \chi^2 is nothave an expected frequency of lesspuency less than one so \chi^2 is notthere are spondent's home country\frac{10}{14} \frac{1}{45} \frac{1}{23} \frac$ | the degree of development of the
$\frac{\text{tereforment}}{\text{Levelopment}}$ $Total \frac{\text{Levelopment}}{\text{Countries}} Total \frac{1}{\text{Countries}} \frac{3}{36} \frac{1}{16} \frac{3}{40} have an expected frequency of lesshave an expected frequency of lessuency less than one so \chi^2 is notthere are supportent's home country\frac{\text{tereforment}}{\text{Countries}} Total \frac{1}{2} \frac{2}{23} \frac{1}{2} \frac{2}{23} \frac{1}{2} \frac{2}{23} \frac{1}{2} \frac{2}{23} \frac{1}{2} \frac{1}{2} \frac{2}{23} \frac{1}{2} \frac{1}{2} \frac{2}{2} \frac{1}{2} \frac{1}{2} \frac{1}{2} \frac{2}{2} \frac{1}{2} $

 | the degree of development of the
$\frac{\text{tereforment}}{\text{Levelopment}}$ $Total \frac{\text{Levelopment}}{\text{Countries}} Total \frac{1}{\text{Countries}} \frac{3}{36} \frac{1}{10} \frac{3}{10} \frac{1}{16} \frac{3}{40} \frac{1}{16} \frac{1}{3} \frac{3}{3} \frac{1}{16} \frac{1}{2} \frac{3}{2} \frac{1}{2} \frac{1}{2} \frac{1}{2} \frac{2}{2} \frac{1}{2} \frac{1}{2} \frac{1}{2} \frac{2}{2} \frac{1}{2} \frac{1}{2} \frac{1}{2} \frac{2}{2} \frac{1}{2} 1$
 | the degree of development of the
$\frac{\frac{levelopment}{Countries}}{\frac{levelopment}{Countries}}$ $\frac{1}{36}$ $\frac{1}{3}$ $\frac{1}{36}$ $\frac{1}{10}$ $\frac{1}{$
 | the degree of development of the
<u>tereforment</u> Total
<u>Development</u> Total
<u>Development</u> Total
<u>Countres</u> 36
15 36
16 40
have an expected frequency of less
uency less than one so χ^2 is not
uency less than one so χ^2 is not
uency less than one so χ^2 is not
uency less than one so χ^2 is not
<u>uency less than one so χ^2 is not
<u>countres</u> <u>1 a 3 3 6 1 7 23 1 7 23 1 7 23 1 7 23 1 7 23 1 7 23 1 7 23 1 7 23 1 7 23 1 7 23 1 7 23 1 7 23 1 7 23 1 7 23 1 7 23 1 1 4 45 0.05
usurement and the degree of
<u>a 1 a 1 7 23 1 7 23 1 1 4 45 1 1 1 1 1 1 1 1 1 1 1 1 1 1 1 </u></u></u>
 | the degree of development of the
<u>tevelopment</u> Total
<u>Development</u> Total
<u>Development</u> Total
<u>Countries</u> 36
15 36
16 40
have an expected frequency of less
have an expected frequency of less
$\frac{1}{10}$ $\frac{1}{2}$ $\frac{2}{3}$ $\frac{1}{1}$ $\frac{2}{3}$
 | the degree of development of the
the degree of development of the
the development
the development
the degree of development of the
tereforment
the an expected frequency of less
the an one so χ^2 is not
the average and agricultural
the average average and agricultural
the average and agricultural
the average average and agricultural
the average average and agricultural
the average | of less | of less
is not | of tess
is not | adjusted: Scope of the standard and the degree of development of the tr's home country $Degree of development$ $Development$ $Development Development D$
 | adjusted: Scope of the standard and the degree of development of the $Degree of developmentDegree of developmentDefree of developmentDegree of developmentDefree of development$ | adjusted: Scope of the standard and the degree of development of the 1° 's home country $\frac{Degree of development}{Developed}$ $Total \frac{Development}{Countries} Total Total Countries 2^{\circ} 1^{\circ} 3^{\circ} ddress further processing 2^{\circ} 1^{\circ} 1^{\circ} 3^{\circ} 1^{\circ} 1$ | adjusted: Scope of the standard and the degree of development of the $nt's$ home country
Degree of development $Development$ $Development$ $Development$ $Downlines$ $Total$ $Downlines$ $Total$ $Downlines$ $Total$ $Downlines$ $Downlines Downlines Downlines Downlines Downlines Downlines Downlines Downlines Downlines
 Downlines Downline$ | of the standard and the degree of development of the
<u>Degree of development</u>
<u>Developed</u>
<u>Countries</u>
ng 21 15 36 | of the standard and the degree of development of the
Degree of development
Developed Developing Total
Commises Commises 36 | of the standard and the degree of development of the
Degree of development
Developed Developing Total
Countries Countries
 | of the standard and the degree of development of the
Degree of development
Developed Developing Total
Commited Developing | of the standard and the degree of development of the
Degree of development
Developed Developing Total

 |
 | | |
 | | | |
 | |
 | | | |
 | | | |
 | | |
 | | |
 | | |
 | | |
 | | |
 | |
 | of the standard and the degree of development of the | |
| the degree of development of the
$\frac{\text{tereforment}}{\text{tereform}}$ Total
$\frac{\text{tereform}}{\text{Lowatoping}}$ Total
$\frac{1}{16}$ $\frac{3}{36}$ $\frac{1}{16}$ $\frac{1}{3}$ $\frac{1}{36}$ $\frac{1}{16}$ $\frac{1}$
 | the degree of development of the
$\frac{\text{development}}{\text{development}}$ $Total \frac{\text{development}}{15} \frac{\text{development}}{36} \frac{\text{development}}{13} \frac{1}{3} \frac{3}{36} \frac{1}{1} \frac{1}{3} \frac$ | the degree of development of the
$\frac{\frac{development}{Povelopment}}{\frac{development}{Povelopment}}$ Total
$\frac{\frac{development}{Povelopment}}{\frac{15}{Povelopment}}$ Total
have an expected frequency of less
have an expected frequency of less
$\frac{1}{0}$ $\frac{1}{0}$ $\frac{2}{3}$ $\frac{2}{3}$ $\frac{1}{3}$ $\frac{2}{3}$ $\frac{2}{3}$ $\frac{1}{3}$ $\frac{2}{3}$ $\frac{2}{3}$ $\frac{1}{3}$ $\frac{2}{3}$ $\frac{2}{3}$ $\frac{1}{3}$ $\frac{1}{3}$ $\frac{2}{3}$ $\frac{1}{3}$

 | the degree of development of the
$\frac{\text{tereforment}}{\text{tereforment}}$ Total
$\frac{\text{tereforment}}{\text{torustres}}$ $\frac{\text{Total}}{36}$
$\frac{15}{16}$ $\frac{3}{40}$
have an expected frequency of less
$\frac{1}{16}$ $\frac{3}{40}$
$\frac{1}{16}$ $\frac{1}{40}$
$\frac{1}{22}$
$\frac{1}{22}$
$\frac{1}{22}$
$\frac{1}{22}$
$\frac{1}{22}$
$\frac{1}{22}$
$\frac{1}{22}$
$\frac{1}{22}$
$\frac{1}{22}$
$\frac{1}{22}$
$\frac{1}{22}$
$\frac{1}{22}$
$\frac{1}{22}$
$\frac{1}{22}$
$\frac{1}{22}$
$\frac{1}{22}$
$\frac{1}{22}$
$\frac{1}{22}$
$\frac{1}{22}$
$\frac{1}{22}$
$\frac{1}{22}$
$\frac{1}{22}$
$\frac{1}{22}$
$\frac{1}{22}$
$\frac{1}{22}$
$\frac{1}{22}$
$\frac{1}{22}$
$\frac{1}{22}$
$\frac{1}{22}$
$\frac{1}{22}$
$\frac{1}{22}$
$\frac{1}{22}$
$\frac{1}{2}$
$\frac{1}{2}$
$\frac{1}{2}$
$\frac{1}{2}$
$\frac{1}{2}$
$\frac{1}{2}$
$\frac{1}{2}$
$\frac{1}{2}$
$\frac{1}{2}$
$\frac{1}{2}$
$\frac{1}{2}$
$\frac{1}{2}$
$\frac{1}{2}$
$\frac{1}{2}$
$\frac{1}{2}$
$\frac{1}{2}$
$\frac{1}{2}$
$\frac{1}{2}$
$\frac{1}{2}$
$\frac{1}{2}$
$\frac{1}{2}$
$\frac{1}{2}$
$\frac{1}{2}$
$\frac{1}{2}$
$\frac{1}{2}$
$\frac{1}{2}$
$\frac{1}{2}$
$\frac{1}{2}$
$\frac{1}{2}$
$\frac{1}{2}$
$\frac{1}{2}$
$\frac{1}{2}$
$\frac{1}{2}$
$\frac{1}{2}$
$\frac{1}{2}$
$\frac{1}{2}$
$\frac{1}{2}$
$\frac{1}{2}$
$\frac{1}{2}$
$\frac{1}{2}$
$\frac{1}{2}$
$\frac{1}{2}$
$\frac{1}{2}$
$\frac{1}{2}$
$\frac{1}{2}$
$\frac{1}{2}$
$\frac{1}{2}$
$\frac{1}{2}$
$\frac{1}{2}$
$\frac{1}{2}$
$\frac{1}{2}$
$\frac{1}{2}$
$\frac{1}{2}$
$\frac{1}{2}$
$\frac{1}{2}$
$\frac{1}{2}$
$\frac{1}{2}$
$\frac{1}{2}$
$\frac{1}{2}$
$\frac{1}{2}$
$\frac{1}{2}$
$\frac{1}{2}$
$\frac{1}{2}$
$\frac{1}{2}$
$\frac{1}{2}$
$\frac{1}{2}$
$\frac{1}{2}$
$\frac{1}{2}$
$\frac{1}{2}$
$\frac{1}{2}$
$\frac{1}{2}$
$\frac{1}{2}$
$\frac{1}{2}$
$\frac{1}{2}$
$\frac{1}{2}$
$\frac{1}{2}$
$\frac{1}{2}$
$\frac{1}{2}$
$\frac{1}{2}$
$\frac{1}{2}$
$\frac{1}{2}$
$\frac{1}{2}$
$\frac{1}{2}$
$\frac{1}{2}$
$\frac{1}{2}$
$\frac{1}{2}$
$\frac{1}{2}$
$\frac{1}{2}$
$\frac{1}{2}$
$\frac{1}{2}$
$\frac{1}{2}$
$\frac{1}{2}$
$\frac{1}{2}$
$\frac{1}{2}$
$\frac{1}{2}$
$\frac{1}{2}$
$\frac{1}{2}$
$\frac{1}{2}$
$\frac{1}{2}$
$\frac{1}{2}$
$\frac{1}{2}$
$\frac{1}{2}$
$\frac{1}{2}$
$\frac{1}{2}$
$\frac{1}{2}$
$\frac{1}{2}$
$\frac{1}{2}$
$\frac{1}{2}$
$\frac{1}{2}$
$\frac{1}{2}$
$\frac{1}{2}$
$\frac{1}{2}$
$\frac{1}{2}$
$\frac{1}{2}$
$\frac{1}{2}$
$\frac{1}{2}$
$\frac{1}{2}$
$\frac{1}{2}$
$\frac{1}{2}$
$\frac{1}{2}$
$\frac{1}{2}$
$\frac{1}{2}$
$\frac{1}{2}$
$\frac{1}{2}$
$\frac{1}{2}$
$\frac{1}{2}$
$\frac{1}{2}$
$\frac{1}{2}$
$\frac{1}{2}$
1
 | the degree of development of the
tereforment Total
<u>tereforment</u> Total
<u>Development</u> Total
<u>Commers</u> 36
have an expected frequency of less
have an expected frequency of less
uency less than one so χ^2 is not
uency less than one so χ^2 is not
uency less than one so χ^2 is not
<u>commers</u> 10^3
<u>is a 10 bevelopment</u> 10^{ad}
<u>commers</u> 10^{ad}
<u>commers</u> 10^{ad}
0.05
usurement and the degree of
<u>is a 17 bevelopment</u> 10^{ad}
10^{ad}
10^{ad}
10^{ad}
10^{ad}
10^{ad}
10^{ad}
10^{ad}
10^{ad}
10^{ad}
10^{ad}
10^{ad}
10^{ad}
10^{ad}
10^{ad}
10^{ad}
10^{ad}
10^{ad}
10^{ad}
10^{ad}
10^{ad}
10^{ad}
10^{ad}
10^{ad}
10^{ad}
10^{ad}
10^{ad}
10^{ad}
10^{ad}
10^{ad}
10^{ad}
10^{ad}
10^{ad}
10^{ad}
10^{ad}
10^{ad}
10^{ad}
10^{ad}
10^{ad}
10^{ad}
10^{ad}
10^{ad}
10^{ad}
10^{ad}
10^{ad}
10^{ad}
10^{ad}
10^{ad}
10^{ad}
10^{ad}
10^{ad}
10^{ad}
10^{ad}
10^{ad}
10^{ad}
10^{ad}
10^{ad}
10^{ad}
10^{ad}
10^{ad}
10^{ad}
10^{ad}
10^{ad}
10^{ad}
10^{ad}
10^{ad}
10^{ad}
10^{ad}
10^{ad}
10^{ad}
10^{ad}
10^{ad}
10^{ad}
10^{ad}
10^{ad}
10^{ad}
10^{ad}
10^{ad}
10^{ad}
10^{ad}
10^{ad}
10^{ad}
10^{ad}
10^{ad}
10^{ad}
10^{ad}
10^{ad}
10^{ad}
10^{ad}
10^{ad}
10^{ad}
10^{ad}
10^{ad}
10^{ad}
10^{ad}
10^{ad}
10^{ad}
10^{ad}
10^{ad}
10^{ad}
10^{ad}
10^{ad}
10^{ad}
10^{ad}
10^{ad}
10^{ad}
10^{ad}
10^{ad}
10^{ad}
10^{ad}
10^{ad}
10^{ad}
10^{ad}
10^{ad}
10^{ad}
10^{ad}
10^{ad}
10^{ad}
10^{ad}
10^{ad}
10^{ad}
10^{ad}
10^{ad}
10^{ad}
10^{ad}
10^{ad}
10^{ad}
10^{ad}
10^{ad}
10^{ad}
10^{ad}
10^{ad}
 | the degree of development of the
<u>tereforment</u> Total
<u>Development</u> Total
<u>Counties</u> Total
<u>Development</u> Total
<u>I 3 36</u>
<u>I 4 40</u>
<u>I 3 36</u>
<u>I 1 4 45</u>
<u>I 1 7 12 12 12 12 12 12 12 12 12 12 12 12 12 </u>
 | the degree of development of the
<u>tevelopment</u> Total
<u>Development</u> Total
<u>Counties</u> Total
<u>I b 36</u>
<u>I b 1 b 36</u>
<u>I b 1 b 1 b 1 b 1 b 1 b 1 b 1 b 1 b 1 b </u>
 | the degree of development of the
<u>tevelopment</u> Total <u>Total Development</u> Total <u>Development</u> Total <u>Development</u> Total <u>15 36</u>
<u>15 36</u>
<u>15 36</u>
<u>15 36</u>
<u>16 40</u>
have an expected frequency of less uncertain the set than one so χ^2 is not there y less than one so χ^2 is not given assets and agricultural espondent's home country <u>tevelopment</u> <u>1 23</u>
<u>14 45</u>
<u>14 45</u>
<u>15 7 23</u>
<u>14 45</u>
<u>17 23</u>
<u>19 7 23</u>
<u>19 7 23</u>
<u>10 17 23</u>
<u>10 18</u>
<u>11 23</u>
<u>10 18</u>
<u>11 23</u>
<u>10 18</u>
<u>11 23</u>
<u>11 23</u>
<u>12 14 45</u>
<u>13 1000</u>
Burrement and the degree of <u>countries</u> <u>Countries</u> <u>Total</u>
<u>5 7 17</u>
 | of the is not | of the liss not | of the fiss not | adjusted: Scope of the standard and the degree of development of the
nt's home country Degree of development Total Degree of development Total Developed Development Developed Development Commiser Commises 21 15 36 eveloped 2 1 3 further processing 2 1 1 Total 24 16 40 | adjusted: Scope of the standard and the degree of development of the
nt's home country Degree of development Total Developed Development Developed
 Development Countries Countries Countries Countries Countries 1 eveloped 1 Countries 36 eveloped 1 Total 2 1 3 Countries 1 Countries 36 Countries 1 Countries 1 1 1 | adjusted: Scope of the standard and the degree of development of the nt's home country Degree of development Total Development Total Countries Countries 21 15 active processing 2 1 36 1 1 | adjusted: Scope of the standard and the degree of development of the
nt's home country Degree of
development Total Developed Development Total Developed Development Total Commises Commises 36 address further processing 2 1 3 | of the standard and the degree of development of the
<u>Degree of development</u>
<u>Developed</u>
<u>Countries</u>
ng 21 15 36 | of the standard and the degree of development of the
<u>Degree of development</u>
<u>Developed</u>
<u>Countries</u>
ng 21 15 36 | of the standard and the degree of development of the
<u>Degree of development</u>
<u>Developed</u>
<u>Commines</u>
<u>Commines</u>
 | of the standard and the degree of development of the
Degree of development
Developed Developing Total
Commities Commities | of the standard and the degree of development of the
<u>Degree of development</u>
<u>Developed</u>
<u>Developed</u>
<u>Developed</u>
<u>Developed</u>
<u>Developed</u>
<u>Developed</u>
<u>Developed</u>

 |
 | | | |
 | | |
 | | |
 | | |
 | | |
 | | |
 | | | |
 | | |
 | |
 | | |
 | | who agreed with c) had negative | who agreed with c) had negative
 | who agreed with c) had negative of development of the | |
| the degree of development of the
$\frac{\frac{\text{tereforment}}{\text{Development}}}{\frac{\text{Development}}{2}}$ Total
$\frac{\frac{\text{Development}}{2}}{\frac{1}{3}}$ Total
$\frac{1}{3}$ $\frac{3}{36}$ $\frac{1}{3}$ $\frac{3}{36}$ $\frac{1}{3}$ $\frac{1}{3}$ $\frac{3}{2}$ $\frac{1}{3}$ $\frac{1}{3}$ $\frac{3}{2}$ $\frac{1}{3}$ $\frac{1}{3}$ $\frac{1}{3}$ $\frac{3}{2}$ $\frac{1}{3}$ $\frac{1}{3}$ $\frac{1}{3}$ $\frac{2}{3}$ $\frac{1}{3}$ $\frac{1}{3}$ $\frac{1}{3}$ $\frac{2}{3}$ $\frac{1}{3}$ $\frac{1}{$
 | the degree of development of the
<u>feretonment</u> Total
<u>Development</u> Total
<u>Development</u> Total
<u>1 3 36</u>
<u>1 3 36</u>
<u>1 3 36</u>
<u>1 3 36</u>
have an expected frequency of less
uency less than one so χ^2 is not
puency less than one so χ^2 is not
there an expected frequency of less
uency less than one so χ^2 is not
<u>1 3 36</u>
<u>1 4 45</u>
<u>1 4 44</u> | the degree of development of the
<u>tereforment</u> Total
<u>Contries</u> 36
<u>Contries</u> 36
<u>15 36</u>
<u>16 40</u>
have an expected frequency of less
uency less than one so χ^2 is not
there are expected frequency of less
uency less than one so χ^2 is not
there are are expected frequency of less
uency less than one so χ^2 is not
<u>1 1 3 36</u>
<u>1 2 31</u>
<u>1 2 32</u>
<u>1 4 45</u>
0.05
surrent and the degree of
<u>2 0 development</u>
<u>1 0 05</u>
surrenter and the degree of
<u>1 0 05</u>
<u>1 0 05</u>
<u>1 0 05</u>
<u>1 0 05</u>
$\frac{1 0 05}{1 0}$

 | the degree of development of the
$\frac{\frac{levelopment}{Development}}{\frac{levelopment}{2}}$ Total
$\frac{\frac{levelopment}{2}}{\frac{1.5}{3.6}}$ Total
$\frac{1.5}{3.6}}{\frac{3.6}{1.5}}$ that a sected frequency of less
$\frac{1.5}{1.5}$ $\frac{3.6}{3.6}$ that a
sected frequency of less
$\frac{1.5}{2.5}$ $\frac{1.2}{3.5}$ $\frac{1.2}{3.5}$ the sected frequency
$\frac{1.5}{2.5}$ $\frac{1.2}{3.5}$ $\frac{1.2}{3.5}$ the sected frequency
$\frac{1.5}{2.5}$ $\frac{1.7}{3.5}$ $\frac{2.3}{3.5}$ to the views'.
$\frac{0.05}{2.5}$ $\frac{1.7}{2.5}$ $\frac{1.7}{3.5}$ $\frac{1.7}{2.5}$ \frac | the degree of development of the
$\frac{\text{teretopment}}{\text{Levelopment}}$ Total
$\frac{\text{Lowings}}{\text{Countries}}$ Total
$\frac{1.5}{3.6}$ $\frac{3.6}{40}$
have an expected frequency of less
$\frac{1.5}{1.6}$ $\frac{3.6}{40}$
have an expected frequency of less
$\frac{1.5}{1.6}$ $\frac{3.6}{1.6}$
$\frac{1.5}{1.6}$ $\frac{3.6}{1.6}$
$\frac{1.5}{1.6}$ $\frac{3.6}{1.6}$
$\frac{1.5}{1.6}$ $\frac{3.6}{1.7}$
$\frac{1.5}{2.3}$ $\frac{1.2}{2.3}$
$\frac{1.5}{1.4}$ $\frac{3.5}{4.5}$
frouped as 'other views'.
0.05
$\frac{1.6 - 40}{1.6}$
$\frac{1.7}{2.3}$ $\frac{2.3}{1.7}$
$\frac{1.7}{2.3}$ $\frac{1.7}{2.7}$ $\frac{1.7}{2.7}$
$\frac{1.7}{2.3}$ $\frac{1.7}{2.7}$ 1.7
 | the degree of development of the
$\frac{\frac{1}{evelopment}}{\frac{1}{2}}$ $\frac{1}{2}$ $\frac{1}{3}$ $\frac{1}{3}$ $\frac{1}{5}$ $\frac{1}{36}$ $\frac{1}{5}$ $\frac{1}{36}$ $\frac{1}{5}$ $\frac{1}{36}$ $\frac{1}{16}$ $\frac{1}{40}$ $\frac{1}{16}$ $\frac{1}{16}$ $\frac{1}{40}$ $\frac{1}{16}$ $\frac{1}{23}$ $\frac{1}{12}$ $\frac{1}{23}$ $\frac{1}{12}$ $\frac{1}{23}$ $\frac{1}{14}$ $\frac{23}{45}$ $\frac{1}{14}$ $\frac{23}{45}$ $\frac{1}{14}$ $\frac{23}{45}$ $\frac{1}{16}$ \frac
 | the degree of development of the terelopment $Total$ $Levelopment \\ Countries Total Total \\ Countries Total \\ Countries \\ 15 & 36 \\ 16 & 40 \\ 10 & 1 \\ 1 & 3 \\ 10 & 1 \\ 1$
 | the degree of development of the
$\frac{\text{freetopment}}{\text{freetopment}}$ Total
$\frac{\text{freetopment}}{\text{Countries}}$ Total
$\frac{1}{3}$ $\frac{3}{36}$ $\frac{1}{3}$ $\frac{1}{3}$ $\frac{3}{36}$ $\frac{1}{16}$ $\frac{1}{3}$ $\frac{3}{3}$ $\frac{1}{3}$ $\frac{1}{3}$ $\frac{3}{3}$ $\frac{1}{3}$ $\frac{1}{3}$ $\frac{1}{3}$ $\frac{3}{3}$ $\frac{1}{3}$ $\frac{1}{3}$ $\frac{1}{3}$ $\frac{3}{3}$ $\frac{1}{3}$ $\frac{1}{3}$ $\frac{1}{3}$ $\frac{3}{3}$ $\frac{1}{3}$ | of the | of less
is not
 | of the liss in the list of the | adjusted: Scope of the standard and the degree of development of the nt's home country Degree of development Total Development Development Development Total Commines 1 Starter processing 21 1 0 Total 24 | adjusted: Scope of the standard and the degree of development of thent's home countryDegree of developmentDevelopmentCountries <t< td=""><td>adjusted: Scope of the standard and the degree of development of the $nt's$ home country
$\begin{array}{c c} nt's home country \\ \hline Development \\ \hline Development \\ \hline Development \\ \hline Countries \\ \hline Countries \\ \hline Countries \\ \hline 1 \\ 1$</td><td>adjusted: Scope of the standard and the degree of development of the
nt's home country Degree of development Total Developed Development Developed Development Countries Total ddress further processing 21 15 36 est further processing 2 1 3</td><td>of the standard and the degree of development of the
Developed development
Countries Countries Total
a 21 15 36</td><td>of the standard and the degree of development of the
<u>Degree of development</u>
<u>Development</u>
<u>Countries</u>
and
and
and
and
and
and
and
and</td><td>of the standard and the degree of development of the
Degree of development
Developed Development
Countries Countries</td><td>of the standard and the degree of development of the
Degree of development
Developed
Commines Commines</td><td>of the standard and the degree of development of the
Degree of development
Developed Developming Total</td><td></td><td></td><td></td><td></td><td></td><td></td><td></td><td></td><td></td><td></td><td></td><td></td><td></td><td></td><td></td><td></td><td></td><td></td><td></td><td></td><td></td><td></td><td></td><td></td><td></td><td></td><td></td><td></td><td></td><td></td><td></td><td></td><td>who agreed with c) had negative</td><td>who agreed with c) had negative</td><td>of the standard and the degree of development of the</td></t<> | adjusted: Scope of the standard and the degree of development of the $nt's$ home country
$\begin{array}{c c} nt's home country \\ \hline Development \\ \hline Development \\ \hline Development \\ \hline Countries \\ \hline Countries \\ \hline Countries \\ \hline 1 \\ 1$ | adjusted: Scope of the standard and the degree of development of the
nt's home country Degree of development Total Developed Development Developed Development Countries Total ddress further processing 21 15 36 est further processing 2 1 3
 | of the standard and the degree of development of the
Developed development
Countries Countries Total
a 21 15 36 | of the standard and the degree of development of the
<u>Degree of development</u>
<u>Development</u>
<u>Countries</u>
and
and
and
and
and
and
and
and | of the standard and the degree of development of the
Degree of development
Developed Development
Countries Countries
 | of the standard and the degree of development of the
Degree of development
Developed
Commines Commines | of the standard and the degree of development of the
Degree of development
Developed Developming Total

 |
 | | |
 | | | |
 | |
 | | | |
 | | | |
 | | |
 | | |
 | | |
 | | |
 | | |
 | who agreed with c) had negative | who agreed with c) had negative
 | of the standard and the degree of development of the | |
| the degree of development of the
tretelopment $Total$ $Total Countries Total \\ Countries \\ Countries \\ 1 \\ 3 \\ 1 \\ 1 \\ 1 \\ 1 \\ 2 \\ 1 \\ 1 \\ 1 \\ 1 \\ 1$
 | the degree of development of the degree of development of the degree of development of the
 | the degree of development of the degree of development of the

 | the degree of development of the
$\frac{\text{tereforment}}{\frac{\text{Levelopment}}{2}}$ $\frac{\text{Total}}{2}$ $\frac{\text{Levelopment}}{2}$ $\frac{1}{2}$ $\frac{3}{36}$ $\frac{1}{16}$ $\frac{3}{40}$ $\frac{1}{16}$ $\frac{3}{40}$ $\frac{1}{16}$ $\frac{1}{16}$ $\frac{3}{40}$ $\frac{1}{16}$ $\frac{1}{16}$ $\frac{1}{2}$ | the degree of development of the
<u>tevelopment</u> Total
<u>tevelopment</u> Total
<u>Development</u> Total
<u>Development</u> Total
<u>Commiss</u> 36
15 36
have an expected frequency of less
have an expected frequency of less
have an expected
frequency of less
have an expected frequency of less
there is a set and agricultural
espondent's home country
<u>evelopment</u> Total
<u>Contress</u> 3
14 45
12 23 7 23
14 45
10 05
asurement and the degree of
<u>other views'</u> .
0.05
asurement and the degree of
<u>contress</u> 3 17
0.05
asurement and the degree of
<u>total Contress</u> 3 17
0.05
0.05
0.05
0.05
0.05
0.05
0.05
0.05
0.05
0.05
0.05
0.05
0.05
0.05
0.05
0.05
0.05
0.05
0.05
0.05
0.05
0.05
0.05
0.05
0.05
0.05
0.05
0.05
0.05
0.05
0.05
0.05
0.05
0.05
0.05
0.05
0.05
0.05
0.05
0.05
0.05
0.05
0.05
0.05
0.05
0.05
0.05
0.05
0.05
0.05
0.05
0.05
0.05
0.05
0.05
0.05
0.05
0.05
0.05
0.05
0.05
0.05
0.05
0.05
0.05
0.05
0.05
0.05
0.05
0.05
0.05
0.05
0.05
0.05
0.05
0.05
0.05
0.05
0.05
0.05
0.05
0.05
0.05
0.05
0.05
0.05
0.05
0.05
0.05
0.05
0.05
0.05
0.05
0.05
0.05
0.05
0.05
0.05
0.05
0.05
0.05
0.05
0.05
0.05
0.05
0.05
0.05
0.05
0.05
0.05
0.05
0.05
0.05
0.05
0.05
0.05
0.05
0.05
0.05
0.05
0.05
0.05
0.05
0.05
0.05
0.05
0.05
0.05
0.05
0.05
0.05
0.05
0.05
0.05
0.05
0.05
0.05
0.05
0.05
0.05
0.05
0.05
0.05
0.05
0.05
0.05
0.05
0.05
0.05
0.05
0.05
0.05
0.05
0.05
0.05
0.05
0.05
0.05
0.05
0.05
0.05
0.05
 | the degree of development of the
$\frac{levelopment}{Levelopment}$ Total
$\frac{levelopment}{Countries}$ Total
$\frac{levelopment}{Countries}$ Total
have an expected frequency of less
have an expected frequency of less
have an expected frequency of less
have an expected frequency of less
$\frac{1}{16}$ $\frac{3}{40}$
$\frac{1}{16}$ $\frac{1}{30}$ $\frac{3}{23}$
$\frac{1}{23}$ $\frac{1}{23}$ $\frac{2}{23}$ $\frac{1}{23}$ $\frac{1}{23}$ $\frac{1}{23}$ $\frac{1}{23}$ $\frac{1}{2}$ $\frac{2}{23}$ $\frac{1}{2}$ | the degree of development of the
$\frac{\frac{levelopment}{Development}}{\frac{levelopment}{D}}$ Total
$\frac{\frac{levelopment}{D}}{\frac{Development}{D}}$ Total
$\frac{15}{15}$ $\frac{36}{36}$ $\frac{1}{10}$ $\frac{3}{10}$ $\frac{1}{10}$ $\frac{3}{10}$ $\frac{1}{10}$ $\frac{3}{10}$ $\frac{1}{10}$ $\frac{3}{10}$ $\frac{1}{10}$ $\frac{1}{10}$ $\frac{3}{10}$ $\frac{1}{10}$ $\frac{1}{10}$ $\frac{2}{10}$ $\frac{1}{10}$ $\frac{2}{10}$ $\frac{1}{10}$ $\frac{2}{10}$
$\frac{1}{10}$ $\frac{2}{10}$ $\frac{1}{10}$ $\frac{2}{10}$ $\frac{1}{10}$ $\frac{1}{10}$ $\frac{2}{10}$ $\frac{1}{10}$ $\frac{2}{10}$ $\frac{1}{10}$ $\frac{1}{10}$ $\frac{2}{10}$ $\frac{1}{10}$ $\frac{1}{$ | the degree of development of the
$\frac{terelopment}{Development}$ Total $\frac{terelopment}{Development}$ Total $\frac{Development}{15}$ $\frac{36}{36}$ $\frac{1}{15}$ $\frac{3}{36}$ $\frac{1}{15}$ $\frac{1}{3}$ $\frac{3}{2}$ $\frac{1}{12}$ $\frac{1}{2}$ $\frac{3}{2}$ $\frac{1}{2}$ $\frac{1}{2}$ $\frac{1}{2}$ $\frac{2}{2}$ $\frac{1}{2}$ $\frac{1}{2}$ $\frac{1}{2}$ $\frac{2}{2}$ $\frac{1}{2}$ | if the
 | of less
is not | of less
is not | adjusted: Scope of the standard and the degree of development of the
nt's home country
<u>Degree of development</u>
<u>Developed</u>
<u>Countries</u>
address further processing 21 15 36
evaluation 21 15 36
evaluation 24 16 40 | adjusted: Scope of the standard and the degree of development of the nt's home country Degree of development Total Degree of development Total Degree of development Total Developed Development Commiss Total Statistic 21 1 1 21 1 21 1 21 1 21 1 1 3 1 1 1 1 1 1
 | adjusted: Scope of the standard and the degree of development of the $nt's$ home country
Degree of development
Developed
Developed
Developed
Developing
Developing
Developing
Developing
Developed
Developing
Developing
Developed
Developing
Developed
Developing
Developing
Developed
Developing
Developing
Developing
Developing
Developing
Developing
Developing
Developing
Developing
Developing
Developing
Developing
Developing
Developing
Developing
Developing
Developing
Developing
Developing
Developing
Developing
Developing
Developing
Developing
Developing
Developing
Developing
Developing
Developing
Developing
Developing
Developing
Developing
Developing
Developing
Developing
Developing
Developing
Developing
Developing
Developing
Developing
Developing
Developing
Developing
Developing
Developing
Developing
Developing
Developing
Developing
Developing
Developing
Developing
Developing
Developing
Developing
Developing
Developing
Developing
Developing
Developing
Developing
Developing
Developing
Developing
Developing
Developing
Developing
Developing
Developing
Developing
Developing
Developing
Developing
Developing
Developing
Developing
Developing
Developing
Developing
Developing
Developing
Developing
Developing
Developing
Developing
Developing
Developing
Developing
Developing
Developing
Developing
Developing
Developing
Developing
Developing
Developing
Developing
Developing
Developing
Developing
Developing
Developing
Developing
Developing
Developing
Developing
Developing
Developing
Developing
Developing
Developing
Developing
Developing
Developing
Developing
Developing
Developing
Developing
Developing
Developing
Deve | adjusted: Scope of the standard and the degree of development of the
nt's home country
<u>Degree of development</u>
<u>Developed</u>
Commiss
Commiss
activitier processing 21 15 36
es further processing 2 1 1 3
est further processing 2 1 0 1
 | of the standard and the degree of development of the Degree of development Total Developed Development Countries Countries ng 21 15 | of the standard and the degree of development of the
<u>Degree of development</u>
<u>Developed</u>
<u>Commies</u>
ng 21
2000
21
2000
21
2000
2000
2000
2000
2000
2000
2000
2000
2000
2000
2000
2000
2000
2000
2000
2000
2000
2000
2000
2000
2000
2000
2000
2000
2000
2000
2000
2000
2000
2000
2000
2000
2000
2000
2000
2000
2000
2000
2000
2000
2000
2000
2000
2000
2000
2000
2000
2000
2000
2000
2000
2000
2000
2000
2000
2000
2000
2000
2000
2000
2000
2000
2000
2000
2000
2000
2000
2000
2000
2000
2000
2000
2000
2000
2000
2000
2000
2000
2000
2000
2000
2000
2000
2000
2000
2000
2000
2000
2000
2000
2000
2000
2000
2000
2000
2000
2000
2000
2000
2000
2000
2000
2000
2000
2000
2000
2000
2000
2000
2000
2000
2000
2000
2000
2000
2000
2000
2000
2000
2000
2000
2000
2000
2000
2000
2000
2000
2000
2000
2000
2000
2000
2000
2000
2000
2000
2000
2000
2000
2000
2000
2000
2000
2000
2000
2000
2000
2000
2000
2000
2000
2000
2000
2000
2000
2000
2000
2000
2000
2000
2000
2000
2000
2000
2000
2000
2000
2000
2000
2000
2000
2000
2000
2000
2000
2000
2000
2000
2000
2000
2000
2000
2000
2000
2000
2000
2000
2000
2000
2000
2000
2000
2000
2000
2000
2000
2000
2000
2000
2000
2000
2000
2000
2000
2000
2000
2000
2000
2000
2000
2000
2000
2000
2000
2000
2000
2000
2000
2000
2000
2000
2000
2000
2000
2000
2000
2000
2000
2000
2000
2000
2000
2000
2000
2000
2000
2000
2000
2000
2000
2000
2000
2000
2000
2000
2000
2000
2000
2000
2000
2000
2000
2000
2000
2000
2000
2000
2000
2000
2000
2000
2000
2000
2000
2000
2000
2000
2000
2000
2000
2000
2000
2000
2000
2000
2000
2000
2000
2000
2000
2000
2000
2000
2000
2000
2000
2000
2000
2000
2000
2000
2000
2000
2000
2000
2000
2000
2000
2000
2000
2000
2000
2000
2000
2000
2000
2000
2000
2000
2000
2000
2000
2000
2000
2000
2000
2000
2000
2000
20 | of the standard and the degree of development of the
Degree of development
Developed Developing Total
Countries Countries
 | of the standard and the degree of development of the
Degree of development
Developed Developing Total
Commines Commises | of the standard and the degree of development of the
Degree of development
Developed Developming Total

 |
 | | | |
 | | |
 | | |
 | | |
 | | |
 | | | |
 | | |
 | | |
 | |
 | | |
 | | who agreed with c) had negative | who agreed with c) had negative
 | of the standard and the degree of development of the | |
| the degree of development of the
$\frac{\frac{\frac{1}{\frac{1}{\frac{1}{\frac{1}{\frac{1}{\frac{1}{\frac{1}{$
 | the degree of development of the
$\frac{\frac{feretynment}{Peretyment}}{\frac{feretynment}{Commits}}$ Total
$\frac{\frac{feretynment}{Commits}}{\frac{1}{6}}$ $\frac{3}{40}$ $\frac{3}{6}$ $\frac{1}{3}$ $\frac{3}{36}$ $\frac{1}{3}$ $\frac{3}{36}$ $\frac{1}{3}$ $\frac{3}{36}$ $\frac{1}{3}$ $\frac{3}{36}$ $\frac{1}{3}$ $\frac{3}{36}$ $\frac{1}{3}$ $\frac{1}{3}$ $\frac{3}{3}$ $\frac{1}{3}$ $\frac{1}{3}$ $\frac{3}{3}$ $\frac{1}{3}$ | the degree of development of the
$\frac{\frac{fereityment}{Development}}{\frac{fereityment}{Countries}}$ Total
$\frac{\frac{fereityment}{Countries}}{\frac{15}{36}}$ Total
$\frac{1}{6}$ $\frac{3}{40}$ (less than one so χ^2 is not
uency less than one so χ^2 is not
$\frac{1}{16}$ $\frac{1}{16}$ $\frac{3}{40}$ (less than one so χ^2 is not
$\frac{1}{12}$ $\frac{1}{23}$ $\frac{1}{24}$ $\frac{1}{45}$ $\frac{1}{23}$ $\frac{1}{23}$ $\frac{1}{24}$ $\frac{1}{45}$ $\frac{1}{24}$ $\frac{1}{44}$ $\frac{1}{44}$ $\frac{1}{44}$ $\frac{1}{44}$

 | the degree of development of the
$\frac{\frac{\frac{1}{\frac{1}{\frac{1}{\frac{1}{\frac{1}{\frac{1}{\frac{1}{$
 | the degree of development of the
$\frac{\frac{\frac{\frac{1}{\frac{1}{\frac{1}{\frac{1}{\frac{1}{\frac{1}{1$

 | the degree of development of the
$\frac{\frac{development}{Powenpring}}{\frac{development}{Powenpring}}$ Total
$\frac{\frac{development}{Powenpring}}{\frac{1}{2}}$ $\frac{1}{3}$ | the degree of development of the
terelopment
$\frac{terelopment}{Development}$ Total
$\frac{terelopment}{Development}$ Total
$\frac{1}{15}$ $\frac{3}{36}$ $\frac{1}{36}$ $\frac{1}{$
 | the degree of development of the
terelopment
$\frac{terelopment}{Developments}$ Total
$\frac{Development}{Development}$ Total
$\frac{15}{15}$ $\frac{36}{36}$ $\frac{1}{10}$ $\frac{1}{3}$ $\frac{1}{3}$ $\frac{1}{36}$ $\frac{1}{10}$ $\frac{1}$ | of less
of less | of the list of the | of less
of less
 | adjusted: Scope of the standard and the degree of development of the
nt's home country Degree of development Total Degree of development Total Developed Developming Total Developed Developming Total Commities Commities 36 eveloped 21 15 36 eveloped 2 1 3 Total 24 1 1 1 | adjusted: Scope of the standard and the degree of development of the
nt's home country Degree of development Total Developed Development Developed Development Countries Countries Countries Countries Countries 1 Countries 36 eveloped 1 Total 2 1 3 1 1 Total 24 1 1
 | adjusted: Scope of the standard and the degree of development of the from country <u>Degree of development</u> Total <u>Total</u> Commises 11 15 36 est further processing 21 15 36 est further processing 2 1 1 5 3 Total Total 1 2 1 15 3 1 10 1 10 10 10 10 10 10 10 10 10 10 10 | adjusted: Scope of the standard and the degree of development of the
nt's home country <u>Degree of development</u>
<u>Developed Development</u>
<u>Countries</u> <u>Countries</u>
address further processing 2 1 15 36
set turther processing 2 1 0 1 | of the standard and the degree of development of the
<u>Degree of development</u>
<u>Developed</u>
<u>Countries</u>
ng 21 15 36
 | of the standard and the degree of development of the
Degree of development
Developed Developing Total
Commites Commiss
ng 21 15 36 | of the standard and the degree of development of the
Degree of development
Developed Developmen
Commines Commises | of the standard and the degree of development of the
Degree of development
Developed Developing Total
Commitien Commitien
 | of the standard and the degree of development of the
Degree of development
Developed Development
Developed Developming Total

 | |
 | | | |
 | | |
 | | |
 | | |
 | | |
 | | |
 | | | |
 | | |
 | |
 | | |
 | | | of the standard and the degree of development of the
 | |
| the degree of development of the
<u>evelopment</u> Total
<u>Evelopment</u> Total
<u>Evelopment</u> Total
<u>Commers</u> 36
thave an expected frequency of less
uency less than one so χ^2 is not
uency less than one so χ^2 is not
uency less than one so χ^2 is not
uency less than one so χ^2 is not
<u>commers</u> 10
<u>commers</u> 10
<u>commers</u> 10
<u>commers</u> 10
<u>commers</u> 10
14 4512 2314 4512 2314 4512 2314 4512 2312 2314 4512 2312 2314 4512 2312 2314 4520 17 10 10 10 10 10 10 10 10
 | the degree of development of the
tertionment $\frac{tertionment}{1}$ $\frac{tertionment}{1}$ $\frac{tertionment}{1}$ $\frac{tertionment}{1}$ $\frac{tertionment}{1}$ $\frac{tertionment}{1}$ $\frac{1}{3}$ $\frac{3}{36}$ $\frac{1}{3}$ $\frac{1}{3$ | the degree of development of the
$\frac{\frac{evelopment}{Development}}{\frac{evelopment}{15}}$ $\frac{\frac{evelopment}{20000000}}{\frac{15}{15}}$ $\frac{1}{36}$ $\frac{1}{15}$ $\frac{1}{36}$ $\frac{1}{16}$ $\frac{1}{40}$ $\frac{1}{16}$ $\frac{1}{14}$ $\frac{1}{45}$ $\frac{1}{12}$ $\frac{1}{12}$ $\frac{1}{14}$ $\frac{1}{45}$ $\frac{1}{12}$ $\frac{1}{14}$

 | the degree of development of the
<u>tereforment</u> Total
<u>tereforment</u> Total
<u>tereforment</u> Total
<u>Commers</u> 36
15 36
16 40
have an expected frequency of less
have an expected frequency of less
have an expected frequency of less
uency less than one so χ^2 is not
trave an expected frequency of less
uency less than one so χ^2 is not
trave an expected frequency of less
uency less than one so χ^2 is not
trave an expected frequency of less
uency less than one so χ^2 is not
trave an expected frequency of less
uency less than one so χ^2 is not
<u>total 1 3 3 5 1 1 3 3 5 1 1 3 5 1 1 1 1 1 1 1</u>
 | the degree of development of the
<u>first forment</u> Total
<u>Countries</u> Total
<u>Countries</u> Total
<u>Countries</u> 15 36
15 36
1 3 36
1 4 3 36
1 3 45
1 3 45
 | the degree of development of the
<u>tereforment</u> Total
<u>Countries</u> Total
<u>Countries</u>
Total
<u>Countries</u> 36
have an expected frequency of less
uency less than one so χ^2 is not
have an expected frequency of less
uency less than one so χ^2 is not
the an expected frequency of less
uency less than one so χ^2 is not
$\frac{1}{16}$ $\frac{3}{10}$
$\frac{1}{23}$ $\frac{1}{23}$ $\frac{2}{23}$
trouped as 'other views'.
0.05
msurement and the degree of
$\frac{1}{10}$ $\frac{1}{10}$ $\frac{1}{10$ | the degree of development of the
$\frac{\text{teretorment}}{\text{Development}}$ Total
$\frac{\text{Development}}{\text{Countries}}$ Total
$\frac{1,5,3,36}{1,5,3,6}$ that one so χ^2 is not
thave an expected frequency of less
uency less than one so χ^2 is not
uency less than one so χ^2 is not
$\frac{1,5,3,36}{1,5,3,6}$ that one so χ^2 is not
$\frac{1,5,3,3,6}{1,5,3,6}$ that one so χ^2 is not
$\frac{1,5,3,3,6}{1,5,3,6}$ that one so χ^2 is not
$\frac{1,5,3,3,6}{1,5,3,6}$ that one so χ^2 is not
$\frac{1,5,3,3,6}{1,5,5,5,5}$ that one so χ^2 is not
$\frac{1,5,3,5,5}{1,5,5,5,5}$ that one so χ^2 is not
$\frac{1,5,5,5,5}{1,5,5,5,5}$ that one so χ^2 is not
$\frac{1,5,5,5,5}{1,5,5,5,5}$ that $\frac{1,5,5,5,5}{1,5,5,5}$ the second of the degree of
$\frac{1,5,5,5,5,5}{1,5,5,5,5}$ that $\frac{1,5,5,5,5}{1,5,5,5}$ the second of the degree of
$\frac{1,5,5,5,5}{1,5,5,5}$ the second of the degree of
$\frac{1,5,5,5,5,5}{1,5,5}$ the second of the degree of
$\frac{1,5,5,5,5,5}{1,5,5}$ the second of the degree of
$\frac{1,5,5,5,5,5,5}{1,5,5}$ the second of the degree of
1,5,5,5,5,5,5,5,5,5,5,5,5,5,5,5,5,5,5,5
 | the degree of development of the the degree of development of the the degree of development of the the degree of development $\frac{Evelopment}{Countries}$ $Total \\ \frac{1}{Countries}$ 36 $\frac{1}{3}$ $\frac{3}{36}$ have an expected frequency of less than one so χ^2 is not uncompletely less than one so χ^2 is not uncompletely less than one so χ^2 is not uncompleted frequency of less $\frac{1}{16}$ $\frac{1}{45}$ $\frac{2}{23}$ $\frac{1}{12}$ $\frac{2}{23}$ for the degree of asurement and the degree of $\frac{1}{16}$ $\frac{1}{6}$ $\frac{1}{6}$ $\frac{1}{45}$ $\frac{1}{12}$ $\frac{1}{23}$ $\frac{1}{12}$ $\frac{1}{12}$ $\frac{1}{23}$ $\frac{1}{12}$ 1 | of tess
is not | of less
is not
 | is not | χ Testadjusted: Scope of the standard and the degree of development of thent's home country $Degree of developmentDegree of developmentD$ | χ Test adjusted: Scope of the standard and the degree of development of thent's home country $Development$
 | χ Test adjusted: Scope of the standard and the degree of development of the from country $Degree of development Devevevelopment Devevev$ | χ Testadjusted: Scope of the standard and the degree of development of theit's home country $Degree of developmentDevelopment$
 | X Lest
of the standard and the degree of development of the
Developed Development
Countries Countries Total
a 21 15 36 | X. Lest A lest of the standard and the degree of development Degree of development Development Development Commines Commines 21 15 | X 1 ESU
If the standard and the degree of development of the
<u>Developed Development</u>
Countries Countries | X. LESU
If the standard and the degree of development of the
Degree of development
Developed Developing Total
Commites Commites
 | χ Lest
of the standard and the degree of development of the
$\frac{Degree of development}{Development}$ Total

 |
 | | | |
 | | |
 | |
 | | | |
 | | |
 | | |
 | | |
 | | |
 | | |
 | | |
 | |
 | χ . I est
of the standard and the degree of development of the | |
| the degree of development of the degree of development of the development $\frac{development}{Development}$ $\frac{development}{Development}$ $\frac{development}{Development}$ $\frac{development}{2}$ $\frac{15}{36}$ $\frac{36}{10}$ $\frac{1}{3}$ $\frac{36}{10}$ have an expected frequency of less under system one so χ^2 is not have an expected frequency of less than one so χ^2 is not $\frac{1}{2}$ $\frac{1}{2$
 | the degree of development of the degree of development of the
$\frac{ferelopment}{Development} Total \\ \frac{Development}{Development} Total \\ \frac{15 36}{1 5 36} \\ \frac{1}{5 5 5} \\ \frac{1}{5 5}$ | the degree of development of the degree of development of the degree of development of the $\frac{Development}{Development}$ $\frac{Development}{Development}$ $\frac{Development}{15}$ $\frac{36}{36}$ $\frac{1}{15}$ $\frac{36}{36}$ $\frac{1}{15}$ $\frac{36}{36}$ $\frac{1}{15}$ $\frac{1}{3}$ $\frac{3}{10}$ have an expected frequency of less under y less than one so χ^2 is not unercy less than one so χ^2 is not $\frac{1}{2}$ $$

 | the degree of development of the degree of development of the degree of development of the $\frac{Developing}{Developing}$ $Total \\ \frac{Developing}{Developing}$ $Total \\ \frac{15}{36}$ $\frac{36}{36}$ $\frac{1}{1}$ $\frac{3}{36}$ $\frac{1}{1}$ have an expected frequency of less uency less than one so χ^2 is not uency less than one so χ^2 is not χ^2 is not $\frac{1}{16}$ $\frac{1}{23}$ \frac
 | the degree of development of the degree of development of the
$\frac{feretormient}{Countres}$ $Total \frac{feretormient}{Countres} Total \frac{1}{Countres} \frac{3}{36} \frac{1}{40} have an expected frequency of lesshave an expected frequency of less\frac{1}{16} \frac{3}{40} \frac{1}{16} \frac{3}{40} \frac{1}{16} \frac{1}{16} \frac{3}{10} \frac{1}{12} \frac{3}{23} \frac{1}{12} \frac{1}{23} \frac{2}{23} \frac{1}{14} \frac{2}{45} \frac{1}{12} \frac{1}{23} \frac{2}{23} \frac{1}{14} \frac{2}{45} \frac{1}{12} \frac{1}{23} \frac{2}{14} \frac{1}{23} \frac{2}{23} \frac{1}{14} \frac{2}{45} \frac{1}{12} \frac{1}{23} \frac{1}{23} \frac{1}{23} \frac{1}{23} \frac{1}{2} $
 | the degree of development of the
<u>tretoryment</u> Total
<u>Development</u> Total
<u>Development</u> Total
<u>Development</u> Total
<u>Commers</u> 36
have an expected frequency of less
have an expected frequency of less
<u>total 1 3 3 40 - 10 - 10 - 10 - 10 - 10 - 10 - 10 -</u>
 | the degree of development of the
<u>tevelopment</u> Total
<u>Development</u> Total
<u>Development</u> Total
<u>Development</u> Total
<u>Development</u> Total
<u>terelopment</u>
<u>terelopment</u> Total
<u>terelopment</u> Total
<u>terelopment</u> Total
<u>terelopment</u> Total
<u>terelopment</u> Total
<u>terelopment</u> Total
<u>terelopment</u> Total
<u>terelopment</u> Total
<u>terelopment</u> Total
<u>Countres</u>
<u>a 17</u>
<u>a 17</u> | the degree of development of the
$\frac{\frac{\frac{1}{\frac{1}{\frac{1}{\frac{1}{\frac{1}{\frac{1}{\frac{1}{$
 | of less | of less
is not | of less
is not | χ^2 Test
adjusted: Scope of the standard and the degree of development of the
nt's home country
$\frac{Degree of development}{Countries}$ Total
$\frac{Developed}{Countries}$ Total
eventuer processing 2 1 15 36
eventue processing 2 1 0 1
Total 24 16 40
 | χ^2 Test
adjusted: Scope of the standard and the degree of development of the
nt's home country
$\frac{Degree of development}{Development}$ Total
$\frac{Developed}{Countries}$ Total
$\frac{Countries}{Countries}$ Total
est further processing 2 1 15 36
est further processing 2 1 1 3
Total 24 16 40
 | χ^2 Test
adjusted: Scope of the standard and the degree of development of the
nt's home country
T's home country Degree of development $Development Development Davelopment and Development and Development and the degree of development of the transformer and the standard development and the degree of development and the standard de$ | χ^2 Test
adjusted: Scope of the standard and the degree of development of the
nt's home country
$\frac{Degree of development}{Developming}$ Total
$\frac{Developed}{Countries}$ Total
ddress further processing 2 1 15 36
set turther processing 2 1 1 3
set turther processing 2 1 0 1 | χ^2 Test
of the standard and the degree of development of the
$\frac{Degree of development}{Development}$ Total
$\frac{Developted}{Countries}$ Total
m 21 15 36 | χ^{2} Test
of the standard and the degree of
development
Development
Development
Development
Development
Development
Development
Development
Development
Development
Development
Development
Development
Development
Development
Development
Development
Development
Development
Development
Development
Development
Development
Development
Development
Development
Development
Development
Development
Development
Development
Development
Development
Development
Development
Development
Development
Development
Development
Development
Development
Development
Development
Development
Development
Development
Development
Development
Development
Development
Development
Development
Development
Development
Development
Development
Development
Development
Development
Development
Development
Development
Development
Development
Development
Development
Development
Development
Development
Development
Development
Development
Development
Development
Development
Development
Development
Development
Development
Development
Development
Development
Development
Development
Development
Development
Development
Development
Development
Development
Development
Development
Development
Development
Development
Development
Development
Development
Development
Development
Development
Development
Development
Development
Development
Development
Development
Development
Development
Development
Development
Development
Development
Development
Development
Development
Development
Development
Development
Development
Development
Development
Development
Development
Development
Development
Development
Development
Development
Development
Development
Development
Development
Development
Development
Development
Development
Development
Development
Development
Development
Development
Development | χ^2 Test
of the standard and the degree of development of the
$\frac{Degree of development}{Development}$ Total
Comments Commiss | χ^{\star} Test
of the standard and the degree of development of the
<u>Degree of development</u>
<u>Developed</u>
<u>Comminer</u>
<u>Comminer</u> | χ^2 Test
of the standard and the degree of development of the
$\frac{Degree of development}{Developmen}$ Total

 | | |
 | | |
 | | |
 | | |
 | | |
 | | |
 | | |
 | | |
 | | |
 | | |
 | | |
 | | $\chi^2 { m Test}$ of the standard and the degree of development of the
 | |
| the degree of development of the degree of development of the degree of development of the
 | the degree of development of the the degree of development of the the degree of development of the the degree of development $\frac{peretropment}{Development}$ $Taal \frac{peretropment}{Development} Taal \frac{1}{5} \frac{3}{56} \frac{1}{6} \frac{1}{6} \frac{3}{6} \frac{1}{6} \frac{1}$ | the degree of development of the degree of development of the degree of development of the

 | the degree of development of the degree of development of the degree of development of the
 | the degree of development of the degree of development of the
$\frac{feretopment}{Countes} Total \\ \frac{feretopment}{Countes} Total \\ \frac{15}{36} 36 \\ \frac{15}{36} 36 \\ \frac{15}{36} \\ \frac{1}{3} \\ \frac{1}$
 | the degree of development of the degree of development of the
$\frac{feretopment}{Countes}$ Total $\frac{Development}{Countes}$ Total $\frac{15}{Countes}$ $\frac{36}{15}$ $\frac{1}{3}$ | the degree of development of the
$\frac{feretormient}{Countres}$ Total
$\frac{feretormient}{Countres}$ Total
$\frac{feretormient}{Countres}$ Total
$\frac{1}{10}$ $\frac{3}{10}$
have an expected frequency of less
$\frac{1}{10}$ $\frac{3}{10}$
$\frac{1}{10}$ $\frac{1}{10}$
$\frac{1}{10}$ $\frac{3}{10}$
$\frac{1}{10}$ $\frac{1}{10}$
$\frac{1}{10}$ $\frac{22}{10}$
$\frac{1}{10}$ $\frac{23}{10}$
$\frac{1}{10}$ $\frac{23}{10}$
$\frac{1}{10}$ $\frac{23}{10}$
$\frac{1}{10}$ $\frac{23}{10}$
Burenort and the degree of
$\frac{1}{10}$ $\frac{1}{10}$ $\frac{1}{10}$
$\frac{1}{10}$ $\frac{1}{10}$
$\frac{1}{10}$
$\frac{1}{10}$
$\frac{1}{10}$
$\frac{1}{10}$
$\frac{1}{10}$
$\frac{1}{10}$
$\frac{1}{10}$
$\frac{1}{10}$
$\frac{1}{10}$
$\frac{1}{10}$
$\frac{1}{10}$
$\frac{1}{10}$
$\frac{1}{10}$
$\frac{1}{10}$
$\frac{1}{10}$
$\frac{1}{10}$
$\frac{1}{10}$
$\frac{1}{10}$
$\frac{1}{10}$
$\frac{1}{10}$
$\frac{1}{10}$
$\frac{1}{10}$
$\frac{1}{10}$
$\frac{1}{10}$
$\frac{1}{10}$
$\frac{1}{10}$
$\frac{1}{10}$
$\frac{1}{10}$
$\frac{1}{10}$
$\frac{1}{10}$
$\frac{1}{10}$
$\frac{1}{10}$
$\frac{1}{10}$
$\frac{1}{10}$
$\frac{1}{10}$
$\frac{1}{10}$
$\frac{1}{10}$
$\frac{1}{10}$
$\frac{1}{10}$
$\frac{1}{10}$
$\frac{1}{10}$
$\frac{1}{10}$
$\frac{1}{10}$
$\frac{1}{10}$
$\frac{1}{10}$
$\frac{1}{10}$
$\frac{1}{10}$
$\frac{1}{10}$
$\frac{1}{10}$
$\frac{1}{10}$
$\frac{1}{10}$
$\frac{1}{10}$
$\frac{1}{10}$
$\frac{1}{10}$
$\frac{1}{10}$
$\frac{1}{10}$
$\frac{1}{10}$
$\frac{1}{10}$
$\frac{1}{10}$
$\frac{1}{10}$
$\frac{1}{10}$
$\frac{1}{10}$
$\frac{1}{10}$
$\frac{1}{10}$
$\frac{1}{10}$
$\frac{1}{10}$
$\frac{1}{10}$
$\frac{1}{10}$
$\frac{1}{10}$
$\frac{1}{10}$
$\frac{1}{10}$
$\frac{1}{10}$
$\frac{1}{10}$
$\frac{1}{10}$
$\frac{1}{10}$
$\frac{1}{10}$
$\frac{1}{10}$
$\frac{1}{10}$
$\frac{1}{10}$
$\frac{1}{10}$
$\frac{1}{10}$
$\frac{1}{10}$
$\frac{1}{10}$
$\frac{1}{10}$
$\frac{1}{10}$
$\frac{1}{10}$
$\frac{1}{10}$
$\frac{1}{10}$
$\frac{1}{10}$
$\frac{1}{10}$
$\frac{1}{10}$
$\frac{1}{10}$
$\frac{1}{10}$
$\frac{1}{10}$
$\frac{1}{10}$
$\frac{1}{10}$
$\frac{1}{10}$
$\frac{1}{10}$
$\frac{1}{10}$
$\frac{1}{10}$
$\frac{1}{10}$
$\frac{1}{10}$
$\frac{1}{10}$
$\frac{1}{10}$
$\frac{1}{10}$
$\frac{1}{10}$
$\frac{1}{10}$
$\frac{1}{10}$
 | the degree of development of the
<u>tevelopment</u> Total
<u>Development</u> Total
<u>Development</u> Total
<u>Development</u> Total
<u>Countries</u> 36
15 36
16 40
have an expected frequency of less
have an expected frequency of less
<u>1 3 3 3 6 1 1 3 3 1 1 3 3 1 1 3 3 1 1 3 3 1 1 1 3 3 1 1 3 3 1</u>
 | of less
is not | of less
of less | of less
is not | χ^* Test
adjusted: Scope of the standard and the degree of development of the
nt's home country
$\frac{Degree of development}{Countries}$ Total
$\frac{Developed}{Countries}$ Total
$\frac{21}{1}$ $\frac{15}{15}$ $\frac{36}{36}$
evidencessing $\frac{2}{1}$ $\frac{1}{24}$ $\frac{3}{16}$ $\frac{1}{3}$
 | χ^* Test
adjusted: Scope of the standard and the degree of development of the
nt's home country
$\frac{Degree of development}{Developed}$ Total
$\frac{Developed}{Developed}$ Total
$\frac{Developed}{Developed}$ Total
$\frac{Developed}{Developed}$ Total
$\frac{1}{21}$ $\frac{1}{15}$ $\frac{3}{36}$
exturther processing $\frac{2}{1}$ $\frac{1}{1}$ $\frac{3}{3}$
$\frac{1}{1}$ Total $\frac{24}{16}$ $\frac{16}{40}$ | χ^* Test
adjusted: Scope of the standard and the degree of development of the
nt's home country
$\frac{Degree of development}{Development}$ Total
$\frac{Development}{Commiss}$ Total
eventue processing 2 1 1 3
eventue processing 2 1 0 1 1 3
$\frac{1}{1}$ 0 1 1 1 1 1 1 1 1 1 1 1 1 1 1 1 1 1 1
 | χ^* Test
adjusted: Scope of the standard and the degree of development of the
nt's home country
$\frac{Degree of development}{Development}$ Total
$\frac{Developed}{Countries}$ Total
$\frac{Countries}{Countries}$ Total
est further processing 2 1 15 36
est further processing 2 1 1 3
est further processing 2 1 0 1 | χ^{\star} Test
of the standard and the degree of development of the
$\frac{Degree of development}{Development}$ Total
$\frac{Developted}{Countries}$ Total
mg 21 15 36 | χ^{\star} Test
of the standard and the degree of development of the
Development $Development$ $Dovelopment$ $Dovelopment Dovelopment Dovelop$ | χ [*] Test
of the standard and the degree of development of the
Developed Developmen
Countries Countries
 | χ^{\star} Test
of the standard and the degree of development of the
$\frac{Degree of development}{Developing}$ Total
Commitse Commitse | χ^{\star} Test
of the standard and the degree of development of the
$\frac{Degree of development}{Development}$ Total

 |
 | | |
 | | | |
 | |
 | | | |
 | | | |
 | | |
 | | |
 | | |
 | | |
 | | |
 | |
 | $\chi^{\star} \mathrm{Test}$ of the standard and the degree of development of the | |
| the degree of development of the tereforment $\frac{tereforment}{Development}$ $Total \frac{tereforment}{Development} Total \frac{Development}{13} \frac{Total}{36} have an expected frequency of less uency less than one so \chi^2 is not uency less than one so \chi^2 is not \frac{1}{16} \frac{0}{1} \frac{1}{23} \frac{1}{24} \frac{1}{45} \frac{1}{23} \frac{1}{24} \frac{1}{44} \frac{1}{45} \frac{1}{23} \frac{1}{24} \frac{1}{44} \frac$
 | the degree of development of the
<u>firstorment</u> Taal
<u>Development</u> Taal
<u>Development</u> Taal
<u>Development</u> Taal
<u>I 5 36</u>
<u>I 5 36</u>
<u>I 5 36</u>
<u>I 5 36</u>
<u>I 7 36</u>
<u>I 7 23</u>
<u>I 4 45</u>
rouped as 'other views'.
0.05
asurement and the degree of
<u>I 4 45</u>
<u>I 1 1 7 23</u>
<u>I 4 45</u>
<u>I 1 23</u>
<u>I 1 4 5</u>
<u>I 1 1001</u>
<u>I 1 1001</u>
<u>Development</u> Toual
<u>Countries</u> Toual
<u>Countries</u> <u>I 1 4 45</u>
<u>I 1 1001</u>
<u>Development</u> <u>I 001</u>
<u>Development</u> <u>I 001</u>
<u>I 1 1001</u>
<u>I 1 1001</u> | the degree of development of the tereforment $\frac{tereforment}{Development}$ $Total \frac{tereforment}{Development} Total \frac{Development}{13} \frac{Total}{36} have an expected frequency of less uency less than one so \chi^2 is not uency less than one so \chi^2 is not \frac{1}{16} \frac{0}{14} \frac{1}{23} \frac{1}{24} \frac{4}{45} \frac{1}{23} \frac{1}{24} \frac{1}{44} \frac{1}{44} \frac{1}{2} \frac{1}{24} \frac{1}{44} \frac{1}{44}$

 | the degree of development of the tereforment $\frac{levelopment}{Development}$ $Total \frac{levelopment}{Development} Total \frac{Development}{15} \frac{Total}{6} \frac{1}{30} have an expected frequency of less uency less than one so \chi^2 is not uency less than one so \chi^2 is not uency less than one so \chi^2 is not \frac{1}{3} \frac{1}{3} \frac{3}{5} \frac{1}{3} \frac{1}{3} \frac{1}{3} \frac{23}{23} \frac{1}{3} \frac{1}{3} \frac{23}{23} \frac{1}{3} \frac{1}{3} \frac{23}{23} \frac{1}{3} \frac{1}{3} \frac{1}{3} \frac{23}{23} \frac{1}{3} \frac{1}{3}$
 | the degree of development of the degree of development of the
 | the degree of development of the degree of development of the
$\frac{feretopment}{Countries}$ Total $\frac{Development}{Countries}$ Total $\frac{Development}{1.5}$ $\frac{3.6}{3.6}$ $\frac{1.5}{1.5}$ $\frac{3.6}{3.6}$ have an expected frequency of less than one so χ^2 is not have an expected frequency of less than one so χ^2 is not $\frac{1.6}{1.5}$ $\frac{1.3}{3.6}$ $\frac{1.5}{1.5}$ $\frac{1.5}{3.6}$ $\frac{1.5}{1.5}$ $\frac{1.5}{3.6}$ $\frac{1.5}{1.5}$ $\frac{1.5}{3.6}$ $\frac{1.5}{1.5}$ $\frac{1.5}{3.5}$ $\frac{1.5}$
 | the degree of development of the
$\frac{\text{feretormient}}{\frac{\text{Levelopment}}{1}}$ $Total \frac{\text{Levelopment}}{2 \text{ countries}} Total \frac{1}{2 \text{ countries}} \frac{3}{36}have an expected frequency of less\frac{1}{16} \frac{3}{40}have an expected frequency of lesshave an expected frequency of less\frac{1}{16} \frac{1}{40}\frac{2}{14} \frac{2}{45}\frac{1}{14} \frac{23}{45}\frac{1}{14} \frac{23}{45}\frac{1}{14} \frac{23}{45}\frac{1}{14} \frac{23}{45}\frac{1}{14} \frac{23}{45}\frac{1}{14} \frac{23}{45}\frac{1}{14} \frac{1}{45}\frac{1}{14} \frac{1}{45}\frac{1}{12}\frac{1}{14} \frac{1}{45}\frac{1}{12}\frac{1}{14} \frac{1}{45}\frac{1}{12}\frac$
 | the degree of development of the
<u>tevelopment</u> Total <u>Development</u> Total <u>Development</u> Total <u>Development</u> Total <u>Countries</u> 36 15 10 1
 | of less
is not | of less
of less | of less
is not | $\chi^{*} Test$ adjusted: Scope of the standard and the degree of development of the nt's home country $\begin{array}{c c} \hline Development \\ \hline Developed \\ \hline Development \\ \hline Developme$ | χ^* Test
adjusted: Scope of the standard and the degree of development of the
nt's home country
$\frac{Degree of development}{Developming}$ Total
$\frac{Developed}{Countries}$ Total
$\frac{Countries}{21}$ $\frac{15}{15}$ $\frac{36}{36}$
es further processing $\frac{2}{2}$ $\frac{1}{1}$ $\frac{3}{3}$
$\frac{1}{1}$ Total $\frac{24}{24}$ $\frac{16}{16}$ $\frac{40}{40}$
 | χ^{-1} est
adjusted: Scope of the standard and the degree of development of the
it's home country
$\frac{Degree of development}{Countries}$ Total
countries $\frac{Development}{Countries}$ $\frac{Total}{Countries}$
even further processing $\frac{2}{1}$ $\frac{1}{5}$ $\frac{36}{5}$ | χ^* Test
adjusted: Scope of the standard and the degree of development of the
nt's home country
$\frac{Degree of development}{Development}$ Total
$\frac{Developed}{Countries}$ Total
$\frac{Countries}{Countries}$ Total
est further processing 2 1 15 36
est further processing 2 1 1 3
est further processing 2 1 0 1
 | χ^{-1} est χ^{-1} est of development of the
$\frac{Degree of development}{Development}$ Total $\frac{Development}{Countries}$ $Total$ | χ^{-1} lest χ^{-1} lest of development of the $Development$ $Development$ $Development$ $Development$ $Development$ $Development$ $Downies$ $Total$ $Downies$ $Downies$ $Total$ $Downies$ $Total$ $Downies$ $Downies Downies Do$ | χ ⁻ Test
of the standard and the degree of development of the
Developed Developmen
Countries Countries | χ^{-1} lest
of the standard and the degree of development of the
$\frac{Degree of development}{Developing}$ Total
Commitse Commitse
 | χ^{-1} lest
of the standard and the degree of development of the
$\frac{Degree of development}{Development}$ Total

 | |
 | | | |
 | | |
 | | |
 | | |
 | | | |
 | | |
 | | |
 | | |
 | |
 | | |
 | | | χ^{\star} Test
of the standard and the degree of development of the
 | |
| the degree of development of the
$\frac{\text{teretorpment}}{\text{teretorpment}}$ Total
$\frac{\text{teretorpment}}{\text{Countries}}$ Total
$\frac{1,5,3,6}{1,6,6,40}$
have an expected frequency of less
uency less than one so χ^2 is not
uency less than one so χ^2 is not
$\frac{1,5,3,6}{1,6,6,6,6}$
$\frac{1,4,4,5}{1,4,4,5}$
$\frac{1,4,4,5}{1,1,5}$
$\frac{1,4,4,5}{2,2,5}$
$\frac{1,4,4,5}{2,1,5}$
$\frac{1,4,4,5}{2,1,5}$
$\frac{1,4,4,4,4}{2,1,5}$
$\frac{1,4,4,4}{2,1,5}$
$\frac{1,4,4,4}{2,1,5}$
$\frac{1,4,4,4}{2,1,5}$
$\frac{1,4,4,4}{2,1,5}$
$\frac{1,4,4,4}{2,1,5}$
$\frac{1,4,4,4}{2,1,5}$
$\frac{1,4,4,4}{2,1,5}$
$\frac{1,4,4,4}{2,1,5}$
$\frac{1,4,4,4}{2,1,5}$
$\frac{1,4,4,4}{2,1,5}$
$\frac{1,4,4,4}{2,1,5}$
$\frac{1,4,4,4}{2,1,5}$
$\frac{1,4,4,4}{2,1,5}$
$\frac{1,4,4,4}{2,1,5}$
$\frac{1,4,4,4}{2,1,5}$
$\frac{1,4,4,4}{2,1,5}$
$\frac{1,4,4,4}{2,1,5}$
$\frac{1,4,4,4}{2,1,5}$
$\frac{1,4,4,4}{2,1,5}$
$\frac{1,4,4,4}{2,1,5}$
$\frac{1,4,4,4}{2,1,5}$
$\frac{1,4,4,4}{2,1,5}$
$\frac{1,4,4,4}{2,1,5}$
$\frac{1,4,4,4}{2,1,5}$
$\frac{1,4,4,4}{2,1,5}$
$\frac{1,4,4,4}{2,1,5}$
$\frac{1,4,4,4}{2,1,5}$
$\frac{1,4,4,4}{2,1,5}$
$\frac{1,4,4,4}{2,1,5}$
$\frac{1,4,4,4}{2,1,5}$
$\frac{1,4,4,4}{2,1,5}$
$\frac{1,4,4,4}{2,1,5}$
$\frac{1,4,4,4}{2,1,5}$
$\frac{1,4,4,4}{2,1,5}$
$\frac{1,4,4,4}{2,1,5}$
$\frac{1,4,4,4}{2,1,5}$
$\frac{1,4,4,4}{2,1,5}$
$\frac{1,4,4,4}{2,1,5}$
$\frac{1,4,4,4}{2,1,5}$
$\frac{1,4,4,4}{2,1,5}$
$\frac{1,4,4,4}{2,1,5}$
$\frac{1,4,4,4}{2,1,5}$
$\frac{1,4,4,4}{2,1,5}$
$\frac{1,4,4,4}{2,1,5}$
$\frac{1,4,4,4}{2,1,5}$
$\frac{1,4,4,4}{2,1,5}$
$\frac{1,4,4,4}{2,1,5}$
$\frac{1,4,4,4}{2,1,5}$
$\frac{1,4,4,4}{2,1,5}$
$\frac{1,4,4,4}{2,1,5}$
$\frac{1,4,4,4}{2,1,5}$
$\frac{1,4,4,4}{2,1,5}$
$\frac{1,4,4,4}{2,1,5}$
$\frac{1,4,4,4}{2,1,5}$
$\frac{1,4,4,4}{2,1,5}$
$\frac{1,4,4,4}{2,1,5}$
$\frac{1,4,4,4}{2,1,5}$
$\frac{1,4,4,4}{2,1,5}$
$\frac{1,4,4,4}{2,1,5}$
$\frac{1,4,4,4}{2,1,5}$
$\frac{1,4,4,4}{2,1,5}$
$\frac{1,4,4,4}{2,1,5}$
$\frac{1,4,4,4}{2,1,5}$
$\frac{1,4,4,4}{2,1,5}$
$\frac{1,4,4,4}{2,1,5}$
$\frac{1,4,4,4}{2,1,5}$
$\frac{1,4,4,4}{2,1,5}$
$\frac{1,4,4,4}{2,1,5}$
$\frac{1,4,4,4}{2,1,5}$
$\frac{1,4,4,5}{2,1,5}$
$\frac{1,4,4,5}{2,1,5}$
$\frac{1,4,4,5}{2,1,5}$
$\frac{1,4,4,5}{2,1,5}$
$\frac{1,4,4,5}{2,1$
 | the degree of development of the
<u>development</u> Total <u>development</u> Total <u>development</u> Total <u>contring</u> Total <u>contring</u> 1 = 3 = 36 = 10 = 10 = 10 = 10 = 10 = 10 = 10 = 1
 | the degree of development of the the degree of development of the the degree of development of the the degree of development and the degree of the degree o

 | the degree of development of the the degree of development of the the degree of development of the the degree of development $\frac{peretrying}{Development}$ $Total \frac{Development}{15 36} \frac{1}{36} $ | the degree of development of the degree of development of the

 | the degree of development of the degree of development of the
$\frac{\frac{development}{Development}}{\frac{Development}{15}}$ Total $\frac{Development}{15}$ $\frac{Total}{36}$ $\frac{1}{3}$ $\frac{3}{36}$ $\frac{1}{15}$ $\frac{3}{36}$ $\frac{1}{15}$ $\frac{3}{36}$ $\frac{1}{15}$ $\frac{1}{3}$ $\frac{3}{2}$ $\frac{1}{12}$ $\frac{1}{2}$ | the degree of development of the degree of development of the
$\frac{fevelopment}{Countres}$ $Total \\ Countres \\ Countres \\ 1 \\ 3 \\ 1 \\ 1 \\ 1 \\ 1 \\ 2 \\ 1 \\ 1 \\ 2 \\ 1 \\ 2 \\ 1 \\ 1$
 | the degree of development of the
$\frac{\frac{1}{1} + \frac{1}{1000} + \frac{1}{1000} + \frac{1}{1000} + \frac{1}{10000} + \frac{1}{100000} + \frac{1}{10000000000000000000000000000000000$
 | of less | of the | of less
is not | χ^{-1} Lest
adjusted: Scope of the standard and the degree of development of the
nt's home country
$\frac{Degree of development}{Development}$ $\frac{Development}{1}$ $\frac{Development}{2}$ $\frac{Development}{1}$ $\frac{Development}{2}$ $\frac{Development}{1}$ $\frac{Development}{2}$ $\frac{Development}{2}$ $\frac{1}{1}$ $\frac{1}{2}$
 | χ Lest
adjusted: Scope of the standard and the degree of development of the
nt's home country
$\frac{Degree of development}{Development}$ Total Total
$\frac{Degree of development}{Development}$ Total
$\frac{Developed}{21}$ $\frac{Development}{21}$ $\frac{1}{3}$
est further processing 2 1 15 36
est further processing 2 2 1 0 1
Total 24 16 40 | χ^{-1} Lest
adjusted: Scope of the standard and the degree of development of the
it's home country
$\frac{Degree of development}{Development}$ Total
$\frac{Development}{Countries}$ Total
eventies 21 15 36
eventies 21 15 36
$\frac{1}{1}$ 0 1
Total
 | χ Lest
adjusted: Scope of the standard and the degree of development of the
nt's home country
$\frac{Degree of development}{Countries}$ Total
$\frac{Developed}{Countries}$ Total
$\frac{Countries}{Countries}$ Total
es further processing 2 1 15 36
es further processing 2 1 0 1 | χ Test
of the standard and the degree of development of the
$\frac{Degree of development}{Development}$ Total
$\frac{Development}{Countries}$ Total
m 21 15 36 | χ^{-1} Lest
of the standard and the degree of development of the
$\frac{Degree of development}{Development}$ Total
$\frac{Developed}{Countries}$ Total
$\frac{21}{Countries}$ $\frac{21}{2}$ $\frac{21}{2}$ $\frac{21}{2}$ $\frac{21}{2}$ $\frac{21}{2}$
 | X ⁻ Lest
of the standard and the degree of development of the
Developed Development
Countries Countries | χ^{-1} Lest
of the standard and the degree of development of the
$\frac{Degree of development}{Developing}$ Total
Commitse Commitse | χ^{-1} Lest
of the standard and the degree of development of the
$\frac{Degree of development}{Development}$ Total

 | | | |
 | | |
 | | |
 | | |
 | | |
 | | | |
 | | |
 | | |
 | | |
 | | |
 | |
 | | χ^{-1} lest
of the standard and the degree of development of the | |
| the degree of development of the
<u>tereforment</u> Total
<u>Constring</u> Total
<u>Constring</u> Total
<u>Constring</u> Total
Total
have an expected frequency of less
have an expected frequency of less
have an expected frequency of less
uency less than one so χ^2 is not
there are expected frequency of less
uency less than one so χ^2 is not
there are expected frequency of less
uency less than one so χ^2 is not
there are expected frequency of less
uency less than one so χ^2 is not
thereforment
<u>Countres</u> <u>1 4 45</u>
0.05
marrent and the degree of
<u>Saurenter and the degree of </u>
<u>Saurenter and the degree of</u>
 | the degree of development of the
$\frac{evelopment}{Evelopment}$ Total
$\frac{evelopment}{Countres}$ Total
$\frac{1}{1}$ $\frac{3}{36}$ $\frac{1}{36}$ $\frac{1}$ | the degree of development of the
<u>tevelopment</u> $Taal Development Taal Development Taal Development Taal I 3 36 I 3 4 35 I 3 4 4 4 4 4 4 4 4 4 4 4 4 4 4 4 4 4 4 $

 | the degree of development of the
<u>tevelopment</u> Total <u>tevelopment</u> Total <u>tevelopment</u> Total <u>Constring</u> 36
<u>Constring</u> 36
<u>I 5 36</u>
<u>I 5 36</u>
<u>I 1 3 36</u>
<u>I 1 4 45</u>
<u>I 1 3 106</u>
<u>I 1 4 44</u>
<u>I 1 4 44}</u>
<u>I 1 4 44}
<u>I 1 4 44}</u>
<u>I 1 4 44}</u></u>
 | the degree of development of the
$\frac{\text{teretoping}}{\text{Leveloping}}$ Total
$\frac{\text{Leveloping}}{\text{Countries}}$ Total
$\frac{15}{3.6}$ $\frac{36}{3.6}$
$\frac{1}{1.5}$ $\frac{3.6}{3.6}$
have an expected frequency of less
$\frac{1}{1.6}$ $\frac{3}{4.0}$
have an expected frequency of less
$\frac{1}{1.6}$ $\frac{3}{4.0}$
$\frac{1}{2.3}$ $\frac{1}{2.3}$ $\frac{1}$
 | the degree of development of the
$\frac{\text{development}}{\frac{\text{development}}{15}}$ Total
$\frac{\frac{\text{development}}{2 \text{ countries}}}$ Total
$\frac{1}{15}$ $\frac{3}{36}$ $\frac{1}{15}$ $\frac{3}{36}$ $\frac{1}{15}$ $\frac{1}{36}$ $\frac{1}{16}$ $\frac{1}{22}$ $\frac{1}{23}$ $\frac{1}{22}$ $\frac{1}{12}$ $\frac{1}{22}$ $\frac{1}{23}$ $\frac{1}{23}$ $\frac{1}{23}$ $\frac{1}{22}$ $\frac{1}{23}$ $\frac{1}{23}$ $\frac{1}{22}$ $\frac{1}{23}$ $\frac{1}{23}$ $\frac{1}{22}$ $\frac{1}{23}$ $\frac{1}{22}$ $\frac{1}{23}$ $\frac{1}{23}$ $\frac{1}{2}$ \frac
 | the degree of development of the
$\frac{\frac{1}{evelopment}}{\frac{1}{2}}$ $\frac{1}{2}$ | the degree of development of the terelopment $\frac{\text{terelopment}}{\text{terelopment}}$ $Total \\ \frac{\text{terelopment}}{\text{Countries}}$ $Total \\ \frac{\text{Development}}{\text{Countries}}$ $Total \\ \frac{1}{\text{Countries}}$ $\frac{3}{36}$ $\frac{1}{3}$ $\frac{1}{3}$ $\frac{3}{3}$ $\frac{1}{3}$ $\frac{1}{3}$ $\frac{2}{3}$ $\frac{1}{3}$ $\frac{1}{3}$ $\frac{1}{3}$ $\frac{2}{3}$ $\frac{1}{3}$
 | of the | of less
is not | of the liss in ot | χ Lestadjusted: Scope of the standard and the degree of development of theit's home country $Degree of developmentDevelopment$
 | χ Lest
adjusted: Scope of the standard and the degree of development of the
nt's home country
$\frac{Degree of development}{Countries}$ Total
$\frac{Development}{Countries}$ Total
21 15 $36evidees further processing 21 15 36evidence sturther processing 2 1 1 31$ Total 24 16 40 | χ Lestadjusted: Scope of the standard and the degree of development of thent's home country $Degree of developmentDevelopedDevelopedDevelopingCountriesCountries211536eveloped2113612112112112111111121112<$
 | χ Lest
adjusted: Scope of the standard and the degree of development of the
nt's home country
$\frac{Degree of development}{Development}$ Total
$\frac{Development}{Countries}$ Total
ddress further processing 21 15 36
evaluation 2 1 15 36
evaluation 2 1 0 1 15 36 | χ Lest
of the standard and the degree of development of the
$\frac{Degree of development}{Development}$ Total
$\frac{Development}{Countries}$ Total
m 21 15 36 | χ Lest
of the standard and the degree of development of the
$\frac{Degree of development}{Development}$ Total
$\frac{Developed}{Commiss}$ Total
 | X LEST
of the standard and the degree of development of the
Development
Countries Countries | χ Lest
of the standard and the degree of development of the
$\frac{Degree of development}{Development}$ Total
Commitse Commitse | χ Lest
of the standard and the degree of development of the
$\frac{Degree of development}{Development}$ Total

 |
 | |
 | | | |
 | |
 | | | |
 | | | |
 | | |
 | | |
 | | |
 | | |
 | | |
 | | |
 | χ I est
of the standard and the degree of development of the | |
| the degree of development of the
<u>terelopment</u> Total
<u>terelopment</u> Total
<u>terelopment</u> Total
<u>Commers</u> $\frac{15}{36}$ $\frac{36}{16}$ $\frac{1}{9}$ $\frac{1}{3}$
 | the degree of development of the
$\frac{\text{development}}{\frac{\text{development}}{1}} \text{Total}$ $\frac{\text{development}}{\frac{\text{development}}{1}} \text{Total}$ $\frac{\text{development}}{1} \frac{1}{3} \frac{3}{36}$ have an expected frequency of less uncertained by the set than one so χ^2 is not uncertained by the set than one so χ^2 is not uncertained by the set than one so χ^2 is not uncertained by the set than one so χ^2 is not uncertained by the set than one so χ^2 is not uncertained by the set that one so χ^2 is not the set that one so χ^2 is not uncertained by the set that $\frac{1}{2}$ $\frac{1}{4}$ $\frac{3}{45}$ $\frac{1}{4}$ $\frac{1}{45}$ $\frac{1}{4}$ $\frac{1}{45}$ $\frac{1}{4}$ $$ | the degree of development of the
<u>tereforment</u> Total
<u>tereforment</u> Total
<u>tereforment</u> Total
<u>tornics</u> 36
<u>15 36</u>
<u>15 36</u>
<u>15 36</u>
thave an expected frequency of less
thave an expected frequency
thave an expected frequen

 | the degree of development of the
$\frac{terelopment}{Total}$ Total $\frac{terelopment}{Total}$ Total $\frac{terelopment}{Total}$ Total $\frac{1}{10}$ $\frac{3}{36}$ $\frac{1}{10}$ $\frac{1}{3}$ $\frac{3}{36}$ $\frac{1}{10}$ $\frac{1}{3}$ $\frac{3}{36}$ $\frac{1}{10}$ $\frac{1}{3}$ $$
 | the degree of development of the
<u>tereforment</u> Total
<u>Constries</u> Total
<u>Constries</u> Total
<u>Constries</u> 1 3 36 1 1
 | the degree of development of the
<u>tereforment</u> Total
<u>Countries</u> Total
<u>Countries</u> Total
<u>Development</u> Total
uency less than one so χ^2 is not
have an expected frequency of less
uency less than one so χ^2 is not
uency less than one so χ^2 is not
<u>tereforment</u> Total
<u>countries</u> <u>1</u> <u>4</u> <u>45</u>
<u>countries</u> <u>1</u> <u>45</u>
<u>countries</u> <u>1</u> <u>45</u>
<u>countries</u> <u>1</u> <u>45</u>
<u>countries</u> <u>1</u> <u>45</u>
<u>countries</u> <u>1</u> <u>10</u>
<u>countries</u> <u>1</u> <u>10</u>
<u>countries</u> <u>1</u> <u>10</u>
<u>countries</u> <u>1</u> <u>10</u>
<u>countries</u> <u>countries</u> <u>countries <u>countries</u></u>
 | the degree of development of the
$\frac{\text{teretorment}}{\frac{\text{teretorment}}{2}}$ $Total \frac{\text{teretorment}}{2} Total \frac{\text{countries}}{2} \frac{1}{3} \frac{3}{36}\frac{1}{15} \frac{3}{36}\frac{1}{15} \frac{3}{36}\frac{1}{15} \frac{3}{36}\frac{1}{15} \frac{3}{36}\frac{1}{15} \frac{3}{36}\frac{1}{15} \frac{3}{36}\frac{1}{15} \frac{3}{36}\frac{1}{15} \frac{3}{36}\frac{1}{16} \frac{1}{16} \frac{2}{3}\frac{1}{12} \frac{2}{3}\frac{1}{12} \frac{2}{3}\frac{1}{12} \frac{2}{3}\frac{1}{12} \frac{2}{3}\frac{1}{12} \frac{2}{3}\frac{1}{12}\frac{1}{12} \frac{2}{3}\frac{1}{12}\frac{1}{12} \frac{2}{3}\frac{1}{12}\frac{1}{12} \frac{1}{12}\frac$
 | the degree of development of the tereforment $\frac{\text{development}}{\text{development}}$ $\frac{\text{Total}}{\text{Levelopment}}$ $\frac{\text{Total}}{\text{Countries}}$ $\frac{1}{3}$ $\frac{3}{36}$ $\frac{1}{16}$ $\frac{1}{40}$ $\frac{3}{3}$ $\frac{1}{3}$ $\frac{1}{3}$ $\frac{1}{3}$ $\frac{2}{3}$ $\frac{1}{3}$ $\frac{1}{3}$ $\frac{1}{3}$ $\frac{2}{3}$ $\frac{1}{3}$ $\frac{1}{3}$ $\frac{1}{3}$ $\frac{2}{3}$ $\frac{1}{3}$ $$ | of the | of the | of the signature of the | X. Testadjusted: Scope of the standard and the degree of development of the $Degree of developmentDegree of developmentDevelopment$
 | Adjusted: Scope of the standard and the degree of development of the nt's home country Degree of development Developed Developed Development Countries Countries Countries 1 21 1 3 evelopment Countries 1 3 1 | adjusted: Scope of the standard and the degree of development of the nt 's home country $\frac{Degree of development}{Development}$ $Total \frac{Development}{Countries} Total \frac{Development}{Countries} \frac{1}{3} es further processing 2 1 15 36 es further processing 2 1 15 36 10 10 1$
 | X. 1051 adjusted: Scope of the standard and the degree of development of the nt's home country Degree of development Developed Developed Countries Countries 21 15 21 15 3 est further processing 2 1 0 | Lest If the standard and the degree of development of the Development Devevelopment D | X. 1951 A 1951 A 1951 A 1951 Degree of development Development Development Development Commines Commines 1 0 21 15
 | Lest
of the standard and the degree of development of the
Developed Development
Countries Countries | X 1 CSU
A 1 CSU
of the standard and the degree of development of the
<u>Degree of development</u>
<u>Development</u>
<u>Commites</u>
<u>Commites</u> | χ Test
of the standard and the degree of development of the
$\frac{Degree of development}{Development}$ Total

 | | | |
 | | |
 | | |
 | | |
 | | |
 | | | |
 | | |
 | | |
 | | |
 | | |
 | |
 | | λ 1 est
of the standard and the degree of development of the | |
| the degree of development of the
$\frac{\text{tereforment}}{\text{tereforment}}$ Total
$\frac{\text{tereforment}}{\text{tereforment}}$ Total
$\frac{15}{15}$ $\frac{36}{36}$
have an expected frequency of less
$\frac{15}{10}$ $\frac{3}{10}$ $\frac{1}{10}$
have an expected frequency of less
$\frac{15}{10}$ $\frac{36}{10}$
$\frac{1}{10}$ $\frac{1}{10}$ $\frac{3}{10}$
$\frac{1}{10}$ $\frac{1}{10}$ $\frac{23}{10}$
$\frac{1}{10}$ $\frac{1}{10}$ $\frac{23}{10}$
$\frac{1}{10}$ $\frac{1}{10}$ $\frac{23}{10}$
$\frac{1}{10}$ $\frac{1}{10}$
 | the degree of development of the
<u>development</u> food <u>development of the
<u>development</u> food <u>development</u> food food food food food food food foo</u> | the degree of development of the
$\frac{\text{development}}{\frac{\text{development}}{1}}$ $Total \frac{\text{development}}{1} Total \frac{1}{1} \frac{1}{3} \frac{3}{36} \frac{1}{36} 1$

 | the degree of development of the
$\frac{\text{development}}{\frac{\text{development}}{1}}$ Total
$\frac{\frac{\text{development}}{1}}{\frac{1}{2}}$ Total
$\frac{1}{2}$ $\frac{1}{3}$ $\frac{3}{36}$ $\frac{1}{3}$ $\frac{1}{$
 | the degree of development of the
<u>tereforment</u> Total
<u>tereforment</u> Total
<u>Commises</u> 36
15 3610 10 10 $10have an expected frequency of lessuency less than one so \chi^2 is nothave an expected frequency of lessuency less than one so \chi^2 is not1$ 1 1 3 10 10 10 10 10 10 10 10
 | the degree of development of the
<u>tereforment</u> Total
<u>tereforment</u> Total
<u>Commises</u> 36
15 3610 1610 10 $10have an expected frequency of lessuency less than one so \chi^2 is nothave an expected frequency of lessuency less than one so \chi^2 is not1$ 1 31 1 31 1 1 31 1 1 21 1 21 1 21 1 21 1 21 1 21 1 21 1 31 1 21 1 31 1 21 1 21 1 31 1 1 21 1 1 31 1 1 101 10
 | the degree of development of the
<u>tereforment</u> Total <u>Total</u> <u>Total</u> <u>Total</u> <u>Total</u> <u>Total</u> <u>Total</u> <u>15 3.6</u>
<u>Totantries</u> <u>36 15</u>
<u>Total</u> <u>16 40</u>
have an expected frequency of less than one so χ^2 is not thave an expected frequency of less than one so χ^2 is not thave an exportent's home country <u>tereforment</u> <u>Total</u> <u>14 45</u>
<u>Total</u> <u>23</u>
<u>Total</u> <u>23</u>
<u>Total</u> <u>23</u>
<u>Total</u> <u>14 45</u>
<u>Total</u> <u>13 23</u>
<u>Total</u> <u>5 17</u>
<u>Total</u> <u>5 17</u>
<u>Buretopment</u> <u>Total</u>
<u>Countries</u> <u>5 17</u>
<u>8 17</u>
8 17
 | the degree of development of the
<u>tevelopment</u> Total <u>Total</u> <u>15 36</u> <u>10</u> <u>15 36</u> <u>10</u> <u>15 36</u> <u>10</u> <u>15 36</u> <u>10</u> <u>16 40</u> <u>10</u> <u>15 36</u> <u>10</u> <u>16 40</u> <u>16 16 40</u> <u>16 16 40</u> <u>16 16 40</u> <u>16 16 16 16 16 16 16 16 16 16 16 16 16 1</u>
 | of less
of less | of the | of less
is not | adjusted: Scope of the standard and the degree of development of the $nt's$ home country
$\begin{array}{c c} nt's home country \\ \hline Degree of development \\ \hline Developed \\ \hline Development \\ \hline Countries \\ \hline Countries \\ \hline Countries \\ \hline 1 \hline$ | adjusted: Scope of the standard and the degree of development of the nt's home country Degree of development Total Developed Development Developed Development Commines Commines Commines Commines address further processing 21 1 3 cont 24 1 3 1 3 1 1 1 1 1 1
 | adjusted: Scope of the standard and the degree of development of the nt 's home country $D_{egree of development}$ $Total D_{evelopment}$ $Total D_{evelopment}$ $Total Countries Countries 21 15 36 est further processing 21 15 36 est further processing 21 15 36 12 15 36 12 12 15 36 12 12 15 12 15 36 12 12 12 12 12 12 12 12$ | adjusted: Scope of the standard and the degree of development of the
it's home country Degree of development Total Developed Development Countries Countries Countries Countries address further processing 21 1 3 est further processing 2 1 0 | of the standard and the degree of development of the
<u>Degree of development</u>
<u>Developed</u>
<u>Countries</u>
ng 21 15 36
 | of the standard and the degree of development of the Degree of development Total Development Development Development Total Development Total 0 Development 0 21 | of the standard and the degree of development of the
Degree of development
Developed Development
Countries Countries | of the standard and the degree of development of the
Degree of development
Development
Commitse
Commitse
 | of the standard and the degree of development of the
Degree of development
Developed Development
Developed Development
Developed Development

 | |
 | | | |
 | | |
 | | |
 | | |
 | | | |
 | | |
 | | |
 | | |
 | |
 | | |
 | | | A rest. A rest. A file standard and the degree of development of the
 | |
| the degree of development of the
$\frac{\frac{\frac{\frac{1}{\frac{1}{\frac{1}{\frac{1}{\frac{1}{\frac{1}{1$
 | the degree of development of the
$\frac{\frac{\frac{1}{4} + \epsilon \cdot lipment}{1}}{\frac{\frac{1}{2} + \epsilon \cdot lipment}{1}}$ Total
$\frac{\frac{1}{2} + \epsilon \cdot lipment}{1}$ Total
$\frac{1}{1}$ $\frac{3}{3}$ $\frac{3}{36}$ $\frac{1}{3}$ $\frac{1}{3}$ $\frac{1}{3}$ $\frac{3}{3}$ $\frac{1}{3}$ | the degree of development of the
<u>development</u> and
<u>development</u> food
<u>development</u> and
<u>development</u> food
<u>development</u> food food food food food food food foo

 | the degree of development of the
$\frac{\frac{\frac{\frac{1}{\frac{1}{\frac{1}{\frac{1}{\frac{1}{\frac{1}{1$
 | the degree of development of the
$\frac{\text{tereforment}}{\text{tereformers}}$ Total
$\frac{\text{tereforment}}{\text{Lowelopment}}$ Total
$\frac{\text{Lowelopment}}{15}$ $\frac{36}{36}$ $\frac{1}{3}$ $\frac{1}{3}$ $\frac{3}{36}$ $\frac{1}{16}$ $\frac{1}{3}$ $\frac{3}{36}$ $\frac{1}{16}$ $\frac{1}{3}$ \frac
 | the degree of development of the
$\frac{\text{tereforment}}{\text{tereformers}}$ Total
$\frac{\text{tereforment}}{\text{Development}}$ Total
$\frac{\text{Development}}{15}$ $\frac{36}{36}$ $\frac{1}{3}$ $\frac{1}{3}$ $\frac{3}{36}$ $\frac{1}{1}$ $\frac{3}{3}$ $\frac{1}{3}$ $\frac{1}{3}$ $\frac{3}{5}$ $\frac{1}{1}$ $\frac{3}{2}$ $\frac{1}{2}$ $\frac{1}{2}$ $\frac{3}{2}$ is not
there an expected frequency of less than one so χ^2 is not
there are expected frequency of less than one so χ^2 is not
there are expected frequency of less than one so χ^2 is not
there are expected frequence
of
$\frac{1}{2}$ $\frac{1}{2}$ $\frac{2}{23}$ $\frac{1}{2}$ $\frac{2}{23}$ $\frac{1}{2}$ $\frac{2}{2}$ $\frac{1}{2}$ $\frac{1}{4}$ $\frac{45}{45}$ $\frac{1}{2}$ $\frac{1}{2}$ $\frac{1}{4}$ $\frac{1}{45}$ $\frac{1}{2}$ $\frac{1}{$ | the degree of development of the
<u>tevelopment</u> Total
<u>Development</u> Total
<u>Counties</u> Total
<u>Development</u> Total
<u>I 3 36</u>
<u>I 1 3 36</u>
<u>I 3 36</u>
<u>I 1 4 45</u>
<u>I 1 4 45
<u>I 1 4 45</u>
<u>I 1 4 45</u>
<u>I 1 4 45</u>
<u>I 1 4 45</u>
<u>I 1 4 45
<u>I 1 4 45</u>
<u>I 1 4 45</u>
<u>I 1 4 45</u>
<u>I 1 4 45
<u>I 1 4 45</u>
<u>I 1 4 45
<u>I 1 4 45</u>
<u>I 1 4 45
<u>I 1 4 45
<u>I 1 4 45
<u>I 1 4 45
<u>I 1 4 45</u>
<u>I 1 4 45
<u>I 1 4 45
<u>I 1 4 45
<u>I 1 4 45</u>
<u>I 1 4 45
<u>I 1 4 45</u></u></u></u></u></u></u></u></u></u></u></u></u>
 | the degree of development of the
terelopment f the degree of development of the
terelopment $Total$ $Total \\ Development \\ 1 & 3 & 36 \\ 1 & 3 & 36 & 36 & 36 & 36 & 36 & 36 & 3$ | of less
of less | of the
 | of less | adjusted: Scope of the standard and the degree of development of the
nt's home country Degree of development Total Deretoped Development Developed Development Developed Development Commiser Commises Set further processing 21 1 0 1 Total 24 16 | adjusted: Scope of the standard and the degree of development of the
it's home country Degree of development Total Developed Development Countries Countries Countries Countries address further processing 21 1 3 cont 24 1 1 1 1 1 1 1 1 1 1
 | adjusted: Scope of the standard and the degree of development of the nt's home country Degree of development Total Development Total Commires Commires Adress further processing 21 1 3 Total 0 | adjusted: Scope of the standard and the degree of development of the
nt's home country <u>Degree of development</u> Total
<u>Developed Development</u> Total
<u>Countries</u> <u>Countries</u> 36
ddress further processing 2 1 1 3
es turther processing 2 1 0 1
 | of the standard and the degree of development of the
Degree of development
Countries Countries 36
ng 21 15 36 | of the standard and the degree of development of the
Degree of development
Development
Commites Commiss
as 36 | of the standard and the degree of development of the
Degree of development
Developed Developmen
Commines Commises
 | of the standard and the degree of development of the
Degree of development
Developed Developing Total
Commitien Commitien | of the standard and the degree of development of the
Development
Development
Development
Development
Development
Development
Development

 |
 | | |
 | | | |
 | |
 | | | |
 | | | |
 | | |
 | | |
 | | |
 | | |
 | | |
 | |
 | A standard and the degree of development of the | |
| the degree of development of the
$\frac{\frac{levelopment}{Development}}{\frac{levelopment}{15}}$ Total
$\frac{\frac{levelopment}{2}}{\frac{15}{2000}}$ Total
have an expected frequency of less
have an expected frequency of less
$\frac{1}{16}$ $\frac{1}{4}$ $\frac{3}{45}$
$\frac{1}{14}$ $\frac{22}{45}$
$\frac{1}{14}$ $\frac{22}{45}$
$\frac{1}{14}$ $\frac{22}{45}$
$\frac{1}{14}$ $\frac{22}{45}$
$\frac{1}{14}$ $\frac{1}{45}$
$\frac{1}{14}$ $\frac{1}{14}$
 | the degree of development of the
$\frac{tevelopment}{tevelopment}$ and
$\frac{tevelopment}{Countries}$ and
$\frac{1}{Countries}$ and
$\frac{1}{1}$ and
$\frac{1}{3}$ and
$\frac{1}{1}$ and
$\frac{1}{3}$ and
$\frac{1}{1}$ and
$\frac{1}{2}$ an | the degree of development of the
$\frac{tevelopment}{evelopment}$ Total $\frac{tevelopment}{Countries}$ Total $\frac{tevelopment}{Countries}$ Total $\frac{1}{5}$ $\frac{3}{36}$ $\frac{1}{3}$ $\frac{1}{3}$ $\frac{3}{36}$ $\frac{1}{3}$ $\frac{1}{3}$ $\frac{1}{3}$ $\frac{3}{36}$ $\frac{1}{3}$ 1

 | the degree of development of the
$\frac{\frac{levelopment}{Levelopment}}{\frac{levelopment}{15}}$ Total
$\frac{\frac{levelopment}{2000}}{\frac{15}{15}}$ Total
$\frac{1}{15}$ $\frac{3}{36}$ $\frac{1}{36}$
 | the degree of development of the
$\frac{\frac{\frac{1}{\frac{1}{\frac{1}{\frac{1}{\frac{1}{\frac{1}{\frac{1}{$
 | the degree of development of the
$\frac{\frac{\frac{1}{\frac{1}{\frac{1}{\frac{1}{\frac{1}{\frac{1}{\frac{1}{$
 | the degree of development of the
terelopment
$\frac{\text{terelopment}}{\text{terelopment}}$ Total
$\frac{\text{Development}}{15}$ $\frac{1}{36}$ $$
 | the degree of development of the
tereforment $Total$ $Total tereforment Total \\ Countries \\ 15 \\ 36 \\ 15 \\ 36 \\ 15 \\ 36 \\ 10 \\ 10 \\ 10 \\ 10 \\ 10 \\ 10 \\ 10 \\ 1$ | of less
is not | of less
is not | of less
of less
 | adjusted: Scope of the standard and the degree of development of the
nt's home country Degree of development Total Degree of development Total Developed Development Countries Total Set further processing 21 1 0 1 Total 24 16 | adjusted: Scope of the standard and the degree of development of the
nt's home country Degree of development Total Developed Development Developed Development Countries Countries Countries Countries Countries 1 est further processing 21 1 0 1 3 Cotal 1
 | adjusted: Scope of the standard and the degree of development of the nt's home country <u>Degree of development</u> Total <u>Development</u> Total <u>Commires</u> 21 15 36 es further processing 2 1 1 3 total <u>Commires</u> 21 1 5 total <u>Commires</u> 20 1 1 5 total <u>Commires</u> | adjusted: Scope of the standard and the degree of development of the
nt's home country <u>Degree of development</u> Total
<u>Developed Development</u> Total
<u>Countries</u> <u>Countries</u> 36
address further processing 2 1 1 3
total 1 3 3
es turther processing 2 1 0 1 1 | If the standard and the degree of development of the
<u>Degree of development</u>
<u>Developed</u>
<u>Countries</u>
ng 21 15 36
 | of the standard and the degree of development of the
<u>Degree of development</u>
<u>Developed</u>
<u>Countries</u>
ng 21 15 36 | of the standard and the degree of development of the
Degree of development
Developed Development
Commises Commises | of the standard and the degree of development of the
Degree of development
Developed Developing Total
Commitien Commises | of the standard and the degree of development of the
Degree of development
Developed Development
Total

 | |
 | | | |
 | | |
 | | |
 | | |
 | | |
 | | |
 | | |
 | | |
 | | |
 | | |
 | | of the standard and the degree of development of the
 | |
| the degree of development of the
<u>treelopment</u> Total
<u>Development</u> Total
<u>Development</u> Total
<u>Commers</u> $\frac{1}{15}$ $\frac{3}{36}$ $\frac{1}{30}$ $\frac{1}{10}$ $\frac{1}{10}$ $\frac{3}{10}$ $\frac{1}{10}$
 | the degree of development of the
$\frac{\frac{\text{tereforment}}{\text{Commens}}}{\frac{\text{Development}}{\text{Commens}}}$ $\frac{1}{3}$ 1 | the degree of development of the
$\frac{feretonment}{Countres}$ Total
$\frac{Development}{Countres}$ Total
$\frac{1}{Countres}$ Total
$\frac{1}{1}$ $\frac{1}{3}$ $\frac{3}{36}$
have an expected frequency of less
puency less than one so χ^2 is not
puency less than one so χ^2 is not
$\frac{1}{14}$ $\frac{1}{45}$ $\frac{1}{23}$ $\frac{1}{24}$ $\frac{1}{44}$ $\frac{1}{44}$ $\frac{1}{44}$ $\frac{1}{44}$ $\frac{1}{44}$

 | the degree of development of the
$\frac{tevelopment}{Countries}$ Total
$\frac{tevelopment}{Countries}$ Total
$\frac{1}{Countries}$ Total
$\frac{1}{1}$ $\frac{3}{36}$ $\frac{1}{36}$ $\frac{1}{3}$ $\frac{1}{36}$ $\frac{1}{3}$
 | the degree of development of the
$\frac{\frac{levelopment}{Development}}{\frac{levelopment}{2}}$ Total
$\frac{\frac{levelopment}{2}}{\frac{10}{2}}$ Total
$\frac{10}{10}$ $\frac{3}{36}$ $\frac{10}{10}$ $\frac{1}{3}$ $\frac{3}{36}$ $\frac{10}{10}$ $\frac{1}{3}$
 | the degree of development of the
$\frac{\frac{levelopment}{Development}}{\frac{levelopment}{Development}}$ Total
$\frac{\frac{levelopment}{2}}{\frac{15}{2}}$ Total
$\frac{15}{15}$ $\frac{36}{36}$ $\frac{10}{16}$ $\frac{1}{3}$ $$
 | the degree of development of the
tereforment frequency of the
tereforment frequency of tess
$\frac{evelopment}{Development}$ Total
$\frac{15}{15}$ $\frac{36}{36}$ $\frac{1}{10}$ $\frac{1}{3}$ $\frac{1}{3}$ $\frac{3}{10}$ $\frac{1}{10}$ $\frac{1}{10}$ $\frac{3}{10}$ $\frac{1}{10}$ $\frac{1}{10}$ $\frac{1}{10}$ $\frac{1}{10}$ $\frac{1}{10}$ $\frac{23}{10}$ $\frac{1}{10}$ $\frac{1}{10}$ $\frac{1}{10}$ $\frac{23}{10}$ $\frac{1}{10}$ | the degree of development of the
$\frac{\frac{\frac{1}{\frac{1}{\frac{1}{\frac{1}{\frac{1}{\frac{1}{\frac{1}{$
 | of less | of less
is not | of less
is not | adjusted: Scope of the standard and the degree of development of the
nt's home country Degree of development Developed Developed <th< td=""><td>adjusted: Scope of the standard and the degree of development of the
nt's home country Degree of development Total Degree of development Total Developed Developming Total Commises Commises 36 est further processing 2 1 3 Total 24 1 6 40</td><td>adjusted: Scope of the standard and the degree of development of the $nt's$ home country
Degree of
development
Development
Development
Development
Development
Development
Development
Development
Development
Development
Development
Development
Development
Development
Development
Development
Development
Development
Development
Development
Development
Development
Development
Development
Development
Development
Development
Development
Development
Development
Development
Development
Development
Development
Development
Development
Development
Development
Development
Development
Development
Development
Development
Development
Development
Development
Development
Development
Development
Development
Development
Development
Development
Development
Development
Development
Development
Development
Development
Development
Development
Development
Development
Development
Development
Development
Development
Development
Development
Development
Development
Development
Development
Development
Development
Development
Development
Development
Development
Development
Development
Development
Development
Development
Development
Development
Development
Development
Development
Development
Development
Development
Development
Development
Development
Development
Development
Development
Development
Development
Development
Development
Development
Development
Development
Development
Development
Development
Development
Development
Development
Development
Development
Development
Development
Development
Development
Development
Development
Development
Development
Development
Development
Development
Development
Development
Development
Development
Development
Developme</td><td>adjusted: Scope of the standard and the degree of development of the
nt's home country Degree of development Total Developed Developming Total Developed Developming Total Commines Commines 36 set turther processing 2 1 3</td><td>of the standard and the degree of development of the
<u>Degree of development</u>
<u>Developed</u>
<u>Countries</u>
ng 21 15 36</td><td>of the standard and the degree of development of the
Degree of development
Developed Development
Commiss Total
and
and
and
and
and
and
and
and</td><td>of the standard and the degree of development of the
Degree of development
Developed Developing Total
Countries Countries</td><td>of the standard and the degree of development of the
Degree of development
Developed Developing Total
Commines Commises</td><td>of the standard and the degree of development of the
Degree of development
Developed Developming Total</td><td></td><td></td><td></td><td></td><td></td><td></td><td></td><td></td><td></td><td></td><td></td><td></td><td></td><td></td><td></td><td></td><td></td><td></td><td></td><td></td><td></td><td></td><td></td><td></td><td></td><td></td><td></td><td></td><td></td><td></td><td></td><td></td><td>who agreed with c) had negative</td><td>who agreed with c) had negative</td><td>of the standard and the degree of development of the</td></th<> | adjusted: Scope of the standard and the degree of development of the
nt's home country Degree of development Total Degree of development Total Developed Developming Total Commises Commises 36 est further processing 2 1 3 Total 24 1 6 40 | adjusted: Scope of the standard and the degree of development of the $nt's$ home country
Degree of
development
Development
Development
Development
Development
Development
Development
Development
Development
Development
Development
Development
Development
Development
Development
Development
Development
Development
Development
Development
Development
Development
Development
Development
Development
Development
Development
Development
Development
Development
Development
Development
Development
Development
Development
Development
Development
Development
Development
Development
Development
Development
Development
Development
Development
Development
Development
Development
Development
Development
Development
Development
Development
Development
Development
Development
Development
Development
Development
Development
Development
Development
Development
Development
Development
Development
Development
Development
Development
Development
Development
Development
Development
Development
Development
Development
Development
Development
Development
Development
Development
Development
Development
Development
Development
Development
Development
Development
Development
Development
Development
Development
Development
Development
Development
Development
Development
Development
Development
Development
Development
Development
Development
Development
Development
Development
Development
Development
Development
Development
Development
Development
Development
Development
Development
Development
Development
Development
Development
Development
Development
Development
Development
Development
Development
Development
Development
Development
Development
Developme | adjusted: Scope of the standard and the degree of development of the
nt's home country Degree of development Total Developed Developming Total Developed Developming Total Commines Commines 36 set turther processing 2 1 3 | of the standard and the degree of development of the
<u>Degree of development</u>
<u>Developed</u>
<u>Countries</u>
ng 21 15 36
 | of the standard and the degree of development of the
Degree of development
Developed Development
Commiss Total
and
and
and
and
and
and
and
and | of the standard and the degree of development of the
Degree of development
Developed Developing Total
Countries Countries | of the standard and the degree of development of the
Degree of development
Developed Developing Total
Commines Commises | of the standard and the degree of development of the
Degree of development
Developed Developming Total

 | | |
 | | |
 | | |
 | | |
 | | |
 | | |
 | | |
 | | |
 | | |
 | | |
 | | | who agreed with c) had negative
 | who agreed with c) had negative | of the standard and the degree of development of the
 | |
| the degree of development of the
$\frac{\text{tereforment}}{\frac{\text{Levelopment}}{2}}$ $\frac{\text{Total}}{2}$ $\frac{\text{Levelopment}}{2}$ $\frac{1}{2}$ $\frac{3}{36}$ $\frac{1}{3}$ $\frac{3}{36}$ $\frac{1}{16}$ $\frac{3}{40}$ $\frac{1}{16}$ $\frac{1}{3}$ $\frac{3}{3}$ $\frac{1}{16}$ $\frac{1}{3}$ \frac
 | the degree of development of the degree of development of the
$\frac{feretopment}{Development}$ Total $\frac{feretopment}{Countres}$ Total $\frac{1.5}{0}$ $\frac{3.6}{1.5}$ $\frac{1.5}{3.6}$ $\frac{3.6}{1.5}$ $\frac{1.5}{3.6}$ $\frac{3.6}{1.5}$ $\frac{1.5}{0}$ $\frac{3.6}{1.5}$ $\frac{1.5}{0}$ $\frac{3.6}{1.5}$ have an expected frequency of less luency less than one so χ^2 is not have an expected frequency of less than one so χ^2 is not $\frac{1.5}{0}$ $\frac{1.5}{0}$ $\frac{1.5}{1.5}$ $\frac{1.5}{2.5}$ $\frac{1.4}{4.5}$ $\frac{1.7}{2.5}$ $\frac{1.4}{4.5}$ $\frac{1.7}{2.5}$ | the degree of development of the degree of development of the degree of development of the $\frac{development}{Development}$ $Total \frac{development}{Countres} Total \frac{Development}{13} Total \\ \frac{15}{20000} \frac{36}{10} \frac{1}{3} \frac{1}{3} \frac{36}{10} have an expected frequency of less uency less than one so \chi^2 is not uency less than one so \chi^2 is not given \chi^2 is not \frac{1}{2} \frac{1}{2}$

 | the degree of development of the degree of development of the
$\begin{array}{c c c c c c c c c c c c c c c c c c c $
 | the degree of development of the
$\frac{\frac{levelopment}{Countries}}{\frac{levelopment}{Countries}}$ $\frac{\frac{levelopment}{Total}}{\frac{1}{2}}$ $\frac{1}{36}$ $\frac{1}{36}$ $\frac{1}{36}$ $\frac{1}{36}$ $\frac{1}{3}$ \frac
 | the degree of development of the
$\frac{levelopment}{Countries}$ Total
$\frac{levelopment}{Countries}$ Total
$\frac{levelopment}{Countries}$ Total
have an expected frequency of less
have an expected frequency of less
have an expected frequency of less
$\frac{1}{16}$ $\frac{3}{40}$
$\frac{1}{16}$ $\frac{1}{40}$ $\frac{1}{23}$
$\frac{1}{23}$ $\frac{23}{14}$ $\frac{1}{23}$ $\frac{23}{23}$
$\frac{1}{14}$ $\frac{23}{23}$ $\frac{1}{23}$ $\frac{23}{23}$ $\frac{1}{23}$ $\frac{1}{23}$ $\frac{23}{23}$ $\frac{1}{23}$ $\frac{1}{23}$ $\frac{23}{23}$ $\frac{1}{23}$ $\frac{1}{23}$ $\frac{23}{23}$ $\frac{1}{23}$ $\frac{1}{23}$ $\frac{1}{23}$ $\frac{23}{23}$ $\frac{1}{23}$ $\frac{1}{$
 | the degree of development of the
the degree of development of the
therefore $\frac{terelopment}{Development}$ Total
$\frac{terelopment}{15}$ $\frac{10}{36}$ $\frac{1}{3}$ $\frac{3}{36}$ $\frac{1}{10}$ $\frac{1}{3}$ $\frac{3}{3}$ $\frac{1}{10}$ $\frac{1}{10}$ $\frac{3}{10}$ $\frac{1}{10}$ $\frac{1}$ | the degree of development of the
<u>treelopment</u> Total <u>Development</u> Total <u>Development</u> Total <u>Development</u> Total <u>Development</u> Total <u>15 36 15 36 15 36 15 36 15 36 15 36 15 36 15 36 15 36 15 36 15 36 15 36 15 36 15 36 15 36 15
36 15 10 10 10 10 10 10 10 1</u> | of less | of the | of less
is not | adjusted: Scope of the standard and the degree of development of the
nt's home country Degree of development Total
Development Development Development Development Development Development Development Development Development Development Development Development Countries 36 eventure processing 2 1 0 1 Total 24 16 40 | adjusted: Scope of the standard and the degree of development of the
nt's home country
<u>Degree of development</u>
<u>Developed</u>
<u>Commires</u>
Commires
21 15 36
es further processing 2 1 15 36
es further processing 2 1 1 3
1 Total 24 16 40
 | adjusted: Scope of the standard and the degree of development of the $nt's$ home country
$\frac{Degree of development}{Developed}$ $\frac{Degree of development}{Developed}$ $\frac{Total}{Developed}$ $\frac{Total}{Countries}$ $\frac{Total}{1}$ $\frac{1}{3}$ $\frac{36}{5}$ est further processing 2 1 15 36 est further processing 2 1 1 3 $\frac{1}{1}$ $\frac{1}{2}$ | adjusted: Scope of the standard and the degree of development of the $nt's$ home country
$Degree of development$ $Total Development Development Total Development Development Total Development \\ Countries & Development \\ Countries & 0 & 0 & 0 \\ evelopment & 0 & 0 $ | of the standard and the degree of development of the
Developed Development Total
Countries Countries 36
ng 21 15 36 | of the standard and the degree of development of the
Degree of development
Developed Developing Total
Commiss Commiss
ag 21 5 36
 | of the standard and the degree of development of the
Degree of development
Developed Developing Total
Countries Countries | of the standard and the degree of development of the
Degree of development
Developed Developing Total
Commines Commines | of the standard and the degree of development of the
Degree of development
Developed Developming Total

 |
 | | |
 | | |
 | |
 | | | |
 | | |
 | | |
 | | |
 | | |
 | | |
 | | |
 | | who agreed with c) had negative | who agreed with c) had negative
 | of the standard and the degree of development of the | |
| the degree of development of the degree of development of the degree of development of the
$\frac{levelopment}{Countres} Total \\ \frac{levelopment}{1.5 3.6} \\ \frac{1.5 3.6}{3.6} \\ \frac{1.5 3.6}{1.5 3.6} \\ \frac{1.5 3.5}{1.5 3.6} \\ 1.$
 | the degree of development of the tereforment $\frac{levelopment}{Development}$ $Total \frac{levelopment}{Downres} Total \frac{Development}{15} \frac{1}{36} \frac{1}{36} have an expected frequency of less uency less than one so \chi^2 is not uency less than one so \chi^2 is not uency less than one so \chi^2 is not \frac{1}{3} \frac{1}{3} \frac{3}{23} \frac{1}{3} \frac{1}{3} \frac{1}{3} \frac{23}{3} \frac{1}{3} \frac{1}$ | the degree of development of the tereforment $\frac{tereforment}{Development}$ $Total \frac{tereforment}{Development} Total \frac{1}{5} \frac{3}{36} have an expected frequency of less uency less than one so \chi^2 is not \frac{1}{5} \frac{1}{23} \frac{1}{23} \frac{23}{23} \frac{1}{23} \frac{1}{24} \frac{1}{44} \frac{4}{44}$

 | the degree of development of the degree of development of the degree of development of the
 | the degree of development of the
$\frac{\frac{levelopment}{Development}}{\frac{levelopment}{2}}$ Total
$\frac{\frac{levelopment}{2}}{\frac{lood}{2}}$ Total
$\frac{lood}{15}$ $\frac{1}{3}$ $\frac{3}{36}$ $\frac{1}{10}$ $\frac{3}{10}$ $\frac{1}{10}$ $\frac{3}{10}$ $\frac{1}{10}$ $\frac{1}{10}$ $\frac{3}{10}$ $\frac{1}{10}$ \frac
 | the degree of development of the
<u>development</u>
<u>development</u>
<u>development</u>
<u>development</u>
<u>development</u>
<u>revelopment</u>
<u>revelopment</u>
<u>revelopment</u>
<u>revelopment</u>
<u>rouped as 'other views'</u>
<u>rouped as 'other
views'</u>
<u>rountes</u>
<u>rountes</u>
<u>rountes</u>
<u>rountes</u>
<u>rountes</u>
<u>rountes</u>
<u>rountes</u>
<u>rountes</u>
<u>rountes</u>
<u>rountes</u>
<u>rountes</u>
<u>rountes</u>
<u>rountes</u>
<u>rountes</u>
<u>rountes</u>
<u>rountes</u>
<u>rountes</u>
<u>rountes</u>
<u>rountes</u>
<u>rountes</u>
<u>rountes</u>
<u>rountes</u>
<u>rountes</u>
<u>rountes</u>
<u>rountes</u>
<u>rountes</u>
<u>rountes</u>
<u>rountes</u>
<u>rountes</u>
<u>rountes</u>
<u>rountes</u>
<u>rountes</u>
<u>rountes</u>
<u>rountes</u>
<u>rountes</u>
<u>rountes</u>
<u>rountes</u>
<u>rountes</u>
<u>rountes</u>
<u>rountes</u>
<u>rountes</u>
<u>rountes</u>
<u>rountes</u>
<u>rountes</u>
<u>rountes</u>
<u>rountes</u>
<u>rountes</u>
<u>rountes</u>
<u>rountes</u>
<u>rountes</u>
<u>rountes</u>
<u>rountes</u>
<u>rountes</u>
<u>rountes</u>
<u>rountes</u>
<u>rountes</u>
<u>rountes</u>
<u>rountes</u>
<u>rountes</u>
<u>rountes</u>
<u>rountes</u>
<u>rountes</u>
<u>rountes</u>
<u>rountes</u>
<u>rountes</u>
<u>rountes</u>
<u>rountes</u>
<u>rountes</u>
<u>rountes</u>
<u>rountes</u>
<u>rountes</u>
<u>rountes</u>
<u>rountes</u>
<u>rountes</u>
<u>rountes</u>
<u>rountes</u>
<u>rountes</u>
<u>rountes</u>
<u>rountes</u>
<u>rountes</u>
<u>rountes</u>
<u>rountes</u>
<u>rountes</u>
<u>rountes</u>
<u>rountes</u>
<u>rountes</u>
<u>rountes</u>
<u>rountes</u>
<u>rountes</u>
<u>rountes</u>
<u>rountes</u>
<u>rountes</u>
<u>rountes</u>
<u>rountes</u>
<u>rountes</u>
<u>rountes</u>
<u>rountes</u>
<u>rountes</u>
<u>rountes</u>
<u>rountes</u>
<u>rountes</u>
<u>rountes</u>
<u>rountes</u>
<u>rountes</u>
<u>rountes</u>
<u>rountes</u>
<u>rountes</u>
<u>rountes</u>
<u>rountes</u>
<u>rountes</u>
<u>rountes</u>
<u>rountes</u>
<u>rountes</u>
<u>rountes</u>
<u>rountes</u>
<u>rountes</u>
<u>rountes</u>
<u>rountes</u>
<u>rountes</u>
<u>rountes</u>
<u>rountes</u>
<u>rountes</u>
<u>rountes</u>
<u>rountes</u>
<u>rountes</u>
<u>rountes</u>
<u>rountes</u>
<u>rountes</u>
<u>rountes</u>
<u>rountes</u>
<u>rountes</u>
<u>rountes</u>
<u>rountes</u>
<u>rountes</u>
<u>rountes</u>
<u>rountes</u>
<u>rountes</u>
<u>rountes</u>
<u>rountes</u>
<u>rountes</u>
<u>rountes</u>
<u>rountes</u>
<u>rountes</u>
<u>rountes</u>
<u>rountes</u>
<u>rountes</u>
<u>rountes</u>
<u>rountes</u>
<u>rount</u> | the degree of development of the
$\frac{\frac{1}{\frac{1}{\frac{1}{\frac{1}{\frac{1}{\frac{1}{\frac{1}{$
 | the degree of development of the
$\frac{\text{terelopment}}{\frac{\text{terelopment}}{Counties}}$ $Total \frac{\frac{\text{terelopment}}{Counties}} Total \frac{1}{Counties} \frac{3}{36} \frac{1}{30} \frac{1}{3} \frac{1}{3} \frac{3}{36} \frac{1}{16} \frac{1}{40} \frac{1}{16} \frac{1}{40} \frac{1}{16} \frac{1}{40} \frac{1}{20} \frac{1}{23} $
 | of the | of less
is not | of the is not | adjusted: Scope of the standard and the degree of development of the nt's home country $\begin{array}{c c} \text{Degree of development} \\ \hline Developed \\ \hline Developed \\ \hline Countries \\ \hline Countries \\ \hline Countries \\ \hline 1 \\ \hline 0 \\ \hline 1 \\ \hline 1 \\ \hline 0 \\ \hline 1 \\ \hline 1 \\ \hline 0 \\ \hline 1 \hline$ | adjusted: Scope of the standard and the degree of development of the
nt's home country Degree of development Total Developed Development Development Total Stattler Development Countrier Countries Stattler Total 1 1 1 0 1 1 Total 24
 | adjusted: Scope of the standard and the degree of development of the nt's home country $\begin{array}{c c} \text{addres further processing} & 2 & 1 & 3 \\ \text{countries} & 2 & 1 & 3 \\ \text{es further processing} & 2 & 1 & 0 & 1 \\ \text{Total} & 2 & 1 & 0 & 1 \\ \text{Total} & 2 & 1 & 0 & 1 \\ \end{array}$ | adjusted: Scope of the standard and the degree of development of the
nt's home country Degree of development Total Development Development Development Development Development Development Development Development Development Development Development Development Countries Total ddress further processing 21 15 2 1 3 est further processing 2 1
 | of the standard and the degree of development of the
<u>Degree of development</u>
<u>Developed</u>
<u>Countries</u>
ng 21 15 36 | of the standard and the degree of development of the
Degree of development
Developed Developing Total
Commises 15 36 | of the standard and the degree of development of the
Degree of development
Developed Developing Total
Countries Countries | of the standard and the degree of development of the
Degree of development
Developed
Commites
Commites
 | of the standard and the degree of development of the
Degree of development
Developed Developming Total

 | |
 | | |
 | | |
 | | |
 | | |
 | | |
 | | |
 | | |
 | | |
 | | |
 | | |
 | who agreed with c) had negative | who agreed with c) had negative | of the standard and the degree of development of the
 | |
| the degree of development of the
$\frac{teretonment}{Development}$ Total
$\frac{teretonment}{Countries}$ Total
$\frac{15}{36}$ $\frac{36}{40}$
have an expected frequency of less
uency less than one so χ^2 is not
have an expected frequency of less
uency less than one so χ^2 is not
$\frac{1}{16}$ $\frac{3}{40}$
$\frac{1}{23}$ $\frac{7}{23}$ $\frac{23}{23}$
$\frac{7}{23}$ $\frac{23}{23}$ $\frac{7}{23}$ $\frac{23}{23}$
wrouped as 'other views'.
$\frac{1}{2}$ $\frac{7}{23}$ $\frac{23}{14}$ $\frac{7}{23}$ $\frac{23}{23}$ $\frac{7}{23}$ $\frac{7}{23}$ $\frac{23}{23}$ $\frac{7}{23}$ $\frac{7}{23}$ $\frac{23}{23}$ $\frac{7}{23}$ $\frac{7}{2}$ $\frac{23}{23}$ $\frac{7}{2}$ $\frac{23}{2}$ $\frac{7}{2}$ $\frac{7}{2}$ $\frac{23}{2}$ $\frac{7}{2}$ $\frac{7}{2}$ $\frac{7}{2}$ $\frac{23}{2}$ $\frac{7}{2}$ $\frac{7}{2}$ $\frac{7}{2}$ $\frac{7}{2}$ $\frac{23}{2}$ $\frac{7}{2}$ $\frac{7}{2}$ $\frac{23}{2}$ $\frac{7}{2}$ \frac
 | the degree of development of the
$\frac{evelopment}{Evelopment}$ Total $\frac{evelopment}{15}$ Total $\frac{Evelopment}{15}$ Total $\frac{1}{16}$ $\frac{3}{40}$ thave an expected frequency of less than one so χ^2 is not there are expected frequency of less under great assets and agricultural espondent's home country $\frac{1}{16}$ $\frac{1}{40}$ $\frac{1}{45}$ $\frac{1}{23}$ $\frac{1}{24}$ $\frac{1}{45}$ $\frac{1}{45}$ $\frac{1}{44}$ $\frac{1}{44}$ $\frac{1}{44}$ | the degree of development of the
$\frac{evelopment}{Evelopment}$ Total $\frac{evelopment}{Evelopment}$ Total $\frac{Evelopment}{Evelopment}$ Total $\frac{1}{16}$ $\frac{3}{36}$ $\frac{1}{16}$ $\frac{3}{40}$ thave an expected frequency of less than one so χ^2 is not there y less than one so χ^2 is not given assets and agricultural espondent's home country $\frac{evelopment}{Evelopment}$ Total $\frac{23}{14}$ $\frac{1}{45}$ $\frac{23}{5}$ there of a surement and the degree of a surement and the degree of $\frac{2dexelopment}{14}$ $\frac{17}{14}$ $\frac{23}{44}$

 | the degree of development of the
<u>threthyment</u> Total
<u>Development</u> Total
<u>Countries</u> Total
<u>Countries</u> 36
15 36
16 40
have an expected frequency of less
uency less than one so χ^2 is not
have an expected frequency of less
uency less than one so χ^2 is not
there are a solution of the set of
<u>restonment</u> Total
<u>countres</u> 1 4 45
rouped as 'other views'.
0.05
Bsurement and the degree of
<u>restonment</u> Total
<u>countres</u> 1 4 45
0.05
Bsurement and the degree of
<u>restonment</u> 1 0 0 1 1 0 0 1 1 0 0 1 1 0 0 1 1 0 0 1 0 0 1 1 0 0 1 1 0 0 1 0 0 1 0 0 1 0
 | the degree of development of the
<u>fireforment</u> Total
<u>Countries</u> Total
<u>Countries</u> Total
<u>Countries</u> 36
1 5 36
1 5 36
1 9 1 3
have an expected frequency of less
nency less than one so χ^2 is not
have an expected frequency of less
nency less than one so χ^2 is not
then one so χ^2 is not
respondent's home country
<u>revelopment</u> Total
<u>Countries</u> 1 4 45
0.05
asurement and the degree of
<u>so thereoforment</u> Total
<u>countries</u> 1 7 23
1 4 45
0.05
asurement and the degree of
<u>so thereoforment</u> Total
<u>countries</u> 1 7 10 10 10 10 10 10 10 10 10 10 10 10 10
 | the degree of development of the
$\frac{\text{teretorpment}}{\text{teretorpment}}$ Total
$\frac{\text{teretorpment}}{\text{Countries}}$ Total
$\frac{1,5}{3,6}$ $\frac{3}{36}$
$\frac{1,5}{1,5}$ $\frac{3}{36}$
$\frac{1,5}{1,5}$ $\frac{3}{3,6}$
$\frac{1,5}{1,5}$ $\frac{3}{3,6}$
$\frac{1,5}{1,5}$ $\frac{3}{3,6}$
$\frac{1,5}{1,5}$ $\frac{3}{3,6}$
$\frac{1,5}{1,5}$ $\frac{3}{3,6}$
$\frac{1,5}{1,5}$ $\frac{3}{3,6}$
$\frac{1,6}{1,5}$ $\frac{1,7}{2,3}$
$\frac{1,4}{2,5}$ $\frac{2,3}{2,5}$
$\frac{1,4}{2,5}$ $\frac{2,3}{2,5}$
$\frac{1,4}{2,5}$ $\frac{2,3}{2,5}$
$\frac{1,4}{2,5}$ $\frac{2,3}{2,5}$
$\frac{1,4}{2,5}$ $\frac{2,3}{2,5}$
$\frac{1,4}{2,5}$ $\frac{2,3}{2,5}$
$\frac{1,4}{2,5}$ $\frac{2,3}{2,5}$ $\frac{1,7}{2,5}$ $\frac{2,17}{2,5}$ $\frac{2,17}{2$
 | the degree of development of the
<u>tevelopment</u> Total <u>Total</u> Total <u>tevelopment</u> Total <u>Countries</u> 36
<u>15 36</u>
<u>15 36</u>
<u>15 36</u>
<u>15 36</u>
<u>15 36</u>
<u>15 36</u>
<u>16 40</u>
have an expected frequency of less than one so χ^2 is not thave an expected frequency of less than one so χ^2 is not there y less than one so χ^2 is not there y less than one so χ^2 is not the term $\frac{13}{2}$ $\frac{1}{2}$ $\frac{1}{2}$ $\frac{2}{2}$ $\frac{1}{2}$ $\frac{5}{2}$ $\frac{1}{1}$ $\frac{1}{2}$ $\frac{5}{2}$ $\frac{1}{1}$ $\frac{1}{2}$ $\frac{5}{2}$ $\frac{1}{1}$ $\frac{1}{2}$ $\frac{5}{2}$ $\frac{1}{2}$ $\frac{1}{2}$ $\frac{5}{2}$ $\frac{1}{2}$ $\frac{1}{2}$ $\frac{5}{2}$ $\frac{1}{2}$ $\frac{5}{2}$ $\frac{1}{2}$ $\frac{5}{2}$ $\frac{1}{2}$ | the degree of development of the
$\frac{\text{development}}{\frac{\text{development}}{15}}$ $Total \\ \frac{\text{development}}{2 counties}$ $Total \\ \frac{1}{2}$ $\frac{3}{36}$ $\frac{1}{3}$ $\frac{3}{36}$ $\frac{1}{3}$ $\frac{3}{36}$ $\frac{1}{3}$ $\frac{1}{3}$ $\frac{3}{3}$ $\frac{1}{3}$ $\frac{1}{3}$ $\frac{1}{3}$ $\frac{2}{3}$ $\frac{1}{3}$ $\frac{1}{3}$ $\frac{1}{3}$ $\frac{2}{3}$ $\frac{1}{3}$ $\frac{1}{$
 | of less
is not | of the | of the liss not | adjusted: Scope of the standard and the degree of development of thent's home country $Degree of developmentDevelopment$
 | adjusted: Scope of the standard and the degree of development of the nt's home country Degree of development Total Development Development Development Total Commises 36 evelopment 1 Commises 36 evelopment 1 Total 2 Total 24 Total 24 | adjusted: Scope of the standard and the degree of development of the $nt's$ home country
$\begin{array}{c c} nt's home country \\ \hline Degree of development \\ \hline Development \\ \hline Development \\ \hline Countries \\ \hline Countries \\ \hline Countries \\ \hline Countries \\ \hline 1 \\ 1$ | adjusted: Scope of the standard and the degree of development of the nt's home country $\begin{array}{c c c c c c c c c c c c c c c c c c c $
 | of the standard and the degree of development of the
Developed development
Countries Countries Total
a 21 15 36 | of the standard and the degree of development of the
<u>Degree of development</u>
<u>Development</u>
<u>Countries</u>
ng 21 15 36 | of the standard and the degree of development of the
<u>Degree of development</u>
<u>Developed</u>
<u>Countries</u>
<u>Countries</u> | of the standard and the degree of development of the
Degree of development
Development
Commises
Commises
 | of the standard and the degree of development of the
Degree of development
Developed Developming Total

 | |
 | | |
 | | |
 | | |
 | | |
 | | |
 | | |
 | | |
 | | |
 | | |
 | | |
 | who agreed with c) had negative | who agreed with c) had negative | of the standard and the degree of development of the
 | |
| the degree of development of the
<u>tevelopment</u> Total
<u>Countries</u> Total
<u>Countries</u> 36
1 3 36
1 4 40
Countries
Total
<u>Countries</u> Total
<u>Countries</u> Total
<u>Countries</u> Total
<u>Countries</u> Total
<u>Countries</u> Total
<u>Countries</u> Total
<u>Countries</u> Total
<u>Countries</u> 17 32 3
1 4 45
1 4 45
1 1 4 45
1 1 2 23 3
1 1 2 23 3
1 2 23 1 1 2 2 3 3 1 1 1 1 1 1 1 1 1 1 1
 | the degree of development of the
tereforment from the degree of development of the
tereformer from the second from the second from the second se | the degree of development of the
tereforment Total
Total Development Total
Total Development Total
Total Development Total
thave an expected frequency of less
have an expected frequency of less
for a bare for a bare to
for a bare to bare to
for a bare to bare to bare to
for a bare to

 | the degree of development of the
$\frac{evelopment}{Countries}$ Total
$\frac{evelopment}{15 36}$ Total
$\frac{Development}{16}$ Total
have an expected frequency of less
uency less than one so χ^2 is not
have an expected frequency of less
uency less than one so χ^2 is not
$\frac{1}{16}$ $\frac{3}{10}$ $\frac{1}{10}$ $\frac{3}{10}$ $\frac{1}{10}$ $\frac{1}{10}$ $\frac{23}{10}$ $\frac{1}{10}$ $\frac{23}{10}$ $\frac{1}{10}$ $\frac{23}{10}$ $\frac{1}{10}$ $\frac{1}{10}$ $\frac{23}{10}$ $\frac{1}{10}$
 | the degree of development of the
$\frac{\frac{\frac{\frac{1}{\frac{1}{\frac{1}{\frac{1}{\frac{1}{\frac{1}{1$
 | the degree of development of the
<u>first forment</u> Total <u>Evelopment</u> Total <u>Evelopment</u> Total <u>Evelopment</u> Total <u>15 36</u>
<u>is 36 10</u>
<u>is 36 10</u>
<u>is 36 10</u>
have an expected frequency of less than one so χ^2 is not thave an expected frequency of less than one so χ^2 is not <u>1 1 3 2000 test point</u> Total <u>espondent's home country</u> <u>reteriopment</u> Total <u>Countries</u> <u>23 11 23 11 23 11 23 11 23 11 23 11 12 23 11 13 23 11 13 23 11 13
11 13 </u> | the degree of development of the
<u>ferelopment</u> Total <u>Total</u> <u>15 36</u> <u>36</u> <u>16 40</u> <u>16 40</u> <u>16 40</u> <u>16 16 40</u> <u>17 3.5 36} <u>17 3.5 36} <u>17 3.5 36} <u>17 2.5 36} <u>14 4.5 5</u> <u>17 2.5 14 4.5 5</u> <u>17 5.5 16 0.05</u> <u>Burenom</u> <u>Total</u> <u>Countries</u> <u>Total</u> <u>Countries</u> <u>Total</u> <u>Countries</u> <u>7 5.5 17 5.5 17 5.5 10.05 5 17 5.5 17
5.5 17 5.5 17 5.5 17 5.5 17 5.5 17 5.5 17 5.5 17 5.5 17 5.5 17 5.5 17 5.5 17 5.5 17 5.5 17 5.5 17 5.5 17 5.5 17 5.5 17 5.5 17 5.5 </u></u></u></u></u> | the degree of development of the
<u>tevelopment</u> Total <u>Total</u> <u>Total</u> <u>tevelopment</u> Total <u>Countries</u> 36
<u>tevelopment</u> 15 36
<u>15 36</u>
<u>15 36</u>
<u>15 36</u>
<u>16 40</u>
<u>10 13</u>
<u>15 36</u>
<u>15 36</u>
<u>15 36</u>
<u>15 36</u>
<u>16 40</u>
<u>13 3</u>
<u>13 36</u>
<u>15 36</u>
<u>15 36</u>
<u>16 40</u>
<u>17 32</u>
<u>14 45</u>
<u>17 23</u>
<u>14 45</u>
<u>17 23</u>
<u>14 45</u>
<u>17 23</u>
<u>14 45</u>
<u>17 23</u>
<u>17 23</u>
<u>17 23</u>
<u>17 23</u>
<u>18 countries</u>
<u>19 45</u>
<u>19 45</u>
<u>10 35</u>
<u>11 23</u>
<u>11 45</u>
<u>11 45</u>
<u>12 33</u>
<u>12 123</u>
<u>14 45</u>
<u>13 75</u>
<u>14 45</u>
<u>15 15</u>
<u>16 45</u>
<u>17 123</u>
<u>17 23</u>
<u>16 455</u>
<u>17 23</u>
<u>17 23</u>
<u>17 23</u>
<u>17 23</u>
<u>18 countries</u>
<u>19 655</u>
<u>19 655</u>
<u>19 655</u>
<u>19 655</u>
<u>19 655</u>
<u>10 655</u>
<u>10 655</u>
<u>11 7055</u>
<u>5 7 17</u>
<u>5 5 117</u>
<u>5 5 117}</u>
<u>5 5 117}
<u>5 5 117}</u>
<u>5 5 5 117}
<u>5 5 </u></u></u></u></u></u></u></u></u></u></u></u></u></u></u></u></u></u></u>
 | of less | of the is not | of less is not | adjusted: Scope of the standard and the degree of development of the nt's home country Degree of development Developed Development Developed Countries Countries Countries address further processing 21 1 0 1 3 Total 24 1 0
 | adjusted: Scope of the standard and the degree of development of the nt's home country Degree of development Total Developed Development Commines Commines Commines Commines address further processing 21 1 3 eveloped 1 Total 2 1 3 1 1 1 1 1 1 1 1 | adjusted: Scope of the standard and the degree of development of the nt's home country Degree of development Total Development Total Comminer Comminer Comminer 15 est further processing 2 1 3 Total 1
 | adjusted: Scope of the standard and the degree of development of the it's home country Degree of development Total Developed Development Total Countries Countries 36 set further processing 2 1 3 | of the standard and the degree of development of the
<u>Degree of development</u>
<u>Developed</u>
<u>Countries</u>
ng 21 15 36 | of the standard and the degree of development of the
Degree of development
Developed Developing Total
Countries Countries 36
ng 21 15 36 | of the standard and the degree of development of the
<u>Degree of development</u>
<u>Developed</u>
<u>Countries</u>
<u>Countries</u>
 | of the standard and the degree of development of the
Degree of development
Developed Developing Total
Commitee Commitee | of the standard and the degree of development of the
<u>Degree of development</u>
<u>Developed</u>
<u>Developed</u>
<u>Developed</u>
<u>Developed</u>
<u>Developed</u>
<u>Developed</u>

 |
 | | |
 | | |
 | | |
 | | |
 | | |
 | | |
 | | |
 | | |
 | | |
 | | |
 | | who agreed with c) had negative | who agreed with c) had negative
 | of the standard and the degree of development of the | |
| the degree of development of the
$\frac{\text{tereforment}}{\text{tereforming}}$ Total
$\frac{\text{tereforment}}{\text{tountres}}$ $\frac{\text{Total}}{36}$
$\frac{1}{15}$ $\frac{3}{36}$
$\frac{1}{16}$ $\frac{1}{9}$ $\frac{3}{10}$
have an expected frequency of less
$\frac{1}{16}$ $\frac{1}{16}$ $\frac{3}{10}$
have an expected frequency of less
$\frac{1}{16}$ $\frac{1}{16}$ $\frac{3}{10}$
$\frac{1}{16}$ $\frac{1}{16}$ $\frac{23}{110}$
$\frac{1}{16}$ $\frac{1}{16}$ $\frac{1}{16}$
$\frac{1}{16}$ $\frac{1}{16}$ $\frac{1}{16}$
$\frac{1}{16}$ $\frac{1}{16}$
 | the degree of development of the
$\frac{\text{development}}{\text{development}}$ $Total \frac{\text{development}}{15} Total \frac{15}{15} \frac{36}{36} \frac{1}{1} \frac{1}{3} \frac{1}{3}$ | the degree of development of the
$\frac{\text{development}}{\text{development}}$ Total
$\frac{\text{development}}{\text{Development}}$ Total
$\frac{15}{\text{Countres}}$ $\frac{36}{36}$ $\frac{1}{3}$ $\frac{1}{3}$ $\frac{3}{3}$ $\frac{1}{1}$ $\frac{1}{3}$ $\frac{3}{3}$ $\frac{1}{1}$ $\frac{1}{3}$ $\frac{3}{2}$ $\frac{1}{1}$ $\frac{1}{2}$ $\frac{1}{2}$ $\frac{2}{2}$ $\frac{1}{2}$

 | the degree of development of the
$\frac{\text{tereforment}}{\text{tereforming}}$ Total
$\frac{\text{tereforment}}{\text{torustries}}$ $\frac{1}{36}$ $\frac{1}{36}$ $\frac{1}{36}$ $\frac{1}{16}$ $\frac{1}{36}$ $\frac{1}{36}$ $\frac{1}{36}$ $\frac{1}{16}$ $\frac{1}{36}$ $\frac{1}{36}$ $\frac{1}{16}$ $\frac{1}{36}$ $\frac{1}{$
 | the degree of development of the
tereforment Total
tereformer Total
$\frac{tereforment}{Total}$ Total
$\frac{15}{16}$ $\frac{3}{36}$
$\frac{1}{16}$ $\frac{1}{3}$ $\frac{3}{36}$
have an expected frequency of less
have an expected frequency of less
have an expected frequency of less
uency less than one so χ^2 is not
$\frac{1}{16}$ $\frac{1}{23}$ 1
 | the degree of development of the
$\frac{\frac{evelopment}{Eevelopment} Total \\ \frac{\frac{evelopment}{Developming} Total \\ \frac{15 36}{2000} \\ \frac{1}{16} \frac{3}{40} \\ \frac{1}{16} \frac{3}{40} \\ \frac{1}{16} \frac{3}{21} \\ \frac{1}{21} \frac{2}{22} \\ \frac{1}{23} \frac{2}{23} \\ \frac{1}{2} \frac{2}{2} $
 | the degree of development of the
<u>tereforment</u> Total
<u>Development</u> Total
<u>Countries</u> Total
<u>Development</u>
have an expected frequency of less
uency less than one so χ^2 is not
have an expected frequency of less
uency less than one so χ^2 is not
uency less than one so χ^2 is not
<u>uency less than one so χ^2 is not
<u>tereforment</u> Total
<u>Development</u> Total
<u>Development</u> Total
<u>Countries</u>
0.05
Buretent and the degree of
<u>of development</u> Total
<u>Countries</u> Total
<u>Countries</u>
<u>Countries</u>
<u>Countries</u>
<u>Countries</u>
<u>Countries</u>
<u>Countries</u>
<u>Countries</u>
<u>Countries</u>
<u>Countries</u>
<u>Countries</u>
<u>Countries</u>
<u>Countries</u>
<u>Countries</u>
<u>Countries</u>
<u>Countries</u>
<u>Countries</u>
<u>Countries</u>
<u>Countries</u>
<u>Countries</u>
<u>Countries</u>
<u>Countries</u>
<u>Countries</u>
<u>Countries</u>
<u>Countries</u>
<u>Countries</u>
<u>Countries</u>
<u>Countries</u>
<u>Countries</u>
<u>Countries</u>
<u>Countries</u>
<u>Countries</u>
<u>Countries</u>
<u>Countries</u>
<u>Countries</u>
<u>Countries</u>
<u>Countries</u>
<u>Countries</u>
<u>Countries</u>
<u>Countries</u>
<u>Countries</u>
<u>Countries</u>
<u>Countries</u>
<u>Countries</u>
<u>Countries</u>
<u>Countries</u>
<u>Countries</u>
<u>Countries</u>
<u>Countries</u>
<u>Countries</u>
<u>Countries</u>
<u>C</u></u>
 | the degree of development of the
<u>terelopment</u> Total <u>Total Development</u> Total <u>Development</u> Total <u>total Development</u> Total <u>15 36</u>
<u>15 36</u>
<u>15 36</u>
<u>16 40</u>
<u>16 40</u>
<u>16 13</u>
<u>16 40</u>
<u>16 40</u>
<u>16 40</u>
<u>16 40</u>
<u>17 33</u>
<u>17 33</u>
<u>17 133</u>
<u>17 23</u>
<u>17 23</u>
<u>18 countries</u>
<u>17 23</u>
<u>18 countries</u>
<u>19 25</u>
<u>19 45</u>
<u>19 45</u>
<u>10 5</u>
<u>10 15</u>
<u>10 15</u>
<u>11 35</u>
<u>11 3</u> | of less | of the is not | of less | adjusted: Scope of the standard and the degree of development of the
nt's home country Degree of development Total Developed Developming Total Developed Developming Total Commiser Commises 36 set further processing 2 1 1 Total 24 1 6 40
 | adjusted: Scope of the standard and the degree of development of the nt's home country Degree of development Total Developed Development Total Countries Countries 36 eveloped 1 3 contries 1 3 turther processing 24 16 40 | adjusted: Scope of the standard and the degree of development of the nt's home country Degree of development Total Development Total Commines Commines Adress further processing 2 1 1 2 1 1 3 1 1
 | adjusted: Scope of the standard and the degree of development of the
nt's home country Degree of development Total Developed Development Total Developed Development Total Commises Commises 36 ddress further processing 2 1 3 | of the standard and the degree of development of the
<u>Degree of development</u>
<u>Developed</u>
<u>Countries</u>
ng 21 15 36 | of the standard and the degree of development of the
<u>Degree of development</u>
<u>Developed</u>
<u>Countries</u>
ng 21 15 36
 | of the standard and the degree of development of the
<u>Degree of development</u>
<u>Developed</u>
<u>Commines</u>
<u>Commines</u> | of the standard and the degree of development of the
Degree of development
Developed Developing Total
Commities Commises | of the standard and the degree of development of the
<u> Degree of development</u> Development Development Development Development

 | | | |
 | | |
 | | |
 | | |
 | | |
 | | |
 | | | |
 | | |
 | |
 | | |
 | | | who agreed with c) had negative
 | who agreed with c) had negative | who agreed with c) had negative of the | |
| the degree of development of the
$\frac{\text{development}}{\text{development}}$ Total
$\frac{\text{development}}{\text{Development}}$ Total
$\frac{15}{16}$ $\frac{3}{36}$
$\frac{1}{16}$ $\frac{3}{40}$
have an expected frequency of less
$\frac{1}{16}$ $\frac{3}{16}$ $\frac{1}{16}$ $\frac{3}{16}$
$\frac{1}{16}$ $\frac{1}{16}$ $\frac{3}{16}$
$\frac{1}{16}$ $\frac{1}{16}$ $\frac{1}{$
 | the degree of development of the
the degree of development of the
thereforment
$\frac{tereforment}{Development}$ Total
$\frac{1}{15}$ $\frac{3}{36}$ $\frac{1}{30}$ $\frac{1}{16}$ $\frac{1}{40}$ $\frac{3}{16}$ $\frac{1}{16}$ $\frac{3}{40}$ $\frac{1}{16}$ $\frac{1}{16}$ $\frac{3}{40}$ $\frac{1}{12}$ $\frac{1}{12}$ $\frac{2}{23}$ $\frac{1}{14}$ $\frac{2}{45}$ $\frac{1}{12}$ $\frac{1}{12}$ $\frac{2}{23}$ $\frac{1}{12}$ $\frac{1}{12}$ $\frac{1}{12}$ $\frac{2}{23}$ $\frac{1}{12}$ $\frac{1}{12}$ $\frac{1}{23}$ $\frac{1}{12}$ $\frac{1}{12}$ $\frac{1}{23}$ $\frac{1}{12}$ $\frac{1}{12$ | the degree of development of the
$\frac{\frac{\frac{1}{\frac{1}{\frac{1}{\frac{1}{\frac{1}{\frac{1}{\frac{1}{$

 | the degree of development of the
$\frac{\text{development}}{\text{development}}$ Total
$\frac{\text{development}}{\text{Development}}$ Total
$\frac{15}{\text{Countres}}$ $\frac{36}{36}$
$\frac{1}{16}$ $\frac{3}{40}$
have an expected frequency of less
$\frac{1}{16}$ $\frac{3}{2}$ $\frac{1}{2}$ $\frac{3}{2}$ is not
$\frac{1}{16}$ $\frac{2}{2}$ $\frac{1}{2}$ $\frac{1}{2}$ $\frac{1}{2}$ $\frac{2}{2}$ $\frac{1}{2}$ $\frac{1}{2}$ $\frac{1}{2}$ $\frac{2}{2}$ $\frac{1}{2}$ $\frac{1}$
 | the degree of development of the
$\frac{\frac{\frac{\frac{1}{\frac{1}{\frac{1}{\frac{1}{\frac{1}{\frac{1}{1$
 | the degree of development of the
terelopment $Total$ $Total Total \\ Developming \\ Total \\ Countries \\ Countries \\ Uency less than one so \chi^2 is nothave an expected frequency of lessuency less than one so \chi^2 is nothave an expected frequency of lessuency less than one so \chi^2 is notuency less than one so \chi^2 is not\frac{1}{16} \frac{1}{4} \frac{3}{45}respondent's home countryteretopment Total \\ Countries \\ Countries \\ 0.05 \\ Bsurement and the degree of \frac{af development}{Countries} Total \\ Countries \\ 0.05 \\ Bsurement and the degree of \\ 0.05 \\
0.05 \\ 0.0$ | the degree of development of the
terelopment $Total$ $Total Development Total Total Development Total 15 36 15 36 15 36 15 36 15 36 15 15 36 15 15 36 15 15 36 15 15 36 16 16 16 10 16 10 10 10 10 10 10 10 10$
 | the degree of development of the
<u>tevelopment</u> Total
<u>Development</u> Total
<u>Development</u> Total
<u>Development</u> Total
<u>15336</u>
<u>1640</u>
<u>15336</u>
<u>15336</u>
<u>15336</u>
<u>15336</u>
<u>15336</u>
<u>15336</u>
<u>15336</u>
<u>15336</u>
<u>15336</u>
<u>15336</u>
<u>15336</u>
<u>15336</u>
<u>15336</u>
<u>15336</u>
<u>15336</u>
<u>15336</u>
<u>15336</u>
<u>15336</u>
<u>15336</u>
<u>15336</u>
<u>15336</u>
<u>13366</u>
<u>13366</u>
<u>13366</u>
<u>13336</u>
<u>133536</u>
<u>13366</u>
<u>13366</u>
<u>133536</u>
<u>13366</u>
<u>13366</u>
<u>13366</u>
<u>13366</u>
<u>13366</u>
<u>13366</u>
<u>13366</u>
<u>13366</u>
<u>13366</u>
<u>13366</u>
<u>13366</u>
<u>13366</u>
<u>13366</u>
<u>13366</u>
<u>13366</u>
<u>13366</u>
<u>13366</u>
<u>13366</u>
<u>13366</u>
<u>13366</u>
<u>13366</u>
<u>13366</u>
<u>13366</u>
<u>13366</u>
<u>13366</u>
<u>13366</u>
<u>13366</u>
<u>13366</u>
<u>13366</u>
<u>13366</u>
<u>13366</u>
<u>13366</u>
<u>13366</u>
<u>13366</u>
<u>13366</u>
<u>13366</u>
<u>13366</u>
<u>13366</u>
<u>13366</u>
<u>13366</u>
<u>13366</u>
<u>13366</u>
<u>13366</u>
<u>13366</u>
<u>13366</u>
<u>13366</u>
<u>13366</u>
<u>13366</u>
<u>13366</u>
<u>13366</u>
<u>134666</u>
<u>13766</u>
<u>137666</u>
<u>137666</u>
<u>137666</u>
<u>1376666</u>
<u>1376666600000000000000000000000000000000</u>
 | of less
is not | of the list of the | of less
is not | adjusted: Scope of the standard and the degree of development of the
nt's home country Degree of development Total Degree of development Total Developed Developing Total Commites Countries 36 eveloped 2 1 3 eveloped 2 1 3 Countries 2 1 3 Countries 2 1 3 Countries 2 1 3 Cotal 2 1 3 Cotal 2 40 1 | adjusted: Scope of the standard and the degree of development of the
nt's home country Degree of development Total Developed Development Developed Development Commises Commises Starther processing 21 1
 3 Control 1 Control 0 In their processing 24 1 1 Total 24 | adjusted: Scope of the standard and the degree of development of the it's home country Degree of development Total Development Development Countrier Countries Countrier Countries starther processing 2 1 3 cost 1 | adjusted: Scope of the standard and the degree of development of the nt 's home country $\frac{Degree of development}{Developed}$ $Total \frac{Developed}{Countries} Total \frac{Developed}{Countries} Total \frac{Outon
free}{Countries} \frac{36}{5000000000000000000000000000000000000$ | of the standard and the degree of development of the
<u>Degree of development</u>
<u>Developed</u>
<u>Countries</u>
ng 21 15 36 | of the standard and the degree of development of the
<u>Degree of development</u>
<u>Developed</u>
<u>Countries</u>
ng 21 15 36 | of the standard and the degree of development of the
Degree of development
Developed Developing Total
Countries Countries
 | of the standard and the degree of development of the
Degree of development
Developed Developing Total
Commitien Commitien | of the standard and the degree of development of the
Degree of development
Developed Developming Total

 |
 | | | |
 | | |
 | | |
 | | |
 | | |
 | | |
 | | | |
 | | |
 | |
 | | |
 | | WIN ABLEEN WINI C) HAN INCARING | WIN ABLEEN WINI C) HAN INCARING
 | of the standard and the degree of development of the | |
| the degree of development of the
$\frac{levelopment}{Development}$ Total
$\frac{levelopment}{Countries}$ Total
$\frac{1}{15}$ $\frac{3}{36}$ $\frac{1}{36}$ $\frac{1}{16}$
 | the degree of development of the
$\frac{tevelopment}{Countries}$ Total
$\frac{Development}{Countries}$ Total
$\frac{1}{1}$ $\frac{3}{36}$ $\frac{3}{36}$ $\frac{1}{3}$ $\frac{1}{3}$ $\frac{1}{3}$ $\frac{3}{16}$ $\frac{1}{16}$ $\frac{1}{16}$ $\frac{3}{10}$ $\frac{1}{16}$ $\frac{3}{10}$ $\frac{1}{16}$ $\frac{1}{23}$ $\frac{3}{23}$ $\frac{1}{23}$ $\frac{1}{$ | the degree of development of the
$\frac{\frac{levelopment}{Levelopment}}{\frac{Levelopment}{15}}$ Total
$\frac{\frac{levelopment}{2}}{\frac{15}{2000}}$ Total
$\frac{1}{10}$ $\frac{3}{10}$ $\frac{3}{10}$ $\frac{1}{10}$ $\frac{3}{10}$ $\frac{1}{10}$ \frac

 | the degree of development of the
$\frac{\frac{\frac{1}{\frac{1}{\frac{1}{\frac{1}{\frac{1}{\frac{1}{\frac{1}{$
 | the degree of development of the
$\frac{\frac{\frac{1}{\frac{1}{\frac{1}{\frac{1}{\frac{1}{\frac{1}{\frac{1}{$
 | the degree of development of the
terelopment
$\frac{\text{terelopment}}{\text{Levelopment}}$ Total
$\frac{\text{Levelopment}}{\text{Levelopment}}$ Total
$\frac{15}{16}$ $\frac{3}{36}$ $\frac{1}{10}$ $\frac{3}{10}$ $\frac{1}{16}$ $\frac{3}{10}$ $\frac{1}{16}$ $\frac{3}{10}$ $\frac{1}{16}$ $\frac{1}{16}$ $\frac{3}{10}$ $\frac{1}{16}$ $\frac{1}{16}$ $\frac{3}{10}$ $\frac{1}{16}$ 1
 | the degree of development of the
tevelopment
tevelopment
Total
Total
Countries
Countries
15 36 10 15 36 10 10 10 10 10 10 10 10
 | the degree of development of the
terelopment Total
$\frac{\text{terelopment}}{100000000000000000000000000000000000$ | of less | of less
 | of less
is not | adjusted: Scope of the standard and the degree of development of thent's home countryDegree of developmentDegree of developmentDefentionDefeni | adjusted: Scope of the standard and the degree of development of the
nt's home country Degree of development Total Degree of development Total Developed Developing Total Commises Commises 36 est further processing 2 1 3 Total 24 16 40
 | adjusted: Scope of the standard and the degree of development of the $nt's$ home country
Degree of development $Development$ | adjusted: Scope of the standard and the degree of development of the
nt's home country Degree of development Total Degree of development Total Developed Developming Total Commises Commises 36 set turber processing 2 1 3 2 1 0 1 3 | of the standard and the degree of development of the Degree of development Total Developed Development
 Countries Countries ng 21 15 | of the standard and the degree of development of the
Degree of development
Developed Developming Total
Countries Countries
at 21 15 36 | of the standard and the degree of development of the
Degree of development
Developed Developming Total
Countries Countries | of the standard and the degree of development of the
Degree of development
Developed Developing Total
Commines Commises
 | of the standard and the degree of development of the
Degree of development
Developed Developming Total

 | |
 | | | |
 | | |
 | | |
 | | |
 | | |
 | | |
 | | | |
 | | |
 | |
 | | |
 | | | of the standard and the degree of development of the
 | |
| the degree of development of the
$\frac{\frac{levelopment}{Countries}}{\frac{levelopment}{Countries}}$ $\frac{1}{36}$ $\frac{1}{3}$ $\frac{1}{36}$ $\frac{1}{16}$ $\frac{1}{16}$ $\frac{1}{40}$ have an expected frequency of less
have an expected frequency of less
here an expected frequency
here an expected frequency
h
 | the degree of development of the
$\frac{feretonment}{Countres}$ Total
$\frac{Development}{Countres}$ Total
$\frac{1}{1}$ $\frac{3}{3}$ $\frac{1}{3}$ | the degree of development of the
$\frac{\frac{levelopment}{Countries}}{\frac{levelopment}{Countries}}$ Total
$\frac{\frac{levelopment}{Countries}}{\frac{15}{3.66}}$ Total
$\frac{1}{16}$ $\frac{3}{40}$
have an expected frequency of less
uency less than one so χ^2 is not
there are expected frequency of less
uency less than one so χ^2 is not
$\frac{1}{16}$ $\frac{1}{40}$ $\frac{1}{45}$
$\frac{1}{12}$ $\frac{22}{23}$ $\frac{1}{14}$ $\frac{22}{45}$
$\frac{1}{14}$ $\frac{22}{45}$
$\frac{1}{14}$ $\frac{1}{44}$ $\frac{1}{44}$
$\frac{1}{14}$ $\frac{1}{44}$ $\frac{1}{44}$

 | the degree of development of the
$\frac{\frac{levelopment}{Countries}}{\frac{levelopment}{Countries}}$ $\frac{1}{36}$ $\frac{1}{3}$ $\frac{3}{36}$
$\frac{1}{16}$ $\frac{1}{3}$ $\frac{3}{36}$ $\frac{1}{16}$ $\frac{1}{40}$ have an expected frequency of less
have an expected frequency of less
uency less than one so χ^2 is not
there are a supportent's home country
$\frac{1}{16}$ $\frac{1}{23}$ $\frac{1}{23}$ $\frac{1}{23}$ $\frac{1}{23}$ $\frac{1}{2}$ $\frac{1}{23}$ $\frac{1}{2}$
 | the degree of development of the
<u>tevelopment</u> Total
<u>Development</u> Total
<u>Development</u> Total
<u>Countries</u> Total
<u>Countries</u> 36
15 36
have an expected frequency of less
have an expected frequency of less
total <u>16 40</u>
<u>14 45</u>
0.05
asurement and the degree of
<u>countries</u> Total
<u>Countries</u> Total
<u>countries</u> <u>17 8 17</u>
<u>14 45</u>
1 44 44
1 10 01 10 10 10 10 10 10 10 10 10 10 10
 | the degree of development of the
the degree of development of the
the elopment Total Total
$\frac{1}{\frac{1}{2} - \frac{1}{3}} = \frac{3}{36}$
$\frac{1}{15} - \frac{1}{3} = \frac{3}{3}$
have an expected frequency of less
have an expected frequency of less
have an expected frequency of less
$\frac{1}{16} - \frac{1}{40}$
the elopment Total
$\frac{1}{23} - \frac{1}{45}$
$\frac{1}{23} - \frac{1}{45}$
$\frac{1}{2} - \frac{1}{45}$
 | the degree of development of the
the degree of development of the
the elopment for the
the elopment for the form of the
the formula form of the
the formula form form of the
the formula form of the
the formula form of the
the form of the form of
the form o
 | the degree of development of the
the degree of development of the
the telepinent Total
Development Total
Countries 36 15 36 15 15 36 15 15 36 15 15 36 15 15 36 15 15 36 15 15 36 15 15 36 15 15 15 15 15 15 15 15 | of less | of less | of less
is not
 | adjusted: Scope of the standard and the degree of development of the
nt's home country Degree of development Total Development Development Development Development Development Development Development Development Development Development Countries Countries Countries 36 eventuer processing 2 1 0 1 Total 24 16 40 | adjusted: Scope of the standard and the degree of development of the $nt's$ home country
$D_{egree of development}$ $Total$ $D_{erelopmen}$ $Total$ $Total$ $D_{erelopmen}$ $Total$ $Total$ $D_{erelopmen}$ $Total$ $Total$ $D_{erelopmen}$ $Total$ $D_{erelopmen}$ $Total$ $D_{erelopment}$ $Total$ $D_{erelopment}$ $Total$ $D_{erelopment}$ $Total$ $D_{erelopment}$ $Total$ $D_{erelopment}$ $Total$ $D_{erelopment}$ $D_{erelopment}$ $D_{erelopment}$ $Total$ $D_{erelopment}$ $D_{erelopment}$ $Total$ $D_{erelopment}$ $D_$
 | adjusted: Scope of the standard and the degree of development of the $nt's$ home country
Degree of development $Developed$ $Developed$ $Developing$ $Total$ $Commiss$ $Commiss$ $Commiss$ $1 5 36$ eventual there processing $2 1 15 36$ eventual $1 - 0 - 15$ $1 - 15$ $1 - 15$ | adjusted: Scope of the standard and the degree of development of the $nt's$ home country
Degree of development $Development$ $Development$ $Development$ $Downines$ $Total$ $Downines$ $Total$ $Countries$ $Total$ $Countries$ $1 	 15 	 36$ eventuer processing 	 2 	 1 	 1 	 3 eventues further processing 	 2 	 1 	 1 	 0 	 1 | of the standard and the degree of development of the
Degree of development
Developed Developing Total
Countries Countries 36
ng 21 15 36
 | of the standard and the degree of development of the
Degree of development
Developed Developing Total
Commiss Commiss 36 | of the standard and the degree of development of the
Degree of development
Developed Developing Total
Countries Countries | of the standard and the degree of development of the
Degree of development
Developed Developing Total
Commines Commines
 | of the standard and the degree of development of the
Degree of development
Developed Developing Total

 | |
 | | | |
 | | |
 | | |
 | | |
 | | | |
 | | |
 | | |
 | | |
 | | |
 | |
 | | | of the standard and the degree of development of the
 | |
| the degree of development of the
$\frac{\text{terelopment}}{\text{terelopment}}$ $Total \frac{\text{terelopment}}{\text{countries}} Total \frac{15 36}{\text{countries}} \frac{1}{3} \frac{3}{36} \frac{1}{16} \frac{1}{3} \frac{3}{36} \frac{1}{16} \frac{1}{3} $
 | the degree of development of the
$\frac{\text{development}}{\frac{\text{development}}{15}}$ $Total \frac{\text{development}}{15} Total \\ \frac{15}{36} \frac{36}{36} \frac{1}{13} \frac{1}{36} \frac{1}{16} \frac{1}{16} \frac{1}{40} have an expected frequency of lesshency less than one so \chi^2 is nothency less than one so \chi^2 is not\frac{16}{16} \frac{1}{40} \frac{1}{45} \frac{1}{23} \frac{1}{24} \frac{1}{44} \frac{1}{44} \frac{1}{44} \frac{1}{44}$ | the degree of development of the degree of development field of the degree of development $\frac{\text{development}}{\text{development}}$ $\frac{\text{development}}{\text{countres}}$ $\frac{\text{development}}{\text{countres}}$ $\frac{15}{36}$ $\frac{3}{36}$ $\frac{1}{16}$ $\frac{1}{3}$ $\frac{3}{3}$ $\frac{1}{16}$ $\frac{1}{3}$ $\frac{3}{3}$ $\frac{1}{3}$ $\frac{1}{16}$ $\frac{1}{3}$ $\frac{3}{3}$ $\frac{1}{3}$ $\frac{1}{16}$ $\frac{1}{3}$ $\frac{1}{$

 | the degree of development of the
$\frac{\text{ferelopment}}{\text{ferelopment}}$ $Total \frac{\text{ferelopment}}{\text{countes}} Total \frac{\text{ferelopment}}{\text{countes}} \frac{1}{3} \frac{3}{36} \frac{1}{10} \frac{1}{16} \frac{3}{10} \frac{3}{10} \frac{1}{10} \frac{1}{10} \frac{3}{10} \frac{1}{10} $
 | the degree of development of the
$\frac{\text{tereforment}}{\frac{\text{Levelopment}}{\text{Countries}}} Total \\ \frac{\text{Levelopment}}{\text{Countries}} Total \\ \frac{1}{\text{Countries}} 36 \\ 15 \\ 36 \\ 16 \\ 16 \\ 10 \\ 16 \\ 10 \\ 10 \\ 10 \\ 1$
 | the degree of development of the
$\frac{\frac{1evelopment}{Development}}{\frac{1}{Development}}$ Total
$\frac{\frac{1evelopment}{Countries}}{\frac{15}{36}}$ $\frac{36}{36}$ $\frac{1}{3}$ $\frac{1}{$
 | the degree of development of the
$\frac{\frac{1}{1} + \frac{1}{1} + \frac{1}{1}}{\frac{1}{1} + \frac{1}{1}}$
$\frac{\frac{1}{1} + \frac{1}{1} + \frac{1}{1}}{\frac{1}{1} + \frac{1}{1}}$
$\frac{1}{1} + \frac{1}{1} + \frac{1}{1}$
$\frac{1}{1} + \frac{1}{1} + \frac$
 | the degree of development of the
<u>fereforment</u> Total <u>fereforment</u> Total
<u>Development</u> Total <u>15 36 15 </u> | of the | of the | of the liss is not
 | adjusted: Scope of the standard and the degree of development of the nt's home country $\begin{array}{c c} Degree of development \\ \hline Developed \\ \hline Developed \\ \hline Countries \\ \hline Countries \\ \hline Countries \\ \hline 1 \\ \hline 0 \\ \hline 0 \\ \hline 1 \\ \hline 0 \\ \hline $ | adjusted: Scope of the standard and the degree of development of the
it's home country Degree of development Total Developed Development Developed Development Developed Development Countries Total 21 15 36 est further processing 2 1 3 Total 24 16 40 | adjusted: Scope of the standard and the degree of development of the nt's home country $\begin{array}{c c} Degree of development \\ \hline Developed \\ \hline Developed \\ \hline Developing \\ \hline Countries \\ \hline Countries \\ \hline Countries \\ \hline Countries \\ \hline Development \\ \hline D$
 | adjusted: Scope of the standard and the degree of development of the
nt's home country Degree of development Total Developed Development Developed Development Countries Total didress further processing 21 1 0 1 0 | of the standard and the degree of development of the
Degree of development
Developed Developing Total
Countries Countries 36
ng 21 15 36 | of the standard and the degree of development of the
Degree of development
Developed Developing Total
Commises 15 36 | of the standard and the degree of development of the
Degree of development
Developed Developing Total
Countries Countries
 | of the standard and the degree of development of the
Degree of development
Developed Developing Total
Commitee Commitee | of the standard and the degree of development of the
Degree of development
Developed Developing Total

 |
 | | |
 | | |
 | |
 | | | |
 | | |
 | | |
 | | |
 | | |
 | | |
 | | |
 | | |
 | of the standard and the degree of development of the | |
| the degree of development of the
$\frac{levelopment}{Development}$ Total $\frac{levelopment}{Countries}$ Total $\frac{1.5}{6}$ $\frac{3.6}{40}$ have an expected frequency of less
$\frac{1.5}{0}$ $\frac{3.6}{1}$ $\frac{1.5}{3.6}$ $\frac{3.6}{10}$ have an expected frequency of less
uency less than one so χ^2 is not
$\frac{1.6}{1}$ $\frac{1.5}{2}$ $\frac{3.6}{1}$ $\frac{1.6}{2}$ $\frac{1.7}{2}$
 | the degree of development of the
$\frac{\text{teretorpment}}{\text{Levelopment}}$ Total
$\frac{\text{Levelopment}}{\text{Countries}}$ Total
$\frac{1}{5}$ $\frac{3}{36}$ $\frac{1}{9}$ $\frac{1}{9}$ $\frac{1}{9}$ $\frac{1}{9}$ $\frac{3}{9}$ $\frac{1}{16}$ $\frac{1}{9}$ $\frac{3}{9}$ $\frac{1}{12}$ $\frac{1}{2}$ $\frac{3}{2}$ $\frac{1}{2}$ $\frac{1}{2}$ $\frac{2}{3}$ $\frac{1}{2}$ $\frac{1}{2}$ $\frac{2}{2}$ $\frac{1}{2}$ $\frac{1}{2}$ $\frac{1}{2}$ $\frac{2}{2}$ $\frac{1}{2}$ $\frac{1}{2}$ $\frac{1}{2}$ $\frac{2}{2}$ $\frac{1}{2}$ $\frac{1}{2}$ $\frac{1}{2}$ $\frac{2}{2}$ $\frac{1}{2}$ | the degree of development of the
$\frac{\frac{levelopment}{Development}}{\frac{levelopment}{2}}$ Total
$\frac{\frac{levelopment}{2}}{\frac{loo}{1}}$ Total
$\frac{loo}{1}$ $\frac{1}{3}$ $\frac{3}{36}$ $\frac{1}{1}$ $\frac{3}{3}$ $\frac{1}{1}$ $\frac{3}{2}$ $\frac{1}{1}$ $\frac{1}{2}$ $\frac{1}$

 | the degree of development of the
$\frac{\text{tereforment}}{\text{Development}}$ Total
$\frac{\text{Development}}{\text{Countries}}$ Total
$\frac{1,5}{3,6}$ $\frac{3,6}{40}$
have an expected frequency of less
uency less than one so χ^2 is not
$\frac{1,5}{1,5}$ $\frac{3,6}{3,6}$
$\frac{1,5}{1,5}$ $\frac{1,5}{3,5}$
$\frac{1,5}{1,5}$ $\frac{1,5}{2,5}$ $\frac{1,5}{2,$
 | the degree of development of the
<u>development</u> Total
<u>countes</u> Total
<u>countes</u> Total
<u>countes</u> Total
<u>les</u> 15 36
<u>les</u> 40
have an expected frequency of less
uency less than one so χ^2 is not
have an expected frequency of less
uency less than one so χ^2 is not
uency less than one so χ^2 is not
<u>les 40</u>
<u>lestonment</u> Total
<u>countes</u> <u>1 4 45</u>
<u>lestonment</u> Total
<u>countes</u> <u>1 4 45</u>
<u>la 45</u>
<u>la 45</u>
<u>la 17</u>
<u>la 10</u>
<u>la 10</u>
<u>la 17</u>
<u>s 17</u>
<u></u>
 | the degree of development of the
$\frac{\text{development}}{\text{development}}$ Total
$\frac{\text{development}}{\text{Countries}}$ Total
$\frac{15}{\text{Countries}}$ $\frac{3}{36}$ $\frac{1}{15}$ $\frac{1}{3}$ $\frac{3}{3}$ $\frac{1}{16}$ $\frac{1}{16}$ $\frac{3}{40}$ $\frac{1}{16}$ $\frac{1}{16}$ $\frac{3}{2}$ $\frac{1}{16}$ $\frac{1}{2}$ $\frac{3}{2}$ $\frac{1}{2}$ $\frac{1}{2}$ $\frac{2}{2}$ $\frac{2}{2}$ $\frac{1}{2}$ $\frac{2}{2}$ $\frac{2}{2}$ $\frac{2}{2}$ $\frac{1}{2}$ $\frac{2}{2}$ 2
 | the degree of development of the terelopment $Total$ $Total \\ Countries Total Total \\ Countries Total \\ Countries \\ 15 & 36 \\ 16 & 40 \\ 10 & 1 \\ 1 & 3 \\ 10 & 1 $ | the degree of development of the
$\frac{\text{tereforment}}{\text{tereforms}}$ Total
$\frac{\text{tereforment}}{Countries}$ Total
$\frac{15}{0}$ $\frac{3}{36}$ $\frac{15}{10}$ $\frac{1}{3}$ $\frac{3}{36}$ $\frac{1}{10}$ 1
 | of Ites
is not | of less
is not | of the | adjusted: Scope of the standard and the degree of development of the $Degree of developmentDegree of developmentDevelopm$
 | adjusted: Scope of the standard and the degree of development of the nt's home country Degree of development Total Development Total Development Total Countries Countries address further processing 21 1 3 evelopment 1 Total 24 16 40 | adjusted: Scope of the standard and the degree of development of the $nt's$ home country $Degree of development$ $Total$ $Developing$ $Total$ $Developing$ $Total$ $Countries Countries Stather processing 21 15 36 est further processing 21 15 0 11 15 37 1000 1000000000000000000000000000000$
 | adjusted: Scope of the standard and the degree of development of the nt 's home country $\frac{Degree of development}{Development}$ $Total \frac{Degree of development}{Countries} Total \frac{Development}{Countries} Total \frac{Development}{Countries} Total evelopment 15 36 evelopment of the standard and the processing 2 1 15 36 evelopment 1 0 1 1 3$ | of the standard and the degree of development of the
Degree of development
Developed Development
Countries Total
and
and
and
and
and
and
and
and | of the standard and the degree of development of the Degree of development Total Development Total Development Total 0 Countries 0 15
 | of the standard and the degree of development of the
Degree of development
Developed Developing Total
Countries Countries | of the standard and the degree of development of the
Degree of development
Developed Developing Total
Countries Countries | of the standard and the degree of development of the
Degree of development
Developed Developming Total

 | | | |
 | | |
 | | |
 | | |
 | | |
 | | | |
 | | |
 | | |
 | | |
 | | |
 | |
 | | of the standard and the degree of development of the | |
| the degree of development of the
$\frac{\text{tereforment}}{\text{Levelopment}}$ Total
$\frac{\text{Levelopment}}{\text{Countries}}$ Total
$\frac{15 36}{10}$ $\frac{3}{36}$
$15 36$ $\frac{1}{3}$ $\frac{3}{36}$
$16 \frac{1}{3}$ $\frac{3}{36}$
$16 \frac{1}{3}$ $\frac{3}{36}$
have an expected frequency of less
uency less than one so χ^2 is not
have an expected frequency of less
$\frac{1}{16}$ $\frac{3}{40}$ $\frac{1}{23}$ $\frac{1}{23}$ $\frac{2}{23}$ $\frac{1}{23}$ $\frac{1}{23}$ $\frac{2}{23}$ $\frac{1}{23}$ $\frac{1}{2}$ $\frac{2}{23}$ $\frac{1}{2}$ $\frac{1}{2}$ $\frac{1}{2}$ $\frac{2}{23}$ $\frac{1}{2}$ $\frac{1}{$
 | the degree of development of the
<u>tereforment</u> Total
<u>Countries</u> 36
<u>Countries</u> 36
<u>1 5 36</u>
<u>1 5 36</u>
have an expected frequency of less
uency less than one so χ^2 is not
there are expected frequency of less
uency less than one so χ^2 is not
there are expected frequency of less
uency less than one so χ^2 is not
there are expected frequency of less
uency less than one so χ^2 is not
<u>1 9 36</u>
<u>1 1 336</u>
<u>1 1 136</u>
<u>1 1 1 136</u>
<u>1 1 136</u>
<u>1 1 1 136</u>
<u>1 1 1 136</u>
<u>1 1 1 136</u>
<u>1 1 1 116</u>
<u>1 1 1 1 116
<u>1 1 1 1 116
<u>1 1 1 1 1 116</u></u></u> | the degree of development of the
$\frac{\text{tereforment}}{\text{Levelopment}}$ Total
$\frac{\text{Levelopment}}{\text{Levelopment}}$ Total
$\frac{15 36}{15 36}$
16 40
have an expected frequency of less
uency less than one so χ^2 is not
have an expected frequency of less
uency less than one so χ^2 is not
$\frac{1}{16} \frac{3}{10}$
$\frac{1}{23} \frac{23}{23}$
$\frac{1}{14} \frac{23}{23}$
rouped as 'other views'.
0.05
asurement and the degree of
$\frac{1}{14} \frac{1}{44}$
$\frac{5}{11} \frac{1}{10}$
$\frac{1}{14} \frac{1}{44}$
$\frac{1}{14} \frac{1}{10}$
$\frac{1}{14} \frac{1}{10}$
$\frac{1}{14} \frac{1}{10}$
$\frac{1}{14} \frac{1}{10}$
$\frac{1}{14} \frac{1}{10}$
$\frac{1}{14} \frac{1}{10}$
$\frac{1}{10}$
$\frac{1}{10}$
$\frac{1}{10}$
$\frac{1}{10}$
$\frac{1}{10}$
$\frac{1}{10}$
$\frac{1}{10}$
$\frac{1}{10}$
$\frac{1}{10}$
$\frac{1}{10}$
$\frac{1}{10}$
$\frac{1}{10}$
$\frac{1}{10}$
$\frac{1}{10}$
$\frac{1}{10}$
$\frac{1}{10}$
$\frac{1}{10}$
$\frac{1}{10}$
$\frac{1}{10}$
$\frac{1}{10}$
$\frac{1}{10}$
$\frac{1}{10}$
$\frac{1}{10}$
$\frac{1}{10}$
$\frac{1}{10}$
$\frac{1}{10}$
$\frac{1}{10}$
$\frac{1}{10}$
$\frac{1}{10}$
$\frac{1}{10}$
$\frac{1}{10}$
$\frac{1}{10}$
$\frac{1}{10}$
$\frac{1}{10}$
$\frac{1}{10}$
$\frac{1}{10}$
$\frac{1}{10}$
$\frac{1}{10}$
$\frac{1}{10}$
$\frac{1}{10}$
$\frac{1}{10}$
$\frac{1}{10}$
$\frac{1}{10}$
$\frac{1}{10}$
$\frac{1}{10}$
$\frac{1}{10}$
$\frac{1}{10}$
$\frac{1}{10}$
$\frac{1}{10}$
$\frac{1}{10}$
$\frac{1}{10}$
$\frac{1}{10}$
$\frac{1}{10}$
$\frac{1}{10}$
$\frac{1}{10}$
$\frac{1}{10}$
$\frac{1}{10}$
$\frac{1}{10}$
$\frac{1}{10}$
$\frac{1}{10}$
$\frac{1}{10}$
$\frac{1}{10}$
$\frac{1}{10}$
$\frac{1}{10}$
$\frac{1}{10}$
$\frac{1}{10}$
$\frac{1}{10}$
$\frac{1}{10}$
$\frac{1}{10}$
$\frac{1}{10}$
$\frac{1}{10}$
$\frac{1}{10}$
$\frac{1}{10}$
$\frac{1}{10}$
$\frac{1}{10}$
$\frac{1}{10}$
$\frac{1}{10}$
$\frac{1}{10}$
$\frac{1}{10}$
$\frac{1}{10}$
$\frac{1}{10}$
$\frac{1}{10}$
$\frac{1}{10}$
$\frac{1}{10}$
$\frac{1}{10}$
$\frac{1}{10}$
$\frac{1}{10}$
$\frac{1}{10}$
$\frac{1}{10}$
$\frac{1}{10}$
$\frac{1}{10}$
$\frac{1}{10}$
$\frac{1}{10}$
$\frac{1}{10}$
$\frac{1}{10}$
$\frac{1}{10}$
$\frac{1}{10}$
$\frac{1}{10}$
$\frac{1}{10}$
$\frac{1}{10}$
$\frac{1}{10}$
$\frac{1}{10}$
$\frac{1}{10}$
$\frac{1}{10}$
$\frac{1}{10}$
$\frac{1}{10}$
1

 | the degree of development of the
$\frac{\text{tereforment}}{\text{Lowners}}$ Total
$\frac{\text{Lowners}}{\text{Countres}}$ Total
$\frac{15}{36}$ $\frac{36}{40}$
have an expected frequency of less
uency less than one so χ^2 is not
have an expected frequency of less
uency less than one so χ^2 is not
$\frac{1}{16}$ $\frac{3}{40}$
$\frac{1}{23}$ $\frac{7}{23}$ $\frac{2}{3}$ $\frac{1}{3}$ (countres)
$\frac{1}{2}$ $\frac{1}{2}$ $\frac{2}{3}$ $\frac{1}{3}$ $\frac{1}{2}$ $\frac{2}{3}$ (countres)
$\frac{1}{2}$ $\frac{1}{2}$ $\frac{2}{3}$ $\frac{1}{3}$ $\frac{1}{2}$ $\frac{2}{3}$ $\frac{1}{3}$ $\frac{1}{3}$ $\frac{2}{3}$ $\frac{1}{3}$ $\frac{1}{3}$ $\frac{2}{3}$ $\frac{1}{3}$ $\frac{1}{3}$ $\frac{1}{3}$ $\frac{2}{3}$ $\frac{1}{3}$ $\frac{1}{3}$ $\frac{2}{3}$ $\frac{1}{3}$ $\frac{1}$
 | the degree of development of the
$\frac{\text{teretorpment}}{\text{Levelopment}}$ Total
$\frac{\text{Levelopment}}{\text{Countries}}$ Total
$\frac{1,5}{3,6}$ $\frac{3}{36}$
$\frac{1,5}{1,5}$ $\frac{3}{3,6}$
$\frac{1,5}{1,5}$ $\frac{3}{3,6}$
$\frac{1,6}{1,6}$ $\frac{1}{40}$
have an expected frequency of less
uency less than one so χ^2 is not
$\frac{1,6}{1,6}$ $\frac{1}{40}$ $\frac{1}{40}$
$\frac{1,4}{2,3}$ $\frac{2,3}{1,7}$ $\frac{1}{2,3}$ $\frac{2,3}{2,3}$
$\frac{1,4}{1,4}$ $\frac{4,5}{4,5}$
founded as 'other views'.
$\frac{1,4}{2,3}$ $\frac{2,3}{1,7}$ $\frac{1}{2,3}$ $\frac{2,3}{2,3}$ $\frac{1}{2,4}$ $\frac{2,3}{2,3}$ $\frac{1}{2,4}$ $\frac{2,3}{2,3}$ $\frac{1}{2,4}$ $\frac{1}{2,4}$ $\frac{1}{4,5}$ $\frac{1}{2,4}$ $\frac{1}{2,4}$ $\frac{1}{4,5}$ $\frac{1}{2,4}$ $\frac{1}{2,4}$ $\frac{1}{4,5}$ $\frac{1}{2,4}$ 1
 | the degree of development of the the degree of development of the the degree of development of the the development $Total$ $Total Development Total Total Countries 36 15 36 16 40 15 36 16 40 15 36 16 40 15 36 16 40 15 36 16 40 15 36 16 40 15 36 16 40 15 36 16 40 15 36 16 40 15 36 16 40 16 16 40 16 16 40 16 16 40 16 16 16 16 16 16 16 16 16 16 16 16 16 $
 | the degree of development of the
$\frac{\text{development}}{\text{development}}$ Total
$\frac{\text{development}}{\text{Countries}}$ Total
$\frac{1}{2}$ $\frac{3}{36}$ $\frac{1}{3}$ $\frac{3}{36}$ $\frac{1}{10}$ $\frac{3}{10}$ $\frac{1}{10}$ $\frac{2}{10}$ $\frac{1}{10}$ $\frac{2}{10}$ $\frac{2}{10}$ $\frac{1}{10}$ $\frac{2}{10}$ $\frac{1}{10}$ $\frac{2}{10}$ $\frac{1}{10}$ $\frac{2}{10}$ $\frac{1}{10}$ $\frac{2}{10}$ $\frac{1}{10}$
 | the degree of development of the terevolopment $Total$ $Total \\ Countries 36 15 36 15 36 15 Countries 15 36 15 0 15 0 15 0 16 40 have an expected frequency of less have an expected frequency of less uncervelopment 16 40 16 40 16 16 40 16 16 16 16 16 16 16 16$ | of the | of the
 | of less | adjusted: Scope of the standard and the degree of development of the nt's home country Degree of development Total Developed Developing Total Countries Countries 36 eveloped 1 3 ddress further processing 21 15 36 Total 24 16 40 | adjusted: Scope of the standard and the degree of development of the nt's home country Degree of development Total Developed Development Commines Commines Commines Commines address further processing 2 1 3 eveloped 2 1 3 1 3 1 1 1 1 1 1 1 1
 | adjusted: Scope of the standard and the degree of development of the nt's home country <u>Degree of development</u> Total <u>Development</u> Total <u>Commises</u> Total commises 21 15 36 est further processing 21 15 0 1 15 3 15 15 15 15 15 15 15 15 15 15 15 15 15 | adjusted: Scope of the standard and the degree of development of the nt's home country <u>Degree of development</u> Total <u>Developed Developing</u> Total <u>Countries</u> <u>Countries</u> <u>36</u> ddress further processing <u>2</u> 1 1 3 est further processing <u>2</u> 1 0 1
 | of the standard and the degree of development of the
<u>Degree of development</u>
<u>Developed</u>
<u>Countries</u>
ng 21 15 36
ng 21 15 36 | of the standard and the degree of development of the
Degree of development
Developed Developing Total
Countries Countries 36
ng 21 15 36 | of the standard and the degree of development of the
<u>Degree of development</u>
<u>Developed</u>
<u>Countries</u>
<u>Countries</u>
<u>Countries</u>
 | of the standard and the degree of development of the
Degree of development
Developed Developing Total
Countries Countries | of the standard and the degree of development of the
Degree of development
Developed Developming Total

 |
 | | |
 | | | |
 | |
 | | | |
 | | | |
 | | |
 | | |
 | | |
 | | |
 | | |
 | |
 | of the standard and the degree of development of the | |
| the degree of development of the
$\frac{\text{terelopment}}{\text{fourties}}$ Total
$\frac{\text{terelopment}}{\text{fourties}}$ Total
$\frac{1}{16}$ $\frac{3}{40}$
have an expected frequency of less
$\frac{1}{16}$ $\frac{3}{40}$
have an expected frequency of less
$\frac{1}{16}$ $\frac{3}{40}$
have an expected frequency of less
$\frac{1}{16}$ $\frac{3}{40}$
$\frac{1}{14}$ $\frac{23}{45}$
$\frac{1}{14}$ $\frac{23}{45}$
$\frac{1}{14}$ $\frac{23}{10}$
$\frac{1}{14}$ $\frac{23}{10}$
$\frac{1}{14}$ $\frac{23}{10}$
$\frac{1}{14}$ $\frac{1}{10}$
 | the degree of development of the degree of development $\frac{\text{terklopment}}{\text{terklopment}}$ $Total \\ \frac{\text{terklopment}}{\text{terklopment}}$ $Total \\ \frac{15}{\text{countres}} & 36}{16} \\ \frac{1}{10} & \frac{3}{10} \\ \frac{1}{10} & \frac{3}{10} \\ \frac{1}{10} & \frac{3}{10} \\ \frac{1}{10} & \frac{23}{10} \\ \frac{1}{10} & \frac{1}{10} \\ \frac{1}{10} & \frac{1}{$ | the degree of development of the
$\frac{evelopment}{Countries}$ Total
$\frac{evelopment}{15 36}$ Total
$\frac{1}{16}$ $\frac{3}{40}$ have an expected frequency of less
have an expected frequency of less
puency less than one so χ^2 is not
puency less than one so χ^2 is not
puency less than one so χ^2 is not
$\frac{1}{16}$ $\frac{3}{40}$ $\frac{1}{23}$ $\frac{1}{23}$ $\frac{1}{23}$ $\frac{2}{23}$ $\frac{1}{14}$ $\frac{2}{45}$ $\frac{1}{23}$ $\frac{1}{2}$ $\frac{2}{23}$ $\frac{1}{14}$ $\frac{4}{45}$ $\frac{1}{2}$ $\frac{1}{2}$ $\frac{1}{2}$ $\frac{2}{2}$ $\frac{1}{14}$ $\frac{2}{45}$ $\frac{1}{2}$ $\frac{1}{2$

 | the degree of development of the
$\frac{evelopment}{Countries}$ Total
$\frac{evelopment}{15}$ $\frac{7}{36}$ $\frac{1}{15}$ $\frac{3}{36}$ $\frac{1}{16}$ $\frac{1}{16}$ $\frac{1}{40}$ have an expected frequency of less
have an expected frequency of less
have an expected frequency of less
puency less than one so χ^2 is not
then one so χ^2 is not
$\frac{1}{16}$ $\frac{3}{40}$ $\frac{1}{23}$ $\frac{1}{2}$
 | the degree of development of the
<u>feretoryment</u> Total
<u>Development</u> Total
<u>Development</u> Total
<u>Countries</u> Total
<u>15 36</u>
<u>1 3 36</u>
<u>1 4 45</u>
<u>1 4 45</u>
<u>1 4 45</u>
<u>1 7 22</u>
<u>1 4 45</u>
<u>1 7 22</u>
<u>1 4 45</u>
<u>1 7 22</u>
<u>1 4 45</u>
<u>1 7 22</u>
<u>1 7 22</u>
<u>1 7 22</u>
<u>1 7 22</u>
<u>1 7 22</u>
<u>1 4 45</u>
<u>1 1 4 45</u>
<u>1 1 17</u>
<u>1 1 17</u>
 | the degree of development of the
<u>ferelopment</u> Total <u>Total</u> <u>Total</u> <u>Total</u> <u>Total</u> <u>Total</u> <u>Total</u> <u>Total</u> <u>15 36</u> <u>16</u> <u>10</u> <u>1</u> <u>13 36</u> <u>16 10</u> <u>17 35</u> <u>17 22</u> <u>17 23</u> <u>17 22</u> <u>17 22</u> <u>17 22</u> <u>17 23</u> <u>17 22</u> <u>17 23</u> <u>17 22</u> <u>17 23</u> <u>17 22</u> <u>17 23</u> <u>17 38</u> <u>17 88</u> <u>17 888 <u>17 888888888888888888888888888</u></u> | the degree of development of the
<u>tevelopment</u> Total <u>Total</u> Total <u>Countres</u> 36
<u>tevelopment</u> 15 36
<u>Countres</u> 36
1 15 36
1 15 36
1 15 36
1 1 3
1 1 22
1 1
4
Countres
<u>Countres</u> 1
<u>Countres</u>
1 2 3
1 2 2
1 2 2 | the degree of development of the
<u>tevelopment</u> Total <u>Development</u> Total <u>Counties</u> 36
<u>total Development</u> 15 36
1 5 36
1 15 36
1 15 36
1 1 3
1 1 1 3
1 1 1 3
1 1 1 1 1 1 1 1 1 1 1 1 1 1 1 1 1 1 1
 | of less | of the | of less | adjusted: Scope of the standard and the degree of development of the $\operatorname{nt's}$ home country $\begin{array}{c c} Degree of development \\ \hline Degree of development \\ \hline Developed \\ \hline Dev$ | adjusted: Scope of the standard and the degree of development of the $\operatorname{nt's}$ home country $\begin{array}{c c} Development \\ \hline Developed \\ \hline Developed \\ \hline Countries \\ \hline \\ \ Countries \\ \hline \\ \ \ \ \ \ \ \ \ \ \ \ \ \ \ \ \ \$
 | adjusted: Scope of the standard and the degree of development of the nt's home country Degree of development Total Development Development Development Total Countries Countries starther processing 21 1 36 est further processing 2 1 0 | adjusted: Scope of the standard and the degree of development of the nt's home country <u>Degree of development</u> Total <u>Developed Development</u> Total <u>Countries</u> Countries 36 ddress further processing 2 1 15 3 6 set turther processing 2 1 0 1 1 3 3 set turther processing 2 1 1 0 1 1 3 3 1 1 1 0 1 1 1 1 1 1 1 1 1
 | of the standard and the degree of development of the
<u>Degree of development</u>
<u>Developed</u>
<u>Countries</u>
ng 21 15 36
ng 21 15 36 | of the standard and the degree of development of the
<u>Degree of development</u>
<u>Developed</u>
<u>Countries</u>
ng 21 15 36 | of the standard and the degree of development of the
<u>Degree of development</u>
<u>Developed</u>
<u>Commines</u>
<u>Commines</u> | of the standard and the degree of development of the
<u>Degree of development</u>
<u>Developed</u>
<u>Commitien</u>
<u>Commitien</u>
 | of the standard and the degree of development of the
<u>Degree of development</u>
<u>Developed</u>
<u>Developed</u>
<u>Developed</u>
<u>Developed</u>
<u>Developed</u>
<u>Developed</u>

 | |
 | | |
 | | |
 | |
 | | | |
 | | |
 | | |
 | | |
 | | |
 | | |
 | | |
 | | | of the standard and
the degree of development of the | |
| the degree of development of the degree of development $\frac{\text{development}}{\text{levelopment}}$ $Total \\ \frac{\text{Development}}{15} & 36 \\ 15 & 36 \\ 15 & 36 \\ 16 & 40 \\ 16 & 40 \\ 16 & 40 \\ 16 & 40 \\ 16 & 40 \\ 16 & 45 \\ 17 & 23 \\ 14 & 45 \\ 17 & 23 \\ 14 & 45 \\ 17 & 23 \\ 14 & 45 \\ 17 & 23 \\ 14 & 45 \\ 17 & 23 \\ 14 & 45 \\ 17 & 23 \\ 14 & 45 \\ 17 & 23 \\ 12 & 23 \\ 14 & 45 \\ 17 & 23 \\ 12 & 23 \\ 14 & 45 \\ 17 & 23 \\ 10 & 23 \\ 17 & 23 \\ 10 & 45 \\ 10 & 45 \\ 10 & 10 \\ 10 & 1$
 | the degree of development of the degree of development $\frac{development}{Evelopment}$ $Total \frac{development}{Evelopment} Total \frac{evelopment}{Evelopment} Total \frac{1}{13} \frac{3}{36} \frac{1}{10} have an expected frequency of less than one so \chi^2 is not uncry less than one so \chi^2 is not given by levelopment \frac{1}{14} \frac{2}{45} \frac{1}{23} \frac{2}{23} \frac{1}{23} \frac{1}{23} \frac{2}{23} \frac{1}{23} \frac{2}{23} \frac{1}{23} \frac{2}{23} \frac{1}{23} \frac{1}{2} \frac{2}{23} \frac{1}{2} \frac{2}{23} \frac{1}{2} \frac{1}{2} \frac{2}{23} \frac{1}{2} \frac{1}{2} \frac{2}{23} \frac{1}{2} \frac{1}{2$ | the degree of development of the degree of development $\frac{\text{development}}{\text{levelopment}}$ $Total \frac{\text{Development}}{16} \frac{1}{36} \frac{1}{36} \frac{1}{16} \frac{1}{36} \frac{1}{36} have an expected frequency of less under expected frequency of less under grant and agricultural espondent's home country \frac{1}{16} \frac{1}{23} \frac{1}{2} \frac{1}{23} \frac{1}{2} \frac{1}{$

 | the degree of development of the degree of development $\frac{development}{Development}$ $Total \frac{Development}{1.5} \frac{1}{36} \frac{1}{1.6} \frac{3}{40} have an expected frequency of less undercy less than one so \chi^2 is not uncry less than one so \chi^2 is not \frac{1}{1.6} \frac{1}{2.3} $
 | the degree of development of the
terelopment $Total$ $Total \\ Countries 36 1 \\ 1 \\ 1 \\ 1 \\ 1 \\ 1 \\ 1 \\ 1 \\ 1 \\ 1 $
 | the degree of development of the
terelopment $Total$ $Total \\ Countries 36 1 \\ 1 \\ 1 \\ 1 \\ 1 \\ 1 \\ 1 \\ 1 \\ 1 \\ 1 $
 | the degree of development of the
tevelopment $Total$ $Total \\ Countres 36 \\ 1 5 36 \\ 1 5 36 \\ 1 5 36 \\ 1 5 36 \\ 1 5 36 \\ 1 5 36 \\ 1 5 36 \\ 1 5 36 \\ 1 5 36 \\ 1 7 2 \\ 1 6 \\ 1 6 \\ 1 6 \\ 1 7 2 \\ 1 2 \\ 1 7 2 \\ 2 3 \\ 2 3 \\ 1 7 2 \\ 2 3 \\ 1 7 2 \\ 2 3 \\ 1 7 2 \\ 2 3 \\ 2 3 \\ 2 3 \\ 1 7 2 \\ 2 3 \\
2 3 \\ 2 $ | the degree of development of the
tevelopment $Total$ $Total \\ Counties Total Total \\ Counties & 36 \\ 1 & 3 & 36 \\ 1 $
 | of less
is not | of less | of less
of less | adjusted: Scope of the Standard and the degree of development of the information of the information of the information in the i
 | adjusted: Scope of the standard and the degree of development of the $\operatorname{nf's}$ home country $\begin{array}{c c} Degree of development \\ \hline Developed \\ \hline Developed \\ \hline Developed \\ \hline Developing \\ \hline Countries \\ \hline Countries \\ \hline \\ \hline Countries \\ \hline \\ $ | adjusted: Scope of the standard and the degree of development of the $\operatorname{nt's}$ home country $\frac{Degree}{Development}$ $\frac{Degree}{Development}$ $\frac{Development}{Development}$ $\frac{1}{2}$ $\frac{1}{2}$ $\frac{1}{2}$ $\frac{36}{36}$ est further processing $\frac{21}{2}$ $\frac{1}{2}$ $\frac{1}{2}$ $\frac{3}{2}$ $\frac{1}{2}$ $\frac{3}{2}$ $\frac{1}{2}$ $\frac{1}{2$ | adjusted: Scope of the standard and the degree of development of the inf's home country <u>Degree of development</u> Total <u>Developed Developing</u> Total <u>Countries</u> Countries 36 address further processing 2 1 15 36 test turther processing 2 2 1 0 1
 | n the standard and the degree of development of the Degree of development Total Development Development Countries Countries ng 21 | n the standard and the degree of development of the
<u>Degree of development</u>
<u>Developed</u>
<u>Countries</u>
ng 21 15 36 | of the standard and the degree of development of the
<u>Degree of development</u> Total
<u>Developed</u> <u>Development</u> Total
 | it the standard and the degree of development of the
Degree of development
Developed Developing Total
Countries Countries | of the standard and the degree of development of the
Degree of development
Developed Developming Total

 |
 | | |
 | | | |
 | |
 | | | |
 | | | |
 | | |
 | | |
 | | |
 | | |
 | | |
 | |
 | it the standard and the degree of development of the | |
| $\frac{\frac{\frac{1}{\frac{1}{\frac{1}{\frac{1}{\frac{1}{\frac{1}{\frac{1}{$
 | thereforment Total Developing Total Developing Total 15 36 15 36 15 36 15 36 15 36 15 36 15 36 16 10 16 10 16 10 16 10 16 10 16 10 16 10 16 10 12 23 12 23 12 23 114 45 12 23 12 23 12 23 12 23 12 12 12 12 12 12 12 12 12 12 12 12 12 12 12 12
 | thereforment Total Development Total Development 15 36 15 36 36 16 1 3 17 23 36 18 1 3 19 1 3 11 3 36 12 36 40 13 14 45 14 45 33 17 23 23 17 23 33 13 23 33 14 45 30 0.05 asurement and the degree of 0.05 13 17 23 14 44 17 15 17 17 16 17 17 17 17 17 18 17 17 19 17 17 19 17 17 14 44 17

 | $\frac{\frac{\frac{1}{\frac{1}{\frac{1}{\frac{1}{\frac{1}{\frac{1}{\frac{1}{$
 | $\frac{\text{development}}{\text{levelopment}} Total$ $\frac{\text{development}}{\text{Countries}} Total$ $\frac{\text{Development}}{15} 36$ $\frac{1}{15} 36$ $\frac{1}{15} 36$ $\frac{1}{15} 36$ $\frac{1}{16} 40$ have an expected frequency of less $\frac{1}{16} \frac{3}{10}$ have an expected frequency of less $\frac{1}{16} \frac{3}{10}$ $\frac{1}{16} \frac{3}{10}$ $\frac{1}{16} \frac{3}{10}$ $\frac{1}{12} \frac{23}{11}$ $\frac{1}{12} \frac{1}{12}$ $\frac{1}{12} \frac{1}{12} \frac{1}{12}$ $\frac{1}{12} \frac{1}{12} \frac{1}{12} \frac{1}{12}$ $\frac{1}{12} \frac{1}{12} \frac{1}{12} \frac$
 | $\frac{\text{development}}{\text{levelopment}} Total \\ \frac{\text{development}}{\text{Countries}} Total \\ \frac{\text{Development}}{\text{Countries}} Total \\ \frac{1}{16} \frac{3}{16} \frac{1}{16} \\ \frac{1}{16} \frac{3}{16} \frac{3}{16} \\ \frac{1}{16} \frac{3}{16} \frac{3}{16} \\ \frac{1}{16} \frac{3}{16} \frac{3}{16} \\ \frac{1}{16} \frac{1}{16} \frac{3}{16} \\ \frac{1}{16} \frac{1}{16} \frac{2}{16} \\ \frac{1}{16} \frac{1}{16} \frac{1}{16} \\ \frac{1}{16} $ | $\frac{\text{development}}{\text{development}}
Total \\ \frac{\text{development}}{\text{Countries}} Total \\ \frac{\text{Development}}{\text{Countries}} Total \\ \frac{1}{10} \frac{3}{10} \frac{1}{10} \\ \frac{1}{10} \frac{3}{10} \frac{3}{10} \\ \frac{1}{10} \frac{3}{10} \frac{3}{10} \\ \frac{1}{10} \frac{3}{10} \frac{3}{10} \\ \frac{1}{10} \frac{1}{10} \frac{2}{10} \\ \frac{1}{10} \frac{2}{10} \frac{2}{10} \\ \frac{2}{10} \frac{2}{10} \frac{2}{10} \\ \frac{2}{10} \frac{2}{10} \frac{2}{10} \\ $ | $\frac{\text{development}}{\text{development}} Total \\ \frac{\text{development}}{\text{Countries}} Total \\ \frac{\text{Development}}{\text{Countries}} Total \\ \frac{1}{16} \frac{3}{40} \\ \frac{1}{16} \frac{3}{40} \\ \frac{1}{16} \frac{3}{40} \\ \frac{1}{16} \frac{3}{40} \\ \frac{1}{16} \frac{1}{20} \\ \frac{1}{20} \frac{1}{20} \\ \frac{1}{20} \\ \frac{1}{20} \frac{1}{20} \\ $
 | of less
is not | of less | of less
is not | It is the processing Desire of development Desire of development Total Developed Development Developed Development Developed Development Development Development Developed Development Development Development Dotal D Total 24 D 1 | Degree of development Degree of development Developed Developing Total 21 1 1 1 24
 | If's home country Degree of development
Developed Developming Total
Countries Countries 36
est further processing 21 1 3
total 1 0 1 | nt's home country
Degree of development
Developed Development
Countries Total
est further processing 21 15 36
est further processing 2 1 1 3
est further processing 2 0 1
 | Degree of development Total Developed Developing Total Developed Developing Total nmitries Countries 36 | Degree of development Total Development Development Development Total 0 Countries 0 21 | Degree of development
Developed Developming Total
Countries Countries
 | Degree of development
Developed Developing Total
Countries Countries | Degree of development
Developed Developming Total

 |
 | | | |
 | | |
 | | |
 | | |
 | | |
 | | | |
 | | |
 | | |
 | |
 | | |
 | | |
 | א זור אומותמות מוות וויר תרפורר או תכי ביאלטוובזו או זווב | |
| tereforment Total $Development Total Countries 3 1:S 36 1:S 1 1:S 1 1:S 1 1:S 1 1:S 1 2:S 1 1:S 1 1:S 1 $
 | development Total $\frac{evelopment}{Countries}$ Total $\frac{Countries}{15}$ 36 1 3 1 3 1 3 1 3 1 3 1 3 1 3 1 3 1 3 1 3 1 3 1 3 1 3 1 3 1 1 1 1 1 1 1 2 1 2 1 2 1 1 2 1 1 2 1 1 2 1 1 1 2 1 1 1 2 1 1 1
 | development Total $\frac{Development}{Countries}$ Total $\frac{Development}{13}$ 36 1 3 1 3 1 3 1 3 1 3 1 3 1 3 1 3 1 3 1 3 1 3 1 3 1 23 1 3 1 3 1 1

 | development Total $\frac{levelopment}{Countres}$ Total $\frac{15}{Countres}$ 36 $\frac{15}{16}$ 36 $\frac{1}{16}$ $\frac{3}{16}$ $\frac{1}{16}$ $\frac{3}{16}$ $\frac{1}{16}$ $\frac{3}{16}$ $\frac{1}{16}$ $\frac{3}{16}$ $\frac{1}{16}$ $\frac{3}{16}$ $\frac{1}{16}$ $\frac{1}{16}$ $\frac{1}{16}$ $\frac{1}{20}$ $\frac{1}{14}$ $\frac{23}{23}$ $\frac{1}{2}$ $\frac{1}{2}$ $\frac{1}{2}$ $\frac{23}{23}$ $\frac{1}{2}$ $\frac{1}{2}$ $\frac{1}{2}$ $\frac{23}{23}$ $\frac{1}{2}$
 | development Total $\frac{Development}{Countries}$ $Total \frac{Development}{Countries} 15 36 15 36 1 3 15 36 1 3 16 10 1 3 16 10 10 10 16 10 21 21 14 45 22 14 14 45 22 14 14 45 22 14 0.05 23 12 23 14 45 23 23 0.05 38 unternent and the degree of 0.05 0.05 14 45 17 17 10 10 10 10 14 44 17 17 $
 | development Total $Development Total Countries 36 15 36 10 1 1 3 1 3 1 3 1 3 1 3 1 1 1 3 1 3 1 3 1 3 1 3 1 3 1 3 1 40 country 1 eveloping Total Countries Total 0 1 1 23 1 45 0.05 surement and the degree of 0 0 1 10 1 10 $
 | development Total $Erelopment Total Countries 36 15 36 16 1 1 3 1 3 1 3 1 3 1 3 1 1 1 3 1 3 1 3 1 3 1 3 1 3 1 3 1 3 1 3 1 3 1 23 1 23 1 23 1 23 1 23 1 23 1 23 1 23 1 23 1 23 1 23 1 3 0.05 0.05 asurement and the degree of 0.05 0.05 0.05 0.05 0.05 0.05 0.05 $
 | development Total $\frac{Development}{Countries}$ Total $\frac{Development}{Countries}$ $\frac{15}{36}$ $\frac{15}{16}$ $\frac{3}{36}$ $\frac{1}{16}$ $\frac{3}{2}$ $\frac{1}{16}$ $\frac{3}{2}$ $\frac{1}{16}$ $\frac{2}{23}$ $\frac{1}{22}$ $\frac{2}{3}$ $\frac{1}{2}$ $\frac{2}{2}$ <td>of less</td> <td>of less</td> <td>of less</td> <td>Degree of developmentDevelopedCountries<tr< td=""><td>If's home countryDegree of developmentDevelopmentCountriesCountr</td><td>nt's home country Degree of development Total Developed Developing Total Comminer Commines 36 est further processing 2 1 3 Total 0 1 1 1</td><td>$\begin{array}{c c} \text{nt's home country} \\ \hline Developed \\ \hline Developed \\ \hline Developed \\ \hline Countries \\ \hline Countries \\ \hline Countries \\ \hline Countries \\ \hline 1 \\ \hline 2 \\ \hline 1 \\ \hline 0 \\ \hline 1 \\ \hline 0 \\ \hline 1 \\ \hline \end{array} \begin{array}{c} Total \\ \hline Total \\ \hline Total \\ \hline Total \\ \hline 1 \\ \hline 3 \\ \hline 1 \\ \hline \end{array}$</td><td>Degree of development Total Developed Developing Total Countries Countries 36 ng 21 15 36</td><td>Degree of development Developed Developing Countries Countries ng 21 15</td><td>Degree of development
Developed Developing Total
Countries Countries</td><td>Degree of development
Developed Developing Total
Countries Countries</td><td>Degree of development
Developed Developing Total</td><td></td><td></td><td></td><td></td><td></td><td></td><td></td><td></td><td></td><td></td><td></td><td></td><td></td><td></td><td></td><td></td><td></td><td></td><td></td><td></td><td></td><td></td><td></td><td></td><td></td><td></td><td></td><td></td><td></td><td></td><td></td><td></td><td></td><td></td><td></td></tr<></td> | of less | of less | of less
 | Degree of developmentDevelopedCountries <tr< td=""><td>If's home countryDegree of developmentDevelopmentCountriesCountr</td><td>nt's home country Degree of development Total Developed Developing Total Comminer Commines 36 est further processing 2 1 3 Total 0 1 1 1</td><td>$\begin{array}{c c} \text{nt's home country} \\ \hline Developed \\ \hline Developed \\ \hline Developed \\ \hline Countries \\ \hline Countries \\ \hline Countries \\ \hline Countries \\ \hline 1 \\ \hline 2 \\ \hline 1 \\ \hline 0 \\ \hline 1 \\ \hline 0 \\ \hline 1 \\ \hline \end{array} \begin{array}{c} Total \\ \hline Total \\ \hline Total \\ \hline Total \\ \hline 1 \\ \hline 3 \\ \hline 1 \\ \hline \end{array}$</td><td>Degree of development Total Developed Developing Total Countries Countries 36 ng 21 15 36</td><td>Degree of development Developed Developing Countries Countries ng 21 15</td><td>Degree of development
Developed Developing Total
Countries Countries</td><td>Degree of development
Developed Developing Total
Countries Countries</td><td>Degree of development
Developed Developing Total</td><td></td><td></td><td></td><td></td><td></td><td></td><td></td><td></td><td></td><td></td><td></td><td></td><td></td><td></td><td></td><td></td><td></td><td></td><td></td><td></td><td></td><td></td><td></td><td></td><td></td><td></td><td></td><td></td><td></td><td></td><td></td><td></td><td></td><td></td><td></td></tr<> | If's home countryDegree of developmentDevelopmentCountriesCountr
 | nt's home country Degree of development Total Developed Developing Total Comminer Commines 36 est further processing 2 1 3 Total 0 1 1 1 | $\begin{array}{c c} \text{nt's home country} \\ \hline Developed \\ \hline Developed \\ \hline Developed \\ \hline Countries \\ \hline Countries \\ \hline Countries \\ \hline Countries \\ \hline 1 \\ \hline 2 \\ \hline 1 \\ \hline 0 \\ \hline 1 \\ \hline 0 \\ \hline 1 \\ \hline \end{array} \begin{array}{c} Total \\ \hline Total \\ \hline Total \\ \hline Total \\ \hline 1 \\ \hline 3 \\ \hline 1 \\ \hline \end{array}$
 | Degree of development Total Developed Developing Total Countries Countries 36 ng 21 15 36 | Degree of development Developed Developing Countries Countries ng 21 15 | Degree of development
Developed Developing Total
Countries Countries | Degree of development
Developed Developing Total
Countries Countries
 | Degree of development
Developed Developing Total

 | |
 | | |
 | | |
 | | |
 | | |
 | | |
 | | |
 | | |
 | | |
 | | |
 | | |
 | | |
 | |
| development Total $\frac{\text{development}}{Countries}$ Total $\frac{Development}{15}$ 36 15 36 15 36 16 40 16 40 16 10 16 10 16 10 16 10 16 10 16 10 16 10 16 10 16 10 16 10 16 10 12 10 14 45 10 11 14 44
 | development Total $\frac{levelopment}{Countres}$ Total $\frac{Development}{13}$ Total 1 3 1 3 1 3 1 3 1 3 1 3 1 3 1 3 1 3 1 3 1 3 1 3 1 3 1 3 1 3 1 3 1 3 1 3 1 2 1 2 1 2 1 2 1 2 1 2 1 2 1 2 1 1 2 1 1 1 2 1 1 1 2 1 1 1 2 1 2 1 2 1 1 1 2 <td>development Total $\frac{Developting}{Developting}$ Total $\frac{Developting}{13}$ Total $\frac{1}{15}$ $\frac{3}{36}$ $\frac{1}{16}$ $\frac{3}{16}$ $\frac{1}{16}$ $\frac{3}{16}$ $\frac{1}{16}$ $\frac{3}{16}$ $\frac{1}{16}$ $\frac{3}{16}$ $\frac{1}{16}$ $\frac{3}{16}$ $\frac{1}{16}$ $\frac{23}{16}$ $\frac{1}{23}$ $\frac{23}{14}$ $\frac{1}{23}$ $\frac{23}{14}$ $\frac{1}{2}$ $\frac{23}{23}$ $\frac{1}{2}$ $\frac{23}{23}$ $\frac{1}{2}$ $\frac{23}{23}$ $\frac{1}{2}$ $\frac{23}{23}$ $\frac{1}{2}$ $\frac{1}{2}$ $\frac{1}{2}$ $\frac{23}{23}$ $\frac{1}{2}$ $\frac{1}{2}$</td> <td>development Total $\frac{levelopment}{Countries}$ Total $\frac{Development}{15}$ 36 15 36 15 36 15 36 16 40 have an expected frequency of less 16 1 0 1 16 10 16 12 16 12 14 45 0.05 0.05 asurement and the degree of 0.05 17 1 10 14 44</td> <td>development Total Developing Total $Developing$ Total $Countries$ 36 1 3 1 3 1 3 1 3 1 3 1 3 1 3 1 3 1 3 1 3 1 3 1 3 1 3 1 40 lice 40 lice 40 lice 40 lice 10 lice 45 1 23 1 23 1 23 1 45 005 005 asurement and the degree of 0 1 10 1 10 1 10 1 10</td> <td>development Total <math>Levelopment Total <math>Development Total $Countries 36 1 3 1 3 1 3 1 3 1 3 1 3 1 3 1 3 1 3 1 3 1 3 1 3 1 3 1 3 1 40 countries Total countries Total 0.05 surement and the degree of 0.05 surement and the degree of 1 10 1 10$</math></math></td> <td>development Total <math>Development Total <math>Countries 36 15 36 15 36 16 40 have an expected frequency of less 16 1 1 3 1 2 1 23 1 3 1</math></math></td> <td>development Total <math>Evelopment Total <math>Countries 36 15 36 16 10 1 3 1 3 1 1 1 3 1 1 1 1 1 1 1 1 1 1 1 1 1 22 1 22 1 22 1 22 1 22 1 22 1 22 1 22 1 23 1 23 1 23 1 23 1 23 1 23 1 3 0.05 0.05 surrement and the degree of $Countries 0.05$</math></math></td> <td>of less</td> <td>of less</td> <td>of less</td> <td>If's home countryDegree of developmentDevelopedDevelopingTotalCountriesCountriesIDevelopingTotalCountriesIISet further processing21IISet further processing21IITotal24ISet further processing2II<th c<="" td=""><td>If's home countryDegree of developmentDevelopedCountriesCountrie</td><td>nt's home country Degree of development Total Development Development Development Development Comminer Commines Address further processing 21 2 15 36 1 2 1 1 1</td><td>nt's home country
<u>Degree of development</u>
<u>Developed</u>
<u>Countries</u>
<u>Countries</u>
address further processing
est further processing
1 0 1 1 3 4 1 2 1 1 2 1 2 1 1 2 2 1 2 1 2 2 2 2 2</td><td>Degree of development Total Developed Developing Total Countries Countries 36 ng 21 15 36</td><td>Degree of developmentDevelopedDevelopingTotalCountriesCountries1536</td><td>Degree of development
Developed Developing Total
Countries Countries</td><td>Degree of development
Developed Developing Total
Countries Countries</td><td>Degree of development
Developed Developing Total</td><td></td><td></td><td></td><td></td><td></td><td></td><td></td><td></td><td></td><td></td><td></td><td></td><td></td><td></td><td></td><td></td><td></td><td></td><td></td><td></td><td></td><td></td><td></td><td></td><td></td><td></td><td></td><td></td><td></td><td></td><td></td><td></td><td></td><td></td><td></td></th></td> | development Total $\frac{Developting}{Developting}$ Total $\frac{Developting}{13}$ Total $\frac{1}{15}$ $\frac{3}{36}$ $\frac{1}{16}$ $\frac{3}{16}$ $\frac{1}{16}$ $\frac{3}{16}$ $\frac{1}{16}$ $\frac{3}{16}$ $\frac{1}{16}$ $\frac{3}{16}$ $\frac{1}{16}$ $\frac{3}{16}$ $\frac{1}{16}$ $\frac{23}{16}$ $\frac{1}{23}$ $\frac{23}{14}$ $\frac{1}{23}$ $\frac{23}{14}$ $\frac{1}{2}$ $\frac{23}{23}$ $\frac{1}{2}$ $\frac{23}{23}$ $\frac{1}{2}$ $\frac{23}{23}$ $\frac{1}{2}$ $\frac{23}{23}$ $\frac{1}{2}$ $\frac{1}{2}$ $\frac{1}{2}$ $\frac{23}{23}$ $\frac{1}{2}$

 | development Total $\frac{levelopment}{Countries}$ Total $\frac{Development}{15}$ 36 15 36 15 36 15 36 16 40 have an expected frequency of less have an expected frequency of less 16 1 0 1 16 10 16 12 16 12 14 45 0.05 0.05 asurement and the degree of 0.05 17 1 10 14 44
 | development Total Developing Total $Developing$ Total $Countries$ 36 1 3 1 3 1 3 1 3 1 3 1 3 1 3 1 3 1 3 1 3 1 3 1 3 1 3 1 40 lice 40 lice 40 lice 40 lice 10 lice 45 1 23 1 23 1 23 1 45 005 005 asurement and the degree of 0 1 10 1 10 1 10 1 10

 | development Total $Levelopment Total Development Total Countries 36 1 3 1 3 1 3 1 3 1 3 1 3 1 3 1 3 1 3 1 3 1 3 1 3 1 3 1 3 1 40 countries Total countries Total 0.05 surement and the degree of 0.05 surement and the degree of 1 10 1 10 $
 | development Total $Development Total Countries 36 15 36 15 36 16 40 have an expected frequency of less 16 1 1 3 1 2 1 23 1 3 1$ | development Total $Evelopment Total Countries 36 15 36 16
10 1 3 1 3 1 1 1 3 1 1 1 1 1 1 1 1 1 1 1 1 1 22 1 22 1 22 1 22 1 22 1 22 1 22 1 22 1 23 1 23 1 23 1 23 1 23 1 23 1 3 0.05 0.05 surrement and the degree of Countries 0.05 $ | of less | of less | of less
 | If's home countryDegree of developmentDevelopedDevelopingTotalCountriesCountriesIDevelopingTotalCountriesIISet further processing21IISet further processing21IITotal24ISet further processing2II <th c<="" td=""><td>If's home countryDegree of developmentDevelopedCountriesCountrie</td><td>nt's home country Degree of development Total Development Development Development Development Comminer Commines Address further processing 21 2 15 36 1 2 1 1 1</td><td>nt's home country
<u>Degree of development</u>
<u>Developed</u>
<u>Countries</u>
<u>Countries</u>
address further processing
est further processing
1 0 1 1 3 4 1 2 1 1 2 1 2 1 1 2 2 1 2 1 2 2 2 2 2</td><td>Degree of development Total Developed Developing Total Countries Countries 36 ng 21 15 36</td><td>Degree of developmentDevelopedDevelopingTotalCountriesCountries1536</td><td>Degree of development
Developed Developing Total
Countries Countries</td><td>Degree of development
Developed Developing Total
Countries Countries</td><td>Degree of development
Developed Developing Total</td><td></td><td></td><td></td><td></td><td></td><td></td><td></td><td></td><td></td><td></td><td></td><td></td><td></td><td></td><td></td><td></td><td></td><td></td><td></td><td></td><td></td><td></td><td></td><td></td><td></td><td></td><td></td><td></td><td></td><td></td><td></td><td></td><td></td><td></td><td></td></th> | <td>If's home countryDegree of developmentDevelopedCountriesCountrie</td> <td>nt's home country Degree of development Total Development Development Development Development Comminer Commines Address further processing 21 2 15 36 1 2 1 1 1</td> <td>nt's home country
<u>Degree of development</u>
<u>Developed</u>
<u>Countries</u>
<u>Countries</u>
address further processing
est further processing
1 0 1 1 3 4 1 2 1 1 2 1 2 1 1 2 2 1 2 1 2 2 2 2 2</td> <td>Degree of development Total Developed Developing Total Countries Countries 36 ng 21 15 36</td> <td>Degree of developmentDevelopedDevelopingTotalCountriesCountries1536</td> <td>Degree of development
Developed Developing Total
Countries Countries</td> <td>Degree of development
Developed Developing Total
Countries Countries</td> <td>Degree of development
Developed Developing Total</td> <td></td>
 | If's home countryDegree of developmentDevelopedCountriesCountrie | nt's home country Degree of development Total Development Development Development Development Comminer Commines Address further processing 21 2 15 36 1 2 1 1 1 | nt's home country
<u>Degree of development</u>
<u>Developed</u>
<u>Countries</u>
<u>Countries</u>
address further processing
est further processing
1 0 1 1 3 4 1 2 1 1 2 1 2 1 1 2 2 1 2 1 2 2 2 2 2
 | Degree of development Total Developed Developing Total Countries Countries 36 ng 21 15 36 | Degree of developmentDevelopedDevelopingTotalCountriesCountries1536 | Degree of development
Developed Developing Total
Countries Countries
 | Degree of development
Developed Developing Total
Countries Countries

 | Degree of development
Developed Developing Total |
 | | | |
 | | |
 | | |
 | | | |
 | | |
 | | |
 | | |
 | | |
 | | |
 | | |
 | |
 | |
| ferelogment Total Development Total $Countries 36 1 3 1 3 1 3 1 3 1 3 1 3 1 3 1 3 1 3 1 3 1 3 1 3 1 3 1 3 1 3 1 3 1 2 1 45 1 3 1 3 1 3 1 3 1 3 1 3 1 45 1 1 1 1 1 1 1 1 1 1 1 1 1 1 $
 | firstelignment Total $Constricts Total Constricts 36 1 5 36 1 1 3 1 1 3 1 1 3 1 1 3 1 1 3 1 1 3 1 1 3 1 1 3 1 1 3 1 1 3 1 23 1 1 23 1 1 23 1 1 23 1 1 23 1 1 23 1 1 23 1 1 23 1 1 23 1 1 23 1 1 3 1 1 1 1 0.05 1 1 1 1 1 1 1 1 1 1 1 1 1 1 $
 | firsteloyment Total $Countries Total Countries 36 1 5 36 1 1 3 1 1 3 1 1 3 1 1 3 1 1 3 1 1 3 1 1 3 1 1 3 1 1 3 1 23 1 1 23 1 1 23 1 1 23 1 1 23 1 1 23 1 1 23 1 1 23 1 1 23 1 1 23 1 1 23 1 1 3 1 0.05 0.05 0.05 1 1 1 1 1 1 1 1 1 1 1 1 $

 | ferelogment Total Development Total $\begin{bmatrix} Development 1 36 1 1 3 1 1 3 1 1 3 1 1 3 1 1 3 1 1 3 1 1 3 1 3 1 1 3 1 1 3 1 1 2 1 1 23 1 1 23 1 1 23 1 1 23 1 1 23 1 1 23 1 1 23 1 1 23 1 1 23 1 1 23 1 1 1 23 1 1 23 1 1 1 0.05 1 1 0.05 1 $
 | ferelogment Total Development Total $Development$ 1 36 1 3 36 1 3 1 3 1 3 1 3 1 3 1 3 1 3 1 3 1 3 1 3 1 3 1 3 1 1 3 1 1 1 2 1 1 2 1 2 1 2 1 2 1 2 1 2 1 2 1 2 1 2 1 2 1 2 1 2 1 2 1 2 1 1 2 1 1 1 2 1 <td< td=""><td>fereiopment Total Development Total Development 15 36 15 36 1 15 36 1 16 1 3 16 1 3 16 1 3 16 1 3 16 1 3 17 23 1 23 1 23 1 23 1 23 1 23 1 23 1 23 1 23 1 23 1 23 1 23 1 23 1 23 1 23 1 23 1 23 1 23 1 1 0.05 surrenet and the degree of 0.05 17 8 17 8 17 10 10</td><td>Interchant Total Image: Total Countries Total Total Countries 36 1 15 36 1 3 1 1 3 1 1 3 1 1 3 1 1 3 1 1 3 1 1 3 1 1 3 1 1 3 1 1 23 1 1 23 1 1 23 1 1 23 1 1 22 1 1 22 1 1 22 1 1 22 1 1 22 1 1 22 1 1 22 1 1 22 1 1 22 1 1 3 1 1 3 1 1 3 1 1 3 1 1 5 1 1 5 1 1 5 1 5</td><td>development Total Developming Total Developming Total Countries 3 1 3 0 1 1 3 1 3 1 3 1 3 1 3 1 3 1 3 1 3 1 3 1 3 1 40 lenetry less than one so χ^2 is not uency less than one so χ^2 is not leveloping Total espondent's home country eveloping Total 0.05 14 0.05 0.05 0.05 0.05 0.05 0.05 0.05 0.05 0.05 0.05 0.05 0.05 0.05 0.05 0.05 0.05 0.05 0.05 0.05</td><td>of less</td><td>of less</td><td>of less</td><td>Developed$Developing$$Total$<math>Developed$Developing$$Total$<math>Developed$Developing$$Total$<math>Developed$Developing$$Total$<math>Developed$Developing$$Total$<math>Developed$Developing$$Total$<math>Developed$Developing$$Total$<math>Developed$Developing$$Developing$<math>Developed$Developed$$Developing$<math>Developed$Developed$$Developing$<math>Developed$Developed$$Developed$<math>Developed$Developed$$Developed$<math>Developed$Developed$$Developed$<math>Developed$Developed$$Developed$<math>Developed$Developed$$Develope$</math></math></math></math></math></math></math></math></math></math></math></math></math></math></td><td>If S home country
$\begin{array}{c c} Degree of development \\ \hline Developed \\ \hline Countries \\ countries \\ \hline Countr$</td><td>If S home country
$\begin{array}{c c} Development \\ \hline Developed \\ \hline Countries \\ \hline \hline 1 \\ \hline 15 \\ \hline 36 \\ \hline 1 \\$</td><td>nt S home country
<u>Developed</u> <u>Development</u>
<u>Developed</u> <u>Developing</u>
<u>Countries</u> <u>Countries</u>
ddress further processing 21 15 36
es further processing 2 1 0 1</td><td>Degree of development Total Developed Developing Total Countries Countries 36 ng 21 15 36</td><td>Degree of developmentTotalDevelopedDevelopingTotalCountriesCountries15ng211536</td><td>Degree of development
Developed Developing Total
Countries Countries</td><td>Degree of development
Developed Developing Total
Countries Countries</td><td>Degree of development
Developed Developing Total</td><td></td><td></td><td></td><td></td><td></td><td></td><td></td><td></td><td></td><td></td><td></td><td></td><td></td><td></td><td></td><td></td><td></td><td></td><td></td><td></td><td></td><td></td><td></td><td></td><td></td><td></td><td></td><td></td><td></td><td></td><td></td><td></td><td></td><td></td><td></td></td<> | fereiopment Total Development Total Development 15 36 15 36 1 15 36 1 16 1 3 16 1 3 16 1 3 16 1 3 16 1 3 17 23 1 23 1 23 1 23 1 23 1 23 1 23 1 23 1 23 1 23 1 23 1 23 1 23 1 23 1 23 1 23 1 23 1 23 1 1 0.05 surrenet and the degree of 0.05 17 8 17 8 17 10 10
 | Interchant Total Image: Total Countries Total Total Countries 36 1 15 36 1 3 1 1 3 1 1 3 1 1 3 1 1 3 1 1 3 1 1 3 1 1 3 1 1 3 1 1 23 1 1 23 1 1 23 1 1 23 1 1 22 1 1 22 1 1 22 1 1 22 1 1 22 1 1 22 1 1 22 1 1 22 1 1 22 1 1 3 1 1 3 1 1 3 1 1 3 1 1 5 1 1 5 1 1 5 1 5
 | development Total Developming Total Developming Total Countries 3 1 3 0 1 1 3 1 3 1 3 1 3 1 3 1 3 1 3 1 3 1 3 1 3 1 40 lenetry less than one so χ^2 is not uency less than one so χ^2 is not leveloping Total espondent's home country eveloping Total 0.05 14 0.05 0.05 0.05 0.05 0.05 0.05 0.05 0.05 0.05 0.05 0.05 0.05 0.05 0.05 0.05 0.05 0.05 0.05 0.05
 | of less | of less | of less | Developed $Developing$ $Total$ $DevelopedDevelopingTotalDevelopedDevelopingTotalDevelopedDevelopingTotalDevelopedDevelopingTotalDevelopedDevelopingTotalDevelopedDevelopingTotalDevelopedDevelopingDevelopingDevelopedDevelopedDevelopingDevelopedDevelopedDevelopingDevelopedDevelope$
 | If S home country
$\begin{array}{c c} Degree of development \\ \hline Developed \\ \hline Countries \\ countries \\ \hline Countr$ | If S home country
$\begin{array}{c c} Development \\ \hline Developed \\ \hline Countries \\ \hline \hline 1 \\ \hline 15 \\ \hline 36 \\ \hline 1 \\ $ | nt S home country
<u>Developed</u> <u>Development</u>
<u>Developed</u> <u>Developing</u>
<u>Countries</u> <u>Countries</u>
ddress further processing 21 15 36
es further processing 2 1 0 1 | Degree of development Total Developed Developing Total Countries Countries 36 ng 21 15 36
 | Degree of developmentTotalDevelopedDevelopingTotalCountriesCountries15ng211536 | Degree of development
Developed Developing Total
Countries Countries | Degree of development
Developed Developing Total
Countries Countries | Degree of development
Developed Developing Total

 | |
 | | | |
 | | |
 | |
 | | | |
 | | |
 | | |
 | | |
 | | |
 | | |
 | | |
 | |
 | |
| tereforment Total $Development$ $Total Development 16 36 15 36 1 16 40 16 40 have an expected frequency of less 16 40 hereiopment 7 23 14 45 23 14 45 23 0.05 0.05 0.06 asurement and the degree of 0.05 17 14 44 44 $
 | tereforment Total $\frac{\text{Development}}{15}$ $\frac{7}{36}$ 15 $\frac{3}{36}$ 15 $\frac{3}{36}$ 10 $\frac{1}{16}$ $\frac{3}{40}$ have an expected frequency of less $\frac{1}{14}$ $\frac{2}{3}$ $\frac{1}{14}$ $\frac{2}{3}$ $\frac{1}{14}$ $\frac{1}{14}$ $\frac{1}{23}$ $\frac{1}{20}$ $\frac{1}{14}$ $\frac{1}{23}$ $\frac{1}{20}$ $\frac{1}{2}$
 | tereforment Total $Development Total Development 15 36 15 36 1 15 36 1 10 1 3 10 1 3 10 1 3 10 1 3 10 1 3 10 2 1 10 2 3 10 10 10 10 10 10 10 11 22 11 22 11 11 22 11 11 22 11 11 22 11 11 22 11 11 22 11 11 22 11 11 22 11 12 13 11$

 | tereforment Total $Counties 36 1 3 1 3 1 3 1 3 1 3 1 3 1 3 1 3 1 3 1 3 1 3 1 3 1 3 1 3 1 2 1 2 1 2 1 2 1 2 1 2 1 2 1 2 1 2 1 2 2 1 2 1 2 1 2 1 2 1 2 1 2 1 2 1 2 1 2$
 | terelopment Total $Development Total Countries 36 13 36 10 1 10 1 10 1 10 1 10 1 10 1 10 1 10 1 10 2 11 23 11 23 11 23 11 23 11 23 11 23 12 23 11 23 12 23 12 23 12 23 12 23 12 23 13 45 0.05 0.05 Burrelopment Total 0.05 0.05 11 44 $
 | Ievelopment Total $Development Total Development 1 15 36 15 36 1 3 1 3 1 3 1 3 1 3 1 3 1 3 1 3 1 3 1 3 1 3 1 3 1 2 1 2 1 4 2 1 1 4 2 1 2 $
 | Interclomment Total Development Total 15 36 15 36 15 36 15 36 15 36 16 40 16 1 16 1 16 40 16 1 16 1 16 10 16 10 16 10 16 10 16 10 16 10 16 10 16 10 16 10 16 10 17 23 14 45 17 23 17 23 17 23 17 23 17 23 17 23 190 204 11 45 17 23 17 23 17 23 17 23 17 23 11 5 17 5 <td>tereforment Total Development Total $Development$ Total 15 36 15 36 1 3 1 3 1 3 1 36 1 36 1 3 1 3 1 3 1 3 16 40 have an expected frequency of less 16 40 have an expected frequency of less 16 40 16 10 16 10 16 10 14 23 14 45 0.05 0.05</td> <td>of less</td> <td>of less</td> <td>of less</td> <td>Degree of development Degree of development Developed Developing Total Development Countries Total Countries 36 est further processing 21 1 0 1 3 Total 24 16 40</td> <td>Degree of development Total Developed Developing Total Developed Developing Total Commiss Commiss 36 est further processing 2 1 3 est further processing 2 1 3 Total 24 16 40</td> <td>the shorter contrict y
Developed Development Total
Countries Countries 36
est further processing 21 15 36
est further processing 2 1 0 1
Total 2 1 0 1</td> <td>the structure country <u>Degree of development</u>
<u>Developed Developing</u> Total
<u>Countries Countries</u>
address further processing 21 15 36
es further processing 2 1 0 1</td> <td>Degree of development Developed Developing Total Countries Countries 36</td> <td>Degree of developmentDevelopedDevelopingTotalCountriesCountriesCountries1536</td> <td>Degree of development
Developed Developing Total
Countries Countries</td> <td>Degree of development
Developed Developing Total
Countries Countries</td> <td>Degree of development
Developed Developing Total</td> <td></td>
 | tereforment Total Development Total $Development$ Total 15 36 15 36 1 3 1 3 1 3 1 36 1 36 1 3 1 3 1 3 1 3 16 40 have an expected frequency of less 16 40 have an expected frequency of less 16 40 16 10 16 10 16 10 14 23 14 45 0.05 0.05 0.05 0.05 0.05 0.05 0.05 0.05 0.05 0.05 0.05 0.05 0.05 0.05 0.05 0.05 | of less | of less | of less
 | Degree of development Degree of development Developed Developing Total Development Countries Total Countries 36 est further processing 21 1 0 1 3 Total 24 16 40 | Degree of development Total Developed Developing Total Developed Developing Total Commiss Commiss 36 est further processing 2 1 3 est further processing 2 1 3 Total 24 16 40
 | the shorter contrict y
Developed Development Total
Countries Countries 36
est further processing 21 15 36
est further processing 2 1 0 1
Total 2 1 0 1 | the structure country <u>Degree of development</u>
<u>Developed Developing</u> Total
<u>Countries Countries</u>
address further processing 21 15 36
es further processing 2 1 0 1
 | Degree of development Developed Developing Total Countries Countries 36 | Degree of developmentDevelopedDevelopingTotalCountriesCountriesCountries1536 | Degree of development
Developed Developing Total
Countries Countries | Degree of development
Developed Developing Total
Countries Countries
 | Degree of development
Developed Developing Total

 | |
 | | |
 | | |
 | | |
 | | |
 | | |
 | | |
 | | |
 | | |
 | | |
 | | |
 | | |
 | |
| development Total $Countries 36 15 36 15 36 15 36 15 36 16 40 have an expected frequency of less uency less than one so \chi^2 is not uency less than one so \chi^2 uency less than one so \chi$
 | development Total Development 13 13 36 15 36 15 36 15 36 16 40 have an expected frequency of less field agricultural 16 40 16 40 14 45 14 45 0.05 17 0.05 17 16 17 16 17 16 17 0.05 17 16 17 16 17 16 17 16 17 16 17 16 17 16 17
 | development Total Development Total $Development 15 36 15 36 1 15 36 1 16 1 3 16 1 3 16 1 3 16 1 3 16 1 3 16 1 3 16 40 16 40 16 40 16 21 16 23 17 23 17 23 17 23 17 23 17 23 17 23 17 23 17 23 17 23 17 23 17 23 17 23 19 17 19 17 11 17 12 17 14 44 $

 | development Total $Countries 36 15 36 15 36 15 36 15 36 16 40 have an expected frequency of less uency less than one so \chi^2 is not espondent's home country eretopment 14 22 14 23 14 23 14 23 14 23 14 23 14 23 14 23 14 23 14 24 0.05 asurement and the degree of 14 44 $
 | development Total $Countries 36 15 36 15 36 15 36 15 36 15 36 16 40 have an expected frequency of less quency less than one so \chi^2 is not uency less than one so \chi^2 is not uency less than one so \chi^2 is not 16 40 16 10 16 10 14 45 14 45 12 23 14 45 12 23 12 23 14 45 0.05 0.05 Burrelopment Total 0.05 0.05 14 44 16 10 14 44 $
 | tereforment Total Development Total $Counties 36 1 3 1 3 1 3 1 3 1 3 1 3 1 3 1 3 1 3 1 3 1 3 1 3 1 3 1 3 1 3 1 40 pereforment Total Countries 23 1 45 1 45 1 45 0.05 0.05 asurement and the degree of 1 10 1 10 1 10 $
 | tereforment Total Development Total Development 1 15 36 10 1 10 1 10 1 10 1 10 1 10 1 10 1 10 1 10 1 10 1 10 2 10 2 10 23 11 23 12 23 12 23 12 23 12 23 12 23 13 35 14 45 0.05 0.05 asurement and the degree of 20 17 8 17
 | tereforment Total Countries 36 13 36 15 36 10 1 10 10 10 1 10 1 10 16 10 16 10 16 10 16 10 16 10 16 10 16 10 22 12 23 12 23 14 45 0.05 0.05 Burrement and the degree of 0.05 5 17 5 17 | of less | of less
 | of less | $\begin{array}{c cccc} Degree of development \\ \hline Developed \\ \hline Developed \\ \hline Developed \\ \hline Countries \\ \hline \hline Countries \\ \hline \hline Countries \\ \hline $ | Degree of development Degree of development Developed Developing Total Development Countries Countries Countries Countries Constrained 21 15 36 est further processing 2 1 1 1 0 1 1
 | $\begin{array}{c c} Degree of development \\ \hline Developed \\ Countries \\ Countries \\ Countries \\ contries \\ contries \\ 1 \\ 1 \\ 1 \\ 1 \\ 1 \\ 1 \\ 1 \\ 1 \\ 1 \\ $ | Degree of development Density of development Developed Developing Total Development Countries Countries Constraines 21 1 3 est further processing 2 1 0
 | Degree of development Total Developed Developing Total Countries Countries 36 | Degree of development Development Total Developed Developing Total Commises Commises Total ng 21 15 36 | Degree of development
Developed Developing Total
Countries Countries | Degree of development
Developed Developing Total
Commines Commises
 | Degree of development
Developed Developing Total

 | |
 | | |
 | | |
 | | |
 | | |
 | | |
 | | |
 | | |
 | | |
 | | |
 | | |
 | | |
 | |
| development Total Developming Total 15 36 15 36 16 40 have an expected frequency of less uency less than one so χ^2 is not uency less than one so χ^2 is not 16 40 16 40 12 23 12 23 12 23 14 45 0.05 0.05 Burrement and the degree of 14 44
 | tertonnent Total $Dereforment 10 15 36 15 36 15 36 16 40 have an expected frequency of less 16 40 16 40 12 23 14 45 12 23 12 23 13 23 14 45 0.05 asurement and the degree of 12 17 13 17 14 44 $
 | tereforment Total Development Total 13 36 15 36 15 36 15 36 10 1 10 1 10 1 10 1 10 1 10 1 10 1 10 1 10 1 10 1 10 2 11 23 11 45 11 45 11 23 11 45 0.05 0.05 Bsurement and the degree of 11 10 14 44

 | development Total $\frac{levelopment}{Countries}$ $7otal \frac{15}{16} \frac{3}{16} \frac{15}{16} \frac{3}{16} \frac{1}{16} \frac{3}{16} \frac{1}{16} \frac{3}{16} \frac{1}{16} \frac{3}{16} \frac{1}{16} \frac{1}{16} \frac{1}{16} \frac{1}{16} \frac{1}{16} \frac{1}{16} \frac{1}{16} \frac{2}{12} \frac{1}{16} \frac{2}{23} \frac{1}{16} \frac{2}{23} \frac{1}{16} \frac{2}{23} \frac{1}{23} \frac{2}{23} \frac{1}{2} \frac{2}{23} \frac{1}{2} \frac{2}{23} \frac{1}{2} \frac{2}{23} \frac{1}{2} \frac{2}{23} \frac{1}{2} \frac{2}{2} \frac{1}{2} \frac{2}{2} \frac{1}{2} <$
 | development Total Developming Total Developming 15 36 15 36 1 16 1 3 1 1 3 1 1 3 1 1 3 1 1 3 1 1 3 1 1 3 1 1 3 1 16 10 1 16 10 1 23 10 1 23 11 1 23 11 1 23 11 1 23 11 1 23 11 1 3 11 1 45 11 0.05 17 12 1 1 10 1 1 10 1 1 10 1 10 11
 | development Total Development Total Countries 36 15 36 16 40 1 3 1 3 1 3 1 3 1 3 1 3 1 3 1 3 1 3 1 3 1 3 1 3 1 40 gical assets and agricultural espondent's home country evelopment Total Developing Total 0.05 14 0.05 0.05 asurement and the degree of 0.05 1 17 1 17 1 17 1 17 1 17 1 17 1 17 1 17 1 17 1 17 1 17
 | development Total $Countries 36 15 36 15 36 15 36 16 40 have an expected frequency of less uency less than one so \chi^2 is not uency less than one so \chi^2 is not uency less than one so \chi^2 is not tical assets and agricultural espondent's home country erelopment 7 23 14 45 0.05 asurement and the degree of 60 17 60 17 60 61 $
 | development Total Development Total Development 15 36 15 36 1 16 1 3 1 1 3 1 1 3 1 1 3 1 1 3 1 1 3 1 1 3 1 1 1 1 2 1 14 23 23 14 45 33 14 45 33 12 14 45 0.05 0.05 0.05 Burrement and the degree of 0.05 0.05 5 1 1 5 1 1 | is not | of less
 | of less | $\begin{array}{c c c c c c c c c c c c c c c c c c c $ | $\begin{array}{c cccc} \hline Degree of development \\ \hline Developed \\ \hline Developed \\ Countries \\ \hline Countr$
 | Degree of development Total Developed Developing Total Developed Commises Commises Commises Commises 1 est further processing 21 15 Total 1 0 1 Total 1 0 1 | Degree of development Total Developed Developming Total Developed Countries 36 Countries 21 15 36 est further processing 2 1 3 1 0 1 3 | Degree of developmentDevelopedDevelopingTotalDevelopedCountriesCountriesCountries1536
 | Degree of development Developed Developing Total Countries Countries 36 | Degree of development
Developed Developing Total
Countries Countries | Degree of development
Developed Developing Total
Commines Commines
 | Degree of development
Developed Developing Total

 | $\chi^2 { m Test}$ development of the | $\chi^2 Test$
of the standard and the degree of development of the
 | $\chi^2 Test$
of the standard and the degree of development of the | $\chi^2 Test$
of the standard and the degree of development of the | $\chi^2 \mathrm{Test}$
 | $\chi^2 Test$ | $\chi^2 Test$ | $\chi^2 Test$
 | Appendix OA $\chi^2 Test$ $\chi^2 test$ of the standard and the degree of development of the | $\chi^2 Test$ | $\chi^2 Test$
of the standard and the degree of development of the
 | $\chi^2 Test$
of the standard and the degree of development of the | $\chi^2 \mathrm{Test}$ | $\chi^2 Test$
f the standard and the degree of development of the
 | $\chi^2 { m Test}$ development of the | $\chi^2 { m Test}$ | $\chi^2 { m Test}$ | $\chi^2 { m Test}$ development of the
 | $\hat{\chi}^2 { m Test}$ of the standard and the degree of development of the | $\hat{\chi}^2 { m Test}$ of the standard and the degree of development of the | $\hat{\chi}^2 { m Test}$ of the standard and the degree of development of the
 | $\hat{\chi}^2 { m Test}$ of the standard and the degree of development of the | $\hat{\chi}^2 { m Test}$ of the standard and the degree of development of the | $\hat{\chi}^2 { m Test}$ of the standard and the degree of development of the
 | $\chi^2 { m Test}$ development of the | $\chi^2 { m Test}$ development of the | $\chi^2 { m Test}$ development of the
 | $\chi^2{ m Test}$ development of the | $\chi^2{ m Test}$ of the standard and the degree of development of the | $\chi^{2}\mathrm{Test}$ file standard and the degree of development of the
 | $\chi^{\star} \mathrm{Test}$ of the standard and the degree of development of the | |
 | | ent's home country
 | |
| Itereforment Total $Development Total Countries 36 15 36 15 36 16 1 16 1 16 1 16 1 16 1 16 1 16 1 16 1 16 1 16 1 16 1 16 1 16 1 16 1 16 1 16 1 17 23 14 45 17 23 17 23 11 45 11 1 2005 17 21 23 17 23 17 23 16 45 0.05 17 28 17 8 17 8<$
 | development Total Development Total Development Total 1 3 1 3 1 3 1 3 1 3 1 3 1 3 1 3 1 3 1 40 have an expected frequency of less have an expected frequency of less have an expected frequency of less 16 40 16 40 16 40 gical assets and agricultural spondent's home country tereforment 14 45 12 23 11 23 12 23 11 23 12 23 12 23 13 23 14 45 0.05 3 12 13 14 44
 | development Total Developing Total $Countries$ 3 1 3 1 3 1 3 1 3 1 3 1 3 1 3 1 3 1 3 1 3 1 3 1 1 1 1 1 23 1 23 1 23 1 23 1 23 1 23 1 23 1 23 1 23 1 23 1 23 1 23 1 23 1 23 1 23 1 1 20 17 1 17 20 17 1 17 1 17 1 17 1 17 1 17 1 <td< td=""><td>Itereforment Total Developing Total $Countries$ 36 15 36 16 1 1 3 16 10 16 10 17 23 18 7 23 23 14 45 14 45 14 45 17 23 19 17 205 14 005 17 18 17 19 17 14 44</td><td>Itereforment Total <math>Developing Total <math>Developing Total 15 36 15 36 16 40 have an expected frequency of less have an expected frequency of less uency less than one so χ^2 is not uency less than one so χ^2 is not ield agree of trequents $Development$ 14 23 12 23 12 23 12 14 44 </math></math></td><td>development Total <math>Developing Total <math>Developing Total 15 36 15 36 16 40 have an expected frequency of less have an expected frequency of less uency less than one so χ^2 is not uency less than one so χ^2 is not ield agricultural espondent's home country $evelopment$ 14 23 13 14 23 14 23 12 23 14 23 14 23 200 21 22 14 25 14 25 17 8 17 8 </math></math></td><td>development Total $Development$ 15 36 15 36 36 15 36 36 10 1 3 10 1 3 10 1 36 10 16 40 have an expected frequency of less 16 40 herelopment 7 23 14 45 5 17 0.05 0.05 0.05 0.01 surement and the degree of 0.05 0.01 0.01 5 17 5 17 5 17 5 17 5 17 5 17</td><td>development Total $Development$ 15 36 15 36 15 16 1 3 16 1 3 16 1 3 16 1 3 16 1 3 16 1 3 16 1 3 17 23 3 14 45 3 14 45 3 17 23 3 18 23 3 19 23 3 19 23 3 19 23 3 19 23 3 19 23 3 19 23 3 100 3 3 3 0.05 8 9 9 0.05 9 1 3 0.05 5 1 1 5 1 1 3 5 1 1 1<td>of less</td><td>of less
is not</td><td>of less</td><td>$\begin{array}{c c c c c c c c c c c c c c c c c c c$</td><td>$\begin{array}{c c c c c c c c c c c c c c c c c c c$</td><td>Degree of development Total Developed Developing Total Countries Countries 36 est further processing 2 1 3 Total 1 0 1 Total 2 1 0</td><td>Degree of development Total Developted Developting Total Countries Countries 36 defress further processing 21 15 36 est further processing 2 1 3 1 0 1 1</td><td>Degree of development Developed Developing Total Countries Countries 21 15 36</td><td>Degree of development Total Developed Developing Total Countries Countries 15 36</td><td>Degree of development
Developed Developing Total
Countries Countries</td><td>of development
Developing Total
Comming</td><td>of development
Developing Total</td><td>$\chi^2 \mathrm{Test}$ if the standard and the degree of development of the</td><td>$\chi^2 Test$
of the standard and the degree of development of the</td><td>$\chi^2 Test$
χ^2 the standard and the degree of development of the</td><td>$\chi^2 Test$
of the standard and the degree of development of the</td><td>$\chi^2 { m Test}$ of the standard and the degree of development of the</td><td>$\chi^2 Test$
χ^2 Test of the standard and the degree of development of the</td><td>$\chi^2 Test$
χ^2 Test of the standard and the degree of development of the</td><td>$\chi^2 { m Test}$ or χ^2 Test for the standard and the degree of development of the</td><td>Appendix OA $\chi^2 { m Test}$ of the standard and the degree of development of the</td><td>$\chi^2 Test$
χ^2 Test of the standard and the degree of development of the</td><td>$\chi^2 Test$
χ^2 the standard and the degree of development of the</td><td>$\chi^2 Test$
of the standard and the degree of development of the</td><td>$\chi^2 Test$
of the standard and the degree of development of the</td><td>$\chi^2 { m Test}$ of the standard and the degree of development of the</td><td>$\chi^2 { m Test}$ of the standard and the degree of development of the</td><td>$\chi^2 { m Test}$ if the standard and the degree of development of the</td><td>$\chi^2 { m Test}$ if the standard and the degree of development of the</td><td>$\chi^2 \mathrm{Test}$ if the standard and the degree of development of the</td><td>$\hat{\chi}^2 { m Test}$ of the standard and the degree of development of the</td><td>$\hat{\chi}^2 { m Test}$ of the standard and the degree of development of the</td><td>$\hat{\chi}^2 { m Test}$ of the standard and the degree of development of the</td><td>$\hat{\chi}^2 { m Test}$ of the standard and the degree of development of the</td><td>$\hat{\chi}^2 { m Test}$ of the standard and the degree of development of the</td><td>$\hat{\chi}^2 { m Test}$ of the standard and the degree of development of the</td><td>$\chi^2 { m Test}$ if the standard and the degree of development of the</td><td>$\chi^2 { m Test}$ if the standard and the degree of development of the</td><td>$\chi^2 { m Test}$ of the standard and the degree of development of the</td><td>$\chi^2{ m Test}$ of the standard and the degree of development of the</td><td>$\chi^2 { m Test}$ of the standard and the degree of development of the</td><td>$\chi^2 { m Test}$ of the standard and the degree of development of the</td><td>$\chi^{\star} \mathrm{Test}$ of the standard and the degree of development of the</td><td></td><td>. ,</td><td></td><td></td></td></td<>

 | Itereforment Total Developing Total
$Countries$ 36 15 36 16 1 1 3 16 10 16 10 17 23 18 7 23 23 14 45 14 45 14 45 17 23 19 17 205 14 005 17 18 17 19 17 14 44 | Itereforment Total $Developing Total Developing Total 15 36 15 36 16 40 have an expected frequency of less have an expected frequency
of less uency less than one so \chi^2 is not uency less than one so \chi^2 is not ield agree of trequents Development 14 23 14 23 14 23 14 23 14 23 14 23 14 23 14 23 14 23 14 23 14 23 14 23 12 23 12 23 12 14 44 $
 | development Total $Developing Total Developing Total 15 36 15 36 16 40 have an expected frequency of less have an expected frequency of less uency less than one so \chi^2 is not uency less than one so \chi^2 is not ield agricultural espondent's home country evelopment 14 23 14 23 14 23 14 23 14 23 14 23 14 23 14 23 14 23 13 14 23 14 23 12 23 14 23 14 23 200 21 22 14 25 14 25 17 8 17 8 $
 | development Total $Development$ 15 36 15 36 36 15 36 36 10 1 3 10 1 3 10 1 36 10 16 40 have an expected frequency of less 16 40 herelopment 7 23 14 45 5 17 0.05 0.05 0.05 0.01 surement and the degree of 0.05 0.01 0.01 5 17 5 17 5 17 5 17 5 17 5 17
 | development Total $Development$ 15 36 15 36 15 16 1 3 16 1 3 16 1 3 16 1 3 16 1 3 16 1 3 16 1 3 17 23 3 14 45 3 14 45 3 17 23 3 18 23 3 19 23 3 19 23 3 19 23 3 19 23 3 19 23 3 19 23 3 100 3 3 3 0.05 8 9 9 0.05 9 1 3 0.05 5 1 1 5 1 1 3 5 1 1 1 <td>of less</td> <td>of less
is not</td> <td>of less</td> <td>$\begin{array}{c c c c c c c c c c c c c c c c c c c$</td> <td>$\begin{array}{c c c c c c c c c c c c c c c c c c c$</td> <td>Degree of development Total Developed Developing Total Countries Countries 36 est further processing 2 1 3 Total 1 0 1 Total 2 1 0</td> <td>Degree of development Total Developted Developting Total Countries Countries 36 defress further processing 21 15 36 est further processing 2 1 3 1 0 1 1</td> <td>Degree of development Developed Developing Total Countries Countries 21 15 36</td> <td>Degree of development Total Developed Developing Total Countries Countries 15 36</td> <td>Degree of development
Developed Developing Total
Countries Countries</td> <td>of development
Developing Total
Comming</td> <td>of development
Developing Total</td> <td>$\chi^2 \mathrm{Test}$ if the standard and the degree of development of the</td> <td>$\chi^2 Test$
of the standard and the degree of development of the</td> <td>$\chi^2 Test$
χ^2 the standard and the degree of development of the</td> <td>$\chi^2 Test$
of the standard and the degree of development of the</td> <td>$\chi^2 { m Test}$ of the standard and the degree of development of the</td> <td>$\chi^2 Test$
χ^2 Test of the standard and the degree of development of the</td> <td>$\chi^2 Test$
χ^2 Test of the standard and the degree of development of the</td> <td>$\chi^2 { m Test}$ or χ^2 Test for the standard and the degree of development of the</td> <td>Appendix OA $\chi^2 { m Test}$ of the standard and the degree of development of the</td> <td>$\chi^2 Test$
χ^2 Test of the standard and the degree of development of the</td> <td>$\chi^2 Test$
χ^2 the standard and the degree of development of the</td> <td>$\chi^2 Test$
of the standard and the degree of development of the</td> <td>$\chi^2 Test$
of the standard and the degree of development of the</td> <td>$\chi^2 { m Test}$ of the standard and the degree of development of the</td> <td>$\chi^2 { m Test}$ of the standard and the degree of development of the</td> <td>$\chi^2 { m Test}$ if the standard and the degree of development of the</td> <td>$\chi^2 { m Test}$ if the standard and the degree of development of the</td> <td>$\chi^2 \mathrm{Test}$ if the standard and the degree of development of the</td> <td>$\hat{\chi}^2 { m Test}$ of the standard and the degree of development of the</td> <td>$\hat{\chi}^2 { m Test}$ of the standard and the degree of development of the</td> <td>$\hat{\chi}^2 { m Test}$ of the standard and the degree of development of the</td> <td>$\hat{\chi}^2 { m Test}$ of the standard and the degree of development of the</td> <td>$\hat{\chi}^2 { m Test}$ of the standard and the degree of development of the</td> <td>$\hat{\chi}^2 { m Test}$ of the standard and the degree of development of the</td> <td>$\chi^2 { m Test}$ if the standard and the degree of development of the</td> <td>$\chi^2 { m Test}$ if the standard and the degree of development of the</td> <td>$\chi^2 { m Test}$ of the standard and the degree of development of the</td> <td>$\chi^2{ m Test}$ of the standard and the degree of development of the</td> <td>$\chi^2 { m Test}$ of the standard and the degree of development of the</td> <td>$\chi^2 { m Test}$ of the standard and the degree of development of the</td> <td>$\chi^{\star} \mathrm{Test}$ of the standard and the degree of development of the</td> <td></td> <td>. ,</td> <td></td> <td></td> | of less | of less
is not | of less
 | $\begin{array}{c c c c c c c c c c c c c c c c c c c $ | $\begin{array}{c c c c c c c c c c c c c c c c c c c $
 | Degree of development Total Developed Developing Total Countries Countries 36 est further processing 2 1 3 Total 1 0 1 Total 2 1 0 | Degree of development Total Developted Developting Total Countries Countries 36 defress further processing 21 15 36 est further processing 2 1 3 1 0 1 1 | Degree of development Developed Developing Total Countries Countries 21 15 36
 | Degree of development Total Developed Developing Total Countries Countries 15 36 | Degree of development
Developed Developing Total
Countries Countries | of development
Developing Total
Comming
 | of development
Developing Total

 | $\chi^2 \mathrm{Test}$ if the standard and the degree of development of the | $\chi^2 Test$
of the standard and the degree of development of the
 | $\chi^2 Test$
χ^2 the standard and the degree of development of the | $\chi^2 Test$
of the standard and the degree of development of the | $\chi^2 { m Test}$ of the standard and the degree of development of the
 | $\chi^2 Test$
χ^2 Test of the standard and the degree of development of the | $\chi^2 Test$
χ^2 Test of the standard and the degree of development of the | $\chi^2 { m Test}$ or χ^2 Test for the standard and the degree of development of the
 | Appendix OA $\chi^2 { m Test}$ of the standard and the degree of development of the | $\chi^2 Test$
χ^2 Test of the standard and the degree of development of the | $\chi^2 Test$
χ^2 the standard and the degree of development of the
 | $\chi^2 Test$
of the standard and the degree of development of the | $\chi^2 Test$
of the standard and the degree of development of the | $\chi^2 { m Test}$ of the standard and the degree of development of the
 | $\chi^2 { m Test}$ of the standard and the degree of development of the | $\chi^2 { m Test}$ if the standard and the degree of development of the | $\chi^2 { m Test}$ if the standard and the degree of development of the | $\chi^2 \mathrm{Test}$ if the standard and the degree of development of the
 | $\hat{\chi}^2 { m Test}$ of the standard and the degree of development of the | $\hat{\chi}^2 { m Test}$ of the standard and the degree of development of the | $\hat{\chi}^2 { m Test}$ of the standard and the degree of development of the
 | $\hat{\chi}^2 { m Test}$ of the standard and the degree of development of the | $\hat{\chi}^2 { m Test}$ of the standard and the degree of development of the | $\hat{\chi}^2 { m Test}$ of the standard and the degree of development of the
 | $\chi^2 { m Test}$ if the standard and the degree of development of the | $\chi^2 { m Test}$ if the standard and the degree of development of the | $\chi^2 { m Test}$ of the standard and the degree of development of the
 | $\chi^2{ m Test}$ of the standard and the degree of development of the | $\chi^2 { m Test}$ of the standard and the degree of development of the | $\chi^2 { m Test}$ of the standard and the degree
of development of the | $\chi^{\star} \mathrm{Test}$ of the standard and the degree of development of the |
 | . , | |
 | |
| development Total Development Total $\begin{bmatrix} Countries \\ 1 & 3 \\ 1 & 3 \\ 1 & 3 \\ 0 & 1 \\ 0 \\ 1 & 3 \\ 0 \\ 1 & 3 \\ 0 \\ 1 & 3 \\ 0 \\ 1 & 1 \\ 0 \\ 0 \\ 0 \\ 0 \\ 0 \\ 0 \\ 0 \\ 0 \\ 0 \\$
 | tereforment Total $Developing Total Developing Total 1:5 36 1:5 36 1:5 36 1:5 36 1:5 36 1:5 36 1:6 40 have an expected frequency of less uency less than one so \chi^2 is not uency less than one so \chi^2 is not espondent's home country eveloping Total Countries 23 1:7 22 1:7 22 1:7 22 1:7 22 1:7 22 1:7 22 1:7 22 1:7 22 1:7 22 1:7 23 0.05 southere of 0.05 1:7 1:4 44 $
 | teretopment Total Developing Total $Countries 36 1 3 1 3 1 3 1 3 1 3 1 1 1 3 1 3 1 3 1 3 1 3 1 3 1 3 1 3 1 1 1 23 1 23 1 23 1 3 1 3 1 3 1 3 1 3 1 3 1 3 1 3 1 3 1 3 1 1 1 1 1 1 1 1 1 1 1 1 1 $

 | development Total Development Total $Countries 36 15 36 16 40 16 40 16 1 16 1 16 1 16 1 16 1 16 1 16 1 16 1 16 1 16 1 16 1 17 23 14 45 14 45 17 23 18 17 14 45 17 3 17 3 17 3 17 1 1 10 14 44 $
 | development Total Development 1 Development 1 Countries 36 1 3 1 3 1 3 1 3 1 3 1 3 1 3 1 3 1 3 1 3 1 3 1 <td>development Total Development Total Development 1 Countries 3 1 3 1 3 1 3 1 3 1 3 1 3 1 3 1 3 1 3 1 3 1 3 1 3 1 3 1 1 1 23 1 23 1 23 1 23 1 4 0.05 surfaces 0.05 surfaces 0.05 surfaces 1 1 2 1 1 23 1 4 0.05 surfaces</td> <td>development Total Development Total Development 15 36 15 36 1 16 1 3 16 1 3 16 1 3 16 1 3 16 1 3 16 1 3 17 23 1 22 14 45 14 45 14 45 14 45 14 45 0.05 14 asurement and the degree of 0.05 0.05 0.05</td> <td>development Total Development 15 36 15 36 11 3 10 1 3 10 10 1 3 10 10 16 40 have an expected frequency of less 0 10 10 10 11 22 14 45 14 23 14 23 14 25 14 25 14 25 105 0.05 5 17 5 17 5 17 5 17 5 17</td> <td>of less</td> <td>of less</td> <td>of less</td> <td>$\begin{array}{c c c c c c c c c c c c c c c c c c c$</td> <td>Degree of development Total Developed Developing Total Countries Countries Countries ddress further processing 21 15 36 evs further processing 2 1 3 Total 24 16 40</td> <td>Degree of development Development</td> <td>Degree of development Total Developed Developing Total Countries Countries Countries ddress further processing 21 15 36 est further processing 2 1 3</td> <td>Degree of development Total Developed Developing Total Countries Countries 36</td> <td>Degree of development Total Developed Developing Total Countries Countries 36</td> <td>Degree of development
Developed Developing Total
Countries Countries</td> <td>of development
Developing Total
Countries</td> <td>of development
Developing Total</td> <td>${}^{2}\chi^{2}\mathrm{Test}$ of the standard and the degree of development of the</td> <td>$\chi^2 { m Test}$</td> <td>$\chi^2 { m Test}$</td> <td>$\chi^2 { m Test}$</td> <td>$\chi^2 { m Test}$</td> <td>$\chi^2 Test$
χ^2 Test
of the standard and the degree of development of the</td> <td>$\chi^2 Test$
χ^2 Test
of the standard and the degree of development of the</td> <td>Appendix of $\chi^2 Test$
$\chi^2 Test$ of the standard and the degree of development of the</td> <td>Appendix OA $\chi^2 Test$ fithe standard and the degree of development of the</td> <td>$\chi^2 Test$
χ^2 Test
of the standard and the degree of development of the</td> <td>$\chi^2 { m Test}$</td> <td>$\chi^2 { m Test}$</td> <td>$\chi^2 { m Test}$</td> <td>$\chi^2 \mathrm{Test}$. It is the standard and the degree of development of the</td> <td>$\chi^2 { m Test}$. The standard and the degree of development of the</td> <td>$\chi^2 { m Test}$ in the standard and the degree of development of the</td> <td>$\chi^2 { m Test}$ in the standard and the degree of development of the</td> <td>$\chi^2 { m Test}$ of the standard and the degree of development of the</td> <td>$\hat{\chi}^2 { m Test}$ of the standard and the degree of development of the</td> <td>$\hat{\chi}^2 { m Test}$ of the standard and the degree of development of the</td> <td>$\hat{\chi}^2 { m Test}$ of the standard and the degree of development of the</td> <td>$\hat{\chi}^2 { m Test}$ of the standard and the degree of development of the</td> <td>$\hat{\chi}^2 { m Test}$ of the standard and the degree of development of the</td> <td>$\hat{\chi}^2 { m Test}$ of the standard and the degree of development of the</td> <td>$\chi^2 { m Test}$ of the standard and the degree of development of the</td> <td>$\chi^2 { m Test}$ of the standard and the degree of development of the</td> <td>$\chi^2 { m Test}$ of the standard and the degree of development of the</td> <td>$\chi^2 { m Test}$ of the standard and the degree of development of the</td> <td>$\chi^2 { m Test}$ of the standard and the degree of development of the</td> <td>$\chi^{^{4}} \mathrm{Test}$ of the standard and the degree of development of the</td> <td>$\chi^{\star} \mathrm{Test}$ of the standard and the degree of development of the</td> <td></td> <td></td> <td></td> <td></td>
 | development Total Development Total Development 1 Countries 3 1 3 1 3 1 3 1 3 1 3 1 3 1 3 1 3 1 3 1 3 1 3 1 3 1 3 1 1 1 23 1 23 1 23 1 23 1 4 0.05 surfaces 0.05 surfaces 0.05 surfaces 1 1 2 1 1 23 1 4 0.05 surfaces
 | development Total Development Total Development 15 36 15 36 1 16 1 3 16 1 3 16 1 3 16 1 3 16 1 3 16 1 3 17 23 1 22 14 45 14 45 14 45 14 45 14 45 0.05 14 asurement and the degree of 0.05 0.05 0.05
 | development Total Development 15 36 15 36 11 3 10 1 3 10 10 1 3 10 10 16 40 have an expected frequency of less have an expected frequency of less 0 10 10 10 11 22 14 45 14 23 14 23 14 25 14 25 14 25 105 0.05 5 17 5 17 5 17 5 17 5 17 | of less | of less | of less
 | $\begin{array}{c c c c c c c c c c c c c c c c c c c $ | Degree of development Total Developed Developing Total Countries Countries Countries ddress further processing 21 15 36 evs further processing 2 1 3 Total 24 16 40
 | Degree of development | Degree of development Total Developed Developing Total Countries Countries Countries ddress further processing 21 15 36 est further processing 2 1 3 | Degree of development Total Developed Developing Total Countries Countries 36
 | Degree of development Total Developed Developing Total Countries Countries 36 | Degree of development
Developed Developing Total
Countries Countries | of development
Developing Total
Countries
 | of development
Developing Total

 | ${}^{2}\chi^{2}\mathrm{Test}$ of the standard and the degree of development of the | $\chi^2 { m Test}$
 | $\chi^2 { m Test}$ | $\chi^2 { m Test}$ | $\chi^2 { m Test}$
 | $\chi^2 Test$
χ^2 Test
of the standard and the degree of development of the | $\chi^2 Test$
χ^2 Test
of the standard and the degree of development of the | Appendix of $\chi^2 Test$
$\chi^2 Test$ of the standard and the degree of development of the
 | Appendix OA $\chi^2 Test$ fithe standard and the degree of development of the | $\chi^2 Test$
χ^2 Test
of the standard and the degree of development of the | $\chi^2 { m Test}$
 | $\chi^2 { m Test}$ | $\chi^2 { m Test}$ | $\chi^2 \mathrm{Test}$. It is the standard and the degree of development of the
 | $\chi^2 { m Test}$. The standard and the degree of development of the | $\chi^2 { m Test}$ in the standard and the degree of development of the | $\chi^2 { m Test}$ in the standard and the degree of development of the | $\chi^2 { m Test}$ of the standard and the degree of development of the
 | $\hat{\chi}^2 { m Test}$ of the standard and the degree of development of the | $\hat{\chi}^2 { m Test}$ of the standard and the degree of development of the | $\hat{\chi}^2 { m Test}$ of the standard and the degree of development of the
 | $\hat{\chi}^2 { m Test}$ of the standard and the degree of development of the | $\hat{\chi}^2 { m Test}$ of the standard and the degree of development of the | $\hat{\chi}^2 { m Test}$ of the standard and the degree of development of the
 | $\chi^2 { m Test}$ of the standard and the degree of development of the | $\chi^2 { m Test}$ of the standard and the degree of development of the | $\chi^2 { m Test}$ of the standard and the degree of development of the
 | $\chi^2 { m Test}$ of the standard and the degree of development of the | $\chi^2 { m Test}$ of the standard and the degree of development of the
 | $\chi^{^{4}} \mathrm{Test}$ of the standard and the degree of development of the | $\chi^{\star} \mathrm{Test}$ of the standard and the degree of development of the |
 | | |
 | |
| Interchange Total $Countries 36 1 3 1 23 1 23 1 23 1 23 1 23 1 23 1 23 1 23 1 23 1 23 1 23 1 23 1 23 1 23 1 23 1 3 1 3 1 3 1 3 <$
 | Iterational Total $Countres 36 15 36 15 36 15 36 16 40 16 40 16 40 16 40 16 10 16 40 16 40 16 40 16 40 16 21 16 21 17 23 14 45 17 23 11 22 11 23 12 23 11 22 12 23 12 23 12 23 12 23 12 23 12 23 12 23 12 23 12 23 12 23 13 204 14 45 0.05 200 12 23 12 23 12 23 12 23$
 | Iterationnent Total Development 1 36 1 36 1 1 36 1 1 36 1 1 36 1 1 36 1 1 36 1 1 36 1 16 40 have an expected frequency of less uency less than one so χ^2 is not uency less than one so χ^2 is not 16 40 16 40 12 22 14 45 14 45 14 45 14 45 16 17 16 17 205 17 205 17 205 17 206 17 8 17 1 44

 | Interchange Total $Counties 36 1 3 1 3 1 3 1 3 1 3 1 3 1 3 1 3 1 3 1 3 1 3 1 3 1 3 1 3 1 3 1 2 1 2 1 2 1 2 1 2 1 2 1 2 1 2 1 2 1 2 2 1 2 1 2 1 2 1 2 1 2 1 2 1 2 1 2 1 2 1 2 1 2 1 2 1 2 1 2<$
 | Itereforment Total Development 36 1 3 1 3 1 3 1 3 1 3 1 3 1 3 1 3 1 3 1 3 1 3 1 3 1 3 1 3 1 2 1 23 1 45 1 45 1 45 1 45 1 45 1 45 0.05 0.05 asurement and the degree of 1 10 1 10 1 10 1 10 1 10
 | Iterelopment Total Developming Total $1:5$ 36 $1:5$ 36 $1:5$ 36 $1:5$ 36 $1:5$ 36 $1:5$ 36 $1:5$ 36 $1:5$ 36 $1:5$ 36 $1:6$ 40 Issets and agricultural respondent's home country eretoping 7 $2:3$ $1:4$ $4:5$ $1:4$ $2:5$ $1:4$ $2:5$ $1:4$ $2:5$ $1:4$ $4:5$ $0:05$ asurement and the degree of $0:05$
 | Iterelopment Total Development Total $1:5$ 36 $1:5$ 36 $1:5$ 36 $1:5$ 36 $1:5$ 36 $1:5$ 36 $1:6$ 40 $1:6$ 40 $1:6$ 40 $1:6$ 40 $1:6$ 40 $1:6$ 40 $1:6$ 10 $1:6$ 10 $1:6$ 10 $1:6$ 10 $1:6$ 10 $1:6$ 10 $1:7$ 23 $1:7$ 23 $1:7$ 23 $1:1$ 35 $1:1$ 45 0.05 0.05 $1:7$ 23 0.05 0.05 0.05 0.05 0.05 0.05 0.05 0.05 0.05 0.05 0.05 0.05 0.05 0.05
 | Iterelopment Total Development Total 1 36 1 36 1 36 1 36 1 36 1 36 1 36 1 36 1 36 16 40 have an expected frequency of less hereoformer 21 16 40 gical assets and agricultural espondent's home country ereoforment 7 23 14 45 14 45 0.05 surrement and the degree of 0.05 5 17 5 17 23 0.05 | of less | of less
 | of less | $\begin{array}{c c c c c c c c c c c c c c c c c c c $ | Degree of development Total Developed Developing Total Commites Commites 36 est further processing 2 1 15 36 est further processing 2 1 1 3 Total 24 16 40
 | Degree of development Total Developed Developing Total Countries Countries 36 est further processing 2 1 3 est further processing 2 1 3 Total 1 0 1 | Degree of development Total Developed Developing Total Commites Commites 36 est further processing 2 1 3 est further processing 2 1 1 3
 | Degree of development Developed Developing Total Countries Countries 36 21 15 36 | Degree of development Developed Developing Total Countries Countries 36 | Degree of development
Developed Developing Total
Countries Countries
 | of development
Developing Total
Countries | of development
Developing Total

 | $\hat{\chi}^2 { m Test}$ if the standard and the degree of development of the
 | $\chi^2 { m Test}$. Test χ^2 the test of development of the | $\chi^2 { m Test}$. Test for the standard and the degree of development of the | $\chi^2 { m Test}$. Test χ^2 the test of development of the
 | $\chi^2 \mathrm{Test}$ | $\chi^2 \mathrm{Test}$ or χ^2 is the standard and the degree of development of the | $\chi^2 \mathrm{Test}$ or χ^2 is the standard and the degree of development of the | Appendix OA $\chi^2 Test$ for the standard and the degree of development of the
 | Appendix OA $\chi^2 Test$ for the standard and the degree of development of the | $\chi^2 \mathrm{Test}$ or χ^2 is the standard and the degree of development of the
 | $\chi^2 { m Test}$. Test for the standard and the degree of development of the | $\chi^2 { m Test}$. Test χ^2 the test of development of the | $\chi^2 { m Test}$. Test χ^2 the test of development of the
 | $\chi^2 \mathrm{Test}$. The standard and the degree of development of the | $\chi^2 \mathrm{Test}$, the standard and the degree of development of the | $\chi^2 { m Test}$ if the standard and the degree of development of the | $\chi^2 { m Test}$ if the standard and the degree of development of the
 | $\hat{\chi}^2 { m Test}$ if the standard and the degree of development of the | $\hat{\chi}^2 { m Test}$ if the standard and the degree of development of the | $\hat{\chi}^2 { m Test}$ of the standard and the degree of development of the
 | $\hat{\chi}^2 { m Test}$ of the standard and the degree of development of the | $\hat{\chi}^2 { m Test}$ of the standard and the degree of development of the | $\hat{\chi}^2 { m Test}$ of the standard and the degree of development of the
 | $\hat{\chi}^2 { m Test}$ of the standard and the degree of development of the | $\int_{a} \chi^2 { m Test}$ of the standard and the degree of development of the | $\int_{a} \chi^2 { m Test}$ of the standard and the degree of development of the
 | $\chi^2 { m Test}$ if the standard and the degree of development of the | $\chi^2 { m Test}$ of the standard and the degree of development of the | $\chi^2 { m Test}$ of the standard and the degree of development of the
 | $\chi^2 { m Test}$ of the standard and the degree of development of the | $\chi^{\star} \mathrm{Test}$ of the standard and the degree of development of the |
 | |
 | | |
| matronumber Total 15 36 15 36 15 36 16 10 16 10 16 10 16 10 16 10 16 10 16 10 16 10 16 10 16 10 16 10 16 10 16 10 12 21 12 23 14 45 12 23 12 23 12 23 12 23 12 23 12 23 12 23 12 23 12 23 12 23 12 23 12 23 12 23 12 23 12 23 13 21 203 21 21 22 14 41
 | meretoming Total 15 36 15 36 16 10 18 1 19 36 10 1 16 40 have an expected frequency of less field assets and agricultural espondent's home country herelynnent T 23 1 45 0.05 0.05 0.05 0.05 0.05 14 23 17 23 17 23 17 23 0.05 0.05 14 44
 | matrix Total Developing 36 15 36 16 10 16 40 have an expected frequency of less uency less than one so χ^2 is not uency less than one so χ^2 is not ical assets and agricultural espondent's home country eveloping Total Developing Total 0.05 23 0.05 0.05 surement and the degree of 1 1 1 10 14 44

 | material Total 15 36 15 36 15 36 16 40 have an expected frequency of less espondent's home country espondent's home country eveloping 7 23 7 23 14 45 0.05 asurement and the degree of 14 14 14 14 14 14 14 14 14 14 14
 | Image: Contribution of the sector of the
 | Image: Contrist Contrists Total 15 36 15 36 16 40 16 1 16 1 16 1 16 1 16 1 16 1 16 1 16 1 16 1 16 1 16 1 16 1 16 1 16 2 17 23 14 45 14 45 17 23 18 17 19 22 11 45 12 17 13 17 14 5 15 17 16 17 17 17 18 17 10 17
 | matrix Total 15 36 15 36 15 36 16 1 1 3 1 1 3 1 16 1 16 1 16 1 16 1 16 1 16 1 16 1 16 1 16 2 17 23 14 45 14 45 17 23 18 17 19 22 11 45 0.05 0.05 asurement and the degree of 17 5 17 5 17 5 17 5
 | matrix Total 15 36 15 36 15 36 16 1 1 3 1 3 1 1 1 3 1 1 1 1 1 1 1 1 1 1 1 1 1 1 1 23 1 1 1 23 1 23 1 3 1 23 1 3 1 3 1 1 1 3 1 3 1 4 1 1 1 1 1 1 1 1 1 1 1 1 1 1 1 1 1 1 1 1 1 1 1 1 | of less | of less | of less
 | DevelopmentDevelopmentTotalDevelopmentDevelopingTotalDevelopmentCountriesDevelopmentCountriesCountries 21 113est further processing211241640Other views196 | Development
DevelopingTotaldevelopment of the respondent's home country $Developing$
Countries $Developing$ $Countries$ $Countries$ $Countries$ 36 est further processing 21 1 3 1 3 1 3 1 24 1 24 1 24 10 1 10 24 10 1 10 24 10
 | DevelopmentTotalDevelopmentTotal $DevelopingTotalDevelopingTotalDevelopingCountriesCountriesDevelopmentCountries211536Developingest further processing2113est further processing213est further processing313est further processing31$ | Development Total development of the respondent's home country Developed Developing Total Countries Countries Deserve of development Countries 36 Development es further processing 21 15 36 es further processing 2 1 3 1 3 Astree with a) 11 8 | Development Countries Total Development Development Countries Countries 21 15 36 Development
 | Development Total development of the respondent's home country Development Development Development Commires Commires Development 21 15 36 | Development of the respondent's home country
Countries Countries Development of the respondent's home country
Development | or accepting Total Total development of the respondent's home Countries Countries
 | of development Total Total Total

 | ${}^{2}\chi^{2}\mathrm{Test}$ of the standard and the degree of development of the | $\chi^2 Test$
of the standard and the degree of development of the
 | $\chi^2 Test$
χ^2 Test of the standard and the degree of development of the | $\chi^2 Test$
of the standard and the degree of development of the | $\chi^2 Test$
of the standard and the degree of development of the
 | $\chi^2 Test$
$\chi^2 Test$
of the standard and the degree of development of the | $\chi^2 Test$
$\chi^2 Test$
of the standard and the degree of development of the | $\chi^2 Test$
$\chi^2 Test$
of the standard and the degree of development of the
 | Appendix OA $\chi^2 Test$ for the standard and the degree of development of the | $\chi^2 Test$
$\chi^2 Test$
of the standard and the degree of development of the | $\chi^2 Test$
χ^2 Test of the standard and the degree of development of the
 | $\chi^2 Test$
of the standard and the degree of development of the | $\chi^2 Test$
of the standard and the degree of development of the | $\chi^2 \mathrm{Test}$ of the standard and the degree of development of the
 | $\chi^2 { m Test}$ of the standard and the degree of development of the | $\chi^2 { m Test}$ if the standard and the degree of development of the | $\chi^2 { m Test}$ if the standard and the degree of development of the | ${}^{2}\chi^{2}\mathrm{Test}$ of the standard and the degree of development of the
 | $\hat{\chi}^2 { m Test}$ if the standard and the degree of development of the | $\hat{\chi}^2 { m Test}$ of the standard and the degree of development of the | $\hat{\chi}^2 { m Test}$ of the standard and the degree of development of the
 | $\hat{\chi}^2 { m Test}$ of the standard and the degree of development of the | $\hat{\chi}^2 { m Test}$ of the standard and the degree of development of the | $\hat{\chi}^2 { m Test}$ of the standard and the degree of development of the
 | $\chi^2 { m Test}$ of the standard and the degree of development of the | $\chi^2 { m Test}$ of the standard and the degree of development of the | $\chi^2 { m Test}$ if the standard and the degree of development of the
 | $\chi^2{ m Test}$ of the standard and the degree of development of the | $\chi^2 { m Test}$ of the standard and the degree of development of the | $\chi^2 { m Test}$ of the standard and the degree of development of the
 | $\chi^2 \mathrm{Test}$ of the standard and the degree of development of the |
| | |
 | |
| Developing Total $Countries 36 1 3 0 1 1 3 1 3 1 1 1 3 1 1 1 1 1 3 1 1 1 3 1 3 1 3 1 3 1 3 1 40 1 45 1 45 1 45 1 45 0.05 1 1 45 0.05 1 1 10 1 10 1 10 $
 | Developing Total Countries 3 15 36 16 40 16 40 16 40 16 40 16 40 16 40 16 40 16 40 17 21 14 45 14 45 0.05 17 23 17 23 23 14 45 0.05 0.05 0.05 0.05 14 44 1 10 14 44
 | Developing Total Countries 3 15 36 16 40 16 40 16 40 16 40 16 40 16 40 16 40 16 40 16 40 16 40 16 40 16 40 16 40 16 21 17 23 14 45 0.05 9.05 asurement and the degree of 0.05 1 10 1 10 1 10

 | Developing Total Countries 36 1 3 0 1 1 3 1 3 1 3 1 1 1 3 1 1 1 3 1 3 1 3 1 3 1 3 1 3 1 3 1 40 1 23 1 4 1 23 1 3 1 23 1 3 1 3 1 3 1 3 1 45 0.05 17 1 10 1 10 1 10
 | Developing Total $Countries 36 1 3 1 3 1 3 1 3 1 1 1 3 1 1 1 3 1 1 1 3 1 3 1 3 1 3 1 3 1 3 1 23 1 23 1 4 1 23 1 3 1 1 1 23 1 1 1 23 1 23 1 1 1 23 1 1 1 1 0.05 1 8 17 8 17 1 10 $
 | Developing Total $Countries 36 1 3 1 3 1 3 1 3 1 1 1 3 1 1 1 3 1 1 1 3 1 3 1 3 1 3 1 3 1 3 1 23 1 4 1 23 1 4 1 23 1 1 1 23 1 1 1 23 1 1 1 23 1 1 1 1 1 1 0.05 1 8 17 8 17 1 10 $
 | Developing Total $Countries 36 15 36 15 36 16 40 16 40 16 10 16 10 16 10 16 10 16 10 16 10 16 10 16 10 16 10 16 10 16 10 16 10 16 10 16 10 17 23 17 23 17 23 17 23 17 23 17 23 17 23 17 23 17 23 17 23 17 23 17 23 17 23 17 200 200 200 200 200 200 23 17 23 200 200 200 $
 | Developing Total $Countries 36 15 36 15 36 10 1 16 40 have an expected frequency of less uency less than one so \chi^2 is not gical assets and agricultural espondent's home country teveloping 7 23 14 45 14 23 14 23 14 23 14 23 14 23 14 45 0.05 asurement and the degree of 5 5 17 5 17 5 17 5 17 5 17 5 17 5 17 5 17 $ | of less | of less
 | of less | Developing
CountriesTotalTotalCountriesCountriesTotalCountriesCountriesDegree of developmentCountries211536est further processing213est further processing213est further processing218fotal2418fotal241640 | Developing
CountriesTotalTotalControlCountriesCountriesCountriesDegree of developmentCountriesCountriesCountriesDegree of developmentCountries13Evelopmentconstruction213construction213construction213construction213construction213construction211construction241640ContriesControl16
 | Developing
CountriesTotaldevelopment of the respondent S nome countryCountriesCountriesCountriesCountriesCountriesDegree of developmentdeferst further processing 21 15 36 es further processing 2 1 3 es further processing 2 1 3 1 0 1 3 1 0 1 8 1 0 1 8 1 0 1 8 1 0 1 8 1 0 1 8 1 0 1 8 | Developing Total Aevelopment of the respondent s nome country Countries Countries Countries Desceptionent Countries Countries Countries Desceptionent address further processing 21 15 36 es further processing 2 1 3 es further processing 2 1 3
 | Developed Developing Total Developing Total Countries Countries Countries Descendent s norme 21 15 36 | Development of the respondent S nome country Development Countries Countries 21 15 36 | Developed Developing Total Gevelopment of the respondent S nome country
Countries Countries Degree of development
 | Development of the respondent's nome
Countries | Developing Total Terespondent S nome

 | $\chi^2 { m Test}$ of the standard and the degree of development of the
 | $\chi^2 \mathrm{Test}$ | $\chi^2 { m Test}$ | $\chi^2 \mathrm{Test}$
 | $\chi^2 { m Test}$. It is standard and the degree of development of the | $\chi^2 Test$
χ^2 Test
of the standard and the degree of development of the | $\chi^2 Test$
χ^2 Test
of the standard and the degree of development of the | $\chi^2 Test$
$\chi^2 Tast$ of the standard and the degree of development of the
 | Appendix OA $\chi^2 Test$ if the standard and the degree of development of the | $\chi^2 Test$
χ^2 Test
of the standard and the degree of development of the
 | $\chi^2 { m Test}$ | $\chi^2 \mathrm{Test}$ | $\chi^2 { m Test}$
 | $\chi^2 { m Test}$ if the standard and the degree of development of the | $\chi^2 { m Test}$ if the standard and the degree of development of the | $\chi^2 { m Test}$ of the standard and the degree of development of the | $\chi^2 { m Test}$ of the standard and the degree of development of the
 | $\chi^2 { m Test}$ of the standard and the degree of development of the | $\chi^2 { m Test}$ of the standard and the degree of development of the | $\chi^2 { m Test}$ of the standard and the degree of development of the
 | $\chi^2 { m Test}$ of the standard and the degree of development of the | $\chi^2 { m Test}$ of the standard and the degree of development of the | $\chi^2 { m Test}$ of the standard and the degree of development of the
 | $\chi^2 { m Test}$ of the standard and the degree of development of the | $\chi^2 \mathrm{Test}$ of the standard and the degree of development of the | $\chi^2 \mathrm{Test}$ of the standard and the degree of development of the
 | $\chi^2 \mathrm{Test}$ of the standard and the degree of development of the | $\chi^2 { m Test}$ of the standard and the degree of development of the | $\chi^2 { m Test}$ of the standard and the degree of development of the
 | $\chi^2 { m Test}$ of the standard and the degree of development of the | $\chi^{\star} \mathrm{Test}$ of the standard and the degree of development of the |
 | |
 | | |
| Development total 1 36 1 1 3 36 1 1 3 1 1 3 1 1 3 1 1 3 1 1 3 1 1 3 1 3 1 1 3 3 1 3 3 1 3 3 1 3 3 1 2 3 1 2 3 1 2 3 1 2 3 1 2 3 1 3 3 1 4 3 0.05 8 17 8 17 8 1 4 1 4
 | Developing food 1 36 1 3 1 3 1 3 1 3 1 3 1 3 1 3 1 3 1 3 1 3 1 3 1 3 1 3 1 3 1 3 1 23 1 23 1 23 1 23 1 3 1 23 1 23 1 23 1 23 1 23 1 3 0.05 0.05 asurement and the degree of 1 10 1 10 1 10 1 10
 | Development road Countries 36 1 3 1 3 1 3 1 3 1 1 1 3 1 1 1 3 1 1 1 3 1 3 1 3 1 3 1 23 1 23 1 23 1 23 1 23 1 23 1 23 1 23 1 23 1 23 1 23 1 23 1 3 1 3 0.05 9.05 asurement and the degree of 1 10 1 10

 | Development total 1 36 1 36 1 3 1 3 1 3 1 3 1 3 1 3 1 3 1 3 1 3 1 3 1 3 1 3 1 23 1 23 1 23 1 23 1 23 1 23 1 23 1 23 1 23 1 23 1 23 1 23 1 23 1 23 1 23 1 23 1 3 1 3 1 1 1 1 1 1 1 1 1 1 1 1 1 1 1 1
 | Developing food 1 36 1 36 1 3 1 3 1 3 1 3 1 3 1 3 1 3 1 3 1 3 1 3 1 3 1 3 1 3 1 2 1 23 1 45 1 45 1 45 1 45 1 45 1 45 1 45 1 10 0 17 1 17 1 17 1 17 1 17 1 17 1 17 1 17 1 17 1 17 1 17 1 17 1 17 1 17 1 17 1 17 1 17 1 17 1
 | Development total Counties 36 1 3 1 3 1 3 1 3 1 3 1 3 1 3 1 3 1 3 1 3 1 3 1 3 1 3 1 23 1 23 1 45 1 45 1 45 1 45 1 45 1 45 1 45 1 45 1 45 1 45 1 45 1 45 1 45 1 45 1 17 0 8 1 17 1 17 1 17 1 17 1 17 1 17 1 17 1 17 1 17 1 17 1 17 <t< td=""><td>Development food 1 36 1 36 1 3 1 3 1 3 1 3 1 3 1 3 1 3 1 3 1 3 1 3 1 3 1 3 1 3 1 3 espondent's home country evelopment Total Development 23 1 45 1 45 1 3 0.05 0.05 asurement and the degree of 0.05 0.05 0.05 0.05 0.05 17 0 5 1 5 1 5 1 5 1 5 1 17 1 5 1 17</td><td>Development total Countries 36 1 3 1 3 1 3 1 3 1 3 1 3 1 3 1 1 1 3 1 3 1 3 1 3 1 3 1 3 1 2 1 45 1 45 1 45 1 45 1 45 0.05 0.05 1 45 0.05 0.05 1 45 0.05 0.05 1 45 0.05 0.05 1 45 1 0.05 1 0.05 1 0.05 1 0.05 1 0.05 1 0.05 1 0.05 1 0.05</td><td>of less</td><td>of less</td><td>of less</td><td>$\begin{array}{c c c c c c c c c c c c c c c c c c c$</td><td>DevelopedDevelopedDevelopmentCountriesCountriesCountriesCountriesCountriesDevelopment211536es further processing2133Agree with a)11624164070tal241640</td><td>Developed Developed Development Countries Countries Countries Countries Countries Development eveloped 1 3 eveloped 1 3 eveloped 1 3 eveloped 1 1 1 0 1 1 0 1</td><td>Developed Developing total Countries Countries Countries Countries Countries Development Countries Countries Development Set large 21 15 36 es further processing 2 1 3 Arree with a) 1 8</td><td>Developed Development
Countries Countries Development
21 15 36
Developed Developming</td><td>Developing International Developing International Development Development 21 15 36 Development Development</td><td>Developed Developing I of Countries Countries Countries Countries Countries Countries Degree of development</td><td>Developing Loral Countries</td><td>Developing 10tal</td><td>$\chi^2 { m Test}$ file standard and the degree of development of the Decret of development</td><td>$\chi^2 { m Test}$ Test χ^2 Test of development of the Derived Adverses of development of the</td><td>$\chi^2 \mathrm{Test}$ of the standard and the degree of development of the Decret of development</td><td>$\chi^2 { m Test}$ Test χ^2 Test of development of the Derived Adverses of development of the</td><td>$\chi^2 \mathrm{Test}$
of the standard and the degree of development of the Decret of development</td><td>$\chi^2 Test$
$\chi^2 Test$
of the standard and the degree of development of the</td><td>$\chi^2 Test$
$\chi^2 Test$
of the standard and the degree of development of the</td><td>χ^2 Test χ^2 Test of the standard and the degree of development of the Decre of development of the</td><td>Appendix OA χ^2 Test χ^2 Test of the standard and the degree of development of the Derive of development</td><td>$\chi^2 Test$
$\chi^2 Test$
of the standard and the degree of development of the</td><td>$\chi^2 \mathrm{Test}$ of the standard and the degree of development of the Decret of development</td><td>$\chi^2 { m Test}$ Test χ^2 Test of development of the Derived Adverses of development of the</td><td>$\chi^2 { m Test}$ and the degree of development of the Decret of development of the</td><td>$\chi^2 \mathrm{Test}$
of the standard and the degree of development of the
Degree of development</td><td>$\chi^2 { m Test}$ if the standard and the degree of development of the Decret of development</td><td>$\chi^2 { m Test}$ file standard and the degree of
development of the Decret of development</td><td>$\chi^2 { m Test}$ file standard and the degree of development of the Decret of development</td><td>$\chi^2 { m Test}$ file standard and the degree of development of the Decret of development</td><td>$\chi^2 { m Test}$ of the standard and the degree of development of the $D_{ m recrevent}$ of development of the</td><td>$\chi^2 \mathrm{Test}$ if the standard and the degree of development of the Decret distribution</td><td>$\chi^2 \mathrm{Test}$ if the standard and the degree of development of the Decret distribution</td><td>$\chi^2 \mathrm{Test}$ if the standard and the degree of development of the Decret distribution</td><td>$\chi^2 \mathrm{Test}$ if the standard and the degree of development of the Decret distribution</td><td>$\chi^2 \mathrm{Test}$ if the standard and the degree of development of the Decret distribution</td><td>$\chi^2 \mathrm{Test}$ if the standard and the degree of development of the D_{ecret} of development</td><td>$\chi^2 \mathrm{Test}$ if the standard and the degree of development of the D_{ecret} of development</td><td>$\chi^2 \mathrm{Test}$ if the standard and the degree of development of the Decret distribution</td><td>$\chi^2 { m Test}$ of the standard and the degree of development of the $D_{ m pervect}$ and the degree of development of the</td><td>$\chi^2 { m Test}$ of the standard and the degree of development of the $D_{ m perved}$ and the degree of development of the</td><td>$\chi^2 { m Test}$ of the standard and the degree of development of the $D_{ m perved}$ and the degree of development of the</td><td>$\chi^{\star} \mathrm{Test}$ if the standard and the degree of development of the D_{eerse} at development</td><td>Deeree of development</td><td>Decre of development</td><td>Decre of development</td><td>Deoree of development</td></t<> | Development food 1 36 1 36 1 3 1 3 1 3 1 3 1 3 1 3 1 3 1 3 1 3 1 3 1 3 1 3 1 3 1 3 espondent's home country evelopment Total Development 23 1 45 1 45 1 3 0.05 0.05 asurement and the degree of 0.05 0.05 0.05 0.05 0.05 17 0 5 1 5 1 5 1 5 1 5 1 17 1 5 1 17
 | Development total Countries 36 1 3 1 3 1 3 1 3 1 3 1 3 1 3 1 1 1 3 1 3 1 3 1 3 1 3 1 3 1 2 1 45 1 45 1 45 1 45 1 45 0.05 0.05 1 45 0.05 0.05 1 45 0.05 0.05 1 45 0.05 0.05 1 45 1 0.05 1 0.05 1 0.05 1 0.05 1 0.05 1 0.05 1 0.05 1 0.05 | of less | of less
 | of less | $\begin{array}{c c c c c c c c c c c c c c c c c c c $ | DevelopedDevelopedDevelopmentCountriesCountriesCountriesCountriesCountriesDevelopment211536es further processing2133Agree with a)11624164070tal241640
 | Developed Developed Development Countries Countries Countries Countries Countries Development eveloped 1 3 eveloped 1 3 eveloped 1 3 eveloped 1 1 1 0 1 1 0 1 | Developed Developing total Countries Countries Countries Countries Countries Development Countries Countries Development Set large 21 15 36 es further processing 2 1 3 Arree with a) 1 8
 | Developed Development
Countries Countries Development
21 15 36
Developed Developming | Developing International Developing International Development Development 21 15 36 Development Development | Developed Developing I of Countries Countries Countries Countries Countries Countries Degree of development
 | Developing Loral Countries | Developing 10tal

 | $\chi^2 { m Test}$ file standard and the degree of development of the Decret of development
 | $\chi^2 { m Test}$ Test χ^2 Test of development of the Derived Adverses of development of the | $\chi^2 \mathrm{Test}$ of the standard and the degree of development of the Decret of development | $\chi^2 { m Test}$ Test χ^2 Test of development of the Derived Adverses of development of the
 | $\chi^2 \mathrm{Test}$
of the standard and the degree of development of the Decret of development | $\chi^2 Test$
$\chi^2 Test$
of the standard and the degree of development of the | $\chi^2 Test$
$\chi^2 Test$
of the standard and the degree of development of the | χ^2 Test χ^2 Test of the standard and the degree of development of the Decre of development of the
 | Appendix OA χ^2 Test χ^2 Test of the standard and the degree of development of the Derive of development | $\chi^2 Test$
$\chi^2 Test$
of the standard and the degree of development of the
 | $\chi^2 \mathrm{Test}$ of the standard and the degree of development of the Decret of development | $\chi^2 { m Test}$ Test χ^2 Test of development of the Derived Adverses of development of the | $\chi^2 { m Test}$ and the degree of development of the Decret of development of the
 | $\chi^2 \mathrm{Test}$
of the standard and the degree of development of the
Degree of development | $\chi^2 { m Test}$ if the standard and the degree of development of the Decret of development | $\chi^2 { m Test}$ file standard and the degree of development of the Decret of development | $\chi^2 { m Test}$ file standard and the degree of development of the Decret of development
 | $\chi^2 { m Test}$ file standard and the degree of development of the Decret of development | $\chi^2 { m Test}$ of the standard and the degree of development of the $D_{ m recrevent}$ of development of the | $\chi^2 \mathrm{Test}$ if the standard and the degree of development of the Decret distribution
 | $\chi^2 \mathrm{Test}$ if the standard and the degree of development of the Decret distribution | $\chi^2 \mathrm{Test}$ if the standard and the degree of development of the Decret distribution | $\chi^2 \mathrm{Test}$ if the standard and the degree of development of the Decret distribution
 | $\chi^2 \mathrm{Test}$ if the standard and the degree of development of the Decret distribution | $\chi^2 \mathrm{Test}$ if the standard and the degree of development of the D_{ecret} of development | $\chi^2 \mathrm{Test}$ if the standard and the degree of development of the D_{ecret} of development
 | $\chi^2 \mathrm{Test}$ if the standard and the degree of development of the Decret distribution | $\chi^2 { m Test}$ of the standard and the degree of development of the $D_{ m pervect}$ and the degree of development of the | $\chi^2 { m Test}$ of the standard and the degree of development of the $D_{ m perved}$ and the degree of development of the
 | $\chi^2 { m Test}$ of the standard and the degree of development of the $D_{ m perved}$ and the degree of development of the | $\chi^{\star} \mathrm{Test}$ if the standard and the degree of development of the D_{eerse} at development | Deeree of development
 | Decre of development | Decre of development
 | Deoree of development | |
| Countries 36 15 36 16 1 16 40 Inve an expected frequency of less quency less than one so χ^2 is not uency less than one so χ^2 is not espondent's home country estrondent's home country estrondent's home country estrondent's home country estrondent's home country freethyment 1 23 1 23 1 23 1 45 0.05 asurement and the degree of 0.05 17 8 17 8 17 9 17 9 17 1 44
 | Countries 36 15 36 16 40 16 40 have an expected frequency of less uency less than one so χ^2 is not gical assets and agricultural espondent's home country eveloping Total $Developing$ Total 0.05 23 0.05 23 0.05 0.05 0.05 0.05 Burrement and the degree of 14 44 14 44
 | Countries 36 15 36 16 1 16 40 16 40 have an expected frequency of less quency less than one so χ^2 is not uency less than one so χ^2 is not respondent's home country espondent's home country evelopine 7 23 7 23 7 23 7 23 7 23 7 23 7 23 7 23 7 23 7 23 7 23 14 45 0.05 asurement and the degree of 0.05 17 8 17 8 17 1 10 1 44

 | Countries 36 15 36 16 1 16 40 16 40 have an expected frequency of less quency less than one so χ^2 is not uency less than one so χ^2 is not respondent's home country espondent's home country evelopine 7 23 7 23 7 23 7 23 7 23 7 23 7 23 7 23 7 23 14 45 0.05 asurement and the degree of 0.05 asurement and the degree of 1 10 1 10
 | Countries 36 15 36 16 1 16 1 16 1 16 1 16 1 16 1 16 1 16 1 16 1 16 1 16 1 16 2 17 23 14 45 14 45 17 23 19 22 14 45 0.05 17 asurement and the degree of 17 17 18 17 19 17 11 10 11 10
 | Countries 36 15 36 16 1 16 1 16 1 16 1 16 1 16 1 16 1 16 1 16 1 16 1 16 1 16 2 17 23 14 45 14 45 14 45 17 23 18 17 19 30 11 45 12 1 13 17 14 17 15 17 16 17 17 10 18 17 19 17 10 17
 | Countries 36 15 36 16 1 1 3 16 1 16 1 16 1 16 1 16 1 16 1 16 1 16 1 16 1 16 2 17 23 14 45 14 45 17 23 17 23 18 21 14 45 0.05 0.05 asurement and the degree of 0.05 0.05 0.05 0.05 0.05 0.05 0.05 0.05 0.05 0.05 0.05 0.05 0.05 0.05 0.05 0.05 0.05 0.06 0.07 0.01 0.08 0.01
 | Countries 36 15 36 16 40 16 40 have an expected frequency of less quency less than one so χ^2 is not uency less than one so χ^2 is not terelopment 0.05 surtement and the degree of 0.05 0.05 0.05 0.05 0.05 0.05 0.05 0.05 0.05 0.05 0.05 0.05 0.05 0.05 | of less | of less
 | of less | CountriesCountriesDegree of developmentddress further processing 21 15 36 eveloped 1 15 36 eveloped 1 3 eveloped 1 3 eveloped 1 3 further processing 2 1 1 0 1 1 0 1 1 24 16 40 0 | CountriesDegree of developmentOutlinesDevelopmentaddress further processing 21 15 36 eveloped 1 3 24 16 40 eveloped 24 16 40 0 Include 24 16 40 0
 | Countries Countries Countries 21 15 36 ddress further processing 21 15 est further processing 2 1 address further processing 2 1 | CountriesCountriesDegree of developmentddress further processing211536eveloped213eveloped213eveloped13Agree with a)1018
 | Countries Countries Degree of development
21 15 36
Developed Development | Countries Countries Degree of development
21 15 36 Development Development | Countries Countries Degree of development
 | Countries |

 | $\chi^2 { m Test}$
of the standard and the degree of development of the
Degree of development
 | $\chi^2 Test$
f the standard and the degree of development of the
Degree of development | $\chi^2 Test$
f the standard and the degree of development of the <i>Degree of development</i> | $\chi^2 Test$
f the standard and the degree of development of the
Degree of development
 | $\chi^2 \mathrm{Test}$
of the standard and the degree of development of the
Degree of development | χ^2 Test χ^2 Test of the standard and the degree of development of the Degree of development | χ^2 Test χ^2 Test of the standard and the degree of development of the Degree of development | χ^2 Test χ^2 Test of the standard and the degree of development of the Degree of development
 | Appendix OA χ^2 Test χ^2 Test of the standard and the degree of development of the Degree of development | χ^2 Test χ^2 Test of the standard and the degree of development of the Degree of development
 | $\chi^2 Test$
f the standard and the degree of development of the <i>Degree of development</i> | $\chi^2 Test$
f the standard and the degree of development of the
Degree of development | χ^2 Test
f the standard and the degree of development of the
Degree of development | $\chi^2 { m
Test}$
of the standard and the degree of development of the
Degree of development | $\chi^2 { m Test}$ file standard and the degree of development of the Degree of development | $\chi^2 { m Test}$
of the standard and the degree of development of the
Degree of development | $\chi^2 { m Test}$
of the standard and the degree of development of the
Degree of development
 | $\chi^2 { m Test}$
of the standard and the degree of development of the
Degree of development | $\chi^2 \mathrm{Test}$
of the standard and the degree of development of the
Degree of development | $\chi^2 \mathrm{Test}$
of the standard and the degree of development of the
Degree of development
 | $\chi^2 \mathrm{Test}$
of the standard and the degree of development of the
Degree of development | $\chi^2 \mathrm{Test}$ if the standard and the degree of development of the Degree of development | $\chi^2 \mathrm{Test}$ if the standard and the degree of development of the Degree of development
 | $\chi^2 \mathrm{Test}$ if the standard and the degree of development of the Degree of development | $\chi^2 { m Test}$
of the standard and the degree of development of the
Degree of development | $\chi^2 { m Test}$
of the standard and the degree of development of the
Degree of development
 | $\chi^2 { m Test}$
of the standard and the degree of development of the
$_{Degree \ of \ development}$ | $\chi^2 { m Test}$ of the standard and the degree of development of the $Degree of development$ | $\chi^2 { m Test}$
of the standard and the degree of development of the
$_{Degree \ of \ development}$
 | $\chi^{2} \mathrm{Test}$
of the standard and the degree of development of the
Degree of development | $\chi^{\star} \mathrm{Test}$ of the standard and the degree of development of the Degree of development | Degree of development
 | Degree of development | Degree of development
 | Degree of development | |
| Countries 36 15 36 16 10 16 40 have an expected frequency of less have an expected frequency of less uency less than one so χ^2 is not uency less than one so χ^2 is not χ^2 <td>Counties 36 1 3 1 3 1 3 1 1 0 1 1 3 1 16 40 have an expected frequency of less tical assets and agricultural espondent's home country evelopment Developing 14 1</td> <td>Countries 36 15 36 16 10 16 40 have an expected frequency of less have an expected frequency of less uency less than one so χ^2 is not χ^2 χ^2<td>Countries 36 15 36 16 10 16 40 have an expected frequency of less have an expected frequency of less uency less than one so χ^2 is not uency less than one so χ^2 is not restondent's home country restondent's home country restondent's home country $eretopment$ 14 7 23 14 6.005 6.005 6.005 6.005 6.007 6.17 6.17 6.17 6.17 6.17 6.17 <td>Countries 36 15 36 16 10 16 40 have an expected frequency of less have an expected frequency of less uency less than one so χ^2 is not uency less than one so χ^2 is not ical assets and agricultural espondent's home country evelopment 7 23 7 23 7 23 7 23 7 23 14 45 noped as 'other views'. 0.05 surement and the degree of asurement and the degree of $\frac{of development}{Countries}$ 1 44</td><td>Countries 36 36 1 3 1 1 1 3 0 1 1 1 16 40 have an expected frequency of less have an expected frequency of less uency less than one so χ^2 is not uency less than one so χ^2 is not ical assets and agricultural espondent's home country evelopment T 23 7 23 7 23 7 23 7 23 14 45 0.05 surement and the degree of asurement and the degree of countries 0.05 5 17 8 17 10 1 10 10</td><td>Countries 36 36 1 3 1 1 3 1 1 1 3 1 1 3 1 16 40 have an expected frequency of less luency less than one so χ^2 is not uency less than one so χ^2 is not espondent's home country <i>levelopment</i> 7 23 7 23 14 45 0.05 surement and the degree of 0.05 0.05 0.05 0.05 0.05 0.05 0.05 0.05 0.05 0.06 0.07 0.08 0.05 0.05 0.05 0.05</td><td>Countries 36 15 36 16 40 16 40 have an expected frequency of less have an expected frequency of less uency less than one so χ^2 is not uency less than one so χ^2 is not espondent's home country eveloping Total $\overline{Developing}$ Total 0.05 14 45 0.05 0.05 surement and the degree of 0.05 $\overline{Developing}$ Total $\overline{Developing}$ Total $\overline{Developing}$ Total 0.05 0.05</td><td>of less
is not</td><td>of less
is not</td><td>of less</td><td>CountriesCountriesDegree of developmentdddress further processing$21$$15$$36$ess further processing$2$$1$$3$ess further processing$2$$1$$3$ess further processing$2$$1$$3$$1$$0$$1$$3$$1$$24$$16$$40$$10$$24$$16$$40$</td><td>CountriesDegree of developmentdefress further processing211536eveloped13$Developed$$Developing$eveloped213$Developed$$Developing$eveloped213$Developed$$Developing$eveloped213$Developed$$Developed$$Developing$eveloped213$Developed$$Developed$$Developed$$Developed$eveloped213$Developed$$Developed$$Developed$$Developed$$Developed$eveloped2101$Developed$$Developed$$Developed$$Developed$$Developed$eveloped2101$Developed$$Developed$$Developed$$Developed$$Developed$eveloped2101$Developed$$Developed$$Developed$$Developed$for all24164001$Developed$$Developed$$Developed$</td><td>CountriesCountriesCountriesddress further processing$21$$15$$36$eveloping$21$$15$$36$eveloping$2$$1$$3$eveloping$2$$1$$3$$1$$0$$1$$3$$1$$0$$1$$8$$1$$1$$0$$1$$1$$0$$1$$8$$1$$0$$1$$8$</td><td>CountriesCountriesDegree of developmentiddress further processing211536ess further processing213ess further processing213I018</td><td>Countries Countries Degree of development
21 15 36 Development Development</td><td>Countries Countries Degree of development
21 15 36 Development</td><td>Countries Countries Degree of development</td><td>Countries</td><td></td><td>χ^2 Test
of the standard and the degree of development of the
Degree of development</td><td>χ^2 Test χ^2 Test of the standard and the degree of development of the Degree of development</td><td>χ^2 Test χ^2 Test of the standard and the degree of development of the Degree of development</td><td>χ^2 Test χ^2 Test of the standard and the degree of development of the Degree of development</td><td>χ^2 Test
f the standard and the degree of development of the
Degree of development</td><td>χ^2 Test χ^2 Test of the standard and the degree of development of the Degree of development</td><td>χ^2 Test χ^2 Test of the standard and the degree of development of the Degree of development</td><td>χ^2 Test χ^2 Test of the standard and the degree of development of the Degree of development</td><td>Appendix OA χ^2 Test χ^2 Test of the standard and the degree of development of the Degree of development</td><td>χ^2 Test χ^2 Test of the standard and the degree of development of the Degree of development</td><td>χ^2 Test χ^2 Test of the standard and the degree of development of the Degree of development</td><td>χ^2 Test χ^2 Test of the standard and the degree of development of the Degree of development</td><td>χ^2 Test
f the standard and the degree of development of the
Degree of development</td><td>$\chi^2 \operatorname{Test}$
If the standard and the degree of development of the
Degree of development</td><td>$\chi^2 \operatorname{Test}$
If the standard and the degree of development of the
Degree of development</td><td>χ^2 Test
of the standard and the degree of development of the
Degree of development</td><td>χ^2 Test
of the standard and the degree of development of the
Degree of development</td><td>χ^2 Test
of the standard and the degree of development of the
Degree of development</td><td>χ^2 Test
of the standard and the degree of development of the
Degree of development</td><td>$\chi^2 Test$
of the standard and the degree of development of the
Degree of development</td><td>$\chi^2 Test$
of the standard and the degree of development of the
Degree of development</td><td>$\chi^2 Test$
of the standard and the degree of development of the
Degree of development</td><td>$\chi^2 Test$
of the standard and the degree of development of the
Degree of development</td><td>$\chi^2 Test$
of the standard and the degree of development of the
Degree of development</td><td>$\chi^2 Test$
of the standard and the degree of development of the
Degree of development</td><td>$\chi^2 Test$
of the standard and the degree of development of the
Degree of development</td><td>$\chi^2 { m Test}$ of the standard and the degree of development of the Degree of development</td><td>$\chi^2 { m Test}$ of the standard and the degree of development of the $Degree of development$</td><td>$\chi^2 { m Test}$ of the standard and the degree of development of the $Degree of development$</td><td>$\chi^2 { m Test}$ of the standard and the degree of development of the $Degree of development$</td><td>χ^2 Test
of the standard and the degree of development of the
Degree of development</td><td>Degree of development</td><td>Degree of development</td><td>Degree of development</td><td>Degree of development</td></td></td> | Counties 36 1 3 1 3 1 3 1 1 0 1 1 3 1 16 40 have an expected frequency of less tical assets and agricultural espondent's home country evelopment Developing 14 1
 | Countries 36 15 36 16 10 16 40 have an expected frequency of less have an expected frequency of less uency less than one so χ^2 is not uency less than one so χ^2 is not χ^2 <td>Countries 36 15 36 16 10 16 40 have an expected frequency of less have an expected frequency of less uency less than one so χ^2 is not uency less than one so χ^2 is not restondent's home country restondent's home country restondent's home country $eretopment$ 14 7 23 14 6.005 6.005 6.005 6.005 6.007 6.17 6.17 6.17 6.17 6.17 6.17 <td>Countries 36 15 36 16 10 16 40 have an expected frequency of less have an expected frequency of less uency less than one so χ^2 is not uency less than one so χ^2 is not ical assets and agricultural espondent's home country evelopment 7 23 7 23 7 23 7 23 7 23 14 45 noped as 'other views'. 0.05 surement and the degree of asurement and the degree of $\frac{of development}{Countries}$ 1 44</td><td>Countries 36 36 1 3 1 1 1 3 0 1 1 1 16 40 have an expected frequency of less have an expected frequency of less uency less than one so χ^2 is not uency less than one so χ^2 is not ical assets and agricultural espondent's home country evelopment T 23 7 23 7 23 7 23 7 23 14 45 0.05 surement and the degree of asurement and the degree of countries 0.05 5 17 8 17 10 1 10 10</td><td>Countries 36 36 1 3 1 1 3 1 1 1 3 1 1 3 1 16 40 have an expected frequency of less luency less than one so χ^2 is not uency less than one so χ^2 is not espondent's home country <i>levelopment</i> 7 23 7 23 14 45 0.05 surement and the degree of 0.05 0.05 0.05 0.05 0.05 0.05 0.05 0.05 0.05 0.06 0.07 0.08 0.05 0.05 0.05
 0.05</td><td>Countries 36 15 36 16 40 16 40 have an expected frequency of less have an expected frequency of less uency less than one so χ^2 is not uency less than one so χ^2 is not espondent's home country eveloping Total $\overline{Developing}$ Total 0.05 14 45 0.05 0.05 surement and the degree of 0.05 $\overline{Developing}$ Total $\overline{Developing}$ Total $\overline{Developing}$ Total 0.05 0.05</td><td>of less
is not</td><td>of less
is not</td><td>of less</td><td>CountriesCountriesDegree of developmentdddress further processing$21$$15$$36$ess further processing$2$$1$$3$ess further processing$2$$1$$3$ess further processing$2$$1$$3$$1$$0$$1$$3$$1$$24$$16$$40$$10$$24$$16$$40$</td><td>CountriesDegree of developmentdefress further processing211536eveloped13$Developed$$Developing$eveloped213$Developed$$Developing$eveloped213$Developed$$Developing$eveloped213$Developed$$Developed$$Developing$eveloped213$Developed$$Developed$$Developed$$Developed$eveloped213$Developed$$Developed$$Developed$$Developed$$Developed$eveloped2101$Developed$$Developed$$Developed$$Developed$$Developed$eveloped2101$Developed$$Developed$$Developed$$Developed$$Developed$eveloped2101$Developed$$Developed$$Developed$$Developed$for all24164001$Developed$$Developed$$Developed$</td><td>CountriesCountriesCountriesddress further processing$21$$15$$36$eveloping$21$$15$$36$eveloping$2$$1$$3$eveloping$2$$1$$3$$1$$0$$1$$3$$1$$0$$1$$8$$1$$1$$0$$1$$1$$0$$1$$8$$1$$0$$1$$8$</td><td>CountriesCountriesDegree of developmentiddress further processing211536ess further processing213ess further processing213I018</td><td>Countries Countries Degree of development
21 15 36 Development Development</td><td>Countries Countries Degree of development
21 15 36 Development</td><td>Countries Countries Degree of development</td><td>Countries</td><td></td><td>χ^2 Test
of the standard and the degree of development of the
Degree of development</td><td>χ^2 Test χ^2 Test of the standard and the degree of development of the Degree of development</td><td>χ^2 Test χ^2 Test of the standard and the degree of development of the Degree of development</td><td>χ^2 Test χ^2 Test of the standard and the degree of development of the Degree of development</td><td>χ^2 Test
f the standard and the degree of development of the
Degree of development</td><td>χ^2 Test χ^2 Test of the standard and the degree of development of the Degree of development</td><td>χ^2 Test χ^2 Test of the standard and the degree of development of the Degree of development</td><td>χ^2 Test χ^2 Test of the standard and the degree of development of the Degree of development</td><td>Appendix OA χ^2 Test χ^2 Test of the standard and the degree of development of the Degree of development</td><td>χ^2 Test χ^2 Test of the standard and the degree of development of the Degree of development</td><td>χ^2 Test χ^2 Test of the standard and the degree of development of the Degree of development</td><td>χ^2 Test χ^2 Test of the standard and the degree of development of the Degree of development</td><td>χ^2 Test
f the standard and the degree of development of the
Degree of development</td><td>$\chi^2 \operatorname{Test}$
If the standard and the degree of development of the
Degree of development</td><td>$\chi^2 \operatorname{Test}$
If the standard and the degree of development of the
Degree of development</td><td>χ^2 Test
of the standard and the degree of development of the
Degree of development</td><td>χ^2 Test
of the standard and the degree of development of the
Degree of development</td><td>χ^2 Test
of the standard and the degree of development of the
Degree of development</td><td>χ^2 Test
of the standard and the degree of development of the
Degree of development</td><td>$\chi^2 Test$
of the standard and the degree of development of the
Degree of development</td><td>$\chi^2 Test$
of the standard and the degree of development of the
Degree of development</td><td>$\chi^2 Test$
of the standard and the degree of development of the
Degree of development</td><td>$\chi^2 Test$
of the standard and the degree of development of the
Degree of development</td><td>$\chi^2 Test$
of the standard and the degree of development of the
Degree of development</td><td>$\chi^2 Test$
of the standard and the degree of development of the
Degree of development</td><td>$\chi^2 Test$
of the standard and the degree of development of the
Degree of development</td><td>$\chi^2 { m Test}$ of the standard and the degree of development of the Degree of development</td><td>$\chi^2 { m Test}$ of the standard and the degree of development of the $Degree of development$</td><td>$\chi^2 { m Test}$ of the standard and the degree of development of the $Degree of development$</td><td>$\chi^2 { m Test}$ of the standard and the degree of development of the $Degree of development$</td><td>χ^2 Test
of the standard and the degree of development of the
Degree of development</td><td>Degree of development</td><td>Degree of development</td><td>Degree of development</td><td>Degree of development</td></td>

 | Countries 36 15 36 16 10 16 40 have an expected frequency of less have an expected frequency of less uency less than one so χ^2 is not uency less than one so χ^2 is not restondent's home country restondent's home country restondent's home country $eretopment$ 14 7 23 7 23 7 23 7 23 7 23 7 23 7 23 7 23 7 23 7 23 14 6.005 6.005 6.005 6.005 6.007 6.17 6.17 6.17 6.17 6.17 6.17 <td>Countries 36 15 36 16 10 16 40 have an expected frequency of less have an expected frequency of less uency less than one so χ^2 is not uency less than one so χ^2 is not ical assets and agricultural espondent's home country evelopment 7 23 7 23 7 23 7 23 7 23 14 45 noped as 'other views'. 0.05 surement and the degree of asurement and the degree of $\frac{of development}{Countries}$ 1 44</td> <td>Countries 36 36 1 3 1 1 1 3 0 1 1 1 16 40 have an expected frequency of less have an expected frequency of less uency less than one so χ^2 is not uency less than one so χ^2 is not ical assets and agricultural espondent's home country evelopment T 23 7 23 7 23 7 23 7 23 14 45 0.05 surement and the degree of asurement and the degree of countries 0.05 5 17 8 17 10 1 10 10</td> <td>Countries 36 36 1 3 1 1 3 1 1 1 3 1 1 3 1 16 40 have an expected frequency of less luency less than one so χ^2 is not uency less than one so χ^2 is not espondent's home country <i>levelopment</i> 7 23 7 23 14 45 0.05 surement and the degree of 0.05 0.05 0.05 0.05 0.05 0.05 0.05 0.05 0.05 0.06 0.07 0.08 0.05 0.05 0.05 0.05</td> <td>Countries 36 15 36 16 40 16 40 have an expected frequency of less have an expected frequency of less uency less than one so χ^2 is not uency less than one so χ^2 is not espondent's home country eveloping Total $\overline{Developing}$ Total 0.05 14 45 0.05 0.05 surement and the degree of 0.05 $\overline{Developing}$ Total $\overline{Developing}$ Total $\overline{Developing}$ Total 0.05 0.05</td> <td>of less
is not</td> <td>of less
is not</td> <td>of less</td> <td>CountriesCountriesDegree of developmentdddress further processing$21$$15$$36$ess further processing$2$$1$$3$ess further processing$2$$1$$3$ess further processing$2$$1$$3$$1$$0$$1$$3$$1$$24$$16$$40$$10$$24$$16$$40$</td> <td>CountriesDegree of developmentdefress further processing211536eveloped13$Developed$$Developing$eveloped213$Developed$$Developing$eveloped213$Developed$$Developing$eveloped213$Developed$$Developed$$Developing$eveloped213$Developed$$Developed$$Developed$$Developed$eveloped213$Developed$$Developed$$Developed$$Developed$$Developed$eveloped2101$Developed$$Developed$$Developed$$Developed$$Developed$eveloped2101$Developed$$Developed$$Developed$$Developed$$Developed$eveloped2101$Developed$$Developed$$Developed$$Developed$for all24164001$Developed$$Developed$$Developed$</td> <td>CountriesCountriesCountriesddress further processing$21$$15$$36$eveloping$21$$15$$36$eveloping$2$$1$$3$eveloping$2$$1$$3$$1$$0$$1$$3$$1$$0$$1$$8$$1$$1$$0$$1$$1$$0$$1$$8$$1$$0$$1$$8$</td> <td>CountriesCountriesDegree of developmentiddress further
processing211536ess further processing213ess further processing213I018</td> <td>Countries Countries Degree of development
21 15 36 Development Development</td> <td>Countries Countries Degree of development
21 15 36 Development</td> <td>Countries Countries Degree of development</td> <td>Countries</td> <td></td> <td>χ^2 Test
of the standard and the degree of development of the
Degree of development</td> <td>χ^2 Test χ^2 Test of the standard and the degree of development of the Degree of development</td> <td>χ^2 Test χ^2 Test of the standard and the degree of development of the Degree of development</td> <td>χ^2 Test χ^2 Test of the standard and the degree of development of the Degree of development</td> <td>χ^2 Test
f the standard and the degree of development of the
Degree of development</td> <td>χ^2 Test χ^2 Test of the standard and the degree of development of the Degree of development</td> <td>χ^2 Test χ^2 Test of the standard and the degree of development of the Degree of development</td> <td>χ^2 Test χ^2 Test of the standard and the degree of development of the Degree of development</td> <td>Appendix OA χ^2 Test χ^2 Test of the standard and the degree of development of the Degree of development</td> <td>χ^2 Test χ^2 Test of the standard and the degree of development of the Degree of development</td> <td>χ^2 Test χ^2 Test of the standard and the degree of development of the Degree of development</td> <td>χ^2 Test χ^2 Test of the standard and the degree of development of the Degree of development</td> <td>χ^2 Test
f the standard and the degree of development of the
Degree of development</td> <td>$\chi^2 \operatorname{Test}$
If the standard and the degree of development of the
Degree of development</td> <td>$\chi^2 \operatorname{Test}$
If the standard and the degree of development of the
Degree of development</td> <td>χ^2 Test
of the standard and the degree of development of the
Degree of development</td> <td>χ^2 Test
of the standard and the degree of development of the
Degree of development</td> <td>χ^2 Test
of the standard and the degree of development of the
Degree of development</td> <td>χ^2 Test
of the standard and the degree of development of the
Degree of development</td> <td>$\chi^2 Test$
of the standard and the degree of development of the
Degree of development</td> <td>$\chi^2 Test$
of the standard and the degree of development of the
Degree of development</td> <td>$\chi^2 Test$
of the standard and the degree of development of the
Degree of development</td> <td>$\chi^2 Test$
of the standard and the degree of development of the
Degree of development</td> <td>$\chi^2 Test$
of the standard and the degree of development of the
Degree of development</td> <td>$\chi^2 Test$
of the standard and the degree of development of the
Degree of development</td> <td>$\chi^2 Test$
of the standard and the degree of development of the
Degree of development</td> <td>$\chi^2 { m Test}$ of the standard and the degree of development of the Degree of development</td> <td>$\chi^2 { m Test}$ of the standard and the degree of development of the $Degree of development$</td> <td>$\chi^2 { m Test}$ of the standard and the degree of development of the $Degree of development$</td> <td>$\chi^2 { m Test}$ of the standard and the degree of development of the $Degree of development$</td> <td>χ^2 Test
of the standard and the degree of development of the
Degree of development</td> <td>Degree of development</td> <td>Degree of development</td> <td>Degree of development</td> <td>Degree of development</td> | Countries 36 15 36 16 10 16 40 have an expected frequency of less have an expected frequency of less uency less than one so χ^2 is not uency less than one so χ^2 is not ical assets and agricultural espondent's home country evelopment 7 23 7 23 7 23 7 23 7 23 14 45 noped as 'other views'. 0.05 surement and the degree of asurement and the degree of $\frac{of development}{Countries}$ 1 44
 | Countries 36 36 1 3 1 1 1 3 0 1 1 1 16 40 have an expected frequency of less have an expected frequency of less uency less than one so χ^2 is not uency less than one so χ^2 is not ical assets and agricultural espondent's home country evelopment T 23 7 23 7 23 7 23 7 23 14 45 0.05 surement and the degree of asurement and the degree of countries 0.05 5 17 8 17 10 1 10 10
 | Countries 36 36 1 3 1 1 3 1 1 1 3 1 1 3 1 16 40 have an expected frequency of less luency less than one so χ^2 is not uency less than one so χ^2 is not espondent's home country <i>levelopment</i> 7 23 7 23 14 45 0.05 surement and the degree of 0.05 0.05 0.05 0.05 0.05 0.05 0.05 0.05 0.05 0.06 0.07 0.08 0.05 0.05 0.05 0.05
 | Countries 36 15 36 16 40 16 40 have an expected frequency of less have an expected frequency of less uency less than one so χ^2 is not uency less than one so χ^2 is not espondent's home country eveloping Total $\overline{Developing}$ Total 0.05 14 45 0.05 0.05 surement and the degree of 0.05 $\overline{Developing}$ Total $\overline{Developing}$ Total $\overline{Developing}$ Total 0.05 0.05
 | of less
is not | of less
is not | of less | CountriesCountriesDegree of developmentdddress further processing 21 15 36 ess further processing 2 1 3 ess further processing 2 1 3 ess further processing 2 1 3 1 0 1 3 1 24 16 40 10 24 16 40
 | CountriesDegree of developmentdefress further processing211536eveloped13 $Developed$ $Developing$ eveloped213 $Developed$ $Developing$ eveloped213 $Developed$ $Developing$ eveloped213 $Developed$ $Developed$ $Developing$ eveloped213 $Developed$ $Developed$ $Developed$ $Developed$ eveloped213 $Developed$ $Developed$ $Developed$ $Developed$ $Developed$ eveloped2101 $Developed$ $Developed$ $Developed$ $Developed$ $Developed$ eveloped2101 $Developed$ $Developed$ $Developed$ $Developed$ $Developed$ eveloped2101 $Developed$ $Developed$ $Developed$ $Developed$ for all24164001 $Developed$ $Developed$ $Developed$ | CountriesCountriesCountriesddress further processing 21 15 36 eveloping 21 15 36 eveloping 2 1 3 eveloping 2 1 3 1 0 1 3 1 0 1 8 1 1 0 1 1 0 1 8 1 0 1 8
 | CountriesCountriesDegree of developmentiddress further processing211536ess further processing213ess further processing213I018 | Countries Countries Degree of development
21 15 36 Development Development | Countries Countries Degree of development
21 15 36 Development | Countries Countries Degree of development
 | Countries |

 | χ^2 Test
of the standard and the degree of development of the
Degree of development
 | χ^2 Test χ^2 Test of the standard and the degree of development of the Degree of development | χ^2 Test χ^2 Test of the standard and the degree of development of the Degree of development | χ^2 Test χ^2 Test of the standard and the degree of development of the Degree of development
 | χ^2 Test
f the standard and the degree of development of the
Degree of development | χ^2 Test χ^2 Test of the standard and the degree of development of the Degree of development | χ^2 Test χ^2 Test of the standard and the degree of development of the Degree of development
 | χ^2 Test χ^2 Test of the standard and the degree of development of the Degree of development | Appendix OA χ^2 Test χ^2 Test of the standard and the degree of development of the Degree of development | χ^2 Test χ^2 Test of the standard and the degree of development of the
Degree of development | χ^2 Test χ^2 Test of the standard and the degree of development of the Degree of development | χ^2 Test χ^2 Test of the standard and the degree of development of the Degree of development | χ^2 Test
f the standard and the degree of development of the
Degree of development
 | $\chi^2 \operatorname{Test}$
If the standard and the degree of development of the
Degree of development | $\chi^2 \operatorname{Test}$
If the standard and the degree of development of the
Degree of development | χ^2 Test
of the standard and the degree of development of the
Degree of development
 | χ^2 Test
of the standard and the degree of development of the
Degree of development | χ^2 Test
of the standard and the degree of development of the
Degree of development | χ^2 Test
of the standard and the degree of development of the
Degree of development
 | $\chi^2 Test$
of the standard and the degree of development of the
Degree of development | $\chi^2 Test$
of the standard and the degree of development of the
Degree of development | $\chi^2 Test$
of the standard and the degree of development of the
Degree of development
 | $\chi^2 Test$
of the standard and the degree of development of the
Degree of development | $\chi^2 Test$
of the standard and the degree of development of the
Degree of development | $\chi^2 Test$
of the standard and the degree of development of the
Degree of development
 | $\chi^2 Test$
of the standard and the degree of development of the
Degree of development | $\chi^2 { m Test}$ of the standard and the degree of development of the Degree of development | $\chi^2 { m Test}$ of the standard and the degree of development of the $Degree of development$
 | $\chi^2 { m Test}$ of the standard and the degree of development of the $Degree of development$ | $\chi^2 { m Test}$ of the standard and the degree of development of the $Degree of development$ | χ^2 Test
of the standard and the degree of development of the
Degree of development
 | Degree of development | Degree of development | Degree of development
 | Degree of development | |
| commes 36 15 36 16 1 16 1 16 1 16 1 16 1 17 23 14 45 14 45 14 45 14 45 0.05 9.05 8surement and the degree of 1 10 1 10 1 10 1 10 1 10
 | commes 36 1 3 1 3 1 3 1 3 1 3 1 3 1 3 1 3 1 3 1 3 1 3 1 3 1 3 1 1 1 2 1 3 1 3 1 3 1 3 1 3 1 3 1 3 1 3 1 3 1 3 1 3 1 1 0.05 1 1 1 1 1 1 1 1 1 1 1 1 1 1 1 1 1 1 1
 | commes 36 15 36 16 1 16 1 16 1 16 1 17 23 1 23 1 23 1 23 1 23 1 23 1 23 1 23 1 23 1 23 1 23 1 23 1 35 1 4 0.05 surfactor 0.05 surfactor 0.05 surfactor 1 10 1 10 1 10 1 10 1 10

 | commes 36 1 3 1 3 1 3 1 3 1 3 1 1 1 3 1 1 1 3 1 3 1 3 1 3 1 40 sical assets and agricultural espondent's home country espondent's home country eveloping Total 0.05 14 1 3 0.05 0.05 asurement and the degree of 1 10 1 10 1 10 1 10
 | commes 36 15 36 16 1 16 1 16 1 16 1 16 1 16 1 17 23 1 23 1 23 1 23 1 23 1 23 1 23 1 23 1 22 1 22 14 45 0.05 surement and the degree of 0.05 surement and the degree of 1 10 1 10 1 10 1 10
 | commes 36 15 36 16 1 16 1 16 1 16 10 16 10 16 10 16 10 16 10 16 10 17 23 1 23 1 23 1 23 1 23 1 23 1 22 14 45 0.05 surenter and the degree of 0.05 surement and the degree of 1 10 1 10
 | $\frac{countes}{15} = \frac{36}{36}$ $\frac{1}{16} = \frac{1}{3}$ have an expected frequency of less
have an expected frequency of less
puency less than one so χ^2 is not
gical assets and agricultural
espondent's home country
erveloping Total
Countres 23
14 45
14 45
0.05
asurement and the degree of
asurement and the degree of
$\frac{2}{600000000000000000000000000000000000$
 | commes 36 1 3 1 3 1 3 1 3 1 3 1 3 1 3 1 3 1 3 1 3 1 3 1 3 1 3 1 3 1 3 1 2 1 3 1 3 1 3 1 3 1 3 1 3 1 4 0.05 0.05 0.05 0.05 0.05 0.05 0.05 0.05 0.05 0.05 0.05 0.05 0.05 0.05 0.05 0.05 0.05 0.05 0.05 0.05 | of less | of less
 | of less | ddfess further processingCommessCommess211536211536es further processing2115213es further processing21133Agree with a)111241640124196 | ddress further processingCommesCommes 21 15 36 56 21 15 56 21 15 56 21 15 56 21 15 56 21 12 56 21 12 66 21 12 1 3 24 16 40 19 66 66
 | ddress further processing 21 15 36 evelopment 0 1 3 evelopment 0 1 0 1 0 1 8 1 0 1 8 | ddress further processing Commes Commes 21 15 36 est further processing 21 13 est further processing 2 1 1 3 Agree with a) 11
 | Committee Committee Committee 21 15 36 Development Development Development Development Development | 21 15 36 Development Development Development | Committes Committes Degree of development
 | |

 | χ^2 Test
of the standard and the degree of development of the
$\frac{Degree of development}{Development}$ Total
 | $\chi^2 Test$
f the standard and the degree of development of the
<u>Degree of development</u>
<u>Development</u>
<u>Development</u>
<u>Development</u> | χ^2 Test χ^2 Test filter the standard and the degree of development of the
$\frac{Degree of development}{Development}$ Total | $\chi^2 Test$
f the standard and the degree of development of the
<u>Degree of development</u>
<u>Development</u>
<u>Development</u>
<u>Development</u>
 | $\chi^2 Test$
f the standard and the degree of development of the
$\frac{Degree of development}{Development}$ Total | $\chi^2 Test$
$\chi^2 Test$
of the standard and the degree of development of the
Degree of development
Development Total | $\chi^2 Test$
$\chi^2 Test$
of the standard and the degree of development of the
Degree of development
Development Total | $\chi^2 Test$
$\chi^2 Test$
of the standard and the degree of development of the
Degree of development
Development Total
 | Appendix OA
χ^2 Test
if the standard and the degree of development of the
$\frac{Degree of development}{Development}$ Total | $\chi^2 Test$
$\chi^2 Test$
of the standard and the degree of development of the
Degree of development
Development Total
 | χ^2 Test χ^2 Test filter the standard and the degree of development of the
$\frac{Degree of development}{Development}$ Total | $\chi^2 Test$
f the standard and the degree of development of the
<u>Degree of development</u>
<u>Development</u>
<u>Development</u>
<u>Development</u> | χ^2 Test
χ^2 Test
of the standard and the degree of development of the
$\frac{Degree of development}{Development}$ Total
 | χ^2 Test
f the standard and the degree of development of the
$\frac{Degree of development}{Development}$ Total | χ^2 . Test
of the standard and the degree of development of the
$\frac{Degree of development}{Development}$ | χ^2 Test
of the standard and the degree of development of the
$\frac{Degree of development}{Development}$ Total | χ^2 Test
of the standard and the degree of development of the
$\frac{Degree of development}{Development}$ Total
 | χ^2 Test
of the standard and the degree of development of the
$\frac{Degree of development}{Development}$ Total | χ^2 Test
of the standard and the degree of development of the
$\frac{Degree of development}{Development}$ Total | χ^2 Test
of the standard and the degree of development of the
$\frac{Degree of development}{Development}$ Total
 | χ^2 Test
of the standard and the degree of development of the
$\frac{Degree of development}{Development}$ Total | χ^2 Test
of the standard and the degree of development of the
$\frac{Degree of development}{Development}$ Total | χ^2 Test
of the standard and the degree of development of the
$\frac{Degree of development}{Development}$ Total
 | χ^2 Test
of the standard and the degree of development of the
$\frac{Degree of development}{Development}$ Total | χ^2 Test
of the standard and the degree of development of the
$\frac{Degree of development}{Development}$ Total | χ^2 Test
of the standard and the degree of development of the
$\frac{Degree of development}{Development}$ Total
 | $\chi^2 Test$
of the standard and the degree of development of the
Degree of development Total | $\chi^2 { m Test}$ file standard and the degree of development of the $rac{Degree of development}{Davelopment}$ $Total$ | $\chi^2 { m Test}$
of the standard and the degree of development of the
Degree of development $Development$ $Dovelopment$
 | χ^2 Test
of the standard and the degree of development of the
$\frac{Degree of development}{Development}$ Total | χ^{\star} Test
of the standard and the degree of development of the
$\frac{Degree of development}{Development}$ Total | Degree of development
Development Total
 | Degree of development
Development Total | Degree of development
Development Total
 | Degree of development
Development Total | |
| 13 36 1 3 1 1 1 3 1 1 1 3 1 1 1 3 1 1 1 3 1 40 1 1 1 23 1 23 1 23 1 23 1 23 1 23 1 23 1 23 1 23 1 23 1 23 1 23 1 23 1 23 1 23 1 3 0.05 1 8surement and the degree of 0.05 1 1 1 1 10 1 1 1 1 1 1 1 1 1 1<
 | 13 36 1 1 1 1 1 1 1 1 1 1 1 1 1 1 1 3 1 1 1 3 1 23 1 23 1 23 1 23 1 23 1 23 1 23 1 23 1 23 1 23 1 23 1 23 1 33 1 23 1 33 1 33 1 45 1 10 1 10 1 10 1 10 1 10 1 10 1 10 1 10 1 10 1 14
 | 13 36 1 3 1 1 1 1 1 1 1 1 1 1 1 3 1 1 1 2 1 23 1 23 1 23 1 23 1 23 1 23 1 22 1 22 14 45 0.05 surement and the degree of 0.05 surement and the degree of 1 10 1 10 1 10 1 10

 | 13 36 1 3 1 1 1 3 1 1 1 1 1 1 1 3 1 1 1 3 1 2 1 23 1 23 1 23 1 23 1 22 14 45 0.05 14 0.05 17 1 22 14 45 0.05 17 1 17 1 17 1 17 1 17 1 17 1 10 1 10 1 10
 | 13 36 1 3 1 1 1 3 1 1 1 1 1 1 1 1 1 3 1 1 1 3 1 40 gical assets and agricultural espondent's home country evelopment Development 1 45 14 45 0.05 asurement and the degree of 0.05 0.05 0.05 0.05 0.05
 | 13 36 1 3 1 1 1 3 1 1 1 1 1 1 1 1 1 3 1 1 1 3 1 40 have an expected frequency of less here outry less than one so χ^2 is not espondent's home country espondent's home country evelopment 7 23 7 23 7 23 14 45 14 45 0.05 17 asurement and the degree of asurement and the degree of 1 10 1 10 1 10
 | 15 36 1 3 1 1 1 1 1 1 1 3 1 1 1 1 1 3 1 1 1 3 1 40 have an expected frequency of less uency less than one so χ^2 is not gical assets and agricultural espondent's home country erstopment Developing 7 23 7 23 7 23 7 23 14 45 0.05 asurement and the degree of asurement and the degree of 5 17 8 17 5 17 8 17
 | 15 36 1 3 1 1 1 3 1 1 1 3 1 1 1 3 1 1 1 3 1 4 1 23 1 23 1 45 1 32 1 33 1 23 1 33 1 33 1 32 1 33 1 33 1 33 1 33 1 33 1 45 0.05 0.05 8urrement and the degree of 0.05 0.05 5 17 5 17 5 17 | of less
is not | of less
 | of less | iddress further processing211536 $ddress further processing211536evelopedDevelopedDevelopedevelopedDevelopedDevelopedeveloped13eveloped11eveloped111011011241610196$ | defless further processing211536set further processing211536eventual function213eventual function136function241640function24166function196
 | iddress further processing211536 $ddress further processing211536evelopiedDvvelopiedDvvelopiedDvvelopingevelopied2131for infinities1011for infinities1011for infinities1010for infinities1010for infinities1010for infinities101for infinities101for infinities101for infinities101for infinities101for infinities101for infinities101for infinities101for infinities101for infinities100for infinitie$ | defless further processing 21 15 36 set further processing 21 15 36 est further processing 2 1 3 est further processing 1 0 1
 | 21 15 36 Developed Developed Developing | 21 15 36 Development |
 | | Comtries

 | $\chi^2 Test$
of the standard and the degree of development of the
<u>Degree of development</u>
<u>Developed</u>
<u>Developed</u>
<u>Developed</u>
<u>Developed</u>
<u>Developed</u>
<u>Developed</u>
<u>Development</u>
<u>Total</u>
 | χ^2 Test χ^2 Test file standard and the degree of development of the
$\frac{Degree of development}{Development}$ Total Total | $\chi^2 Test$
f the standard and the degree of development of the
$\frac{Degree of development}{Development}$ Total | χ^2 Test χ^2 Test file standard and the degree of development of the
$\frac{Degree of development}{Development}$ Total Total
 | χ^2 Test
χ^2 Test
of the standard and the degree of development of the
Developed Development
Developed Development
Developed Development | χ^2 Test χ^2 Test of the standard and the degree of development of the
$\frac{Degree of development}{Development}$ Total | χ^2 Test χ^2 Test of the standard and the degree of development of the
$\frac{Degree of development}{Development}$ Total | χ^2 Test χ^2 Test of the standard and the degree of development of the
$\frac{Degree of development}{Development}$ Total Total
 | Appendix OA
χ^2 Test
of the standard and the degree of development of the
$\frac{Degree of development}{Development}$ Total | χ^2 Test χ^2 Test of the standard and the degree of development of the
$\frac{Degree of development}{Development}$ Total
 | $\chi^2 Test$
f the standard and the degree of development of the
$\frac{Degree of development}{Development}$ Total | χ^2 Test χ^2 Test file standard and the degree of development of the
$\frac{Degree of development}{Development}$ Total Total | χ^2 Test
χ^2 Test
of the standard and the degree of development of the
$\frac{Degree of development}{Development}$ Total
 | χ^2 Test
f the standard and the degree of development of the
$\frac{Degree of development}{Development}$ Total | χ^2 Test
of the standard and the degree of development of the
$\frac{Degree of development}{Development}$ Total | χ^2 Test
of the standard and the degree of development of the
$\frac{Degree of development}{Development}$ Total | χ^2 Test
of the standard and the degree of development of the
$\frac{Degree of development}{Development}$ Total
 | $\chi^2 Test$
of the standard and the degree of development of the
<u>Degree of development</u>
<u>Developed</u>
<u>Developed</u>
<u>Developed</u>
<u>Developed</u>
<u>Developed</u>
<u>Developed</u>
<u>Development</u>
<u>Total</u> | $\chi^2 Test$
of the standard and the degree of development of the
$\frac{Degree of development}{Development}$ Total | $\chi^2 Test$
of the standard and the degree of development of the
$\frac{Degree of development}{Development}$ Total
 | $\chi^2 Test$
of the standard and the degree of development of the
$\frac{Degree of development}{Development}$ Total | $\chi^2 Test$
of the standard and the degree of development of the
$\frac{Degree of development}{Development}$ Total | $\chi^2 Test$
of the standard and the degree of development of the
$\frac{Degree of development}{Development}$ Total
 | $\chi^2 Test$
of the standard and the degree of development of the
$\frac{Degree of development}{Development}$ Total | $\chi^2 Test$
of the standard and the degree of development of the
$\frac{Degree of development}{Development}$ Total | $\chi^2 Test$
of the standard and the degree of development of the
$\frac{Degree of development}{Development}$ Total
 | $\chi^2 Test$
of the standard and the degree of development of the
$\frac{Degree of development}{Development}$ Total | $\chi^2 { m Test}$
of the standard and the degree of development of the
$\frac{Degree}{Development} \frac{Total}{Developmg} Total$ | $\chi^2 Test$
of the standard and the degree of development of the
$\frac{Degree}{Development}$ Total Total
 | χ^2 Test
of the standard and the degree of development of the
$\frac{Degree}{Development}$ $Total$ | χ^{2} Test
of the standard and the degree of development of the
$\frac{Degree}{Development}$ $\frac{Development}{Development}$ $Total$ | Degree of development
Developmed Developing Total
 | Degree of development
Developed Developing Total | Degree of development
Developed Developing Total
 | Degree of development
Developed Developing Total | |
| 13 36 1 1 1 1 1 1 1 1 1 1 1 1 1 1 1 1 1 1 1 1 1 1 1 1 1 1 1 23 1 23 1 23 1 3 1 45 1 1 1 45 0.05 17 1 1 1 1 1 1 1 1 1 1 1 1 1 1 1 1 1 1 1 1 1 1 1 1 1 1 1 1 1 1 1 1 <tr <="" td=""><td>13 36 1 3 16 40 16 40 have an expected frequency of less uency less than one so χ^2 is not uency less than one so χ^2 is not espondent's home country estondent's home country evelopinent 23 7 23 7 23 7 23 7 23 7 23 7 23 7 23 7 23 7 23 7 23 14 45 0.05 asurement and the degree of 0.05 0.05 8 17 8 17 8 17 8 17 8 17 8 17 8 17 1 44</td><td>13 36 1 1 1 1 1 16 16 40 have an expected frequency of less espondent's home country eveloping Total Developing Total 0.05 14 0.05 0.05 asurement and the degree of 17 1 17 8 17 8 17 8 17 1 44</td><td>13 36 1 1</td><td>15 36 1 3 1 1 1 1 1 1 1 1 1 1 1 1 1 1 1 1 1 1 1 1 1 1 1 23 1 1 1 23 1 23 1 3 1 3 1 3 1 3 1 3 1 3 1 1 1 1 1 1 1 1 1 1 1 1 1 1 1 1 1 1 1 1 1 1 1 1 1 1 1 1 1 1</td><td>15 36 1 3 1 1</td><td>15 36 1 3 1 1 1 1 1 1 1 1 1 1 1 1 1 1 1 1 1 1 1 1 1 1 1 23 1 1 1 23 1 1 1 45 1 1 1 45 1 1 1 45 0.05 0.05 1 45 0.05 0.05 1 45 1 1 1 1 1 1 1 1 1 1 1 1 1 1 1 1 1 1 1 1 1 1 1 1 <td>15 36 1 3 1 1 16 40 have an expected frequency of less puency less than one so χ^2 is not puency less than one so χ^2 is not espondent's home country <i>evelopment</i> <math>Dordent's home country $evelopment$ 14 23 14 23 14 23 14 23 14 23 0.05 </math></td><td>of less</td><td>of less</td><td>of less</td><td>inderest further processing 21 15 36 Developing cs further processing 2 1 3 Countries Countries est further processing 2 1 3 Agree with a) 11 8 fotal 24 16 40 Other views 19 6</td><td>inderest further processing 21 15 36 Developing ess further processing 2 1 3 Countries Countries</td><td>iddless further processing211536Developingcs further processing213CountriesCountriescs further processing213$\frac{1}{10000000000000000000000000000000000$</td><td>iddress further processing 21 15 36 ess further processing 2 1 3 ess further processing 2 1 3 1 0 1 8</td><td>21 15 36 Developed Developing</td><td>21 15 36 Development</td><td></td><td></td><td>Contracted Contracted Contracted</td><td>χ^2 Test
of the standard and the degree of development of the
$\frac{Degree of development}{Development}$ Total</td><td>χ^2 Test
χ^2 Test
of the standard and the degree of development of the
Developed Development
Developed Development Total</td><td>χ^2 Test χ^2 Test of the degree of development of the Development Development Total</td><td>χ^2 Test
χ^2 Test
of the standard and the degree of development of the
Developed Development
Developed Development Total</td><td>χ^2 Test
f the standard and the degree of development of the
Degree of development
Developed Development
Developed Development</td><td>χ^2 Test χ^2 Test filte standard and the degree of development of the $\frac{Degree of development}{Development}$ Total</td><td>χ^2 Test χ^2 Test filte standard and the degree of development of the $\frac{Degree of development}{Development}$ Total</td><td>χ^2 Test χ^2 Test filte standard and the degree of development of the $\frac{Degree of development}{Development}$ Total</td><td>Appendix OA
χ^2 Test
of the standard and the degree of development of the
Degree of development
Developed Development Total</td><td>χ^2 Test χ^2 Test filte standard and the degree of development of the $\frac{Degree of development}{Development}$ Total</td><td>χ^2 Test χ^2 Test of the degree of development of the Development Development Total</td><td>χ^2 Test
χ^2 Test
of the standard and the degree of development of the
Developed Development
Developed Development Total</td><td>χ^2 Test
f the standard and the degree of development of the
Degree of development
Developed Development
Developed Development</td><td>χ^2 Test
f the standard and the degree of development of the
$\frac{Degree of development}{Development}$ Total</td><td>χ^2 Test
if the standard and the degree of development of the
$\frac{Degree of development}{Development}$ Total</td><td>χ^2 Test
of the standard and the degree of development of the
$\frac{Degree of development}{Development}$ Total</td><td>χ^2 Test
of the standard and the degree of development of the
$\frac{Degree of development}{Development}$ Total</td><td>χ^2 Test
of the standard and the degree of development of the
$\frac{Degree of development}{Development}$ Total</td><td>χ^2 Test
of the standard and the degree of development of the
$\frac{Degree of development}{Developmen}$ Total</td><td>$\chi^2 Test$
of the standard and the degree of development of the
$\frac{Degree of development}{Developmen}$ Total</td><td>$\chi^2 Test$
of the standard and the degree of development of the
$\frac{Degree of development}{Developmen}$ Total</td><td>$\chi^2 Test$
of the standard and the degree of development of the
$\frac{Degree of development}{Developmen}$ Total</td><td>$\chi^2 Test$
of the standard and the degree of development of the
$\frac{Degree of development}{Developmen}$ Total</td><td>$\chi^2 Test$
of the standard and the degree of development of the
$\frac{Degree of development}{Developmen}$ Total</td><td>$\chi^2 Test$
of the standard and the degree of development of the
$\frac{Degree of development}{Developmen}$ Total</td><td>$\chi^2 Test$
of the standard and the degree of development of the
$\frac{Degree of development}{Developmen}$ Total</td><td>$\chi^2 Test$
of the standard and the degree of development of the
$\frac{Degree of development}{Developmen}$ Total</td><td>$\chi^2 { m Test}$ of the standard and the degree of development of the $rac{Degree \ of \ development}{Development}} Total$</td><td>$\chi^2 { m Test}$
of the standard and the degree of development of the
$rac{Degree of development}{Development}$ Total</td><td>χ^2 Test
of the standard and the degree of development of the
$\frac{Degree of
development}{Developmen}$ Total</td><td>χ^{\star} Test
of the standard and the degree of development of the
Degree of development
Developed Development Total</td><td>Degree of development
Developed Developing Total</td><td>Degree of development
Developed Developing Total</td><td>Degree of development
Developed Developing Total</td><td>Degree of development
Developed Developing Total</td></td></tr> | 13 36 1 3 16 40 16 40 have an expected frequency of less uency less than one so χ^2 is not uency less than one so χ^2 is not espondent's home country estondent's home country evelopinent 23 7 23 7 23 7 23 7 23 7 23 7 23 7 23 7 23 7 23 7 23 14 45 0.05 asurement and the degree of 0.05 0.05 8 17 8 17 8 17 8 17 8 17 8 17 8 17 1 44 | 13 36 1 1 1 1 1 16 16 40 have an expected frequency of less espondent's home country eveloping Total Developing Total 0.05 14 0.05 0.05 asurement and the degree of 17 1 17 8 17 8 17 8 17 1 44

 | 13 36 1 1 1
1 1 1 1 1 1 1 1 1 1 1 | 15 36 1 3 1 1 1 1 1 1 1 1 1 1 1 1 1 1 1 1 1 1 1 1 1 1 1 23 1 1 1 23 1 23 1 3 1 3 1 3 1 3 1 3 1 3 1 1 1 1 1 1 1 1 1 1 1 1 1 1 1 1
 1 1 1 1 1 1 1 1 1 1 1 1 1 1
 | 15 36 1 3 1 1
 | 15 36 1 3 1 1 1 1 1 1 1 1 1 1 1 1 1 1 1 1 1 1 1 1 1 1 1 23 1 1 1 23 1 1 1 45 1 1 1 45 1 1 1 45 0.05 0.05 1 45 0.05 0.05 1 45 1 1 1 1 1 1 1 1 1 1 1 1 1 1 1 1 1 1 1 1 1 1 1 1 <td>15 36 1 3 1 1 16 40 have an expected frequency of less puency less than one so χ^2 is not puency less than one so χ^2 is not espondent's home country <i>evelopment</i> <math>Dordent's home country $evelopment$ 14 23 14 23 14 23 14 23 14 23 0.05 </math></td> <td>of less</td> <td>of less</td> <td>of less</td> <td>inderest further processing 21 15 36 Developing cs further processing 2 1 3 Countries Countries est further processing 2 1 3 Agree with a) 11 8 fotal 24 16 40 Other views 19 6</td> <td>inderest further processing 21 15 36 Developing ess further processing 2 1 3 Countries Countries</td> <td>iddless further processing211536Developingcs further processing213CountriesCountriescs further processing213$\frac{1}{10000000000000000000000000000000000$</td> <td>iddress further processing 21 15 36 ess further processing 2 1 3 ess further processing 2 1 3 1 0 1 8</td> <td>21 15 36 Developed Developing</td> <td>21 15 36 Development</td> <td></td> <td></td> <td>Contracted Contracted Contracted</td> <td>χ^2 Test
of the standard and the degree of development of the
$\frac{Degree of development}{Development}$ Total</td> <td>χ^2 Test
χ^2 Test
of the standard and the degree of development of the
Developed Development
Developed Development Total</td> <td>χ^2 Test χ^2 Test of the degree of development of the Development Development Total</td> <td>χ^2 Test
χ^2 Test
of the standard and the degree of development of the
Developed Development
Developed Development Total</td> <td>χ^2 Test
f the standard and the degree of development of the
Degree of development
Developed Development
Developed Development</td> <td>χ^2 Test χ^2 Test filte standard and the degree of development of the $\frac{Degree of development}{Development}$ Total</td> <td>χ^2 Test χ^2 Test filte standard and the degree of development of the $\frac{Degree of development}{Development}$ Total</td> <td>χ^2 Test χ^2 Test filte standard and the degree of development of the $\frac{Degree of development}{Development}$ Total</td> <td>Appendix OA
χ^2 Test
of the standard and the degree of development of the
Degree of development
Developed Development Total</td> <td>χ^2 Test χ^2 Test filte standard and the degree of development of the $\frac{Degree of development}{Development}$ Total</td> <td>χ^2 Test χ^2 Test of the degree of development of the Development Development Total</td> <td>χ^2 Test
χ^2 Test
of the standard and the degree of development of the
Developed Development
Developed Development Total</td> <td>χ^2 Test
f the standard and the degree of development of the
Degree of development
Developed Development
Developed Development</td> <td>χ^2 Test
f the standard and the degree of development of the
$\frac{Degree of development}{Development}$ Total</td> <td>χ^2 Test
if the standard and the degree of development of the
$\frac{Degree of development}{Development}$ Total</td> <td>χ^2 Test
of the standard and the degree of development of the
$\frac{Degree of development}{Development}$ Total</td> <td>χ^2 Test
of the standard and the degree of development of the
$\frac{Degree of development}{Development}$ Total</td> <td>χ^2 Test
of the standard and the degree of development of the
$\frac{Degree of development}{Development}$ Total</td> <td>χ^2 Test
of the standard and the degree of development of the
$\frac{Degree of development}{Developmen}$ Total</td> <td>$\chi^2 Test$
of the standard and the degree of development of the
$\frac{Degree of development}{Developmen}$ Total</td> <td>$\chi^2 Test$
of the standard and the degree of development of the
$\frac{Degree of development}{Developmen}$ Total</td> <td>$\chi^2 Test$
of the standard and the degree of development of the
$\frac{Degree of development}{Developmen}$ Total</td> <td>$\chi^2 Test$
of the standard and the degree of development of the
$\frac{Degree of development}{Developmen}$ Total</td> <td>$\chi^2 Test$
of the standard and the degree of development of the
$\frac{Degree of development}{Developmen}$ Total</td> <td>$\chi^2 Test$
of the standard and the degree of development of the
$\frac{Degree of development}{Developmen}$ Total</td> <td>$\chi^2 Test$
of the standard and the degree of development of the
$\frac{Degree of development}{Developmen}$ Total</td> <td>$\chi^2 Test$
of the standard and the degree of development of the
$\frac{Degree of development}{Developmen}$ Total</td> <td>$\chi^2 { m Test}$ of the standard and the degree of development of the $rac{Degree \ of \ development}{Development}} Total$</td> <td>$\chi^2 { m Test}$
of the standard and the degree of development of the
$rac{Degree of development}{Development}$ Total</td> <td>χ^2 Test
of the standard and the degree of development of the
$\frac{Degree of development}{Developmen}$ Total</td> <td>χ^{\star} Test
of the standard and the degree of development of the
Degree of development
Developed Development Total</td> <td>Degree of development
Developed Developing Total</td> | 15 36 1 3 1 1 16 40 have an expected frequency of less puency less than one so χ^2 is not puency less than one so χ^2 is not espondent's home country <i>evelopment</i> $Dordent's home country evelopment 14 23 14 23 14 23 14 23 14 23 0.05 $
 | of less | of less | of less | inderest further processing 21 15 36 Developing cs further processing 2 1 3 Countries Countries est further processing 2 1 3 Agree with a) 11 8 fotal 24 16 40 Other views 19 6
 | inderest further processing 21 15 36 Developing ess further processing 2 1 3 Countries | iddless further processing211536Developingcs further processing213CountriesCountriescs further processing213 $\frac{1}{10000000000000000000000000000000000$
 | iddress further processing 21 15 36 ess further processing 2 1 3 ess further processing 2 1 3 1 0 1 8 | 21 15 36 Developed Developing | 21 15 36 Development
 | | | Contracted Contracted Contracted

 | χ^2 Test
of the standard and the degree of development of the
$\frac{Degree of development}{Development}$ Total | χ^2 Test
χ^2 Test
of the standard and the degree of development of the
Developed Development
Developed Development Total | χ^2 Test χ^2 Test of the degree of development of the Development Development Total
 | χ^2 Test
χ^2 Test
of the standard and the degree of development of the
Developed Development
Developed Development Total | χ^2 Test
f the standard and the degree of development of the
Degree of development
Developed Development
Developed Development | χ^2 Test χ^2 Test filte standard and the degree of development of the $\frac{Degree of development}{Development}$ Total
 | χ^2 Test χ^2 Test filte standard and the degree of development of the $\frac{Degree of development}{Development}$ Total | χ^2 Test χ^2 Test filte standard and the degree of development of the $\frac{Degree of development}{Development}$ Total | Appendix OA
χ^2 Test
of the standard and the degree of development of the
Degree of development
Developed Development Total
 | χ^2 Test χ^2 Test filte standard and the degree of development of the $\frac{Degree of development}{Development}$ Total | χ^2 Test χ^2 Test of the degree of development of the Development Development Total | χ^2 Test
χ^2 Test
of the standard and the degree of development of the
Developed Development
Developed Development Total
 | χ^2 Test
f the standard and the degree of development of the
Degree of development
Developed Development
Developed Development | χ^2 Test
f the standard and the degree of development of the
$\frac{Degree of development}{Development}$ Total | χ^2 Test
if the standard and the degree of development of the
$\frac{Degree of development}{Development}$ Total
 | χ^2 Test
of the standard and the degree of development of the
$\frac{Degree of development}{Development}$ Total | χ^2 Test
of the standard and the degree of development of the
$\frac{Degree of development}{Development}$ Total | χ^2 Test
of the standard and the degree of development of the
$\frac{Degree of development}{Development}$ Total | χ^2 Test
of the standard and the degree of development of the
$\frac{Degree of development}{Developmen}$ Total
 | $\chi^2 Test$
of the standard and the degree of development of the
$\frac{Degree of development}{Developmen}$ Total | $\chi^2 Test$
of the standard and the degree of development of the
$\frac{Degree of development}{Developmen}$ Total | $\chi^2 Test$
of the standard and the degree of development of the
$\frac{Degree of development}{Developmen}$ Total
 | $\chi^2 Test$
of the standard and the degree of development of the
$\frac{Degree of development}{Developmen}$ Total | $\chi^2 Test$
of the standard and the degree of development of the
$\frac{Degree of development}{Developmen}$ Total | $\chi^2 Test$
of the standard and the degree of development of the
$\frac{Degree of development}{Developmen}$ Total
 | $\chi^2 Test$
of the standard and the degree of development of the
$\frac{Degree of development}{Developmen}$ Total | $\chi^2 Test$
of the standard and the degree of development of the
$\frac{Degree of development}{Developmen}$ Total | $\chi^2 { m Test}$ of the standard and the degree of development of the $rac{Degree \ of \ development}{Development}} Total$
 | $\chi^2 { m Test}$
of the standard and the degree of development of the
$rac{Degree of development}{Development}$ Total | χ^2 Test
of the standard and the degree of development of the
$\frac{Degree of development}{Developmen}$ Total | χ^{\star} Test
of the standard and the degree of development of the
Degree of development
Developed Development Total
 | Degree of development
Developed Developing Total | Degree of development
Developed Developing Total
 | Degree of development
Developed Developing Total | Degree of development
Developed Developing Total | |
| 13 36 1 3 16 40 16 40 have an expected frequency of less uency less than one so χ^2 is not uency less than one so χ^2 is not espondent's home country estondent's home country evelopinent 23 7 23 7 23 7 23 7 23 7 23 7 23 7 23 7 23 7 23 7 23 14 45 0.05 asurement and the degree of 0.05 0.05 8 17 8 17 8 17 8 17 8 17 8 17 8 17 1 44
 | 13 36 1 1 1 1 1 16 16 40 have an expected frequency of less espondent's home country eveloping Total Developing Total 0.05 14 0.05 0.05 asurement and the degree of 17 1 17 8 17 8 17 8 17 1 44
 | 13 36 1 1

 | 15 36 1 3 1 1 1 1 1 1 1 1 1 1 1 1 1 1 1 1 1 1 1 1 1 1 1 23 1 1 1 23 1 23 1 3 1 3 1 3 1 3 1 3 1 3 1 1 1 1 1 1 1 1 1 1 1 1 1 1 1 1 1 1 1 1 1 1 1 1 1 1 1 1 1 1
 | 15 36 1 3 1 1
 | 15 36 1 3 1 1 1 1 1 1 1 1 1 1 1 1 1 1 1 1 1 1 1 1 1 1 1 23 1 1 1 23 1 1 1 45 1 1 1 45 1 1 1 45 0.05 0.05 1 45 0.05 0.05 1 45 1 1 1 1 1 1 1 1 1 1 1 1 1 1 1 1 1 1 1 1 1 1 1 1 <td>15 36 1 3 1 1 16 40 have an expected frequency of less puency less than one so χ^2 is not puency less than one so χ^2 is not espondent's home country <i>evelopment</i> <math>Dordent's home country $evelopment$ 14 23 14 23 14 23 14 23 14 23 0.05 </math></td> <td>of less</td> <td>of less</td> <td>of less</td> <td>inderest further processing 21 15 36 Developing cs further processing 2 1 3 Countries Countries est further processing 2 1 3 Agree with a) 11 8 fotal 24 16 40 Other views 19 6</td> <td>inderest further processing 21 15 36 Developing ess further processing 2 1 3 Countries Countries</td> <td>iddless further processing211536Developingcs further processing213CountriesCountriescs further processing213$\frac{1}{10000000000000000000000000000000000$</td> <td>iddress further processing 21 15 36 ess further processing 2 1 3 ess further processing 2 1 3 1 0 1 8</td> <td>21 15 36 Developed Developing</td> <td>21 15 36 Development</td> <td></td> <td></td> <td>Contracted Contracted Contracted</td> <td>χ^2 Test
of the standard and the degree of development of the
$\frac{Degree of development}{Development}$ Total</td> <td>χ^2 Test
χ^2 Test
of the standard and the degree of development of the
Developed Development
Developed Development Total</td> <td>χ^2 Test χ^2 Test of the degree of development of the Development Development Total</td> <td>χ^2 Test
χ^2 Test
of the standard and the degree of development of the
Developed Development
Developed Development Total</td> <td>χ^2 Test
f the standard and the degree of development of the
Degree of development
Developed Development
Developed Development</td> <td>χ^2 Test χ^2 Test filte standard and the degree of development of the $\frac{Degree of development}{Development}$ Total</td> <td>χ^2 Test χ^2 Test filte standard and the degree of development of the $\frac{Degree of development}{Development}$ Total</td> <td>χ^2 Test χ^2 Test filte standard and the degree of development of the $\frac{Degree of development}{Development}$ Total</td> <td>Appendix OA
χ^2 Test
of the standard and the degree of development of the
Degree of development
Developed Development Total</td> <td>χ^2 Test χ^2 Test filte standard and the degree of development of the $\frac{Degree of development}{Development}$ Total</td> <td>χ^2 Test χ^2 Test of the degree of development of the Development Development Total</td> <td>χ^2 Test
χ^2 Test
of the standard and the degree of development of the
Developed Development
Developed Development Total</td> <td>χ^2 Test
f the standard and the degree of development of the
Degree of development
Developed Development
Developed Development</td> <td>χ^2 Test
f the standard and the degree of development of the
$\frac{Degree of development}{Development}$ Total</td> <td>χ^2 Test
if the standard and the degree of development of the
$\frac{Degree of development}{Development}$ Total</td> <td>χ^2 Test
of the standard and the degree of development of the
$\frac{Degree of development}{Development}$ Total</td> <td>χ^2 Test
of the standard and the degree of development of the
$\frac{Degree of development}{Development}$ Total</td> <td>χ^2 Test
of the standard and the degree of development of the
$\frac{Degree of development}{Development}$ Total</td> <td>χ^2 Test
of the standard and the degree of development of the
$\frac{Degree of development}{Developmen}$ Total</td> <td>$\chi^2 Test$
of the standard and the degree of development of the
$\frac{Degree of development}{Developmen}$ Total</td> <td>$\chi^2 Test$
of the standard and the degree
of development of the
$\frac{Degree of development}{Developmen}$ Total</td> <td>$\chi^2 Test$
of the standard and the degree of development of the
$\frac{Degree of development}{Developmen}$ Total</td> <td>$\chi^2 Test$
of the standard and the degree of development of the
$\frac{Degree of development}{Developmen}$ Total</td> <td>$\chi^2 Test$
of the standard and the degree of development of the
$\frac{Degree of development}{Developmen}$ Total</td> <td>$\chi^2 Test$
of the standard and the degree of development of the
$\frac{Degree of development}{Developmen}$ Total</td> <td>$\chi^2 Test$
of the standard and the degree of development of the
$\frac{Degree of development}{Developmen}$ Total</td> <td>$\chi^2 Test$
of the standard and the degree of development of the
$\frac{Degree of development}{Developmen}$ Total</td> <td>$\chi^2 { m Test}$ of the standard and the degree of development of the $rac{Degree \ of \ development}{Development}} Total$</td> <td>$\chi^2 { m Test}$
of the standard and the degree of development of the
$rac{Degree of development}{Development}$ Total</td> <td>χ^2 Test
of the standard and the degree of development of the
$\frac{Degree of development}{Developmen}$ Total</td> <td>χ^{\star} Test
of the standard and the degree of development of the
Degree of development
Developed Development Total</td> <td>Degree of development
Developed Developing Total</td> | 15 36 1 3 1 1 16 40 have an expected frequency of less puency less than one so χ^2 is not puency less than one so χ^2 is not espondent's home country <i>evelopment</i> $Dordent's home country evelopment 14 23 14 23 14 23 14 23 14 23 0.05 $
 | of less | of less | of less | inderest further processing 21 15 36 Developing cs further processing 2 1 3 Countries Countries est further processing 2 1 3 Agree with a) 11 8 fotal 24 16 40 Other views 19 6
 | inderest further processing 21 15 36 Developing ess further processing 2 1 3 Countries | iddless further processing211536Developingcs further processing213CountriesCountriescs further processing213 $\frac{1}{10000000000000000000000000000000000$
 | iddress further processing 21 15 36 ess further processing 2 1 3 ess further processing 2 1 3 1 0 1 8 | 21 15 36 Developed Developing | 21 15 36 Development
 | | | Contracted Contracted Contracted | χ^2 Test
of the standard and the degree
of development of the
$\frac{Degree of development}{Development}$ Total

 | χ^2 Test
χ^2 Test
of the standard and the degree of development of the
Developed Development
Developed Development Total | χ^2 Test χ^2 Test of the degree of development of the Development Development Total
 | χ^2 Test
χ^2 Test
of the standard and the degree of development of the
Developed Development
Developed Development Total | χ^2 Test
f the standard and the degree of development of the
Degree of development
Developed Development
Developed Development | χ^2 Test χ^2 Test filte standard and the degree of development of the $\frac{Degree of development}{Development}$ Total | χ^2 Test χ^2 Test filte standard and the degree of development of the $\frac{Degree of
development}{Development}$ Total | χ^2 Test χ^2 Test filte standard and the degree of development of the $\frac{Degree of development}{Development}$ Total | Appendix OA
χ^2 Test
of the standard and the degree of development of the
Degree of development
Developed Development Total
 | χ^2 Test χ^2 Test filte standard and the degree of development of the $\frac{Degree of development}{Development}$ Total | χ^2 Test χ^2 Test of the degree of development of the Development Development Total | χ^2 Test
χ^2 Test
of the standard and the degree of development of the
Developed Development
Developed Development Total
 | χ^2 Test
f the standard and the degree of development of the
Degree of development
Developed Development
Developed Development | χ^2 Test
f the standard and the degree of development of the
$\frac{Degree of development}{Development}$ Total | χ^2 Test
if the standard and the degree of development of the
$\frac{Degree of development}{Development}$ Total | χ^2 Test
of the standard and the degree of development of the
$\frac{Degree of development}{Development}$ Total
 | χ^2 Test
of the standard and the degree of development of the
$\frac{Degree of development}{Development}$ Total | χ^2 Test
of the standard and the degree of development of the
$\frac{Degree of development}{Development}$ Total | χ^2 Test
of the standard and the degree of development of the
$\frac{Degree of development}{Developmen}$ Total
 | $\chi^2 Test$
of the standard and the degree of development of the
$\frac{Degree of development}{Developmen}$ Total | $\chi^2 Test$
of the standard and the degree of development of the
$\frac{Degree of development}{Developmen}$ Total | $\chi^2 Test$
of the standard and the degree of development of the
$\frac{Degree of development}{Developmen}$ Total
 | $\chi^2 Test$
of the standard and the degree of development of the
$\frac{Degree of development}{Developmen}$ Total | $\chi^2 Test$
of the standard and the degree of development of the
$\frac{Degree of development}{Developmen}$ Total | $\chi^2 Test$
of the standard and the degree of development of the
$\frac{Degree of development}{Developmen}$ Total
 | $\chi^2 Test$
of the standard and the degree of development of the
$\frac{Degree of development}{Developmen}$ Total | $\chi^2 Test$
of the standard and the degree of development of the
$\frac{Degree of development}{Developmen}$ Total | $\chi^2 { m Test}$ of the standard and the degree of development of the $rac{Degree \ of \ development}{Development}} Total$
 | $\chi^2 { m Test}$
of the standard and the degree of development of the
$rac{Degree of development}{Development}$ Total | χ^2 Test
of the standard and the degree of development of the
$\frac{Degree of development}{Developmen}$ Total | χ^{\star} Test
of the standard and the degree of development of the
Degree of development
Developed Development Total
 | Degree of development
Developed Developing Total | Degree of development
Developed Developing Total | Degree of development
Developed Developing Total
 | Degree of development
Developed Developing Total |
 | |

¹ Bryman and Crar cases found in one minimun expected for evaluating the a chi-square test. Th per cent or more of

ises Respondents are categorised into two groups: those who agreed with 'encouraged but	cial not required' (option b) and those who held other views. There is one small cell size	IAS so no χ^2 is calculated.	Table 6-14 adjusted: Guidance on components of change in FV and the degree	of development of the respondent's nome country	Developed Developing Total Commies Countries Countries 29 a) The ouidance is adequate 17 12 29	le. 2 - 1 - 4 - 1 - 1 - 1 - 1 - 1 - 1 - 1 - 1	Total	Respondents are categorised into two groups; those who agreed that the guidance is		no χ^{2} is calculated.	Table 6-15 adjusted: Analysis of expenses and the degree of development of the respondent's home country	of develo	Developed Developing ton Countries Countries	Agree with a), b) and others 14 6 20 Agree with c) 15 8 23	Total 28 13	Respondents are categorised into two groups, the major view (c) and the rest.	ond $X^2 = 0.111, df = 1, \rho > 0.05$	e of Table 6-16 adjusted: Disclosures in general and the degree of development of the respondent's home country	Degree of development	Countries Countries Countries	Agree with a): Right 17 7 24 Other views 11 7 18 Other views 11 7 18 Total 28 14 42	Respondents are reclassified into two groups; those who agreed with a) that proposed	disclosures in general are about right and those who held other views. Due to small
The respondents are categorised into two groups. The first group comprises	respondents who believed E65 should follow IAS 16 and not establish any special	accounting standards. 'Other views' mean those respondents who disagreed with IAS	16. However, there is one small cell size, χ^2 is not calculated.	Table 6-11 adjusted: Government grants and the degree of development of the respondent's home country	Degree of development Developed Developing Total	Countries 6	8 8 58 14	accified into two acourts The first aroun commisses th	befieved that the grant should be recognised as income immediately if it is	unconditional. The other group consists of those who thought otherwise.		Table 6-12 adjusted: Components of biological assets and by the degree of development of the recondent's home country	acted printing the respondent 5 nearer 5 development		165 COI	Other views 11 4 15 Total 29 14 43	Respondents are classified into two groups. The first group supported a). The second	group is defined as "other views" meaning they thought more separate disclosure of	information or agreed with all options. There is one small cell size so no v^2 is	calculated	Table 6-13 adjusted: Components of change in fair value and the degree of	of deve	Developed Developed Developing Lotat Catatries Countries

Table 6-17 adjusted: Present value sensitivity disclosure and the degree of development of the respondent's home country

ut	oping Total tries	10	1 30	4 40
Degree of development	Developed Developing Countries Countries	7	1 19	26 1,
		Agree with a)	Agree with b)	Total

There is one small cell size so no χ^2 is calculated

Table 6-18 adjusted: Transition: follow IAS 8 and the degree of development of the respondent's home country

	Total		27	13	40	
retopnent	Developing	Countries	6	5	14	
Degree of de	Developed	Countries	8	×	26	
	1		Agree with a): both benchmark and allowed	Other views	Total	

Respondents are reclassified into two groups; those who supported a) that both treatments under IAS 8 should be allowed and those who held other views. Other views included those who did not agree that any transition provisions in IAS 8 should be applied in this standard. There is one small cell size. Therefore, no χ^2 is calculated.

Appendix 6B Issues on IASC E65, Agriculture

ů	Issue
1.	Scope: Further processing after harvest (paragraph 4-7 and 36)
Ŕ	Do you: a) agree that the final Standard should not address the further processing? If so, do you believe that the guidance in paragraphs 4-7 for distinguishing between agricultural activity and further processing is adequate: or b) between the final Standard should address further processing? If so, what method of accounting do you propose? Biological assets: measure at fair value (paragraphs 21 and 36)
	 Do you believe: a) all biological assets should be measured at each balance sheet date at fair value and agricultural produce should be measured at fair value at the point of harvest: b) biological assets should be measured at cost until harvested, and then agricultural produce should be measured at fair value at the point of
Э.	 narvest; or c) all biological assets and agricultural produce should be measured at cost? Reliability of fair value measurement (paragraphs 21-31) Do you believe: a) areliable estimate of fair value can be determined for (i) biological assets and (ii) arcultural produce at the point of harvest:
	 b) a reliable estimate of fair value can usually be determined, and even if, at times, fair value cannot be determined to a very high degree of precision, neither can cost, and on balance an estimate of fair value should be required; or c) fair value sometimes cannot be determined reliably, and the cost basis should be used? If this is your view, please identify circumstances in which fair value cannot be determined reliably and the cost basis should be used? If this is your view, please identify circumstances in which fair value cannot be determined reliably and (ii) how cost of biological assets and agricultural produce is relevant to the user of the formation of an entermined reliably and (ii) how cost of the formation of an entermined reliably and final value.
4 [.]	Fair value change in net profit or loss (paragraphs 22) If biological assets are measured at fair value, do you believe that the change in fair value should be: a) Reported entirely in net profit or loss for the period; b) Reported entirely in equity until the asset is sold or consumed, at which time is should be removed from equity and reported in net profit or loss for
	 the period; c) Reported entirely in equity until harvest, at which time it should be removed from equity and reported in net profit or loss for the period; d) Reported in profit or loss only to the extent of the physical change component; the price change component should be reported directly in equity until the assets is sold or consumed (or possibly until harvest); or loss for any period?

	be carried at cost, that is, the hould be prohibited? b) hourtised into income over the life of the of the of the silent on this matter, bound it is a bound it be the carrying amount of the asset so he fair value of the biological asset? If is long as the asset is held? Would it be	encouraged to measure agricultural land be carried at cost, that is, the hould be prohibited? involtd be prohibited? in 11. An gnised as income immediately if it is in 20. a in 11. An a) 11. An a) 11. An a) 11. An a) 11. An a) 11. An a) 20. b b) 11. An a) 20. b b) 12. Dis precome the requirement under IAS 20, s and Disclosure of Government e the carrying amount of the asset so he fair value of the biological asset? If is long as the asset is held? Would it be
	be carried at cost, that is, the hould be prohibited? b) hould be prohibited?	
Lf () (13. Pre 13. Pre 13. If n	be carried at cost, that is, the hould be prohibited? b) hould be prohibited?	encouraged to measure agricultural land be carried at cost, that is, the hould be prohibited? find be prohibited? find as income immediately if it is portised into income over the life of the braft were silent on this matter. pecome the requirement under IAS 20, s and Disclosure of Government
g amount of the asset so of the biological asset? If asset is held? Would it be If n	be carried at cost, that is, the b) hould be prohibited? b) hould be prohibited? b) an	encouraged to measure agricultural land be carried at cost, that is, the bould be prohibited? b) hould be prohibited? b) b) hould be prohibit
equirement under IAS 20, LUS Discretized Government Do ture of Government a) a) a) a amount of the asset so of the biological asset? If asset is held? Would it be the biological asset is held? Would it be asset is held? Would it be asset is held?	be carried at cost, that is, the b) hould be prohibited? b) hould be prohibited? 11. An	encouraged to measure agricultural land be carried at cost, that is, the b)
income over the life of the end of the asset so of the biological asset? If asset is held? Would it be included asset is held? Would	be carried at cost, that is, the bould be prohibited?	be carried at cost, that is, the bould be prohibited?
ome immediately if it is an income over the life of the end of the end of the end of the end of Government and the biological asset? If asset is held? Would it be biological asset is held? Would it biol	be carried at cost, that is, the bound be prohibited?	encouraged to measure agricultural land be carried at cost, that is, the bould be prohibited?
gnised as income immediately if it is 11. Thi Thi nortised into income over the life of the 9) braft were silent on this matter, 12. braft were silent on this matter, 12. become the requirement under IAS 20, 12. become the requirement and Disclosure of Government 12. be the carrying amount of the asset so 13. be fair value of the biological asset? If 13. be the asset is held? Would it be 13.		
ar a commune group that includes the ensured at fair value; encouraged to measured at fair value; encouraged to measure agricultural land be carried at cost, that is, the bould be prohibited? [11. An Buised as income immediately if it is noticised into income over the life of the braft were silent on this matter, become the requirement under IAS 20, s and Disclosure of Government e the carrying amount of the asset so he fair value of the biological asset? If is should it be carrying amount of the asset so he fair value of the biological asset? If is long as the asset is held? Would it be carrying amount of the asset so he fair value of the biological asset? If it is browned A6.75.		
f a combined group that includes the issets should be measured at fair value; encouraged to measure agricultural land be carried at cost, that is, the carrying amount of the asset so he fair value of the biological asset? If is long as the asset is held? Would it be		(C)
 Baured at fair value, either separately or cludes the land and related bearer of a combined group that includes the assets should be measured at fair value; encouraged to measure agricultural land be prohibited? 10. Gui be carried at cost, that is, the bould be prohibited? b) hould be prohibited? 11. Anti Binised as income immediately if it is corrised into income over the life of the branch were silent on this matter. c) and Disclosure of Government and Disclosure of Government be fair value of the biological asset? If a should a solut asset is held? Would it be fair value of the biological asset? If a should be fair value of the biological asset? 	10 Gui	
I land. b) asured at fair value, either separately or cludes the land and related bearer b) of a combined group that includes the assets should be measured at fair value; encouraged to measure agricultural land c) be carried at cost, that is, the bould be prohibited? 10. Gui b) be carried at cost, that is, the bould be prohibited? 11. And b) fin fin fin fin fin b) fin fin fin	at fair value, either separately or the land and related bearer mbined group that includes the should be measured at fair value;	at fair value, either separately or the land and related bearer mhined arount that includes the
graph 38) (and	air value, either separately or land and related bearer ned group that includes the lid be measured at fair value;	air value, either separately or : land and related bearer bed grown that includes the
graph 38) Book Dook graph 38) I land. a) graph 38) I land. b) asured at fair value, either separately or cludes the land and related bearer b) b) asured at fair value, either separately or cludes the land and related bearer b) b) of a combined group that includes the exsets should be measure agricultural land b) Doo be carried at cost, that is, the encouraged to measure agricultural land b) Do Do be carried at cost, that is, the encouraged to measure agricultural land b) Do Do Do brould be prohibited? b) b) Do	ow shourd such market price Do air value, either separately or land and related bearer ned group that includes the lid be measured at fair value;	low should such market price Do air value, either separately or and and related bearer c)
should be adjusted to determine fair 9. Con neces and how should such market price 9. Con graph 38) graph 38) a) a) graph 38) graph 38) a) b) graph 38) asured at fair value, either separately or cludes the land and related bearer b) b) nsured at fair value, either separately or cludes the land and related bearer 10. Gui b) of a combined group that includes the secontaged to measure at fair value; encouraged to measure at fair value; encouraged to measure agricultural land be carried at cost, that is, the bould be prolibited? 10. Gui a) be carried at cost, that is, the gived be carried at cost, that is, the fair value of the prolibited? 11. And fair value, fair value; encouraged to measure agricultural land be carried at cost, that is, the fair value of the prolibited? 11. And fair value of the biological asset? If a start value of the biological asset? If is long as the asset is held? Would it be tair value of the biological asset? If is long as the asset is held? Would it be tair value of the biological asset? c) c) c)	adjusted to determine fair ow should such market price ow should such market price air value, either separately or air value, either separately or and and related bearer ned group that includes the of the measured at fair value;	adjusted to determine fair ow should such market price bo al al air value, either separately or and and related bearer bed aroun that includes the c)
ue: or should be adjusted to determine fair nees and how should such market price 9. Cor Do graph 38) 11 9. graph 38) 11 10 graph 38) 11 10 graph 38) 11 10 graph 38) 11 11 asured at fair value, either separately or cludes the land and related bearer 10 0 asured at fair value, either separately or cludes the land and related bearer 10 0 fair value, either separately or cludes the land and related bearer 10 0 fair value, either separately or cludes the measured at fair value; encouraged to measure agricultural land be carried at cost, that is, the hould be prohibited? 10 0 functised into income over the life of the safet as income immediately if it is 11 11 grised as income immediately if it is 20 20 20 for the requirement under IAS 20, s and Disclosure of Government 21 20 20 for a contributed into income over the life of the fair value of the biological asset? If is long as the asset is held? Would it be 20 20 20	adjusted to determine fair ow should such market price bo air value, either separately or air value, either separately or and and related bearer ned group that includes the of bi bi bi bi bi co fui d be measured at fair value;	adjusted to determine fair ow should such market price a) a) air value, either separately or and and related bearer bed aroun that includes the
er's intended location of sale or use is the: or should be adjusted to determine fair acres and how should such market price graph 38) graph 38) graph 38) t land. asured at fair value, either separately or cludes the land and related bearer asured at fair value; encouraged to measure agricultural land be carried at cost, that is, the mould be prohibited? be carried at cost, that is, the be carried at cost, that is, the mould be prohibited? and the prohibited? and the requirement under IAS 20, and Disclosure of the biological asset? If is should it be biological asset? If is ong as the asset is held? Would it be	led location of sale or use is adjusted to determine fair low should such market price ow should such market price a) b) air value, either separately or air value, either separately or and and related bearer ned group that includes the all be measured at fair value; a) b) b) c) dui	ded location of sale or use is adjusted to determine fair ow should such market price ow should such market price air value, either separately or air value, either separately or land and related bearer bed oroun that includes the c)
et's intended location of sale or use is ue: or should be adjusted to determine fair nees and how should such market price graph 38) graph 38) 1 land. asure at fair value, either separately or cludes the land and related bearer asure at fair value; f a combined group that includes the assets should be measured at fair value; encouraged to measure at fair value; assets should be measured at fair value; encouraged to measure at fair value; assets should be measured at fair value; encouraged to measure at fair value; encouraged to measure at fair value; assets should be prohibited? be carried at cost, that is, the be carried at the asset so he fair value of the biological asset? If if and mean A6 A7)	et's intended location of sale or use is ue: or should be adjusted to determine fair should be adjusted to determine fair nees and how should such market price graph 38) graph	et's intended location of sale or use is ute: or should be adjusted to determine fair as and how should such market price graph 38) I land. as a sured at fair value, either separately or cludes the land and related bearer f a comhined aroun that includee the
C) If n	δ Å	Uni:

Appendix 6C Respondents to IASC E65	The coding of the table in next page is presented below.	$N \approx Nature of respondents$	1 Accounting and Auditing Associations, Standard Setting bootes,	Accounting regulators, and Public Sectors in Accounting	2 Academics	3 Committee working on Agricultural Accounting	4 Agricultural Companies	5 Investment Associations/ Financial Analyst Groups	6 International Accounting Firms	7 General Multinationals	D = Group of Countries	1 Developed Countries	2 Developing Countries	3 International Organisations based in developed countries	Question 1-14 Question 3	0 = No comment I = Alternative a)	Question 1 2 = Alternative b)	l = Alternative a) 3 = Alternative c)	2 = Alternative b) $4 = $ Others	3 = Others Question 4	Question 2 l = Alternative a)	1 = Alternative a) 2 = Alternative b)	2 = Alternative b) 3 = Alternative c)	3 = Alternative c) 4 = Alternative d)	4 = Disagree with fair 5 = Alternative e)	value measurement 6 . = Others	5 = Cost should be an	alternative freatment
Appendix 6B (Cont'd) Issues on IASC E65, Agriculture	Issue	Transition: Follow IAS 8 (paragraph 09) Under the transition proposal in this Exposure Draft, on initial adoption of the	Standard an enterprise will apply the transition provisions in IAS 8.	u believe that: Both the henchmark and the allowed alternative treatments under IAS 8	should be permitted when an enterprise adopts this Standard;	Only the benchmark of IAS 8 should be allowed by this Standard; Only an allowed alternative of IAS 8 should be allowed by this	Standard. The adjustment to biological assets to adopt this Standard	should be amortised over the estimated remaining life of the biological	Some other transition is appropriate (please specify)?	Matters not covered by a specific question																		

reliably measure	Others	0	Alternative a)	Alternative b)	No guidance/ up to an	enterprise	Not applicable	_	Alternative a)	Alternative b)	Alternative c)	Others	6	Alternative a)	Alternative b)	Alternative c)	Both excessive and	insufficient	_	Alternative a)	Alternative b)		Alternative a)	Alternative b)	Alternative c)	Alternative d)	Alternative e)	Others	
	11	Question 10	11	11	H		n	Question 11	11	n	11	IJ	Question 12	IJ	н	п	ŋ		Question 13	11	IJ	Question 14	1)	11	11	1)	11	11	
	5	Que	1	7	e		4	Que		2		4	Que	1	2	e.	4		Ques	-	2	Ques	-	2	3	4	ŝ	9	
	Alternative a)	Alternative b)	No active market	Others		Alternative a)	Alternative b)	Alternative c)	Alternative d)	Alternative e)	Others	•	Alternative a)	Alternative b)	Alternative c)	Alternative a) and b)	Alternative a) and c)		Alternative a)	Alternative b)	Alternative c)	Alternative d)	Alternative a)-c)	Others		Alternative a)	Alternative b)	Alternative c)	Fair value is unable to
Question 5	и	11	11	IJ	Question 6	μ	11	11	11	11	п	Question 7	n	11	'n	IJ	IJ	Question 8	IJ	IJ	ម	11	11	11	0 u 0	11		11	II
ηQu	-	7	ŝ	4	Que	-	7	٣,	4	Ś	9	Que	-	2	ц.	4	v.	Que	-	~	r.	4	5	9	Question 9	-	5		4

Name	z	Δ	Country	F	1	-	4	⊢	5	-	00	6	101		12	13	4
lian	-	-	ſ	╉	1-	,†-	+		╋	+	+	-		-			:[-
I. Australizat Accounting Standard Board & Public Sector Accounting Rtandard Board for the Australian Accounting Research Foundation	-	~	Australia					7		7	-			÷	2		
2. Institute of Cost and Management Accountants of Pakistan	-	2	Pakistan		5	_	-	5		4		2			1	5	-
3 Canadian Farm Business Management Council	ε	-	Canada	-	m	m.	9	0		Ś		0	0	m.	0	0	2
4 University of New England, D L Roberts	2		Australia	_	_	2	4	-	-	0			5	_	4		0
5. F. Hoffmann-La Roche Lid ²	7	I	Switzerland				ď	efer	COS	Ĕ	Prefer cost measurement	tem	ent				
 The Swedish Institute of Authorised Public Accountants (FAR) 	-	1	Sweden	-	en l		-				5	2		~		-	-
7. Federation of Swiss Industrial Holding Companies	S	-	Switzerland	-	2	m	5	_	_	<u> </u>		~	~		~ ~	5	-
8. Institute of Certified Public Accountants in Bulgaria	-	2	Bulgaria A	Agre	e wi	e n	Agree with fair but cost measurement should be an alternative method.	ы ту	ost	nea	sure	men	it sh	oulo	1 be	E	
 The Security Analysts Association of Japan 	5		Japan	-	-	-	-			2	3		1	3		_	
 Institute of Chartered Accountants of Zimbabwe 	-	2	Zimbabwe				-	1						6		2	-
 Ordern Dos Revisores Oficials De Contas, Member of the International Federation of Accountants 	1	1	Portugal			2	1.	2		2		3	0	3	_	0	2
12. The Joint International Committee of CNDC and CNR	-	1	ltaly					2								5	- 1
13. University of Berne, Dr. Matthias Amen	5	1	Switzerland	-	4	4	5	_	_	5		5	2	~	-	7	_
14. Deloitte Touche Tohmatsu	6	3	International			3	3		-	5	-	2			-	2	5
15. University of Kvoto Duoii Abe	2	1	Japan	5	4	4	5	2	4	_		2	_	2	-		0

² F. Hoffmann-La Roche Ltd. is one of the world's leading healthcare companies and one of the most important in Europe.

Nante	Z	9	Country	-	2	3	4	ŝ	9	~	×	•	10 11	Ξ	12	1	4
 Accounting Principles Committee, Instituto Mexicano de Contadores Publicos AMPP) 	-	2	Mexico		-	7	-	-	2		-	2	-	2	-	2	۳,
17 Financial Reporting Comunitee. Institute of Management Accountants	-		LISA]]	Unconvinced to apply fair value]ž	lice	le E	dda	12		alue	1		
18. Nestle S.A.	7	-	Switzerland	-	77	4	2	-	1	1	I	5	3	m	5	2	1
19. Department of Bio- Business Management and Information. Tokyo University of Agriculture	2	-	Japan	Allorig	All biological assets should be measured at their original cost.	ogic cos		ssel	e s	pino	be	mea	sure	at p	the	.1	
20. South African Institute of Chartered Accountants	-	2	South Africa	-	Ś	ŝ	-	5	-	2	_	2		5	2	5	-
21. Nutreco	4		Netherlands	1	3	4	9	5	0	0	0	0	0	0	0	0	0
22. Financial Reporting	-	-	ניג	Sup	Support the basic fair value approach for biological	the .	bas	ic f	۲ı.	alue	api	loa	ц.	or bi	olo.	fica	-
Commutee. The Associations of Chartered Certified Accountants (ACCA)		>		asse devi app	assets to be applied by larger companies with more developed market but not convinced should be applied for small enterprises in developing economies	for for	app sma	lied Her t	n n Iterr	otco	s in v	de ve de v	anne d sh elog	s wi ouk ving	L Pe	nore	
23. Illovo Sugar Limited	+	2	South Africa	-	-	ŝ	-	2	-	5	-	7	-	5	7	2	5
24. Japanese Institute of Certified Public Accountants	-	-	Japan	1	-	3	ri.	-	ŝ	1	-	2	-	2	-	2	
25. Raad voor de	-	-	Netherlands	-	5	4	ŝ	2	-		2	-	-	7		2	-
Jaarverslaggeving: The Netherlands Council for Annual Reporting (CAR)																	
26. Coillte Teoranta. Irish Forestry Board	4	-	Ireland	-	-	2	4	m	m	-	1	1	1	2	1	2	1
27. Fiji Institute of Accountants	-	2	Fiji		1	3	-	4	-	2	1	2	-	3	2	2	6
28. Institute of Public Auditors of Germany ((IDW)	-	-	Germany		3	0	0	0	-	5	-	0	0	3	4	2	5
29. Institute of Chartered Accountants of New Zealand	1	-	New Zealand		-	-	-	-	-	-	-	-		2	-	2	2
30. Korean Institute of Certified Public Accountants	-	1	Korea	-	-	-	-	-	0	0	0	2	1	2	1	2	-
31. Arthur Andersen	6	3	International	1	1	2	2	-	2	7	1	2	2	3	-	2	-
33. Swiss Institute of Certified	-	-	Switzerland	-	-	2	2	-	-	-	-	2	-	2	-	2	5

Name	z		Country	-	2	~	4	s	9	-	8	6	10 11		12	13	14
34. International Actuarial Association	5	m	International	~	-	0		0	2		0		2	m	0	2	7
(IAA)								_		_						1	
35. The Institute of Chartered Accountants	1	-	UK	I	-	e	7	-			2	2	-	7	ŝ	5	-
in England and Wales (ICAEW)		_															
36. The Instituto de	-	-	Spain	F	The valuation of finished goods should be at fair	i i i	0	E	ishe	ې ۳	ğ	ef.	R	be a	t fai	-	
Auditores-Censores				value but biological assets. If there is no active	ebt	iģ	log	ical	asse	ŝ	fh	e.	S DC	act	ive		
Jurados de Cuentas de				mar	market, the biological assets have to be valued at the	Ę.	high All a	ogic.	ala	sets	hav	6 0	þ	vahu	g	÷	e
Espana	T			Ĭ	nistorical cost	ដ]	E.	ţ	ŀ	ŀ	t			ľ	ľ	ţ	T
 Federation Argenting de 	~	2	Argentina	-			_	_	Ś	_	_	7	5	4	4	2	
18 Australasian	1-	-	Australia &	-	-	-	-	2	F	=	-	1-	1-	-	-	7	-
Council of Auditors-			New Zenland			_			_						_		
	Ţ.	Ţ				٦.		٦,	ŀ	1	1.	1.	1:	11	1		Τ
39. CIMA Accounting		_	nk N			ē,	ver	ŭ 10	S	ă	e .	NIS	Lower of cost or net realisable value	nan	ല		
	1-	1-	France	-	-	2	4	F	m	上	ᄂ	6	5	6	6	5	6
	_	,					_	_		_		-	_	-	_		
41. International	5	5	International	-	-	-	5	-	1-	5	-	~	=	2	2	2	-
Association of Financial								_					-			-	
Executives			_		_	_	-		_	-	_			-		_	
Institutes(IAFEI)					_						-	-	-	-+	-1	-+	
42 Institute of	-	-	Australia	-	-	4		_	_	-	-	5	_	4	5	7	-
Chartered Accountants	Ţ	1		Ţ	1	1,	1.	1.	1.	1,	ᡮ	1,	╈	+	1	╡.	٦.
43. Malaysian Institute		7	Malaysia		7	÷.	-	-	<u>.</u>	7	~	7	-	7	7	_	_
44. Department of	1-	2	China	-	Э	3	5	-	1-	~	5	5	1_	6	1_	-	-
Accounting, Ministry of						_	_		-	-	-	-					
finance					-					-				-	-	-	Ι
45. Southcorp Limited'	4	I	Australia	1	4	4	5			-	9	5	~	3	~	~	Ś
46.PricewaterhouseCoo pers	9	3	International		_	4	9	_	_	5		5		~		5	-
47. Sulzer Technology	5	-	Switzerland	-	ŝ	3	2			1			0		2	5	
18 East African Coffee	4	Τ-	Australia	c	Ŧ	~	~	1-	9	1-	~	┪	E	Ļ	┢	1_	Τ-
Plantation Limited	•	•		,		,	_		,				-	_	-		
49. North Limited ⁶	4	-	Australia						Support G100	нос	G	0					
¹ Southcorp Limited, a public listed company, is Australia's largest producer of wine, one of the	ildu	c li	sted company	, is	Aus	tral	a's	larg	est	bro	Juce	r of	i wi	це,	one	of	the

.

outureur Luttureu, at puour taste company, to Austratuta Stargest producet of wine, one of the World's top ten wine companies and Australia's largest vineyard operator. It has a significant number of brands including major global brands such as Penfolds and Lindennans. ⁴ Sulzer is a putely industrial corporation founded on the core businesses of Sulzer Metco (coating technology and services), Sulzer Turbonachinery Services, Sulzer Pumps (including services) and Sulzer Chemtech (process components and services), together with the Sulzer Hexis fuel cell venture division.

⁵ East African Coffee Plantations Limited is a major Australian citrus grower, packer and exporter.

The EACP group also grows wine grapes, avocados, and persimmons. ⁶ North is an international diversified mining and resources company listed on the Australian Stock Exchange. North owns and operates the North Forest Products group of companies, which has the largest estate of native and planation trees in Australia. The North Forest Products Business has operated for over 70 years, and North has over 10 years experience valuing forestry assets using a fair value type approach. It is a member of the Group of 100 and supported the Group's submission on E65.

50. The Accounting		2		-	4	2	4	- 0	` •	•	<u> </u>	2	-	1	2	t
Standards Executive Committee (AcSEC) of	1	1	USA	Dìst mor	e ap	Disagree with fair more appropriate.	h fa riat	ir va	Disagree with fair value approach. Historical cost is more appropriate.	bhu	ach.	His	toric	la la	i i i	
the AICPA																
51. Ascom	7	~	Switzerland	~	4	4	2	-		-	5	e.	٣,	7	7	-
Vanagement '					1	1	4	+	-	-	4					
52. Institute of Certified	-	5	Kenya	-	r,	~	7	3	1	-	7	-	m	2	2	-
Public Accountants of						-	-									
Kenya	_					-	-	_								
 Canadian Institute 	1	1	Canada	I	7	~ .	-	m	1	-	~	-	~		-	-
of Chartered					_					_						
Accountants					_	-	-			_	_					
55. International	-	3	International	-		_	-	-	-	-	2	-	3	-	~	-
Federation of										_						
Accountants (IFAC)																
56. Malay sian	1	2	Malaysia	-	-	4	2	E	-	9	2	-	3	-	~	ŝ
Accounting Standard			•				-			_	_				_	
Board					-						_					
57. Eastern Produce	4	2	Kenya	-	~	~	~	5	- 2	9	4	4	3	2	3	ø
Kenya Limited			•		_	-				_	_					
58. Internal Market DG.	-	£	European	٣,	4	-	~	-	4	-	2	1	5	2	2	5
Financial Information			Commission			-	-	-								
and Company Law unit.					_		~~	_								
European Commission							-	_		-						
59. Indian Institute of	2	2	India	-		2		-	6 2	-	-	-	-	-	-	-
Management Calcutta					-										_	
60. The Accounting	1	1	Denmark	7	-	3	2	-	2 1	-	-	0	ŝ	-	0	6
Standards Committee of					_											
FSR'						-	_		_		_			_		
61. Group of 100 th	3	1	Australia	1	4	4	2	-	1	9	2	3	3	2	5	S
62. Financial	S	-	USA			2		_	1 2	2	-	-	2	-	-	•••
Accounting Policy	_															
Committee of the	_					-										
Association for				_									_		_	_
Investment	_			_		_									-	
Management and	_	_			_									_	_	
Research (AIMR)	_				_			-	-	_						
63. ERNST&YOUNG	9	3	International	m	5	m	101	Ē	4	<u> </u>	2	0	3	7	~	5
64. The National Board	-	2	Tanzania	-	m		m	E	-	-	~	<u> </u>	ŝ	-	2	-
of Accountants and					-							_				
Auditore (NB A A)								•								

⁷ Accom Management is an independent general contractor. Ascom offers custom-made solutions to police. file brigade, ambulance as well as other government services. It offers the advantage of years of experience in the manufacture of alarm and mobilisation systems in Switzerland and abroad. The response to E6G was made by representatives of the Member States of the EU on the Technical The response to the Contact Committee of Accounting Directives.
⁹ The Accounting Standards Committee of FSR asked the Danish Agricultural Advisory Centre to the View the Exposure Draft ES6.
¹⁰ The Crowing of 100 (G100) is an association of Australia's senior Financial Executives from the nation's business enterprises.

Appendix 6D Comparative Table of IASC E65 and IAS 41

IAS 41 essentially unchanged from E65 II Normal type

New materials introduced in IAS 41 Underline type =

Items appear in E65 but do not appear in IAS 41 ii Italic type

Appendix 6B)	8	E65 Par.	Description of Changes	IAS41 Par.	Chapter sections
. Scope	(R	4-7, 36	This standard is applied to agricultural produce, which is the harvested product of the enterprise's biological assets, <u>only at the point of harvest</u> . Thereafter, IAS 2, Inventories, or another applicable International Accounting Standard is applicad. Accordingly, this Standard does not deal with the processing of agricultural produce after harvest. Into a stand specific on scope of the Standard. In general, these materials were not charged.	3-4	6.4.1 6.5.1
	<u>۾</u>				
 Biological assets: measure at fair value 	a)	21	 A biological asset should be measured <u>on</u> initial recognition and at each balance sheet date at its in value less estimated point-of- sale, except for the case describe in paragraph 30 where he fair value cannot be measure 	12	6.4.2 6.5.2
			 reliably. Agricultural produce harvested from an 		
		36	enterprise's biological assets should be measured at its fair value less noint-of-sule	13	
			costs at the point of harvest. Such measurement is the cost at that date when applying IAS 2 Inventories, or another applicable IAS.		
	()-c)		IAS confirmed that cost basis was not used.		
3. Reliability of	a)	21-31	In general, IAS 41 confirmed fair value concept	30-33	6.4.3
fair value	(٩		except paragraph 27 (e)		6.5.3
measurement	Ĵ		 Net realisable value was deleted in the final standard 		
			Add Paragraphs 30-33: Inability to measure fair		-
			value reliably		
			<u>30. I here is a presumption that fair value can be</u> measured reliably for a biological asset. However,		
			that presumption can be rebutted only on initial		_
			recognition for a biological asset for which market		
			ucterninged prices of values are not available and for which alternative estimates of fair value are		
			determined to be clearly unreliable. In such a case,		_
			that biological asset should be measured at its cost	_	
			less any accumulated depreciation and any		
			accumulated impairment losses. Once the fair value		
			of such a biological asset becomes reliably		
			lmeasurable an enternrise should measure it at its		

Issues (Appendix 6B)	6	E65 Par.	Description of Changes	IAS41 Par.	chapter sections
4. Fair value	a)	22	Parugraph 22of E65 was revised.	26-29	6.4.4
change in net			22. The change in fair value of biological assets	ì	6.5.4
profit or loss	-		during a period should be recognised in net profit		
-			or loss for the period as part of profit or loss from		
			operating activities.		
			Add Paragraphs 26-29		
			26. A gain or loss arising on initial recognition of a		
			biological asset at fair value less estimated point-of-		
			sale costs and from a change in fair value less		
			estimated point-of-sale costs of a biological asset		
			should be included in net profit or loss for the		
_			period in which it arises.		
			28. A gain or loss arising on initial recognition of		
			agricultural produce at fair value less estimated		
			point-of-sale costs should be included in net profit		
			or loss for the period in which it arises.		
1	()-e)		IAS 41 confirmed that profit and loss basis would		
			be used.		
5. Definition	a)	24	Paragraph 24 of E65 was revised.	17	6.4.5
of fair value		-	24. If an active market exists for a biological asset		6.5.5
			in its location at the reporting date and the asset will		
			be sold in that market, the market price in that		
			market is the most reliable measure of the fair value		
			of that asset.		
			17. If an active market exists for a biological asset		
			and agricultural produce, the quoted price in that		
			market is the appropriate basis for determining the		
			fair value of that asset. If an enterprise has access to		
			unterent active mankers, the enterprise uses the		
-	4				
6. Agricultural	e)	38	Paragraph 38 of E65 was revised.	2 (a)	6.4.6
1 and			38. This standard does not establish any special		6.5.6
			accounting standards for agricultural land. Rather,		
			agricultural land is accounted for under IAS 16.		
			The final standard indicated about agricultural land		
			under Scope section.		
			Paragraph 2a)		
			I his standard does not apply to land related to		
			agricultural activity (see 1AS 10, Property, Plant, and Equipment and IAS 40 Investment Property		
	1974		TUNADIT VIEWING IN IC. OF I BUILD WANDARD		
	5				

lssues (Appendix 6B)	(B)	E65 Par.	Description of Changes	IAS41 Par,	chapter sections
13.Present	a)	64 (c)	64 (c) 64 An enterprise should disclose the following for	47	6.4.13
value			each group of hiological assets:		6.5.13
sensitivity			c) if net present values have been used to determine		
disclosure			fair value, an indication of the methodology and		
			assumptions used including: i) the discount rate;		
			and it) the number of years over which future cash		
			flows have been estimated.		
			47. An enterprise should disclose the methods and		
			significant assumptions. Applied in determining the		
			fair value of each group of agricultural produce at		
			the point of harvest and each group of biological		
			asset.		
	(q		IAS 41 did not take this option.		
14. Transition	a)	69	69. At the beginning of the financial year in which	59	6.4.14
			this Standard is initially applied, an enterprise		6.5.14
			should apply the criteria in this Standard to identify		
			those biological assets and agricultural produce that		
		_	should be measured at fair value, and it should		
			remeasure those assets as appropriate. A change in		
			accounting policy that is made to apply this		
			Standard should be accounted for in accordance		
			with paragraph 46 of IAS 8.		
			59. This standard does not establish any specific		
			transitional provisions. The adoption of this		
			standard is accounted for in accordance with IAS 8.		
	b)-e)		IAS 41 did not take these options.		

chapter	Sections	6.4.9	6.00	6.4.10	6.5.10	6.4.11	6.5.11		6.4.12 6.5.13	
IAS41	Par.		55-115 55-51 58-51					_	54-56	
Description of Changes		IAS 41 did not take up this option.	2 It the physical and proces changes can be separately and reliably measured for a group of hiological assets in agricultural activities that have a production cycle of more than one year, enterprises are encouraged, but not required, to disclose, either on the face of the income statement or in the notes 5.8. Separating the change in carrying amount does not impart relevant information if biological transformation is predominanily directed toward transformation is predominanily directed toward transformation is predominanily directed toward current period production. Under such circumstances, the contribution toward sustaining future production capability will be minimal and there focus will be on current period performance. Therefore, this Standard neither requires nor encourages such a separation for agricultural wystems that have a production cycle of one year of the focus will be more production cycle of one year of the fact. The fair value less estimated point-of-sale of a biological asset can change in the market. Separately biological asset can change in the more. In such accourages and price changes is useful in appraising current period performance and future prospects. particularly when there is a production cycle of more than eval. In such access, an enterprise is encouraged to disclose. by error period performance and future prospects. This information is generally evalue less. It is information is generally less use in the production cycle is less than one year. In such access, and price changes. This information is generally less use in the production cycle is less than one year. In such access, and there bial evalue to physical changes and price changes. It is information is generally less use in the production cycle is less than one year. In such acces. In the production cycle is less than one year. In Such acces. In the production cycle is less than one year. In Such acces. In the production cycle is less than one year. In Such acces. In Such acces. In Such acces. In Such acces	-	There is no guidance in the final standard.			Not mentioned in IAS 41. It was covered by IAS 1.	IAS 41 specifies additional disclosures for biological assets where fair value cannot be	measured reliably.
E65	Par.		86.76		56-58			29-69		
į	R)	е (6 ()	a)-b)		a)	(q	c)	a) b)	ວ
Issues	(Appendix bb)	9. Components	or change in fair value	10. Guidance	on components of change in fair value	II. Analysis of	expenses		12 Disclosures in general	

Appendix 6E/1 Respondents grouped by answer to Question 2 Shaded names of countries indicate responses from professional accountancy bodies

and standard setting bodies.

demics) • • • • • • • • • • • • • • • • • • •	Group	Developed Countries	Developing countries	International Organisation
 (Accounting body. Academics) Denmark France France France France Italy (Accountancy Bodies. Security Analysts Association) Analysts Association) New Zealand Podilegal UK (Accounting body) Spain Spain Spain Spain Spain Switzerland (Accounting body) (Accounting body) Swedenics) The Netherlands (Accounting body) US academics) UR Nultinationals) US Accounting body CIMA Accounting body The Netherlands (CIMA Accounting body) The Netherlands (CIMA Accounting body) 	Support fair value	1	 Argentina 	 Arthur
 Dermark, France France France France France France Italy Japan (Accounting body) (Accounting body) UK (Accounting body) UK (Accounting body) UK (Accounting body) UK (Accounting body) Australasian Council of Auditors-General Spain Spain Spain Spain Companies and G100) 	measurement	(Accounting body, Academics)	• Fiji	Andersen
 France Iteland Iteland Iteland Iteland Iteland Iteland Iteland Iteland Iteland Accountancy Bodies. Security Analysis Association) New Zealand UK (Accounting body) UK (Accounting body) UK (Accounting body) Australastan Council of Australastan Council of Australastan Association) Australastan Association) Australastan Association) Spain Spain Companies and G100) Commany Conting body) Switzerland (Accounting body) Switzerland Conting body Conting body Control of Accounting bractices Group The Netherlands Companies 		Denmark	 India 	 Deloitte
 treland traly laly laly tary tary		France	 Malaysia 	ToucheT ohmatsu
 Italy Japan Japan Japan Accountancy Bodies. Security (Accountancy Bodies. Security Analysis Association) Pol (Accounting body) USA USA USA (Investment Association) Australasian Council of Auditors-General Spain Svatzerland (Investment Association) Companies and G100) 		Ireland	(Standard setter)	IAFEI
 Japan Japan Japan Analysts Association) Analysts Association) New Zealand Poffugal New Zealand Poffugal New Zealand New Zealand New Zealand New Zealand Offugal US US Australasian Council of Auditors-General Spain Spain Svitzerland (Investment Association) (Investment Association) Australia Companies and G100) Canada Companies and G100) Canada Companies and G100) 		Italy	 Mexico 	• IAA
 (Accountancy Bodies. Security Analysis Association) New Zealand New Zealand New Zealand UK (Accounting body) UK (Accounting body) UK (Accounting body) Australasian Council of Auditors. General Switzerland (In estiment Association) Switzerland (In estiment Association) Australia (In estiment Association) (In estiment Association) Switzerland (In estiment Association) (In estiment Association) Switzerland (In estiment Association) (In estiment Association) (In estiment Association) Switzerland (In estiment Association) (In		 Japan 	 South Africa 	 IFAC
Analysts Association) • Korea • New Zealand • Doffugal • UK (Accounting body) • USA (Investment Association) • USA (Investment Association) • Spain • Spain • Spain • Spain • Stratasian (Investment Association) • Companies and G100) (Investment Association) • Companies and G100) • Canada • Can		(Accountancy Bodies. Security	(Agricultural Company)	PWC
 Korea New Zealand PoMugal US Accounting body) US (Accounting body) USA (Investment Association) Australasian Council of Auditors-General Switzerland Switzerland (Investment Association) Switzerland (Investment Association) Companies and G100) Companies and G100) Canada Canada Canada Companies and G100) The Netherlands (Accounting body) USA (Accounting body) The Netherlands (Accounting body) 		Analysts Association)	 Zimbabwe 	
 New Zealand Poflugal USA USA (Investment Association) Australasian Council of Auditors-General Spain Svitzerland (Investment Association) Australia Companies and G100) Compan		 Korea 		
 Poffugal UK (Accounting body) UK (Accounting body) Use (In estiment Association) Austinors-General Spain Spain Spain Spain Switzerland (In estiment Association) Australia Australia Australia Australia Council of Australia Companies and G100) <licompanies and="" g100)<="" li=""></licompanies>		 New Zealand 		
 UK (Accounting body) USA USA USA Ussa Australarian Council of Auditors-General Spain Switzerland Switzerland (In estment Association) Companies and G100) Companies and G100)<		 Poffugal 		
USA USA Investment Association) Auditarian Council of Auditors-General Spain Switzerland (Investment Association) Switzerland (Investment Association) Companies and G100) Switzerland (Accounting body) Switzerland (Accounting body) Switzerland (Investmenting body) Other Accounting body) CIMA Accounting body) CIMA Accounting body Other Accounting body Oth		 UK (Accounting body) 		
 (Investment Association) Australasian Council of Auditors-General Spain Switzerland Switzerland (Investment Association) Companies and G100) Companies CIMA Accounting body) USA (Accounting body) The Netherlands (Arcounting body) 		• USA		
 Australasian Council of Auditors-General Spain Spain Switzerland (In seriment Association) Australia Companies and G100) Companies and G100) Canada Canada Canada Companies and G100) Companies and G1000)		(Investment Association)		
Auditors-General • Spain • Spain • Spain • Svitzerland (In estiment Association) • Australia (Companies and G100) • Canada • Canada • Carada • Carada • The Netherlands • The Netherlands • The Netherlands • Australia • The Netherlands • The Netherlands • Chardowy) • Sweden • Sweden • UK • UK • UK • UK • UN • Townands		 Australasian Council of 		
 Spain Switzerland Ilm estiment Association) Australia Australia Companies and G100) Canada Cennany Gernany Japan Carademics) The Netherlands Accounting body) Swetcen Swetcen Chocounting body UK CIMA Accounting body) USA (Accounting body) The Netherlands UN Nutivationals) UN Netherlands Official Accounting body The Netherlands The Netherlands 		Auditors-General		
 Switzerland Switzerland Investment Association) Australia Companies and G100) Companies and G100) Canada Canada Canada Canada Gernany Japan Carada Carada Carada Carada Companies The Netherlands Accounting body) Switzerland (Accounting body) UK CIMA Accounting Practices US (Accounting body) 	Biological assets	• Spain	{	
 (Investment Association) Australia Companies and G100) Companies and G100) Companies and G100) Canada Canada Caradanics) Japan Lacounting body) Sweten Carcounting body. General Multinationals) USA (Accounting body) USA (Accounting body) USA (Accounting body) The Netherlands Carcounting body) 	measured at cost until	 Switzerland 	(Accounting body)	
 Australia Australia (Companies and G100) Canada Canada Carata Germany Japan Germany The Netherlands Accounting body) Sweden Natizerland Accounting body Sweden USA (Accounting body) USA (Accounting body) The Netherlands Comp 	harvested and	(Investment Association)	 Pakistan 	
 Australia Companies and G100) Canada Carada Germany Germany Japan (2 academics) The Netherlands Cacuting body) Sweden Sweden Sweden Counting body, General Mutinationals) USA (Accounting body) USA (Accounting body) The Netherlands USA (Accounting body) 	agricultural produce			
 Australia Companies and G100) Carada Carada Gernany Gernany Japan (2 academics) The Netherlands Carademics) The Netherlands Accounting body) Switzerland Accounting body, General Mutinationals) UKA Accounting body, USA (Accounting body) The Netherlands USA (Accounting body) 	at fair value at the			
 Australia Companies and G100) Carada Carada Garada Lapan Lapan Carademics) The Netherlands Compile USA (Accounting body) USA (Accounting body) 	point of narvest.			
 Companies and Croup Canada Garnany Japan Gacademics) The Netherlands Cacounting body) Swelen Switzerland Accounting body, General Mutinationals) UK CIMA Accounting Practices Group) The Netherlands USA (Accounting body) The Netherlands 	Uissaree with fair	• Australia	China	European
Curada Gernany Gernany Japan (2 academics) The Netherlands (Accounting body) Sweden	The time congrete		• Kenya	
 Germany Japan (2 academics) The Netherlands Accounting body) Switzerland Accounting body, General Multinationals) UKA Accounting Practices USA (Accounting body) The Netherlands USA (Accounting body) 			 I anzania 	• EY
 Japan Japan (2 academics) The Netherlands Accounting body) Switzerland (Accounting body, General Multinationals) UKA Accounting Practices Group) USA (Accounting body) The Netherlands USA (Accounting body) 		Gernany		
 (2 academics) The Neuherlands (Accounting body) Switzerland (Accounting body, General Mutinationals) UK CIMA Accounting Practices Group) USA (Accounting body) The Netterlands (Acricultural commany) 		 Japan 		
The Netherlands (Accounting body) Sweden Sweden Sweden (Accounting body, General Multinationals) Ut (CIMA Accounting Practices Group) USA (Accounting body) The Netherlands (Articultural commany) (Articultural commany)		(2 academics)		
(Accounting body) • Sweden • Switzerland (Accounting body, General Muttinationals) • UK (CIMA Accounting Practices Group) • USA (Accounting body) • The Netherlands • The Netherlands • Arricultural commany		 The Netherlands 		
Sweden Sweden Switzerland Accounting body. General Multinationals) UIMA Accounting Practices Group) USA (Accounting body) The Netterlands (Acricultural commany) Acricultural commany)		(Accounting body)		
Switzerland (Accounting body, General Multinationals) • UK (CIMA Accounting Practices Group) • USA (Accounting body) • USA (Accounting body) • CThe Netherlands (Acricultural commany) •		Sweden		
(Accounting body, General Multinationals) • UK (CIMA Accounting Practices Group) • USA (Accounting body) • The Netterlands (Arricultural commany) • Arricultural commany)		 Switzerland 		
Multinationals) • UK (CIMA Accounting Practices Group) • USA (Accounting body) • The Netherlands (Arricultural commany)		(Accounting body, General		
UK UK CIMA Accounting Practices Group) Uad Accounting body) The Netherlands Articultural commany Articultural commany		Multinationals)		
(CIMA Accounting Practices Group) • USA (Accounting body) • The Netherlands • Arricultural commany		 הוצ 		
Group) Croup) USA (Accounting body) The Netherlands (Asricultural commany)		(CIMA Accounting Practices		
Coord (Accounting body) The Netherlands (Asricultural commany)		Group)		
Ine Netherlands (Apricultural commany)	Cost management			
	clost incasulentent.	• I he Netherlands		
Conductor minimum 2. 11		(Agricultural company)	 South Africa 	
			1 fairs dimension of	

Appendix 6E/2 A list of respondents by country or organisation and the number of letters¹¹

No. of comment letters	1	7	1	1	2	1							7			4	2	1	2		2	1	1	1	2	1	1		1	3	3	1	62
Country	Argentina	Australia	Australia & New Zealand	Bulgaria	Canada	China	Denmark	European Commission	Fiji	France	Germany	India	International organisation	Ireland	ltafy	Japan	Kenya	Korea	Malaysia	Mexico	Netherlands	New Zealand	Pakistan	Portugal	South Africa	Spain	Sweden	Switzerland	Tanzania	UK	SN	Zimbabwe	Total

¹¹ Each comment letter was answered by a different organisation.

riculture sector rom % GDP fram Con agriculture sector on		Armenia	ç
& GDP from riculture sector			67
K GDP from riculture sector		Paraguay	29
& GDP from riculture sector	_	Cote d'Ivoire	87
% GDP from agriculture sector		Moldova	07
& GDP from Country agriculture sector	50 5	Syria	55
Country Country agriculture sector	-	lurkmenistan	17
agriculture sector	52 P	Pakistan	9 2
	<u>ب</u>	Serbia and Montenegro	9 2
9 4	-	Vanuatu	07
stan 60	55 E	East Timor	3
09		India	31
55	2	Mauritania	25
ratic Republic of the	S.	Sao Tome and Principe	25
Guinea-Bissau	-	Vietnam	3
	909 90	Guinea	24
20		Kenya	47 7
00		Zambia	47
0C 20	-	Guatemala	33
sta. Federated States of		Gambia, The	77
		Sri Lanka	17
40 77	(90 A	Azerbaijan	07 2
5	<u> </u>	Equatorial Guinea	07
10 24 24	: ט 	Georgia	20
	_	Maldives	07
		Colombia	01
57 57	<u> </u>	ran	01
	ō F	benegal Tritician	6
<u>6</u>		1 ajikistari B-ri	8
n Islands 42	ā C 7	Delize	-
42		Cominica Dominica	. 18
41		Honduras	18
41		esotho	18
40	₽ 02	Alperia	17
40		Fritea	17
39	. Œ	Fili	17
		ndonesia	17
38	. Ā	Philippines	17
. 36	. ×	Yemen	17
36	85 B	Bosnia and Herzegovina	16
		Samoa	16
scar 34	87 M	Marocco	15
33		Romania	15
33	80 B	Bolivia	4
33	<u> </u>	Bulgaria	14
	ш́	Egypt	4
		Iceland	14
	×.	Marshall Islands	4
30	94 B	Belarus	13
30	S	Suriname	13
Korea. North 30 N	- I	Tunisia	<u>נ</u> ו נ
		Turkey	ci.
30			

Parkov Hendory Premedi Distant Premedi Stant Stant Premedi Stant Stant Premedi Stant			Rank	Country	agi	& GDP from agriculture sector		on E65
Tenta 1 2 2 1 <td></td> <td>Sector</td> <td>Himeary</td> <td></td> <td></td> <td>4</td> <td></td> <td>z</td>		Sector	Himeary			4		z
Televice	Ukraine		Inuigu			4		Y
Constrain International Constrain			Jordan			4		z
Carbonic Initial Freedom Initial <	Malay sia		Korea. South			4		7
Total Total Total Total Total Total Consideration 1 1 Same 3			Poland			4		z
Difficultion floating	Costa Rica	z :	Portneal			4		Y
	Dominican Republic		Saint Kitts and Nevis			4		z
Monthall: 133 Advantial 13 Advantial 13 Relation 11 1	Ecuador		Spain			4		¥
Control Control <t< td=""><td>Macedonia. The Former Yugoslav Republic of</td><td></td><td>-</td><td></td><td></td><td>ę</td><td></td><td>¥</td></t<>	Macedonia. The Former Yugoslav Republic of		-			ę		¥
The late	Namihia					ę		z
Control 1 7 Denote 2 Control 1	Thailand	N 1				ť		Y
Construction D Description D Description D Description D <thd< th=""> <thd< th=""> <thd< th=""> <thd< th=""></thd<></thd<></thd<></thd<>	Zimhahwe		Denmark					z
Construction Construction<			Djibouti			, r		: >
Calibration Calibration <thcalibration< th=""> <thcalibration< th=""></thcalibration<></thcalibration<>			France			יחי		- 2
Galantia Control Contro Control Control <t< td=""><td>El Salvador</td><td></td><td>Israel</td><td></td><td></td><td>. 1</td><td></td><td>z :</td></t<>	El Salvador		Israel			. 1		z :
Control Control <t< td=""><td>Gabon</td><td></td><td>Malta</td><td></td><td></td><td>r)</td><td></td><td>z</td></t<>	Gabon		Malta			r)		z
Pre- Entropy Communication Display Communication Display Communication Display Display <thdisplay< th=""> <thdisplay< th=""> Di</thdisplay<></thdisplay<>	Kazakhstan		Netherlands			£		Y
Saint Vitterin and he Grendins 0 2 0 2 0 2 0 2 0 2 0 2 0 2 0 2 0 2 0 2 0 2 0 2 0 <th< td=""><td>Peru</td><td></td><td></td><td></td><td></td><td>£</td><td></td><td>z</td></th<>	Peru					£		z
Section 10 N Section 30 Cold 9 8 8 9	Saint Vincent and the Grenadines					"		z
πerici South Africa	Swaziland		Seychelles					z
$ \begin{array}{cccccccccccccccccccccccccccccccccccc$			Slovenia					: >
Contract D Interd And Entitlets D Contract 8 11 Anstis 2 Static Leton 11 11 Anstis 2 Static Leton 11 11 11 2 Static Leton 11 11 11 2 Static Anth 11 11 11 2 Static Anth 12 12 12 2 Static Anth 12 13 13 2 Static Anth 13 13 13 2 Static Anth 13 13 13 2			South Africa			n r		- 2
Clience Noticity Attribution Constrained Constrained <thconstrained< th=""> <thco< td=""><td></td><td></td><td>United Arab Ernirates</td><td></td><td></td><td>~ (</td><td></td><td>z 7</td></thco<></thconstrained<>			United Arab Ernirates			~ (z 7
Chile Distribution Distribution <thdistribution< th=""> Distribution</thdistribution<>	Orecce					N		z :
Candia Candia<						7		z;
	Cuba		Canada			7		× :
	Grenada		Italy			64		ж:
New Zadad Sweeting Sweeting Sweeting Sweeting Zadad Zadad <thzadad< th=""> <thzadad< th=""> Zadad<td>Lithuania</td><td></td><td>Norway</td><td></td><td></td><td>7</td><td></td><td>z</td></thzadad<></thzadad<>	Lithuania		Norway			7		z
Sind LuciaSource and	New Zealand		Sweden			7		¥
Taken			Switzerland			2		Y
			Taiwan			2		z
Pranum Description Resident 18 Bahrain Begium Sudi Arthia 18 Bahrain 18 Barrain 18 Barrain 19 Argenin 10 Barrain 10 Barrain 10 Barrain 10 Barrain 10	Libya		Trinidad and Tobago			2		z:
Russia Russia Russia Argola Argola Fandados Estonia Franch Polynesia Franch Polynesia Franc	Panama		Inited States			2		¥
	Russia					-		z
Argola Argola Ensemida Barbados Barbados Barbados Barbados Barbados Estimation Commany Franch Polynesia Barbados Estimation Barbados Martines Non-termente Martines Non-termente Urageny Non-termente Martines Non-termente Martines Non-termente Martines Non-termente Martines Non-termente Latvia Non-termente Barbad Non-termente Netcico Non-termente Netrectoria Non-termente	Saudi Arabia					-		z
Barbados Barbados Barbados Econima Factorial Enconing Argentina Enconing			Bermida			-		z
Esonia Es			Dellinua Commo Tolonde			-		z
Fracth PolynesiaCentanyFracth PolynesiaLazembourgIraqLazembourgIraqLazembourgIraqLazembourgIraqLazembourgIraqUnited KingdomUnited KingdomOatarLaviaOatarLaviaOatarNew CaledoniaSSNNew CaledoniaSSNNew CaledoniaSSNNew CaledoniaSSNNew CaledoniaSSorakia	Estonia					-		۲
InductionJapan LatenbourgJapan LatenbourgJapan LatenbourgManifilesNacial MartinLatenbourg MartinLatenbourg MartinMartines6NNMartines6NMartines5NNetherlands AntillesNMartineNMartines5NNetherlands AntillesNNetherlands AntillesNNameNBrunei5NBrunei0Brunei0Brunei0Brunei0Brunei0Brunei0Brunei0Brunei0Brunei0Brunei0Brunei0New Caledonia5Sorskia0New Caledonia23Sorskia101New Caledonia23Sorskia103Sorskia104Angulla104Angulla104Angulla104Developing countries***166Angulla104Creet Republic194Angulla*** Including 38 countries***Finland*** Including 28 countries***	Erench Dolynesin		Cermany			-		Y
Marring Marring Marring UruguayLuxembourg Marrin			Japan			•		z
Macuu NumentingMacuu Netherlands AntillesMacuu Netherlands AntillesUrugarySYNetherlands AntillesArgentinaNetherlands AntillesPuerto Rico QataBruneiControlQataLatviaUnited Kingdom0BruneiNetricoQataDevelopedN193Hong KongN193NetricoN193NetricoN193NetricoN193NetricoN193NetricoN193NetricoN104Sorvata2827Venezuela10429CypnsN194NiguliaNiguliaAniguliaNiguliaAniguliaNiguliaBotwana4NiguliaNiguliaCoch Republic194NiguliaNiguliaCoch Republic194NiguliaNiguliaBotwana** Including industrialised countries***Angulia*** Including 28 countriesTotal Igs for transition			Luxembourg			• -		z
CriticallyNetherlands AntillesCriticallyCriticallyAgenitinaNetherlands AntillesAgenitinaNetherlands AntillesBruneiDataBruneiOntarBruneiOntarBruneiOntarBruneiOntarBruneiOntarBruneiOntarBruneiOntarBruneiOntarBruneiOntarBruneiOntarBruneiOntarBruneiOntarBruneiOntarBruneiOntarBruneiOntarBruneiOntarBruneiOntarBruneiOntarSoracialOntarSoracialOntarSoracialOntarSoracialOntarSoracialOntarSoracialOntarSoracialOntarSoracialOntarCoprisOntarCoprisOntarSoracialOntarCoprisOntarBortariaOntarArguilaOntarBortariaOntarArguilaOntarBortariaOntarArguilaOntarCreet RoublicOntarArguilaOntarBortariaOntarArguilaOntarBortariaOntarArguilaOntarArguilaOntarArguilaOntarArguilaOntarArguilaOntar<	Maurinus) vc	Macau					: 2
ArgentinaPuerto RicoPuerto RicoBruneiOatarOatarLatviaOatarLatviaOatarLatviaOatarLatviaOatarNew Caledonia5SNNew Caledonia5New Caledonia5New Caledonia193MexicoNew CaledoniaNew Caledonia5New Caledonia5New Caledonia5New Caledonia103New Caledonia101New Caledonia102New Caledonia			Netherlands Antilles					: 2
BrutetQatarBrutetUnited KingdomCuited KingdomSYNew Caledonia5New Caledonia5New Caledonia5New Caledonia5New Caledonia5New Caledonia5New Caledonia5New Caledonia5New Caledonia5New Caledonia6New Caledonia6New Caledonia7Sorakia7New Caledonia7Sorakia7New Caledonia7Sorakia7New Caledonia6New Caledonia7New Caledonia7Sorakia7New Caledonia7New Caledonia4New Caledonia2New Caledonia4New Caledonia <td< td=""><td></td><td></td><td>Puerto Rico</td><td></td><td></td><td></td><td></td><td>: z</td></td<>			Puerto Rico					: z
LetviaUnited KingdomUMet/or193Hong Kong0New Caledonia5N193Hong Kong0New Caledonia5NKuvatiTotalMemher of IASC* Y_{ess} X_{ess} N_{oss} New Caledonia5NKuvatiTotalMemher of IASC* Y_{ess} X_{ess} N_{oss} Sovakia5NStovakiaTotalMemher of IASC* Y_{ess} X_{oss} 10Stovakia6NNEveloped countries***16771215.6%65Anguila1042927.9%751941042927.9%75Anguila** Including industrialised countries***1042927.9%75Botwana4N** Including industrialised countries*** Including 28 countries***	Brunet		Qatar					: >
Mexico193Hong Kong0New Caledonia5NKuwait $Total$ Member of IASC* Yes 0New Caledonia5NKuwait $Total$ $Member of IASC*$ Yes 0New Caledonia5NN U_1 (1) (2) (1) (2) (4) Storakia5NNDeveloped countries**28 27 (1) (2) (4) Cyprus4NNDeveloping countries***28 27 (1) (2) (4) Angula4NN $Total$ 194 104 29 2779% 55 Anguna4NN $Total$ 194 104 29 2779% 55 Aniguna and Barbuda4N $Total$ 194 104 29 2779% 55 Butwama2NN $Notal$ $Notal$ $Notal$ $Notal$ $Notal$ $Notal$ Czech Republic4N $Notal$ $Notal$ $Notal$ $Notal$ $Notal$ $Notal$ $Notal$ Antiguand4N $Notal$ $Notal$ $Notal$ $Notal$ $Notal$ $Notal$ $Notal$ Antiguand $A = N$ $Notal$ $Notal$ $Notal$ $Notal$ $Notal$ $Notal$ $Notal$ Antiguand $A = N$ $Notal$ $Notal$ $Notal$ $Notal$ $Notal$ $Notal$ $Notal$ A = N $Notal$ $Notal$	Latvia		United Kingdom			-		- 2
New CaledoniaDeveloped countries**Monter of IASC*Yes0Storakia5NN (1) (2) (3) $(3)/(2)$ (4) Storakia5NN (1) (2) (3) $(3)/(2)$ (4) Verezuela4NNDeveloped countries** 166 77 12 15.6% 65 Anguila4NN $7otal$ 194 104 29 27.9% 75 Anguina4NN $7otal$ 194 104 29 27.9% 75 Botswama4NN $**$ Including industrialised countries $**$ Including industrialised countriesFinland4Y $***$ Including 28 countries in transition	Mexico					0		z :
Slorakia5NTotalMember of IASC*Yes \Re° NoVenezuela5N5N(1)(2)(3)(3)/(2)(4)Venezuela5NNDeveloped countries**28271763.0510Cyprus4NDeveloping countries**166771215.6565Anguila4NNN2927.9575Singa and Barbuda4NN2927.9575Botswana4NN** Including industrialised countries1042927.9575Finland4N** Including 28 countries in transition*** Including 28 countries***1042927.95	New Caledonia					0		z
Venezuela 5 N 1 (1) (2) (3) $(3)/(2)$ (4) Venezuela 46 N N 12 $13/(2)$ (4) (4) (7) (4) (7) (4) (7) (1) (2) $(3)/(2)$ (4) Cyprus 46 N N 20 27 17 63.07 10 Angula 10 4 N 7 12 15.67 65 Anigula 7 12 15.67 65 77 12 15.67 65 Anigula 4 N 7 12 12.67 104 29 27.97 75.67 55 Botywana 4 N 7 12 12.67 70^{-6} 75 104 29 27.97 75.67 55 55.79^{-6} 55 95.79^{-6} 75 104 29 27.97 75.67 55 95.79^{-6} 75 104 29 27.97 75.67	Slovakia				Yes	8	No	r
Cypms 4.6 N Developed countries** 28 27 17 63.0% 10 Anguila A N Developing countries*** 166 77 12 15.6% 65 Anguila 4 N Developing countries*** 166 77 12 15.6% 65 Antigua and Barbuda 4 N * 1Ard 194 104 29 27.9% 75 Botswama 4 N * IACluding industrialised countries 104 29 27.9% 75 Czech Republic 4 N *** Including industrialised countries 11 63.0% 75 Finland 4 Y **** Including 28 countries 104 29 27.9% 75	Venezuela				(3)	(3)/(2)	(4)	(4)/(2)
Anguila 4 N Developing countries*** 166 77 12 15.6% 65 Angual Angual Beveloping countries*** 166 77 12 15.6% 65 Antigua and Barbuda 4 N N 134 194 104 29 27.9% 75 Botswana 4 N * IASC Annual Review 199 *** Including industrialised countries 29 27.9% 75 Czech Republic * N *** Including industrialised countries **** Including 28 countries ****	-		Developed countries**		17	63.0%	0	37.0%
nd Barbuda 4 N 7010 194 104 29 27.9% 75 4 N * IASC Annual Review 1999 * Including industrialised countries ** Including 28 countries in transition			Developing countries***		12	15.6%	65	84.4%
4 4 4 4 X X X X X	Antigua and Barbuda		Total		29	27.9%	75	0/.1.7/
4 4 4 X	Botswana		*. IASC Annual Review 1999					
	Czech Republic		** Including industrialised countr	ies cition				
	Finland	4 I	*** Including 28 countries in tran	SHUULI				

CHAPTER 7

7. Interviews: IASs and TASs

7.1 Introduction

This chapter aims to contribute to the objectives of the research project by reporting the outcomes of interviews and analysing them in terms of the research questions. In particular, the chapter reports the perceptions of all respondent groups on adopting IASs in setting national accounting standards, the practical issues involved in implementing the adapted IASs, and the relevance of IASs in Thailand. The experience of Thailand may provide a broader picture of IAS adoption in developing countries. As explained in chapter 5, a semi-structured interview study was planned in order to gather insights into significant issues related to adopting IASs. This study permits conclusions on areas previously considered but which are significant for a better understanding of the application of IASs in Thailand. It also presents additional issues and situations in contexts offered by the interviewees.

This chapter is organised as follows. Section 7.2 outlines the main objectives of the interview research. It is followed in 7.3 by a discussion of respondents' perceptions of factors influencing the adoption of IASs. Their perceptions of the relevance of IASs are presented in section 7.4. Issues associated with incorporating IASs and implementing TASs adapted from IASs are outlined in section 7.5. Finally, a summary of the chapter's contents is presented in section 7.6.

7.2 Objectives of Interviews

Interviews were conducted to explore issues related to the adoption of IASs, particularly in Thailand. It was expected that standard setters would provide an explanation of why IASs were chosen in setting TASs and describe their experience of the impact of adopting IASs on accounting practices. Other respondents would also reveal their personal experience in different contexts. It was expected the interviews would provide some indications of the relative potential to generalise the research findings. The interviews were built upon the general objectives and specific

Thailand objectives of this research. Table 7-1 outlines the chapter objectives in relation to research questions and sections located in this chapter.

Objectives	Questions	Chapter Sections
TO ₁	TQ_1, TQ_2, TQ_3	7.3, 7.4
TO ₂	TQ_2, TQ_3, TQ_4	7.3, 7.4, 7.5

To help answer the research questions, the research hypotheses, where prior expectations have been stated, are presented in Table 7-2. Testing the hypotheses will lead to further discussion of theoretical perspectives. This discussion is undertaken in chapter 10 where different findings are brought together.

Table 7-2: Testing	hypotheses where	prior expe	ctations have	been stated

RQ	Testing hypotheses	Section covered
TQ	H ₅ : IASs help Thailand to improve the quality of financial reporting.	7.4.1.7
		7.4.3.3
TQ	H ₆ . The parties interested in TASs will lobby based on their self-interests.	7.5.1.4
TQ ₂	H ₇ : TASs should be based mainly on IASs with some modifications as a	7.4.1.7
	result of:	7.5.2.6
	a) level of economic development	
	b) level of capital market development	
	c) level of education	
	d) culture	
TQ ₂	H ₈ : a) current accounting practice and b) economic factors influence the	7.5.2.6
	extent of adopting IASs in Thailand.	
TQ ₃	H _{9a} : Thailand moves towards IASs because of	7.3.6
	a) moving towards global capital markets	
	b) increase in the credibility of financial reporting	
	c) facilitating foreign investment	}
	d) influence from international organisations and multinational	
	corporations	
TQ ₃	H _{9b} : Thailand moves towards IASs rather than US GAAP because an IAS	7.3.6
	is:	7.4.1.7
	a) more flexible	7.4.2.2
	b) more neutral	
	c) an internationally accepted accounting principle	
TQ₄	H_{10} : The development of	7.5.1.4
	a) the accounting profession	7.5.2.6
	b) accounting education	7.5.4
	c) accounting regulation and enforcement	7.5.5
	d) cultural factors	
	are obstacles to incorporating and implementing modified IASs in	
L	Thailand	

Table 7-3 presents a list of interviewees, their general background details and date of interviews.

	Interviewees	General background	Date of interviews
1.	Standard setter A	A Thai representative on the steering committee on E65	16/12/01
2.	Standard setter B	A Thai representative on the steering committee on E65	23/12/01
3.	Standard setter C	Work experience in the US	25/01/02
4.	External auditor A	Work experience in an international accounting firm in	12/02/02
5.	External auditor B	Thailand	03/02/02
6.	External auditor C]	05/02/02
7.	External auditor D]	10/02/02
8.	Regulator A	Stock market regulator	25/02/02
9.	Regulator B	Bank and financial institutions regulator	22/02/02
10.	Regulator C	Company regulator	23/02/02
11.	Company director A	Work experience in a listed agricultural company	07/03/02
12.	Company director B	Work experience in a listed agricultural company	15/02/02
13.	Company director C	Work experience in a Commercial Bank listed on the	04/03/02
		SET	
14.	Academic user A	Associate Professor in a state university	28/02/02
15.	Academic user B	Assistant Professor in a state university	21/02/02

Table 7-3: A list of interviewees, general background and date of interviews

7.3 Factors influencing adopting IASs

After interviewees were asked what factors influenced the adoption of IASs in Thailand. Factors included the need for internationally accepted accounting principles; internal influence from the Thai government and regulators; cross-border listing; and the need for comparability of financial reports (see Table 7-4). Interviewees' views on each factor's influence are presented below. Each line of the table will be discussed in turn.

		_ 9				
Factors	Setters	Auditors	Regulators Directors Users			Total
	(3)	(4)	(3)	(3)	(2)	<u>(15)</u>
7.3.1 Need for internationally						
accepted accounting standards	2	4	3	3	2	14
7.3.2 Internal influence from the Thai						
government and regulators	3	-	2	-	-	5
7.3.3 External influence from						
international organisations	-	4	3	3	2	12
7.3.4 Cross-border listings	3	3	3	-	1	10
7.3.5 Need for comparability of						
financial reports	_3	4	3	2	2	14

Table 7-4: Perception of factors influencing adopting IASs

7.3.1 Need for internationally accepted accounting standards

The need for internationally accepted accounting standards was most frequently mentioned as an influential factor (14 out of 15 interviewees). In addition, all interviewees indicated that IASs were the most appropriate accounting standards to

adopt. External Auditor A explained this was because IASs would help TASs to become globally accepted accounting principles. He said:

"...We cannot avoid that we are now in a global economy so it is necessary for Thailand as a whole to adopt or base its accounting standard system mainly on one of the internationally accepted systems like IASs. There can be variation from what these international standards require to accommodate the different environment in Thailand. But, I do not agree with all choices in some IASs since this will create an opportunity for management to manipulate financial reporting and reporting inconsistency among the same industry...'

One standard setter preferred US GAAP, but believed they would be too difficult for Thailand to adapt. This person did not mention the need for internationally accepted accounting principles.

7.3.2 Internal influence from the Thai government and regulators

All accounting standard setters viewed the internal influence from the Thai government and regulators for adopting IASs as the most important factor influencing the adoption of IASs. The national accounting standard setting policy is established in relation to the National Economic and Social Development Plan. To develop the Thai capital market in line with the National Plan, the quality of financial reporting by companies has to be improved. Regulators explained that the government emphasised the importance of developing the capital market to become the driving force in revitalising the Thai economy. Moreover, the Securities Exchange of Thailand (SET) is a member of IOSCO. Thus, IASs were viewed as the most appropriate to Thailand when developing the national accounting standard. Standard setter C commented:

"...Raising Thailand's accounting standards and implementing the new legislation will play a key role in boosting investor sentiment, and ultimately, the country's economic stability..."

Standard setter C who preferred US GAAP also stated that the need of the Thai government and regulators was the most significant influence in adopting IASs in Thailand. She said:

"...international organisations, though providing some funding, do not interfere or have any influence on the local policy concerning what set of standards should be adopted. Adopting IASs had been in place long before the crisis and continued after the crisis. Actually at the time, the World Bank preferred an adoption of US GAAP, but the ICAAT refused to follow. As a matter of fact, the statements of policy from the ICAAT indicate that Thailand chooses not to <u>FULLY ADOPT</u> IASs. We will merely issue our TASs based on IASs, but have the flexibility of modifying them as appropriate. Though IASs will be ranked as first priority, we also have a choice of modifying IASs or adopting US GAAP if the IASs are lacking or silent on an issue.

The pressure for fully adopting IASs originated from the SET, the authoritative body back then, before switching to the SECT, requiring the ICAAT to <u>fully adopt</u> IASs, rather than merely adapt them. If not, the SET would bypass TASs and require listed companies to adopt IASs. The SET called for a meeting, the ICAAT, trying to save its status, promised to issue TASs comparable with IASs on a <u>timely basis</u>. Three years appeared to be the time span quoted in the meeting. Though the standards setting policy may have been unofficially modified, the statements of policy announced from the ICAAT have not been diverted.

My conclusion is that a local organisation, such as the SET, has a stronger influence on standards setting policy than international organisations...'

However, other interviewees did not mention that Thai government and regulators' requirements played an important role in the adoption of IASs, possibly because they had not realised the significant influence of this factor. Moreover, the standard setting policy was announced after Thailand faced a financial crisis and received financial assistance from the international organisations. A further explanation may be that people not directly dealing with the standard setting process may not have perceived the significant role of this factor but were aware of the influence from international organisations, as will discussed in 7.3.3 below.

7.3.3 External influence from international organisations

Almost all interviewees, in particular company directors, believed external forces were an influential factor. Important examples given were the international organisations, such as the World Bank and the IMF, who gave financial assistance to Thailand after the financial crisis in 1997. It can be seen in the Fourth Letter of Intent, that these organisations had not forced the Thai government to adopt IASs. To overcome the economic problem, the government promised the IMF, under the financial assistance programme, that the accounting principles and practices would be developed in line with international best practices to assist Thailand's economic recovery.

External auditor C indicated that the World Bank had encouraged every country to develop its own accounting standards through its financial loan programme in order to improve the quality of financial reporting and strengthen the professional institutes. He stated:

"... Over fifty per cent of factors influential to adopting IASs in Thailand came from external forces, which were from the World Bank and IMF. The World Bank has influenced the standard setting policy of countries in this region, especially after the economic crisis. The IMF can influence only those countries receiving financial assistance, such as Thailand, Korea, Indonesia, etc. In addition, to be listed in the foreign capital market, a company must apply accepted accounting principles in that country and IASs tend to be allowed because they provide a link among countries like a neutral standard...' (External Auditor C)

However, the accounting standard setters did not specifically mention international organisations as an influential factor. They pointed out that Thailand had received financial support from the World Bank in order to develop or update TASs without interference in the local standard setting policy.

7.3.4 Cross-border listing

Cross-border listing was viewed as being influential by all regulators, all standard setters, and three external auditors working with Big Five audit firms. Surprisingly, it was not indicated by the listed company interviewees. One standard setter indicated that the international capital flow through cross-border listing and financial liberalisation had been increasing and was considered to be influential. One regulator pointed out that in order to stimulate cross-border listing, the adoption of internationally accepted accounting standards was encouraged to help investors reduce cost in comparing information when making investment decisions and to make it easier for companies to prepare financial reports. Listed companies wanting to raise money in foreign financial markets would be able to mobilise funds more easily at lower costs, otherwise, they would have the additional cost of providing accounting information.

7.3.5 Need for comparability of financial reports

The comparability of financial reports across countries was considered as another influential factor through facilitating foreign investors, investment in company stocks

traded in different capital markets. Some respondents did not realise the importance of cross-border listing but believed that adopting IASs would help increase the comparability of financial information and help investors, particularly foreign investors who use financial reports of companies in Thailand. Regulators stated that, regarding development of the SET, accounting information should be prepared to assist investors, both local and foreign, in making investment decisions based on comparable financial information. Increasing the comparability and quality of financial reports is set as one of the key issues to be achieved by Thai stock market regulators. The best way to achieve this target could be adopting IASs.

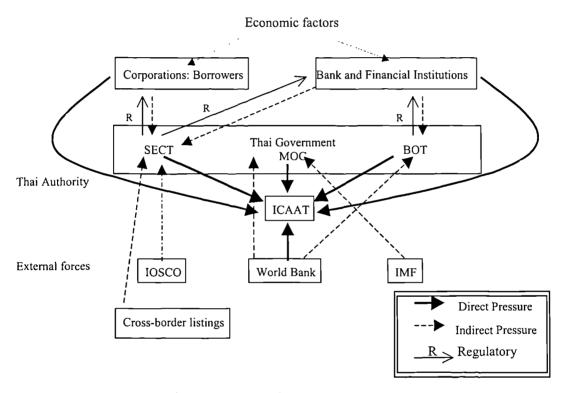
7.3.6 Comments

Interviewees considered a set of factors influential in adopting IASs operated in Thailand. This helps to answer TQ_3 . Apparently, all influential factors were driven by the aftermath of the Asian financial crisis, as mentioned by almost all interviewees. One academic concluded that policy makers had realised the consequences of the crisis for national economic stability. There had been great emphasis on the need to improve national accounting standards to be consistent with international best practices. As indicated by regulators, the BOT and SECT governing the banks and financial institutions and listed companies, respectively, had urged the ICAAT to establish required accounting standards, such as accounting for trouble and restructured debts, in order to provide practical guidelines for corporations and themselves in regulating. The standard setter suggested that the ICAAT had discussed which set of accounting standards represented "International Best Practices" and had come up with the IASs.

Explanation for why the directors did not show much interest in any factors influencing the adoption of IASs may be sufficient TASs as a framework in practice and the standards have not negatively affected the company's financial performance. Director C, from a bank industry which had been directly affected by the newly adapted accounting standards had a negative attitude towards the influences of external forces on the adoption of IASs. However, director C accepted the necessity of adopting IASs and acknowledged external forces had been influential in Thailand's adoption of them.

Some factors co-existed with others and influenced indirectly the adoption of IASs. Cross-border listings and external factors, such as the IOSCO had indirectly influenced governmental authority policy, such as the SECT, in determining the appropriate set of accounting standards for Thailand. Figure 7-1 summarises the linkages which emerged from interviews, although not all interviewees mentioned all linkages. This shows direct and indirect pressure on ICAAT leading to the Thai standard setting policy to be based mainly on IASs.

Figure 7-1: The consequences of the 1997 financial crisis and the adoption of IASs (with some modifications) in Thailand



The Consequence of the Asian financial crisis 1997

Overall, interviewees pointed to several factors that had directly and indirectly influenced the adoption of IASs. The need for internationally accepted accounting principles in the country and other countries around the world was mentioned by almost all. This factor had driven Thailand to move towards IASs along with internal influences from the governmental authorities and external forces from influential international organisations. Cross-border listing was ranked low, as an influential factor by interviewees when compared with other factors, implying some respondents did not expect their companies to have cross-border listing. Finally, the

need for comparability of companies' financial reports was also perceived as highly influential. These findings support H_{9a} : that Thailand moves towards IASs because of moving towards a global capital market, an increase in credibility of financial reporting, facilitating foreign investment and influence from international organisations. The findings also partly support H_{9b} : that Thailand moves towards IASs rather than US GAAP because the IAS is perceived to be an internationally accepted accounting principle.

7.4 Relevance of IASs

The relevance of IASs in developing countries has been questioned by some previous studies as explained in chapter 2. This study seeks the opinions of respondents on the relevance of IASs in the context of Thailand.

Although the above discussion (7.3) provided insight into the factors that crucially influencing the adoption of IASs in Thailand, it did not provide an indication of the relevance of IASs in the context of Thailand. It is important to investigate and clarify how IASs have been considered relevant to needs of parties interested in TASs. Such investigation may also provide some explanation of why IASs have been adopted rather than US GAAP, which have significantly influenced the current Thai accounting system and accounting education (see chapter 3).

This section helps to evaluate the relevance of IASs through discussion of perceptions of IASs (7.4.1), perceptions of US GAAP relative to IASs (7.4.2), and perceived benefits of adopting IASs (7.4.3).

7.4.1 Perceptions of IASs

This section aims to provide a better understanding of perceptions of the relevance of IASs in Thailand (see Table 7-5 below).

Reasons	Setters (3)	Auditors (4)	Regulators (3)	Directors (3)	Users (2)	Total (15)
7.4.1.1 IASs represent globally accepted accounting standards	3	4	3	3	2	15
7.4.1.2 IASs help Thailand to increase the quality of financial reporting	2	3	3	3	2	13
7.4.1.3 The need for more interpretation and illustrative examples.	3	3	3	3	2	14
7.4.1.4 The flexibility of IASs 7.4.1.5 IASs have not covered every	2	4	3	-	2	11
aspect critically demanded by developing countries	3	4	3	3	2	15
7.4.1.6 Other reasons	-	-	-	1	-	1

Table 7-5: Perceptions of IASs

7.4.1.1 Globally accepted accounting standards

All standard setters indicated that IASs represent globally accepted accounting principles and therefore viewed as most suitable when setting TASs, because they would help to improve the quality of financial reporting from the perspective of investors, in line with governmental policy of developing the Thai capital market and moving towards a global capital market. Their adoption would also help facilitate foreign investment. One external auditor mentioned that adopting IASs would benefit users' understanding of financial statements. Another external auditor supported the standard setter's view in evaluating IASs as most appropriate and commented that IASs are easily accepted since they were developed internationally.

7.4.1.2 Increase the quality of financial reporting

Almost all respondents except one standard setter and one external auditor suggested that IASs would help to improve the quality and increase the credibility of financial reporting. Although some respondents mentioned IASs made their work more difficult and complicated, they agreed with the application of IASs, because they would help financial reporting become more reliable and comparable. Companies would provide more informative and much clearer disclosures.

However, standard setter C pointed out that, in the past, financial statements had not been so reliable because of the flexibility of TASs. Thus, stricter rules were needed, whether from IASs or US GAAP. It would not be fair to conclude that the quality of financial reporting had increased but the financial reporting system in Thailand needed to be tightened up in order to improve the quality of financial reporting. One external auditor stated, *It is not IASs themselves that help to improve the quality of financial reporting but people's behaviour in accepting what is perceived to be transparent and fair from the financial reporting perspective.'*

7.4.1.3 Need for more interpretation and illustrative examples

Interviewees, except for one auditor, made reference to supplementary materials to the standards, such as interpretation and examples. These should be provided in more detail and with more interpretation, as provided by the US GAAP. Moreover, all regulators pointed to need for more interpretation in order to reduce conflicts among the parties interested in the accounting standards. The more certain the accounting standards and interpretation, the less problematic would be the issues in practice. The need for more interpretation and illustrative examples was expressed by interviewees who applied the accounting standards directly for various purposes. For example, regulators used accounting standards for the purposes of regulation and supervision, three auditors used them for examining company accounts to achieve conformity with accounting standards, and companies' purposes were to implement the accounting standards. Academic user A provided a user's view of IASs based on personal experience. He stated:

"...Some IASs are very difficult to understand. I sometimes read from the first page to the end without learning anything. Therefore, I believe that more interpretation and given examples are very important to help people gain a better understanding of the accounting standards..."

However, one external auditor contended that at present IASs were good enough in terms of stating accounting principles on particular issues. They allowed accounting practitioners to use their own judgement to comply with the accounting principles. Moreover, providing too many details could create limitations in practice.

7.4.1.4 Flexibility of IASs

External auditor A stated that IASs were considered relevant to Thailand because they could be adapted easily to the local accounting environment. He said:

"... Personally, I think IASs are the most relevant to Thailand since they are not too strict which means there is a certain flexibility for us to amend or localise within the boundary of the standards... IASs are used

and accepted by a lot of countries not just within a particular country like US GAAP which are far too stringent...'

The other three external auditors viewed IASs as relevant to Thailand with for similar reasons to those given by Auditor A. External auditor B commented:

"...In general, IASs are the most appropriate to Thailand because they establish the accounting principle as an accounting framework. This allows accountants to judge the way to comply with the standard in light of the national accounting environment. Comparatively, the US GAAP is complicated and specific for a certain accounting environment. Criteria are set in the accounting standard for reporting financial information. However, it is easy for a firm to manipulate the set criteria and distort the real economic substance as has occurred many times in the US...'

However, all directors said IASs made their work more complicated and difficult. They complained that TASs modified from IASs contained too many requirements and were sometimes very difficult to apply in reporting accounting information. While standards setters, external auditors, and regulators were concerned about the international comparison, company directors looked at the impact on their work. All interviewees except for two company directors had worked as members of the TASB, and tended to agree IASs were relatively more flexible than US GAAP. Two company directors indicated IASs were not frequently used in their work. They were unfamiliar with IASs but realised they were used as a basis for setting TASs.

Company directors' attitudes towards IASs may have been influenced by the external auditors and regulators who encouraged them to use IASs. One standard setter, who preferred US GAAP, did not comment on the flexibility of IASs but accepted that IASs could be fully adopted. This person also commented, 'Accurate information and education is much needed if we really want to follow IASs.'

7.4.1.5 Inadequacy of IASs in meeting developing countries' needs

Director C indicated that IASs did not cover some aspects of financial activities, particularly important in developing countries, such as accounting for troubled and restructured debts, most necessary for reporting financial performance after the Asian crisis. Standard setters acknowledged such limitations of IASs in Thailand and pointed to some TASs adapted from US GAAP, such as accounting for financial

assets and impairment of assets. Those standards were critically needed because IAS had not been finalised at the time. Regulators, external auditors, company directors and academic users also referred to IASs' limitations in that they did not reflect current economic events and were not relevant to developing countries. Standard setter C described her personal experience of IASs' limitations and pointed to their future direction as follows.

'...In the past, IASs were silent on many issues. Therefore, US GAAP were used to fill the gaps. However, less and less is needed since the IASs have been filling in the holes very quickly in recent years...In some cases, when there was no international accounting standard which was critically needed, the requirements from US GAAP would be adopted...' (Standard Setter C)

The other two standard setters agreed with standard setter C that currently IASs were providing the standards needed by developing countries.

7.4.1.6 Other reasons

Director A indicated that the external auditor had an impact on the attitude towards IASs, because the external auditor was the one who first introduced the IASs or the newly adapted accounting standards to the company. Therefore, attitude to IASs would depend on how the external auditor viewed and proposed the standard to the company. Director A also stated that generally IASs were considered good examples but would not be accounting models to follow. If IASs were incorporated in TASs it would be very necessary for them to be adapted with consideration for the Thai accounting environment.

7.4.1.7 Comments

Overall, the interviewees' perceptions of IASs help to answer TQ_1 and TQ_3 . Interviewees perceived IASs as helping to improve the quality of financial reporting, making it more reliable and comparable (H_5). The most important factors that made people willing to accept IASs were their establishment by international cooperation and acceptance as globally accepted accounting principles. Interviewees also perceived IASs to be more flexible than US GAAP. These finding partly support H_{9b} : that Thailand moves towards IASs because IASs are more flexible and represent internationally accepted accounting principles. The findings also provided some insight into the extent of the adoption of IASs in Thailand (TQ₂). There was a perception that IASs did not cover every aspect of financial activity needed by developing countries and they needed more interpretation and illustrative examples. It was questionable whether the IASC considers the needs of developing countries when it formulates accounting standards. Several interviewees indicated the level of country's economic development and accounting education or training should be taken into consideration when considering the adoption of IASs in Thailand. Interviewees' responses therefore tend to partly support $H_{7:}$ that TASs should be based on IASs with some modification as a result of level of economic development and accounting education.

The perception of IASs discussed here may cast some light on the relevance of IASs in other countries and indicate why they have been criticised among developing countries, as pointed out in chapter 2. Overall, however, findings in this section suggest IASs were favoured by interviewees.

7.4.2 Perceptions of US GAAP relative to IASs

As explained in chapter 3, US GAAP have had a long and significant influence on the current Thai accounting system and accounting education. This section aims to contribute a better understanding of the perceptions of US GAAP in relative to IASs and why US GAAP have not been used as a basis in setting TASs. The findings may also help to evaluate the relevance of IASs in Thailand.

7.4.2.1 Perception of US GAAP relative to IASs

Interviewees gave their opinions of US GAAP in comparison to IASs. All respondents, except for standard setter C, suggested that although US GAAP, do not differ very much from IASs, IASs are more widely accepted as internationally accepted accounting standards by many countries and represent global accounting principles. US GAAP are recognised in particular countries. That is why they preferred Thailand to adopt IASs rather than US GAAP. Two standard setters indicated that at the present the most important issues in developing national accounting standards were increasing the comparability of financial reports in order

to facilitate foreign investors' investment decisions and decreasing information costs for companies and investors. These aims could be achieved by adopting IASs.

The reason why US GAAP have influenced the Thai accounting system, mentioned by all academic users, is the lack of accounting textbooks about IASs. Thus, US GAAP and other learning materials supporting US GAAP are used as learning tools for studying accounting in Thailand. All company directors also confirmed that learning materials to help improve understanding of IASs are very limited. In contrast, US GAAP provide a lot of materials and produce a wide range of accounting textbooks from time to time. One company director stated:

"...Most US GAAP have developed from the historical cost concept. In contrast, IASs introduce the fair value concept that will help investors and the company itself to obtain more relevant accounting information. People now think about the usefulness of adopting IASs. There is no problem at all in adopting IASs although we have learned accounting using US materials and textbooks. There are no big differences between the two so it is not difficult to reconcile from US GAAP to IASs...'

Two external auditors considered US GAAP complicated and difficult to understand. One commented, '... US GAAP provides too many details and may create limitations in practices.' Another external auditor remarked:

"...US GAAP are relevant to just one country. The accounting standards were developed for a local accounting environment that differs from that of Thailand. IASs tend to be more neutral because they came from international cooperation. However, I appreciate US GAAP that provide more information, such as accounting standard interpretation and guidelines. Therefore, when people cannot understand some issues in IASs, support materials from US GAAP may help to achieve a better understanding..."

In contrast, standard setter C who preferred US GAAP said:

'...It is a surprise to me that TASs are not mainly based on US GAAP, since Thailand has long received a strong influence from the US...I personally prefer US GAAP. However, if I had to guess, the reason is the language and knowledge barriers. US GAAP are very difficult to read, understand, or even search for. The body of knowledge is vast and related to their complicated local financial and capital markets. They are difficult for Thais to adopt...' Overall, interviewees helped to answer TQ_3 : What factors move Thailand towards adopting IASs (rather than US GAAP)? Although interviewees acknowledged the US has had a long and significant influence on the Thai accounting system and education, all except one standard setter, pointed out that US GAAP are relevant to only one country, while IASs represent internationally accepted accounting principles. While interviewees appreciated the advantages of US GAAP, they considered IASs to be more relevant to Thailand. IASs are also more flexible because they provide the main principles, and are not too specific for a particular environment, allowing flexibility to localise to country accounting standards. The findings therefore supported H_{9b} : Thailand moves towards IASs rather than US GAAP because the IAS is a more neutral, flexible and internationally accepted accounting principle.

7.4.3 Perceived benefits of adopting IASs

Although the above discussion of interviewees' perceptions of IASs has provided insights into significant aspects of IASs, it has not highlighted specifically the benefits of adopting IASs in Thailand. Thus, an exploration of what people perceived as the benefits of IASs when practising in conformity with TASs adapted from IASs was undertaken, providing further conclusions about the relevance of IASs to Thailand. Thus, this section reports the particular benefits of IASs in Thailand.

Table 7-6: Perceived benefits of IASs

Benefits		Auditors	Regulators	Director.	s Users	Total
		(4)	(3)	(3)	(2)	(15)
7.4.3.1 Improve the quality of financial reporting	2	3	3	3	2	13
7.4.3.2 Increase competitiveness in international						
capital markets and transfer of technical know-						
how	3	4	3	-	2	12

7.4.3.1 Improve the quality of financial reporting

The majority of interviewees (13/15) considered the main benefit of IASs as helping Thailand to improve the quality of financial reporting. They gave different explanations for their views. One standard setter indicated that modified IASs would give accounting practitioners practical guidelines and increase the comparability and reliability of financial statements. Several respondents agreed that modified IAS would give financial reporting in Thailand more credibility among international investors. Academic users said companies were increasingly disclosing relevant information as a result of adopting IASs. Another standard setter expressed the view that modified IASs led to greater transparency and more accurate financial reporting. External auditor A mentioned that adopting IASs could be helpful for improving the quality of financial reporting from the perspective of investors, especially from international capital markets. He said:

'... It is not the IAS itself that is helping to improve the quality of financial reporting but people's attitudes and willing to accept what is perceived to be transparent and fair from financial reporting perspective...'

In addition, one academic user suggested that not only did modified IASs help to improve the quality of financial reporting; management attitude, the stringency of regulatory bodies, and adequate accounting knowledge of accounting practitioners also played a role.

7.4.3.2 Increase competitiveness in international capital markets

All regulators suggested that adopting IASs would help companies raise funds in international capital markets and reduce cost and time in preparing financial reports. For international investors, this would help to facilitate their investment decisions, reduce cost and time, and increase competitiveness in international capital markets. Moreover, all standard setters and all external auditors would benefit through the transfer of technical know- how and competitiveness in world capital markets. Standard setter C pointed out the importance of IASs to the Thai economy in terms of the competitiveness of capital markets in the region.

'... If Thailand had not adopted IASs, the Thai capital market might not be as competitive as Korea's or Vietnam's. It has become evident that the Korean capital market has taken off recently...' (Standard Setter C)

However, none of the company directors mentioned this issue as a benefit of IASs.

7.4.3.3 Comments

Overall, interviewees suggested that the major benefit of adopting IASs was to improve the improved quality of financial reporting, creating more reliability and comparability in the eyes of investors and users, and building investors' confidence in the Thai financial reporting system. Moreover, greater transparency and accuracy of financial reporting were also considered results of adopting IASs. Competitiveness in international capital markets was also mentioned as a benefit because adopting IASs can help investors and companies reduce costs and time in preparing financial information. Finally, the adopted IASs were viewed by several respondents as making their work much easier by providing definite practical and regulatory guidelines. Interviewees' responses reveal the slow development of TASs before the 1997 financial crisis. The new TASs adapted from IASs provide accounting practitioners with a basis for financial reporting. The findings supported $H_{5:}$ that IASs help Thailand to improve the quality of financial reporting.

7.4.4 Comments

Interview questions focusing on the relevance of IASs to Thailand aimed to provide answer to TQ_1 and TQ_3 . Sections 7.4.1 to 7.4.3 investigated interviewees' perceptions of IASs, perceptions of US GAAP, and the perceived benefits of adopting IASs, respectively, in order to accomplish TO₁. Section 7.4.1.7 also suggested factors influencing the extent of adopting IASs in Thailand (TQ₂).

All interviewees were unanimous that IASs represent globally accepted accounting principles. One of the problems of developing countries is lack of time, knowledge and resources to develop their own accounting standards. IASs may be the best tool for setting TASs because something which is internationally accepted tends to be more favoured by the Thai people. Moreover, IASs were thought to help increase the quality of financial reporting and viewed as easily adapted to the local accounting environment. They enable accounting practitioners to work on the same standard and financial reports can be easily compared. Those interviewees who had had no experience of working as members of the TASB could not distinguish between IASs and US GAAP, possibly because people's perceptions of IASs or US GAAP depended on how the standard setters and regulators introduced the accounting standards and the reasons given. All interviewees, including one standard setter who preferred US GAAP, suggested that US GAAP may have been considered too difficult for Thais to adopt because of the US's complicated local financial and

capital market. This did not appear to be an entirely convincing reason for rejecting US GAAP which have had a strong influence on the Thai accounting education and accounting system. It is possible that the regulators and the standard setters were mainly concerned about international acceptance as explained in section 7.3.2 more than other factors. However, respondents felt IASs did not cover all the aspects critically needed by developing countries and had inadequate interpretations and examples to accompany the standards. This may be particularly true because all respondents commented based on their own experience and these problems are similar to those of other developing countries as discussed in chapter 2. However, the standard setters claimed that IASs had been filling the loopholes very quickly in recent years.

Interviewees realised the benefits of adopting IASs so were supportive of adopting IASs in Thailand. The findings in this section lead to the conclusion that IASs were perceived of to be of high relevance in the context of Thailand.

7.5 Issues associated with incorporating IASs and implementing adapted standards

This section aims to gather further insight into issues associated with incorporating IASs and implementing the adapted IASs in Thailand. In contributing to these issues, interviews were planned so as to discuss the standard setting process of TASs, implementing the standards, and their enforcement. It was hoped they would also highlight issues that should be addressed by standard setters when further adopting IASs.

7.5.1 Standard setting process of TASs

As mentioned in chapter 3 (section 3.10.2), Thai Accounting standard setting policy is based mainly on IASs. The previous section provided insight into interviewees' perceptions of IASs and the benefits of adopting IASs in Thailand. It seems IASs were generally accepted by respondents. However, adopting IASs should not only be examined as an aspect of the perception of IASs themselves, the perception of the process of incorporating IASs in TASs should also be investigated. Although interviewees generally favoured IASs, this does not mean modified IASs would be perceived in the same way as the original IASs. Thus, this section attempts to gain more understanding interviewees' perceptions of the adapted IASs¹¹ with consideration of the standard setting process.

Setters	Auditors	Regulators	Directors	Users	Total
(3)	(4)	(3)	(3)	(2)	(15)_
N/A	4	3	3	2	12
3	-	3	-	-	6
3	4	1	3	2	13
	(3)	(3) (4)	<u>(3) (4) (3)</u>	(3) (4)(3) (3)	N/A 4 3 3 2

Table 7-7: Issues associated with the standard setting process

7.5.1.1 Standard setting process with transparency

All respondents, except standard setters¹², disagreed with the Thai accounting standard setting process. Respondents were particularly dissatisfied with the Thai accounting standard setting process after the Asian financial crisis. The former TASB had been opposed by groups interested in particular accounting standards (see chapter 3, section 3.10.4). The standard setting process had not been undertaken transparently.

One regulator described his personal experience in dealing with listed companies and representatives from the Federation of Thai Industries when they complained seriously about TASs newly adapted from IASs after the crisis. They argued that these standards would be unacceptable if they were not adapted properly to the local accounting environment. Company director C also explained why these standards were opposed by accounting practitioners.

"... There was a major issue about the standard setting process. The people affected directly by the standard were not allowed to participate in any process of setting the standard. We required the ICAAT to carry out the standard setting process with transparency... From my experience, the standard setter sometimes did not understand the standard deliberately and had never had any experience and proficiency in specific issues in the standard. How could the accounting standard be established with acceptance by the interested parties?...I personally think a sound accounting standard can only be established under certain principles with transparency. TASs originated from a

¹¹ The adapted IAS means the IAS which is adopted and modified in setting the Thai Accounting

Standard.¹² Standard setters were not asked their opinions about the standard setting process because their work is related directly to the standard setting process and they may have felt uncomfortable or awkward commenting on their work.

combination of more than one standard, such as US GAAP and IASs. That is another reason why people feel negative...'

Directors A and B agreed with director C that interest groups had not been allowed to take part in the standard setting process. Although the ICAAT had arranged public hearings, it seemed they were arranged merely announcing the new accounting standard to be established. Academic user A who had been a member of the former TASB described its limitation as follows:

"...In general, drafts of accounting standard would be distributed to limited groups, such as academics and audit firms otherwise the process would be costly to the ICAAT. Public hearings were arranged to introduce the new accounting standard to the public. Only a few written comments were received from respondents and all of them were considered in developing the final accounting standards. However, because of time constraints, related parties might not be invited to participate in the stage of drafting the accounting standard. This is because after the crisis, we, the accounting standard setting committee, were committed to the ICAAT's board's decision to issue TASs comparable with IASs. Accounting standards required by other governmental organisations, such as the BOT also had to be done on a timely basis...'

The above comments reveal another problem associated with the standard setting process in Thailand. As in other developing countries mentioned by previous studies, the limited financial resources of Thailand's professional accountancy body impede the development of accounting in the country.

One external auditor suggested there should be more active involvement of practitioners in the stage of drafting the standards, and more importantly when the standards are introduced at public hearings.

Two company directors pointed to mistake in translating from English to the Thai language. The meaning of accounting standard in the Thai version appeared different from that in original IASs or US GAAP. However, the standard setter explained that in setting TASs, more often than not, IASs had been modified and re-written in the Thai language, not directly translated, in order to fill loopholes experienced in Thailand. The difference in view suggested a communication problem between the standard setter and interested parties because accounting practitioners seemed not to realise that TASs had been adapted to the Thai accounting environment.

7.5.1.2 Political intervention

Standard setter B referred to a political intervention in the standard setting process, particularly in the standard for troubled and restructured debts. He stated:

The government believed this accounting standard could help Thai businesses to recover after the crisis. However, the standard setter developed this standard by adapting US SFAS No. 114. Companies reported huge losses from troubled and restructured debts and many businesses in Thailand could not carry this loss and were in danger of going bankrupt. That standard would have caused many corporations to report huge losses in financial statements. This could have put these companies at risk because their creditors might force them to make repayment. The government was concerned about this problem and asked the standard setter to revise the accounting standard. Under the Thai Accounting Act (2000), the accounting standard issued by the ICAAT has to be approved by the Ministry of Commerce (MOC). The standard setter was asked by the MOC to revise the standard and make changes in some of its content in order that the problems of business could be solved.

One regulator indicated there had been political intervention and pressure from business associations and industry groups. They had attempted to request some changes. As a result, the final version of the standard for troubled and restructured debts provides four alternatives, which seem to favour each of these groups.

Company accountants perceived government influence in terms of regulating and monitoring. For example, the accounting standard must be approved by the BSAP of the MOC before the announcement as a national accounting standard. In addition, in the case of listed companies, the SECT monitors both the company management and auditors. The SECT has full power to suspend the approval of external auditors to audit the listed companies and impose punishment. This may put pressure on external auditors with the result that auditors may become too strict with companies.

7.5.1.3 Timing to announce the new established accounting standards

Almost all respondents, except two regulators, indicated that most newly adapted standards were announced and effective in the coming year and some were enforced retrospectively. This was too fast and because the content of standards was very new and they often appeared very complicated to accounting practitioners. The problem became worse when people had different interpretations. Standard setter C accepted

that these problems existed but said it was because most accountants did not have enough education and assistance to help them clarify practical problems, and had inadequate time to study the newly issued TASs.

However, two of the three regulators took the opposite view. They supported standard setters' establishment of the newly adapted accounting standards and the need to report the current financial situation after the 1997 crisis. The third regulator, who dealt with every size of company, maintained that the problem of timing to announce the new accounting standards existed because of the limited accounting knowledge of accountants, in particular those in small to medium size firms.

Regulator A pointed out that other countries had also experienced difficulties when introducing new accounting standards, in particular when they were adopted and modified from IASs. In such cases, a period of gradual acclimatisation to the changes was necessary. He said:

"...I have discussed accounting standards adopted from IASs with standard setters of other countries in this region, such as Hong Kong. I have found businesses in HK also against them, but the degree of disagreement lower than that in Thailand, possibly because accounting standards have been developed step by step and not suddenly enforced, giving enterprises a certain time to study and familiarise themselves with the new standards...'

External auditor C indicated that many countries had successfully adopted IASs because they had addressed the timing of the announcement of new accounting standards and spent time on the preparation stage. In the preparation stage, the accounting infrastructure, such as providing accounting education and establishing a body of literature, was prepared. Companies were allowed to time to learn the new accounting standards and early application was permitted.

7.5.1.4 Comments

Overall, the impression from interviews was of a strong desire for the ICAAT to conduct the national standard setting process with transparency and allow interest groups to become involved in the setting process.

The findings supported H_6 : The parties interested in TASs will lobby based on their self-interest. As mentioned earlier, there was evidence of lobbying efforts by the

industry groups to postpone the effective date of new TASs. Other evidence was the pressure from industry groups affected by the new standard for troubled and restructured debts to gain more alternatives. Each alternative satisfied a group of interested parties (debtors and creditors). Thus, the theory of the political nature of standard setting and the theory of economic consequences and financial consequences are relevant in explaining these findings.

As mentioned by interviewees, problems associated with the standard setting process may result from the limited financial resources of the Thai professional accountancy body. Public hearings of the proposed standards were carried out in limited small groups because the ICAAT could not afford large-scale consultation. A weak accounting profession was perceived as an impediment to the development of Thai accounting. The timing of the announcement of new accounting standards was also perceived as a problem by the interviewees. The aforementioned problems may partly have arisen from the failure to develop accounting education in developing countries as indicated by prior researchers thus partly supporting H_{10} : that the development of the accounting profession and accounting education are obstacles to incorporating and implementing modified IASs in Thailand.

In addition, the standards should be localised to reflect different environment. Standard setters should pay attention to the timing of the announcement and provision of relevant training to accounting practitioners. The ICAAT would gain more acceptance from business if practitioners were allowed to get involved in the process.

7.5.2 Problems of implementing TASs adapted from IASs

The discussion in 7.5.1 revealed many problems in the standard setting process. Moreover, interviewees indicated they faced difficulties in implementing the adapted IASs. This section discusses the problems mentioned by respondents. Standard setters or government agencies who take responsibility for the development of accounting standards in Thailand should address the particular problems highlighted before further adopting IASs.

Duckland	Setters	Auditors	Regulators	Director.	s Users	Total
Problems	(3)	(4)	(3)	(3)	(2)	(15)
7.5.2.1 Limited accounting knowledge of	-					
accountants	3	4	3	2	2	14
7.5.2.2 Understandability of TASs	N/A	4	3	3	2	12
7.5.2.3 The resistance to change of management						
and accountants	3	4	3	1	2	13
7.5.2.4 Practical problems in providing reliable						
information	3	4	3	3	2	15
7.5.2.5 The impact of the standards on the						
stability of the national economic and financial	2	-	3	1	-	6
system						

Table 7-8: Perceived problems of TASs adapted from IASs

7.5.2.1 Limited accounting knowledge of accountants

Limited accounting knowledge of accountants was regarded as the major limitation when applying TASs modified from IASs. Most respondents, except for one company director, indicated that the accounting educational programme for accountants and management was very important and should be provided in line with the development of new issues of accounting standards. They suggested that the ICAAT should provide an accounting training programme for accountants because Thailand is growing quickly and, for some companies, new practices and instruments are adapted on a timely basis. Companies must update their accounting knowledge in order to apply the standards effectively. Standard setter C viewed the limitations of implementation as follows.

"... The major limitation is due mainly to the infrastructure of accounting education in Thailand, such as the educational background of Thai accountants; unqualified and inadequate accounting instructors; lack of competent professionals and educators; and lack of accurate and updated textbooks in the Thai language. Time is also a limitation. Accountants seem not to have time for advanced learning. Another limitation involves the learning environment. Accounting in Thailand seems to have stood still for approximately twenty years. Not much has been added to the body of knowledge, even when the capital market was booming. Once it collapsed, due partly to the financial reporting system, and accounting reform began, accountants were not prepared for change or accepting new developments...'

Standard setter B similarly commented:

"... Thai accounting education has never focused on the concept of present value. How therefore can accountants understand and suddenly comply with the new standards? Even the accounting curriculum in the university does not concentrate on the measurement of assets or

liabilities based on the present value or fair value concept. In the last few IASs the present value is often used in asset valuation...'

Academic users suggested that in setting national accounting standards, research in accounting should be carried out to support and ensure the accounting standards to be adopted would be appropriate to the local accounting environment. Currently, there is a lack of accounting research related to standard setting issues in Thailand.

Director A suggested that the problem of implementing the new accounting standards might be solved if they were introduced with clear wording and more explanations.

External auditor B pointed out that the proficiency of accountants and level of accounting development were regarded as factors influencing the adoption of IASs in countries in the Asian Pacific region. He said:

"...I have contacted our firms in the Asian Pacific region and found most of them have experienced different degrees of difficulties when adopting IASs. For example, Singapore, Hong Kong and Malaysia have had only a few problems because the proficiency of accountants and the level of accounting development in these countries are higher than in our country. In Japan, there have been similar problems to those in Thailand...'

7.5.2.2 Understandability of Thai Accounting Standards

All respondents, except the standard setters,¹³ mentioned that the Thai accounting standards were ambiguous and had inadequate interpretation and examples. The wording in TASs is vague. Therefore, different interpretations amongst the participants are unavoidable. This also conflicts between company accountants and their external auditors. Company directors and regulators indicated they felt auditors overreacted to the standards. Company director A gave an example of this as follows:

"...We faced the problem of accounting for impairment of assets. My company had constructed the largest shopping mall project in Shanghai, China. The construction project was started before the Asian economic crisis. As a result of the crisis, the bank stopped granting loans temporarily to our business. However, we strongly believed that we could continue the construction project. Although our chairperson confirmed to the auditor that the project would continue, our auditor

¹³ Standard setters were not asked to comment on this matter because it was related directly to their work.

disagreed and asked us to write-off the project in accordance with the <u>accounting standard for impairment of assets</u>. Finally, the project was written-off. Next year we are going to open that shopping mall in Shanghai. This means we have a hidden asset, which has not been shown on the balance sheet. The auditor did not attempt to understand or consider our explanation and claimed that we must comply with the accounting standard...'

This may have happened because as standard setter C indicated, external auditors tend to try to protect themselves from sanctions by the SECT. This may explain the external auditors appear to overreact to the accounting standards. The SECT has the authority to control audit practices. However, auditors maintained they did not overreact to the accounting standards but a problem might arise due to the company's and the auditor's different interpretation of the new issue. In addition, one auditor claimed that generally auditors were more conservative than company accountants because they must assure users that the financial statements were properly prepared in accordance with the accounting standard.

Company director C stated:

"...Most recent accounting issues are related to financial matters, with which Thai accountants are unfamiliar. Moreover, the fair value concept and discounted cash flow, developed from financial theory, are introduced as a basic principle in the measurement of financial transactions in the IASs. The problem is that the accounting standards were established too fast and people had inadequate time to learn and understand the new unfamiliar standard. It is believed that if people have time for preparation, the problem in practice will be likely decrease...'

External auditor D agreed with company director C that accountants were not familiar with what was required. Companies appeared to be required to prepare more disclosure items. In fact, this kind of information has never been used by company management, which differs from developed countries where the information may be prepared routinely so the company does not need to put much effort into gathering or providing required information.

Regulator C also referred to unfamiliarity with some new accounting standards. He commented:

'...Generally, only some accounting standards were strongly resisted, for example, accounting for debt restructuring and accounting for impairment of assets, they were viewed as very difficult and very new for Thai accountants. In addition, the most recent IASs are related to the fair value measurement not often applicable in developing economies...'

All respondents requested the standard setter to provide more interpretation and illustrative examples in the context of Thailand to help people gain better understanding of the standards. Standard setters claimed they also faced the problems of comprehension in some contexts in IASs, in particular those concerning financial instruments not existing in Thailand, implying IASs are sometimes too complicated in countries with developing capital markets.

7.5.2.3 Resistance to change by management and accountants

Resistance to change was mentioned by almost all interviewees, except for two company directors. One external auditor saw the problem as management not having sufficient understanding of accounting. The resistance to change was perceived as a barrier in applying the standards. External auditor A said:

"...Management do not have sufficient understanding of accounting especially GAAPs which they perceive to be a obstacle for commerce... Most management and accountants are not keeping themselves updated on new issues and the implementation of new accounting pronouncements. They are resistant to change as they believe changes create more work, and more investment is needed to amend the IT system to serve the new requirements, i.e. marked-to-market versus cost...'

Two external auditors suggested that the introduction of the new accounting standards brought an increase in unavoidable cost in order to provide accounting information to meet the requirements of the accounting standard. Another auditor pointed out that, psychologically, people tended to have negative feelings towards a new issue that might be different from current accounting practice, including the impact on the accounting figures and more disclosure requirements.

Standard setter C was aware of the problem but took the view that:

"...Most of the disagreement and opposition came from the fact that too many rigorous TASs were issued too fast, too soon, making it difficult for financial institutions, and some giant companies, to keep their financial statements attractive. For most accountants, adverse feeling came from having inadequate time to study the newly issued TASs, and not enough education and assistance to help them clarify practical problems. Pressure was added when the new stricter accounting law was announced and supervision authority was switched from the SET to the SECT. In addition, part of the pressure came from auditors, who overly applied newly issues and not-fully-understood TASs beyond what was required, in an attempt to protect themselves from being sanctioned by the SECT...'

Responses from standard setters to the comments from interest groups also created acceptance of, or resistance to, the accounting standards as pointed out by regulators and external auditors. If the standard setters ignored their comments or issued standards without any explanation, people would oppose the accounting standards to be introduced. Academic B suggested that the resistance may also have been because the former TASB was very strict and practitioners requested a compromise and more relaxed accounting standards. Their request was not heeded.

Overall, the above findings suggest that management and accountants were resistant to any issues that changed their current accounting practice. They wanted to avoid more investment cost required to apply the new accounting standards and thought the new standards would have negative effects on accounting figures and necessitate more disclosure items in financial statements. These concerns were based on their self-interest. These findings support H_8 : that current accounting practice and economic factors influence the extent of adopting IASs in Thailand.

7.5.2.4 Practical problems in providing reliable information

Standard setter C mentioned the problem of practical issues and gave an example of limitations when adopting IASs. He said:

'...As a consequence of adopting something we were not ready for more than ten years ago, such as allowing companies to inflate the value of their assets, we faced a worse issue of how to deflate them. The claim is that valuation methods are not accurate. How could companies have appreciated their assets for more than ten years without having accurate valuation methods?...'

Moreover, it was also pointed out by standard setters A and B that there were serious problems in complying with the new standards dealing with accounting for impairment of assets and accounting for financial assets restructuring. There had been a general discussion about which interest rate should be most reasonably used in measuring the present or fair value of assets and the accuracy of the method for obtaining the discounted interest rate. When accounting knowledge is very limited the accuracy of financial reporting may be questioned.

Director C referred to a particular practical problem in the case of financial institutions, when the accounting standards affected their financial reporting directly. Other directors did not comment on such problems, possibly because they were not significantly affected by these accounting standards.

7.5.2.5 Impact of the standards on the stability of the national economic and financial system

Another problem that was considered by regulators, like the BOT and the SECT, was the negatively intense impact of applying new accounting standards on the stability of the economic and financial system (e.g. the standard for troubled and restructured debts). Company director C pointed out that if this standard were effective, many corporations, in particular commercial banks and financial institutions that must adopt the new accounting standards, would face severe financial difficulties. Representatives from various associations called for help from the regulators. Regulators foresaw the trouble for the financial institutions and the impact of the standard on the stability of the financial system. Thus, the standard for troubled and restructured debts was not approved by the BSAP of MOC. Standard setter B expressed the view that it was very difficult to determine the proper way of solving this problem, how an accounting standard could serve both local needs and international needs. Company director C suggested that although there was a problematic issue, IASs should be adopted with regard to the local requirements. TASs should be based on IASs on the condition that they would be applied after the financial problem had abated or within a given period of time.

7.5.2.6 Comments

Sections 7.5.2.1 and 7.5.2.2 provide some evidence of the problem of accounting education in Thailand and understandability of TASs. There is a need for clearer explanation, more examples, and interpretation. This may be because Thai people are familiar with rule-based or detailed instructions. Thai accountants have been trained

mainly in the US system using American textbooks. The majority of lecturers graduate of US universities (see chapter 3, section 3.8.3). US textbooks also provide a lot of materials for understanding accounting principles. Thai accountants may not be accustomed to applying professional judgement. These findings partly support H_{10} : that the development of accounting education is an obstacle to incorporating and implementing modified IASs in Thailand.

In addition, section 7.5.2.3 provides particular evidence to support H_8 : that current accounting practice and economic factors influence the extent of adopting IASs in Thailand. Interviewees expressed their concerns based on their self-interest.

Overall, interviews indicated there were various problems influencing the extent of adopting IASs. The major problems came from accounting education and professional training. These problems reflect limited accounting knowledge of accountants and insufficient understanding by management. These include understandability of TASs, resistance to change, as well as practical problems in providing reliable accounting information. Moreover, the impact of the standards on the stability of the national economic and financial system was also considered as a problem in adopting IASs. The findings imply that accounting knowledge or accounting education are the main problems and should be considered in the development of Thai accounting.

The level of country economic development was also perceived as an obstacle to adopting IASs. Interviewees perceived IASs as sometimes too complicated for countries with developing capital markets and an underdeveloped accounting profession. Thailand has also been in a period of economic recovery after the 1997 financial crisis so the government has intervened in setting accounting standards in order to strengthen the stability of the economic and financial system. The above findings partly support H_7 : that TASs should be based on IASs with some modifications as a result of (1) level of economic development and (2) level of education.

The findings may also be used as guidelines for standard setters considering an effective way to set accounting standards to satisfy all interested parties. Further issues associated with IAS 41 will be discussed in chapter 8.

7.5.3 Role of the accounting profession in developing TASs

The standard setter indicated that the current TASB had attempted to make the setting process more transparent to encourage parties interested in the standards, and accounting practitioners, to become more involved in the standard setting process. The TASB had arranged public hearings free of charge.

Moreover, the latest TASs adapted from IASs had not been effective immediately to allow companies to develop an understanding of them. The standard setter encouraged companies to early adopt the draft of an accounting standard before the announcement introducing it as an official accounting standard. Some accounting standards, criticised by practitioners as being different from IASs, had been revised. In the meantime, an accounting educational programme would be provided to help accounting practitioners understand the new standards. Standard setter A commented as follows:

"...I think the new standards should not be established too early but we should require companies to use IASs as a practical guideline in the case of no TAS. In the meantime, we will study profoundly to develop our standard based on IASs in the Thai context. Then it will be drafted as a TAS so if the companies cannot apply it or have any problems in practice, it will be considered and solved by the standard setter before finalising the standard...'

External auditors interviewed explained they also arranged free seminars for their customers in order to provide information about newly established accounting standards and to explain how the standards affected current accounting practices to help companies comply more easily with the accounting standards. Where problems occurred, companies could consult with their auditors.

All regulators indicated their organisations were supportive of accounting educational programmes and seminars organised by the ICAAT. Regulator A said:

'The SECT has arranged a meeting with listed companies in order to update new accounting issues and has invited representatives from the ICAAT and the tax authority to provide more explanation and answer questions. In addition, the SECT has established a new division in order to help listed companies to solve practical problems. In the case where there is an unsettled accounting disagreement between external auditors and companies, this division will provide a suggestion to solve such problems...'

Standard setters also mentioned that the ICAAT had a consultative unit to help accounting practitioners solve accounting problems. Moreover, problems most frequently raised by accounting practitioners were discussed in the *Journal of Accountants*, Thailand, in order to provide better understanding for those concerned.

Overall, interviewees pointed to many efforts on the part of people involved in accounting standards, in particular standard setters, regulators and external auditors, to assist effective adoption of the new standards. Moreover, as evidenced from other countries, standard setter C pointed out that positive publicity affected the perceptions of people. Co-operation from the public and the government tended to facilitate successful adoption of IASs. He said:

"...The Korean capital market has taken off recently. Though slower than Thailand in accounting reform, Korea has repeatedly publicised that it will fully adopt IASs by the year 2005. Positive publicity gives confidence to international investors. At the same time, negative publicity has been spread out from Thailand that we will soften our accounting standards, rather than strengthen them. As time goes by, we will further be losing out on our capital market, especially when Vietnam is concentrating on the effort in coming up...In Korea, once the public accepts that is the way to do things, everybody joins force. In Vietnam, the government leads the reform...'

7.5.4 Enforcement of Thai Accounting Standards

Although accounting standards have been developed to be consistent with domestic and international needs, the enforcement of accounting regulation is another important consideration. The best accounting standards are only as good as the effectiveness of the regulatory process (Saudagaran, 2001). This is because although the standard is good, poor enforcement may allow poor quality of financial reporting. Generally, the quality of financial reporting is used for evaluating national accounting standards from the international viewpoint. Thus, it is crucial to examine perceptions of accounting enforcement in Thailand to gain insight into how effectively TAS adapted from IASs had been enforced. All standard setters emphasised that the main problem of the Thai financial reporting system was the lack of effective accounting enforcement because no regulatory body was responsible for monitoring and supervising corporations in conformity with TASs, except for listed companies strictly regulated by the SECT. Regulators supported the view that only listed companies were complying with TASs under the strict supervision of the SECT. However, three auditors suggested that the problems of enforcing the new accounting standards came from inadequate understanding of the requirements.

Two company directors pointed to the issue of the equality of enforcement of accounting standards because accounting standards are rigorously enforced for listed companies but not for non-listed companies. Non-listed companies merely provide financial reports with the minimum requirements. Regulator A argued that this was unfair for listed companies who must provide and disclose more information to the public since they might lose competitive advantages. He stated:

"...Some non-listed companies such as Unilever, P&G, Colgate-Palmolive have large business operations. They do not need to conform strictly with the standards because they are not public companies. The SECT merely regulates rigorously listed companies. It seems unfair that listed companies are governed strictly while non-listed companies are not regulated by any particular organisation. Thus, companies may have no incentive to list their stock on the SET and find they lose competitive advantage with too much disclosure under the requirements of the accounting standards and SECT regulation. We are encouraging the government to enforce non-listed companies in conformity with the accounting standards. The MOC and Tax authority should pay more attention to financial reporting by non-listed companies...'

Previously, there had been no serious penalty for anyone who did not comply with the accounting standards. Standard setter B was concerned that the Thai capital market had been developing, and a heavy penalty would deter companies from listing in the SET, thus create an impediment to development of the capital market. It was argued by standard setter C that accounting enforcement needed to be tightened up and stricter rules needed in order to achieve more reliability of financial statements. Academic users suggested that governmental organisations related to accounting should collaborate in monitoring and supervising companies in compliance with the accounting standards, particularly necessary in developing markets where the regulatory system may lack stringency of supervision or clarity in regulatory supervisions.

Overall, interviewees suggested that the enforcement of TASs should be tightened up and a regulatory body responsible for regulating conformity with TAS should be assigned. However, if enforcement were too strict then companies might no longer want to list in the SET, particularly likely in a developing capital market like Thailand. The number and quality of staff in regulatory unit is also important for enforcement effectiveness. The problem of accounting regulation and enforcement may be considered a weakness of the Thai financial reporting system that needs to be addressed in line with the development of sound accounting regulation and enforcement is an obstacle to incorporating and implementing modified IASs in Thailand.

7.5.5 Comments

The issues investigated in this section aimed to answer TQ_1 , TQ_2 and TQ_4 . Section 7.5.1 discussed the setting process of TASs adapted and modified from IASs to also help evaluate the relevance of IASs to Thailand. Sections 7.5.2, 7.5.3 and 7.5.4 investigated the problems of implementing TASs adapted from IASs, and the role of the accounting profession and enforcement of TASs, respectively.

The discussion of issues relating to the standard setting process (7.5.1), indicated the relevance of IASs to Thailand (TQ₁) and factors influencing adopting or incorporating IASs (TQ₂). The problems of implementing TASs also reflected partly the problems of incorporating IASs in Thailand. Discussion of these issues helps to answer TQ₂ and TQ₄. The problems were considered in two stages. First, the problem of IASs themselves and the other problems associated with the standard setting process and implementation. Problems of IASs were revealed as the lack of adequate interpretation and illustrative guidelines as well as the lack of some specific areas of accounting (7.4.1.5) critically needed by developing countries. There were some problems of comprehensiveness in some contexts of IASs, especially in

relation to some specific issues not existing in Thailand. Another problem came from the process of incorporating IASs as discussed in 7.5.2.

The discussion in 7.5.2 helps to answer TQ₂. Like other developing countries, one of the problems of implementing TASs is limited accounting knowledge of accounting practitioners and management. As explained in chapter 3, previous studies have indicated the problems of accounting education in Thailand. Although there have been many efforts to develop new accounting standards, if accounting education is not developed in line with the accounting standards the problems of implementation will continue to exist. Another problem, related directly to accountants and management, is the resistance to change. These two problems might be overcome by improving the accounting educational programme. Other technical problems, such as understandability of the accounting standards and practical problems in providing reliable information, should be addressed when incorporating IASs in TASs. The final problem mentioned was the negative impact of some TASs adapted from IASs on the stability of the national economic and financial system, suggesting some IASs are inappropriate for the local environment in Thailand. IASs should be localised to reflect different environments. Although adapting IASs provides great benefits to Thailand in terms of promoting the development of the capital market, the impact of their adoption on the stability of national economic and financial system should also be carefully considered.

The findings in this section partly support H_{10} : the development of the (a) accounting profession (7.5.1.4), (b) accounting education (7.5.2.6) and (c) accounting regulation and enforcement (7.5.4) are obstacles to incorporating and implementing IASs in Thailand, while there is no evidence of perceived cultural factors as an obstacle. The discussion of issues related to the standard setting process will be developed further in chapter 8 where the opinions of interviewees specifically on IAS 41 will be reported.

7.6 Conclusions

Interviewees were asked what factors influenced adopting IASs in Thailand. The results were summarised in section 7.3.6. Interviews revealed that in the case of

Thailand, as a result of the Asian financial crisis the Thai government had focused attention on the quality of financial reporting. Previous studies (Chamisa, 2000; Rahman, 2000) indicated that the financial help received from international organisations influenced recipients' adoption of IASs. This may be particularly true in the case of Thailand, although standard setters did not accept that international organisations had influenced the standard setters preferred to claim they chose to adopt TASs are adapted from IASs, standard setters preferred to claim they chose to adopt IASs they considered relevant to Thailand, rather than admit to having done so under pressure from international organisations. The acceptance of external influences may have been perceived by standard setters as a forfeiture of their intellectual ability. Moreover, it is not surprising that all company directors did not mention cross-border listings as an influential factor. An explanation may be that many companies, both listed in the SET and non-listed, are family-owned or controlled by a relatively small number of shareholders, so they tend to pay little attention to listing in foreign capital markets.

The summaries in sections 7.3.6, 7.4.1.7, 7.4.2.2, and 7.4.4 help to answer TQ_1 , TQ_2 and TQ_3 . A previous study (Saudagaran, 2001) indicated that IASs offer credible accounting standards for countries that do not have the resources to develop their own standards or that desire the benefits associated with possessing globally accepted accounting standards. This may help to explain the current situation of adapting IASs in Thailand, although one standard setter preferred to adopt US GAAP and suggested language and knowledge barriers as reasons for rejecting US GAAP despite their long influence on the Thai accounting system. It may be partly true that there are barriers of language and knowledge but they are not a convincing reason for adopting IASs. Although US GAAP may help improve the quality of financial reporting, they do not represent global accounting principles.

Although IASs were considered relevant to Thailand, there were many problems highlighted when IASs were incorporated in TASs. An explanation may be that Thai accountants have been trained in accounting based on the US accounting method. US GAAP provide detailed guidelines and interpretation. US textbooks have been widely used in the Thai accounting educational programme in universities. Accounting students learn how to record accounting transactions or which account to debit or credit based on the explanation in US textbooks. Thai accountants are used to receiving detailed instructions, that is why they are not familiar with using judgement to identify ways of reporting financial information. Thai accounting students studying in the Thai accounting educational system may lack the skill of applicability. Interviewees perceived problems in implementing TASs adapted from IASs. They demanded more interpretation and examples.

Further, most problems emerge from opposition to the standard setting process rather than theoretical opposition. Accounting practitioners, particularly industry groups opposed the way the former standard setter introduced the new accounting standards since they were not allowed to participate in the standard setting process. Although the former standard setter followed the ICAAT's policy, by which TASs incorporated IASs with modification, there was criticism that they were not adapted or modified to the local accounting environment. This may have been because the practitioners were not invited to work in the setting process to share their personal experience in related issues. The resistance may also have been due to the former TASB's strictness. The practitioners requested a compromise and more relaxed accounting standards but their request was not heeded. The situation became worse when the regulators urged the standard setter to establish TASs on a timely basis. However, practitioners should be given sufficient time to learn about and familiarise themselves with new accounting standard before they are formally introduced. In the meantime, the accounting profession should provide accounting training to practitioners.

Finally, adopting IASs in other developing countries was also discussed based on respondents' experience. The problems in other countries are similar to those in Thailand. Most countries relatively more successful in dealing with problems allow companies sufficient time for preparation to comply with the new accounting standards that have been established. The stage of preparation is provided for by developing the accounting infrastructure, such as the accounting educational programme and a body of accounting literature. This is particularly necessary in developing countries with emerging capital markets. However, interviewees'

comments on adopting IASs in other developing countries were limited because of their lack of knowledge about this issue, which needs to be further explored by research in other developing countries.

Overall findings in this chapter can be explained by the theory of the political nature of standard setting. The parties interested in accounting standards in Thailand have a strong desire for transparency in the standard setting process and request more involvement in due process. With open due process interest groups could actively lobby for or against a proposed accounting standard. In general, questions about TASs, pressure or lobbying efforts from management or company accountants were mentioned by interviewees. These efforts were driven by the particular concern for their self-interest. Specific questions on accounting for agriculture in chapter 8 may provide further evidence of the lobbying efforts of interested parties.

CHAPTER 8

8. Interviews: IAS 41

8.1 Introduction

The purpose of this chapter is to contribute to the research objectives related to accounting for agriculture by reporting the outcomes of interviews, focusing specifically on IAS 41 and associated issues, generating ideas from them and analysing them in relation to the research questions. The opinions of interviewees regarding the adoption of IAS 41 in the case of Thailand were explored, providing insight into how developing countries, such as Thailand, played a role in setting IAS 41. Notably, two Thai representatives on the steering committee working on IASC E65 were interviewed to determine their role on the committee and to elicit their comments on the final accounting standard. Comments from Thailand were not investigated in chapter 6 because Thailand did not respond in writing to IASC E65, therefore interviews will help to derive information about Thailand's views. IAS 41 was claimed by the IASC to be relevant to developing countries whose economies are based mainly on agriculture. This study permits conclusions on the particular area of accounting for agriculture, not previously studied.

This chapter is organised as follows. Section 8.2 outlines the specific objectives related to accounting for agriculture. Section 8.3 focuses on issues in setting IAS 41 based on discussions with the two Thai representatives on the steering committee of IASC E65. Perceptions of IAS 41 are presented in section 8.4. Current accounting practices for agriculture in Thailand are outlined in 8.5. Finally, a summary and conclusion of interview findings are presented in section 8.6.

8.2 Objectives of Interviews

This chapter will specifically examine interviewees' perceptions of adopting a particular international accounting standard. IAS 41 is a relevant subject for investigation because it was claimed by the IASC that it is important to developing countries. Exploration of a specific issue may encourage interviewees to provide more in-depth information than they might provide when discussing general issues.

233

Table 8-1 outlines the objectives of this chapter in relation to the research questions and relevant sections located in this chapter.

Objectives	Questions	Chapter Sections
GO1	GQ _{1a} , GQ _{1b}	8.3
TO ₁	TQ1	8.4
TO ₂	TQ ₂ , TQ ₄	8.4, 8.5
AO ₁	AQ_1, AQ_2	8.3, 8.4
AO ₂	AQ ₂ AQ ₃	8.4, 8.5

Table 8-1: Research objectives, research questions and chapter sections

To help answer the research questions, research hypotheses where prior expectations have been stated are presented in Table 8-2. Hypotheses for testing were developed by theoretical perspectives as described in chapter 5, section 5.2. Conclusions on theoretical implications are discussed in chapter 10, where the findings of the various chapters are brought together.

Table 8-2: Testing hypotheses where prior expectations have been stated

RQ	Testing hypotheses	Section covered
GQ _{1a} ,	H ₂ : IAS 41 will incorporate comments from as many respondents as	8.3.3
GQ _{1b}	possible	
GQ _{1a}	H ₃ : Anglo-American countries, particularly the UK and the US have a	8.3.3
	strong influence on the final version of the international standard.	
GQ _{1b}		8.3.3
L	of developed countries.	
GQ _{1b}	H_{4b} : Developing countries are more likely to lobby on IAS 41 than	8.3.3
	developed countries to express their views.	
TQ ₁	H ₅ : IASs help Thailand to improve the quality of financial reporting.	8.4.3
TQ ₂	H ₆ The parties interested in TASs will lobby based on their self-interests.	8.5.3
TQ ₂	H ₇ : TASs should be based on IASs with some modifications as a result of:	8.4.3
	a) level of economic development	
	b) level of capital market development	ļ
	c) level of education	
	d) culture	
TQ ₂	H ₈ : a) current accounting practice and b) economic factors influence the	8.5.3
	extent of adopting IASs in Thailand.	
TQ ₄	H ₁₀ : The development of the	8.5.3
	a) accounting profession	
	b) accounting education	
	c) accounting regulation and enforcement	
	d) cultural factors	
	are obstacles to incorporating and implementing modified IASs in	
	Thailand.	

RQ	Question	Section covered
AQ ₁	How relevant is IAS 41 to Thailand?	8.3.3, 8.4.3
AQ ₂	What is the attitude to changing current accounting practice in agriculture in Thailand?	8.5.3
AQ ₃	What factors influence the extent of adopting IAS 41 in Thailand?	8.4.3, 8.5.3

 Table 8-3: Research questions with no prior expectations

8.3 Issues in setting IAS 41

The purpose of this section is to report the role of Thailand in setting IAS 41 and how relevant IAS 41 is perceived to be to Thailand and other developing countries. In order to provide some insight into the role of Thailand in setting IAS 41, two Thai representatives on the steering committee on working IASC E65 were interviewed and asked whether comments from developing countries were considered by the IASC.

8.3.1 Role of Thailand in Setting IAS 41

As discussed in chapter 4, developing countries are involved in the international standard setting process. In particular, where a given accounting standard is strongly associated with the country's economy, these countries are invited to join in the standard setting process as in the case of IAS 41. Two Thai representatives on the steering committee working on IASC E65, who were also working as Thai accounting standard setters, were interviewed to provide some insight into how IAS 41 was developed with international cooperation from developed and developing countries, and whether IAS 41 has been considered as relevant to Thailand. Since there was no response from Thailand on IASC E65, the two Thai representatives commented on the process of setting IAS 41 and their comments were viewed as those of Thai standard setters.

Both standard setters indicated there were many efforts made by countries during the working stage of the steering committee to put forward their own current accounting practices as the internationally accepted accounting standard. Initially, the proposed accounting standard was considered too difficult for application by developing countries. For example, a complicated mathematical model was proposed for calculating fair value of assets. Standard setter B took the view that each country had

different information available so there could be problems of availability of fair value in some particular accounting environments. He said:

"...I felt that in the working process of IASC E65, there was an attempt to establish one current accounting practice in accounting for agriculture as an internationally accepted accounting principle. This would make the accounting standard too complicated for use as an international accounting standard. I believed that the international accounting standard should be a neutral and simple one that every country could apply and should not be too complicated to understand. Each country has a different level of development in the accounting profession and information availability...'

Standard setter A commented as follows:

"...During the process of setting, one particular accounting principle was introduced in order to provide fair value information and there was an attempt to get support from members of the committee. However, the other Thai representative and I did not agree with this...Moreover initially, the scope of the proposed accounting standard included the processing of agricultural produce after harvest with an example of the processing of grapes into wine. The standard would be much too difficult because the recognition method of the processing of wine is too complicated to understand and is too specific for the wine industry. It should not be included in the international standard. I think that an international accounting standard should be based on general concepts that can be applied in any country. In addition, the process after harvest should be considered beyond the scope of this standard. One standard should not contain too many subjects otherwise it may make people more confused than it is useful. With the definition of agriculture itself, the process after harvest should be similar to other products so there is no need to have a specific accounting principle'

Standard setter A also suggested that allowing developing countries to participate in setting international accounting standards would make it easier for them to accept and adopt the standards. He stated:

"...Participation in the process of setting accounting standards may give people more active involvement. I think that in the case where no Thai participants are working on the steering committee, no one will pay special attention to the questionnaires. A weak point of setting standards is lack of good cooperation between related groups. Thus, I strongly believe that if people become involved in setting accounting standards, it will be easier to accept their adoption...'

Both standard setters also indicated that as a result of a broad discussion during a committee meeting, the final accounting standard decreased in complexity. However, Standard setter A added that the draft of this standard had been rejected at several

IASC meetings previously so that the scope of the standard could be revised. In particular, the measurement method was too complicated to be an international accounting standard. He said:

"...During the working process, I supported the application of fair value measurement. I agreed with the theoretical concept but was concerned about practical problems. I tried to explain to the committee that if the standard were too complicated to understand, it would generate problems for developing countries to comply. This is because during the process, there were many efforts to introduce a mathematical model to measure fair value of agricultural assets. It seemed too difficult for developing countries where there may be a limitation of information availability. The accounting standard should be the simplest one. In practice, each country should be able to apply a particular way to measure their assets depending on the type of biological assets or agricultural produce...I found that many members on the steering committee, although, they were originally from different countries, had similar educational backgrounds and working experiences. I think that these factors may have influenced their attitudes towards the accounting standard, while we were there as representatives from the Thai professional accountancy body...In addition, there were not many comments from committee members as long as the standard did not have much effect on current financial reporting practices or create problems. For example, in the case of France, only the issues of Taxation for revenue recognition were of special concern. For Thailand, since we do not have measurement tools as advanced as those in developed countries we encouraged the committee to apply the basic or simple tool...'

Standard setter B added:

"... There were some concerns from committee members about the fair value measurement, particularly problems in practice but finally everyone agreed with the final version of the standard, which allows the measurement at cost in the case where fair value cannot be measured reliably..."

8.3.2 Other issues arising during the working process of the steering committee

Standard setter B stated that general comments acknowledged by the steering committee could be classified into two groups. The first group included those who proposed the measurement based on the historical cost while the second group proposed the fair value measurement.

8.3.3 Comments

The two Thai representatives provided insight into the role of Thailand and other developing countries in setting IAS 41, enabling the researcher to gain a better understanding of how developing countries and developed countries were influential in setting the final IAS 41. They also suggested the researcher look at information in the public domain to help answer AQ_1 : How relevant is IAS 41 to Thailand?, which would also provide answers to GQ_{1a} and GQ_{1b} . Developing countries' participation in the setting process, such as Thailand, resulted in greater relevance to developing countries because problems or limitations of each country were addressed and considered by the IASC. The Thai representatives were satisfied with the IASC's decision to approve the final accounting standard because they believed that comments from developing countries had been considered. It seems that IAS 41 incorporated comments from the Thai representatives and the comments on IASC E65 from various countries. The final accounting standard was less complicated than when it was being drafted.

In the case of IAS 41, there was active involvement from Thailand because there were two Thai representatives on the steering committee working on IASC E65. If there had been no representative from Thailand, no one would have paid particular attention to questionnaires on the DSOP or ED. Therefore, the IASC should pay more attention to developing countries in order to encourage their active involvement in the standard setting process. At the same time, Thai accounting standard setters should encourage parties interested in the standard, or at least the Thai professional accountancy body, to participate in the international accounting standard setting process where possible. Comments on the DSOP or ED should provide the views from Thailand in public.

These findings provide some evidence to support H_2 : that IAS 41 will incorporate the comments from as many respondents as possible. In an institutional context, the IASC incorporates comments from its respondents in order to maintain its legitimacy or remain acceptable. The two representatives gave the researcher a hint to search for more information in the public domain to indicate whether Anglo-American countries, particularly the UK and US have a strong influence on the final

international standard (H_3). This issue is taken forward to discuss in chapter 10 where different findings or other evidence are brought together. However, it is possible that these two countries may have had a strong influence during the final stage of setting standard because they were represented on the IASC main Board. This is a limitation of the present study because the researcher could not gain access to the minutes of IASC Board meetings to examine the evidence at this stage. Based on the accessible information, there is no evidence to support H_{4b} : that developing countries are more likely to lobby on IAS 41 than developed countries, although agriculture is a significant part of many developing countries' economy.

The findings showed that from Thailand's view on the measurement method based on fair value, as represented by the two Thai representatives, did not differ from that of other member countries on the steering committee. They both agreed with the theoretical concept but the main argument concerned on the method arriving at fair value. However, Thailand's view was that of only one country so it is difficult to indicate at this stage whether *developing countries will have different attitudes to IAS* 41 from those of developed countries (H_{4a}).

8.4 Perception of IAS 41

In order to evaluate the applicability of IAS 41 to Thailand, interviewees were asked for their opinions on the relevance of IAS 41 and problems if it were adopted in Thailand. This section examines how Thai interviewees including the two standard setters in 8.3, perceived the relevance of IAS 41 to Thailand.

8.4.1 Relevance of IAS 41 to Thailand

All interviewees, except for company director A, indicated that IAS 41 was helpful for improving the quality of financial reporting of agricultural companies in terms of providing more useful accounting information, in particular from the perspectives of investors. Company director A commented:

"...I believe that using fair value measurement as required by IAS 41 is impossible to apply. The accounting information should be prepared consistently with the objective of the business. If the enterprise does not intend to sell the biological assets during the process of growth, like work in process in the case of the construction industry, fair value measurement is not useful and not appropriate to be applied when preparing financial reports...'

Company director B indicated that current accounting measurement practices were based on cost measurement which reported agricultural assets (fruit trees) in the balance sheet and profit and loss for the period of harvesting reasonably. However, he did not argue against fair value measurement. Company director C, supporting fair value measurement, suggested that the effects of changes from biological transformation were best reflected by reference to changes in fair value of biological assets. He said:

"...Any entrepreneur who wants to borrow money from the bank, will prefer to apply this standard because it will report better financial performance than before. However, the main principle of this standard is applying financial theory in reporting accounting information of agricultural companies in order to reflect current company performance (because the nature of the agricultural product is highly volatile) and make it easier for making investment decisions. The banker and investors want to see accounting information marked-tomarket...'

However, the reliability of, and ability to measure fair value in Thailand was questioned by all respondents, except the two standard setters who were representatives on the steering committee on IASC E65. These standard setters believed that fair value measurement would provide more relevant information. External auditor D said:

`...If fair value can be measured regularly and reliably, it would be considered as relevant to Thailand...'

External auditor A supported applying fair value measurement but had a particular concern about the difficulties of finding a good measurement as a result of the limitations of the information system, in particular when an active market does not exist. Auditor C agreed with auditor A, that in many cases fair value of assets cannot be measured reliably because the Thai information system is not good enough and sometimes an active market does not exist. External auditor A remarked:

"...If IAS 41 is the standard accepted and adopted as the international accounting practice, it will help us prepare financial reports on the same basis as other countries. This will definitely boost our country's credibility for international trading ... The fair value concept better reflects the true value of biological assets than the historical cost concept but in Thailand it is still difficult to find a good measurement when compared to those measurements used in other countries. This may come from the limitation of the information system as well...'

Regulator B suggested that an independent appraiser might be necessary to help evaluate fair value of assets. He said:

"...I agree with applying fair value accounting but the problem is how to obtain the most reliable fair value of assets. Currently, there is no reference market price. An independent appraiser may be necessary to help evaluate fair value of assets. However, no organisation works on this issue at the moment..."

All standard setters, two of the three regulators, two company directors, and academic users suggested that most businesses in Thailand involved in agricultural activity were small, family-operated business units, often perceived as not being required to produce general purpose financial statements. Regulator A indicated that IAS 41 might better reflect the company's performance, in particular the kinds of agricultural business which require longer than one year to complete the period of biological transformation. However, applying fair value measurement of some businesses that take less than one year may make them more difficult and complicated in practice. Thus, he concluded that different accounting principles might be applied to each type of agricultural activity with regard to a short or a long production cycle. He pointed out that only a few listed companies have operated in agricultural activities as follows.

'...Generally, most Thai agricultural companies are involved in processing agricultural produce. Only a few listed companies have operated agricultural activities that fall under the scope of IAS 41... The main concept of this standard is similar to the accounting standard for construction. Investors may be satisfied with using the fair value concept in preparing accounting information, which may better reflect real company performance. Revenue can be recognised in accordance with the biological transformation of biological assets. Notably, agricultural business takes a long time, over one year in agricultural activities such as an orange orchard, which takes about 5 years to produce fruits... In the prawn farming business the life cycle of a prawn is about 3-4 months so applying fair value measurement may make companies more difficult to follow. The business that has a life cycle longer than one year might have an incentive to comply with the new standard because the company can properly recognise the revenue according to the biological growth of assets. Overall, I think that different accounting principles may be applied to each type of agricultural activity with regard to short or long production cycles...'

It is true there have been only few agricultural companies listed on the SET. Many agricultural companies are not listed on the SET because most are small-scale operations (see 3.5.3.1). However, the Thai government has promoted contract farming whereby small-scale companies or farmers are hired by a large company for farming on their own land. IAS 41 is very important since it supports this initiative.

Overall, interviewees agreed IAS 41 is relevant to Thailand, apart from company director A who did not support applying fair value measurement. Generally, findings indicate that IAS 41 is perceived to be relevant to Thailand *because it will help Thailand to improve the quality of financial reporting* (H_5). Respondents were supportive of using IAS 41 but they expressed concern about the issue of fair value measurement. However, standard setter B pointed out that if fair value cannot be reliably measured, cost measurement can be used in that situation as permitted by IAS 41. Regulator A suggested that each type of agricultural activity, with a short or long life cycle might require a different accounting principle.

8.4.2 Problems in adopting IAS 41

In order to evaluate the applicability of IAS 41 in Thailand, problems in adopting it were explored. Interviewees were asked their opinions on adopting IAS 41 in Thailand. This section casts some light on other factors influencing the extent of adopting IAS 41 in Thailand.

8.4.2.1 Use of fair value accounting

All interviewees were concerned about fair value measurement of biological assets. Company Director A indicated that in the agricultural business only agricultural produce can be reliably measured at fair value since during biological transformation biological assets have not been traded regularly are not capable of being measured at fair value. In addition, he argued that fair value of biological assets should be the accumulated costs of biological assets rather than market price and should be consistent with the company's objectives. If the company does not intend to sell biological assets during the period of growth, fair value measurement at market price is not considered relevant. Standard setter A suggested that the fair value of the end product of each agricultural activity could be used as a basis for calculating fair value of biological assets. However, director A argued that it would be unreasonable and unacceptable to do this. He stated:

'... the commodity price is highly volatile. If fair market price is applied by estimating the end product price, it will affect the reliability and accuracy of financial reporting...'

Standard setter A, commenting on fair value measurement, said:

"...Based on the fair value definition in this standard, it will certainly create problems to obtain fair value because an active market seldom exists. In the case of Thailand, I believe that fair value may be reasonably determined by using market prices for similar assets with adjustment to reflect differences. A calculation method can be easily applied...Short-life biological assets are not very difficult to measure at fair value. The market price of the end product can be used to systematically estimate fair value of the product at that period of time. However, I am worried about the availability of fair value of biological assets, which have a longer process of biological transformation than one year...'

Company director A commented as follows:

"...Our company can only measure the fair market value of finished goods we cannot determine the fair value of the animal in the process of growth. However, I believe that fair value of the animal in the process of growth is its accumulated cost. Because in this kind of business raised animals, (e.g. broiler chickens) which are not large enough, have never been traded. There is no market price for prematured animals. Fair value measurement calculated by estimating the price of the end product is unacceptable and not reasonable at all. In addition, we cannot physically check the exact number of animals because physical contact with animals, particularly chickens, affects their feelings and emotions. In the case of agriculture, the person's expertise might be an animal husbandry and s(he) can estimate the number of chickens in proportion to the farming area. In chicken feeding, we cannot raise a lot of chickens in a limited area because the survival rate of the animal will decrease... I believe that our current accounting measurement for agricultural produce and biological assets is reported at fair value. We record finished goods at market price. It is not difficult to obtain the market price of commodity products. For biological assets, the accumulated cost best represents their fair value. The parent stockbreeder is reported at cost less accumulated depreciation which is the most reasonable value because basically the stockbreeder has never traded until the end of the estimated productive period. The depreciation method of the parent breeder is calculated by using the double-declining method ... '

In order to apply IAS 41, three of the four auditors suggested that the standard setter should provide proper guidelines for fair value measurement of biological assets. Otherwise, there might be problems of understandability of the accounting standard amongst participants, as had happening in the adoption of other IASs in the past.

Company director C expressed some concerns about the reliability of fair value, although he supported fair value measurement. He said:

"...At the present time, financial reporting tends to present the accounting information at fair value in order to reflect the current company performance. The problems are how we can obtain fair value, in particular fair value of work in process or biological assets and how we can ensure the reliability of fair value. If fair value is wrongly estimated, the bank might make a wrong decision in granting bank loans and will face a high default risk. Therefore, the company should provide more information, in particular the assumption of when and how fair value is measured in order to provide information to make reasonable decisions. As a banker I do not want to intervene in the company's financial report but if it can supply the required information this will make the decision-making process easier and reasonable decisions will be made. I believe that if this standard is applied the company might be required to disclose much more information...'

The academic users indicated that although they agreed with adopting IAS 41 in Thailand, some issues relating to fair value measurement needed to be considered in order for it to apply to the Thai accounting environment. Academic user A stated:

"...IAS 41 may be adopted in Thailand but some issues need to be considered, in particular fair value measurement. I am not sure whether it is possible to apply it in the context of Thailand. Therefore, some issues in IAS 41 may need to be adapted to the Thai accounting environment..."

Company director B, commenting on fair value measurement, remarked:

"...The particular problem is that an active market of biological assets seldom exists and some products have no market price on a daily basis. In the case of agricultural activity that has a long biological transformation period, such as planting trees in a plantation forest, it may be quite difficult to apply fair value measurement... I believe that fair value accounting can provide relevant accounting information to accounting users. But, if fair value cannot be measured reliably, cost measurement should be applied...In the case of our company, we plant fruit trees and the life cycle for harvesting the fruits is shorter than a year so I think it would not have much effects on our financial statements if we have to follow IAS 41. IAS 41 also allows for the fact that cost may sometimes approximate fair value when little biological transformation has taken place. This applies to our company. The major difference between our company's current practice and IAS 41 is that we record the cost of planting and maintaining trees accumulated and cost is allocated by using the expected productive units as a basis for cost allocation...'

Further comments on fair value came from External auditor A who said:

"...Although fair value will provide investors with more useful and relevant information, it is more difficult to obtain. Moreover, in order to apply fair value, it may sometimes be based on people's assumption...'

and Regulator A who remarked:

"...I think it is quite difficult to determine fair value of assets in Thailand because I do not expect that anyone can estimate fair value of assets under the Thai market environment. The active market may sometimes not exist for some biological assets. In such cases, fair market value cannot be reliably measured especially during the period of growth in the case of a biological asset that has a long growth period. Even the external independent valuation is doubtful. The different assumptions used in estimating fair value can produce a different estimated value. This standard deals with the accounting estimates. However, the nature of agricultural activity is uncertain and prices of agricultural produce are highly volatile. It is difficult to ensure the reliability of fair value of assets...'

Overall, interviewees expressed significant concerns about the reliability of fair value measurement for some biological assets, in particular for those with a long growth period. In addition, it may not be appropriate to apply accounting estimates because market prices of agricultural produce are volatile and cyclical. Based on people's assumptions, information about fair value can take a range of different numbers in financial statements. Company director A pointed out that fair value of biological assets is the accumulated cost of biological assets. According to the definition of fair value in IAS 41, it is not appropriate to measure biological assets of agricultural companies which do not intend to sell them during the process of growth. Moreover, external auditors and regulators indicated that due to the lack of specific concrete guidelines on fair value measurement, companies might apply their own subjective or arbitrary rules to determine how these items should be accounted for.

8.4.2.2 Disclosure Requirements

Besides, the issues related to fair value measurement discussed in the previous section, the interviewees commented on the disclosure requirements of IAS 41. Company director A expressed a particular concern about disclosure requirements because this standard requires agricultural companies to disclose more information than they have ever done before, and many more details, although some items are encouraged but not required. Standard setter A pointed out that there might be problems for companies in meeting disclosure requirements. He also mentioned that agricultural companies in Thailand seldom keep records during agricultural activity. In addition, company director B argued that '...some disclosure requirements may affect the competitive advantages of the company....' Although external auditor C indicated that disclosure requirements were appropriate for listed and public companies to follow, he thought disclosure requirements might be too many for small companies who were not listed on the SET and did not have many stakeholders. Standard setter A similarly commented:

'...IAS 41 requires too many disclosure requirements. Some required disclosures might be difficult to provide, for example, the reconciliation of changes in the carrying amount of biological assets between the beginning and the end of the current period. It was suggested by a member of the steering committee that a computer program might be helpful in providing this kind of information. However, I think that it is very difficult to reconcile because there are too many events occurring during the period, such as births and deaths. Ages, sex and other factors affect the valuation of assets. If you have been involved in the agricultural business, you will know that this transaction happens on a daily basis. In addition, separate disclosure of physical and price changes is encouraged, in particular when there is a production cycle of more than one year. In the case of Thailand, we may use physical observation to classify biological assets and identify the carrying amount of biological assets at the end of the period...However, we have tried to find the best solution for Thailand ... '

8.4.2.3 Issues of Tax Accounting

Applying fair value measurement of biological assets and agricultural produce results in revenue recognition during the period of growth. Some interviewees referred to the issues of tax accounting. Company director B indicated that tax accounting disallowed fair value measurement as a basis for revenue recognition. External auditor A was concerned with a similar problem when he stated '...*there would be a* tax accounting issue because currently the Tax authority does not accept the fair value concept for components other than inventories...' Company director C indicated that revenue recognition based on fair value measurement would increase the tax burden for agricultural companies. The findings imply that companies may also use the disallowance by Tax accounting against applying fair value measurement. Partly they might be worried about the tax burden if the gain from change in fair value is reported and is required to treat it as taxable income.

8.4.2.4 Other possible problems and suggested solutions

Although almost all of the interviewees accepted that IAS 41 was relevant to Thailand, they realised that there might be problems if this standard was adopted. In particular, significant concerns about the availability of fair value and disclosure requirements were expressed. Table 8-4 summarises potential problems of adopting IAS 41 in Thailand mentioned by interviewees, including their suggested solutions. Some interviewees mentioned problems but did not suggest solutions.

Problems	Suggested solutions
• Risk default	 Providing more information in Notes to financial statements
• Reliability of fair value measurement	 Applying cost measurement Improving the information system
• Market availability	 Proper guidelines on fair value measurement Applying cost measurement
	 Independent Appraiser Accounting estimates based on fair value of end-products

 Table 8-4: Problems and suggested solutions by interviewees

Risk default resulting from applying fair value measurement was mentioned by a company director working as a banker. He suggested that companies should disclose the assumption used in measuring fair value in Notes to financial statements. All respondents expressed significant concern about the reliability of fair value measurement, and suggested solutions for this problem included applying cost measurement in the case where fair value could not be reliably measured, improving the information system in order to provide relevant information representing fair value of assets, and the standard setter should provide proper guidelines on fair value measurement in order that every company uses the same basis for measuring fair value of assets.

Another problem highlighted was market availability. In many cases, an active market for some biological assets does not exist and the information system is not currently good enough. Interviewees suggested that cost measurement should be applied or an independent appraiser could help companies determine fair value of biological assets. One standard setter suggested that accounting estimates could be applied in determining fair value, in particular for some biological assets with a short period of growth. Other problems which need to be considered by standard setters when IAS 41 is adopted related to disclosure requirements and tax accounting issues.

8.4.3 Comments

This section discussed interviewees' perceptions on adopting IAS 41 in Thailand. Table 8-5 summarises how frequently each item was mentioned by interviewees. The findings in this section help to answer AQ_1 and AQ_3 .

	Perceptions on IAS 41	Setters (2*)	Auditors (4)	Regulators (2*)	Directors (3)	Users (1*)	Total (12)
•	Reliability of fair value measurement	2	4	2	3	1	12
•	Relevance of fair value measurement	2	4	2	2	1	11
•	Market availability	2	2	2	3	1	10
•	Too many disclosure requirements	2	1		2		5
•	Lack of Information availability	2	2				4
•	Problems related to tax accounting	1	1		1		3
•	Short / long life of biological assets	1		1	1		3
•	Independent valuation			2			2
•	Cost measurement preference				1		1

Table 8-5: Interviewees' perceptions on adopting IAS 41 in Thailand

* indicates that Standard setter C, Regulator B, and Academic user B refrained from commenting on the particular issue on the adoption of IAS 41 in Thailand.

Table 8-5 shows reliability of fair value measurement was most frequently mentioned by interviewees while the relevance of IAS 41 was mentioned by 11 respondents. This is because company director A did not support applying fair value measurement with regard to the definition of fair value in IAS 41. He claimed that fair value of biological assets is the accumulated cost of assets at the point of time. Moreover, prices of agricultural produce are volatile and cyclical so the accounting estimates may distort the accounting information. Therefore, cost measurement is the most relevant. Other interviewees indicated that IAS 41 would help to improve the quality of financial reporting of agricultural companies and provide more relevant information for making decisions. As discussed in 8.4.1, overall, respondents agreed

that IAS 41 is relevant to Thailand because *it will help to improve the quality of financial reports (H₅)*. Other issues, namely, market availability and information availability, related to the reliability of fair value measurement, while others specific issues which should be considered by standard setters when IAS 41 is adopted, were disclosure requirements and tax problems. In addition, interviewees suggested that independent valuation could help ensure the reliability of fair value measurement. Another significant concern was different kinds of agricultural activity, since short or long period of growth may require different accounting principles.

The main factor influencing the extent of adopting IAS 41 according to interviewees was related to fair value measurement. Table 8-5 indicates that if a TAS is issued based on IAS 41, it is the most important to achieve a balance between the relevance and reliability of accounting information provided based on fair value measurement. Interviewees could perhaps accept a decrease in the reliability of financial reporting if more relevant information were prepared. One possible reason for this may be the perceived and acknowledged difficulties in adopting IAS 41 arising from the level of economic development and cultural factors. Thailand has no active market for every stage of biological asset and no reference market to help estimate fair value of assets reasonably, such as the agricultural futures market only recently established (see 3.5.3.5). Thus, the reliability of fair value may be doubtful. In addition, based on cultural factors, the results also show that interviewees thought more disclosure requirements would result in competitive disadvantage without showing any concern about providing relevant information for investors. One possible interpretation is that interviewees were reluctant to divulge company information in order to maintain secrecy rather than display transparency. These findings partly support H_7 : that TAS should be based on IASs with some modifications as a result of level of economic development and culture. Other factors were not mentioned or implied by interviewees.

A study of IAS 41 provides further insight into the relevance of IASs and factors influencing the extent of adopting IASs in Thailand derived from the perception of one particular standard. This will help answer TQ_1 and TQ_2 . A comparative study on the adoption of other IASs in Thailand could be useful to answer these questions but

would be too large to include in this study. However, this study provides a framework for studying other accounting standards for comparison of the results

8.5 Accounting for agriculture in Thailand

Although the discussion of interviewees' perceptions of adopting IAS 41 helps to evaluate the relevance and factors influencing the extent of adopting IAS 41 in Thailand, it does not provide insight into how respondents perceived current accounting practices for agriculture in Thailand, or suggestions for incorporating IAS 41 in a TAS to meet accounting needs in Thailand.

8.5.1 Perceptions of current accounting practices for agriculture

Although there is no specific accounting standard for agriculture in Thailand, all listed companies in the SET apply cost measurement for financial reporting purposes. Standard setter A stated that '...*Thai current accounting practice is based on the historical cost principle. The fair value concept is not currently applied in measuring biological transformation*... ' Company director A preferred to apply cost measurement because of its greater objectivity and reasonableness. He commented as follows:

"...recording the cost of a biological asset at its absorbed cost or accumulated cost is the most reasonable. I believe that the market price should not be used for the valuation of biological assets during the process of growth. Using the market price of finished goods to estimate fair value of biological assets is not appropriate and might distort accounting information because agricultural produce has high price volatility. In particular, in Thailand when the market price of agricultural produce increases, most farmers will turn to cultivating that kind of product then the market price will move down as a result of the demand and supply mechanism...'

Although company director C, working as a banker, preferred companies to provide more relevant information in the form of the market price of their inventories or other assets, he did not have any problems with companies' current practices, basically because they will provide the required information or special reports for the bank. External auditor B considered the current accounting practices of agricultural companies reasonable and acceptable. Other respondents did not mention their attitudes towards current accounting practices, possibly because they did not have direct experience of accounting for agriculture, they could only comment on applying IAS 41 in general. External auditor B said:

"...At the present time agricultural companies apply cost measurement in financial reporting. Cost incurred during biological transformation is capitalised and will be amortised as a cost of an agricultural product when it is harvested. However, accounting estimates are used as a basis for cost allocation. The number of total outputs or the period of production is estimated. Basically, I think that the current allocation method is reasonable and acceptable...'

8.5.2 Incorporating IAS 41 in a TAS

Standard setter A suggested that incorporating IAS 41 in a TAS was similar to incorporating other IASs. It was necessary to make it clearer and to provide more examples in the Thai context as well as give additional interpretation of the standard. Company director C indicated that market prices of biological assets and agricultural produce were considered important information for granting loans to companies. However, if the market price information were disclosed in the notes to financial statements this was also considered acceptable. He stated:

"... The most important information in the financial reporting of the agricultural business is stock details and costs of inventories. Basically, we ask companies about the current market price of their inventories. As a banker, I do not want to intervene in the company's financial reporting or any financial statement presentation. We can obtain relevant information without presentation on the balance sheet. It is acceptable if companies just disclose more information in the notes to financial statements. Sometimes information on the balance sheet does not give you as much as detail as you expect. You can just take it to calculate financial ratios...'

Regulator A said that the standard setter should consider that a different period of agricultural activity, such as a short or long period of growth, might need different accounting principles.

External auditor A was not sure about incorporating IAS 41 in a TAS. He required more information from people in the industry as to what would be the real problems of adopting the standard and whether there would be any way to remedy or amend the standard, if necessary. However, if IAS 41 were to be adopted, a mechanism to facilitate fair value measurement should be primarily considered.

Other interviewees did not give particular comments on the issue of incorporating IAS 41 in a TAS.

8.5.3 Comments

Interviews in this section aim to contribute to AQ₂ and AQ₃. Section 8.5.1 investigated the perception of current accounting practice for agriculture in Thailand in order to help to answer AQ_2 : What is the attitude to changing current accounting practice in agriculture in Thailand? Only four interviewees gave comments on this issue. Others who may not have had direct experience of accounting for agriculture declined to comment on this particular issue. However, company director A had a strong desire to follow current accounting practice based on cost measurement, explaining why fair value measurement might not be appropriate for agricultural companies. As a banker, company director C accepted either current accounting practice or IAS 41 if companies could only provide information about fair value of inventories somewhere in the financial reports. These individuals gave reasons supporting their self-interests. Company director A did not want to change the current accounting practice to another measurement method that might make his work more difficult while company director C, a banker, expressed a particular concern about the reliability of applying fair value measurement. External auditor B viewed current accounting practice as reasonable and acceptable, possibly because he worked as an external auditor for several agricultural companies, and there seemed no problem for these companies to apply cost measurement from time to time. However, he indicated that fair value might provide more relevant information if it could be reliably measured.

In agency theory based on the audit client relationship (Puro, 1984), external auditors would be expected to lobby for rules which benefit their clients. It is difficult to identify this relationship from the results in this chapter because only one of four external auditors supported companies' comments. The overall results indicate that current accounting practice influenced the extent of adopting IAS 41. Company directors were satisfied with the current accounting practice based on cost measurement so did not agree with any issue in IAS 41 introducing fair value measurement. Standard setter A did not offer an opinion on current accounting

practice but pointed out that current accounting practices for agriculture in Thailand were based on cost accounting. These findings provide evidence to support H_6 : that the parties interested in TASs will lobby TASs based on their self-interest. This was observed from the arguments provided by interviewees. Overall, the findings also supported H_8 : that current accounting practice and economic factor (self-interest) influence the extent of adopting IAS 41 in Thailand. Findings from examining the case of IAS 41 helped to answer TQ₂.

Throughout the discussion on incorporating IAS 41 in a TAS (section 8.5.2), we see that the major concerns of interviewees were the appropriateness of IAS 41 to Thailand and the existence of a mechanism to facilitate fair value measurement. Concern about the appropriateness of IAS 41 centered on the application of fair value measurement as less useful and more difficult, particularly a short period of agricultural activity as not be worthwhile. The findings suggested that costs should be compared with the benefits of applying fair value, and the question of whether different kinds of agricultural activity need different accounting principles should be addressed. Standard setter A considered general issues, like incorporating other IASs, making the standard clearer, and providing more examples in the Thai context and additional interpretation.

Discussion on the issues relating to problems of adopting IAS 41 (section 8.4.2) and incorporating IAS 41 in a TAS (section 8.5.2) help to answer AQ₃ *What factors influence the extent of adopting IAS 41 in Thailand?* When IAS 41 is adopted, the problems mentioned by interviewees would be important factors influencing the extent of its adoption. These factors include the reliability of fair value, market availability, information availability, disclosure requirements, problems related to tax accounting, and the short or long period of growth of agricultural activity. The main factor which has to be considered is the reliability of fair value.

The foregoing discussion implied that cultural factors were obstacles to adopting IAS 41 in Thailand, particularly the issue of disclosure requirements. There were requests for more examples and more interpretation. Allowing the use of professional judgment may lead to conflicts among accountants, external auditors, and regulators as discussed in chapter 7. These findings are consistent with Gray's cultural study

indicating Thailand as high in secrecy and strong statutory control, providing evidence to *partly support* H_{10} : that cultural factors are obstacles to incorporating IASs in Thailand. This helps answer TQ₄ about the extent of incorporating IAS in Thailand. The problem of information availability may be solved by fully establishing the agricultural futures market. This development will depend on the country's economic development. Interviewees emphasised that if IAS 41 is adopted, a mechanism to facilitate the measurement of fair value has to be provided.

8.6 Conclusions

An examination of how respondents perceived current accounting practices for agriculture in Thailand revealed another aspect of how they themselves evaluated IASs since interviews allowed them to comment on a specific accounting standard, IAS 41, which had not yet been adopted in Thailand. Thus, there had been prior formal discussions among parties interested in this standard. Moreover, interviews focusing on a particular standard, encouraged interviewees to express their ideas more full than asking them to comment on general issues.

Sections 8.3.3 and 8.4.3 help to answer AQ₁ and these confirm the findings in chapter 7 that IASs are relevant to Thailand. Section 8.5.3 summarises the findings to answer AQ₂ and AQ₃. Although almost all interviewees supported the adoption of IAS 41, they indicated several factors that should be particularly considered. Although some respondents were satisfied with current accounting practices for agriculture, the introduction of a new accounting standard based on internationally accepted accounting principles was not considered too difficult for them to accept. Moreover, the presence of two Thai representatives working on the steering committee encouraged their acceptance of the proposed new standard. IAS 41 will totally change current accounting practice. To apply this standard effectively, the standard setter must provide a mechanism to facilitate the measurement of fair value. Factors mentioned in sections 8.4.3 and 8.5.3 may assist in the preparation stage of incorporating IAS 41 and promote acceptance from interest groups.

CHAPTER 9

9. Perceptions of Incorporating IASs in Thai Accounting Standards: Questionnaire Investigation

9.1 Introduction

The purpose of this chapter is to contribute to the research objectives by using a questionnaire survey to gain a better understanding of the adoption of IASs in Thailand. This chapter reports the perceptions of respondents on general issues of financial reports prepared in compliance with the current TASs and on particular issues of adopting IAS 41. This may help evaluate the relevance of IASs to Thailand, particularly IAS 41. This chapter also discusses the perceptions of respondents towards factors that may be influential in the development of TASs, problems associated with the implementation of TASs adopted from IASs and possible problems in adopting IAS 41 in Thailand. The questionnaire study mainly focuses on issues related to the adoption of fair value measurement and accounting disclosure because fair value is the main accounting concept of IAS 41.

This chapter is organised as follows. Section 9.2 outlines the objectives of this chapter, followed by 9.3 which provides background information on the questionnaire. Sections 9.4 to 9.7 present the results from the questionnaire survey and are organised according to the research questions to be answered in this chapter. Finally, a summary of the chapter's content and conclusion drawn are presented in section 9.8.

9.2 Objectives of this chapter

The questionnaire survey was conducted to explore issues related to respondents' perceptions of general issues related to the adoption of IASs in Thailand and particular issues associated with adopting IAS 41 in Thailand. Table 9-1 outlines the objectives of this chapter in relation to the research questions and sections located in this chapter.

Objectives	Questions	Chapter sections
TO ₁	TQ ₁ , TQ ₃	9.4, 9.5
TO ₂	TQ_2, TQ_3, TQ_4	9.4, 9.6
AO ₁	AQ1	9.7
AO ₂	AQ_2	9.7
AO ₃	AQ ₃	9.7

To help answer the research questions, research hypotheses where prior expectations have been stated are presented in Table 9-2. Hypotheses for testing were developed by theoretical perspectives as described in chapter 5. Theoretical implications are discussed in chapter 10 where the findings of the various chapters are brought together.

Table 9-2: Testing hypotheses where prior expectations have been stated

RQ	Testing hypotheses	Section covered
TQ ₁	H ₅ : IASs help Thailand to improve the quality of financial reporting.	9.5.3
TQ ₂	H ₆ The parties interested in TASs will lobby based on their self-interest.	9.7.3.3
TQ ₂	H ₇ : TASs should be based on IASs with some modifications as a result of:	9.5.3
	a) level of economic development	9.6.5
	b) level of capital market development	
	c) level of education	
	d) culture	
TQ ₂	H_8 : a) current accounting practice and b) economic factors influence the extent of adopting IASs in Thailand.	9.7.2.4
TQ ₃	H_{9a} : Thailand moves towards IASs because of	9.4.4
- 23	a) moving towards global capital markets	
	b) increase in the credibility of financial reporting	
	c) facilitating foreign investment	
	d) influence from international organisations	
TQ ₃	H _{9h} : Thailand moves towards IASs rather than US GAAP because an IAS is:	9.4.2
	a) more flexible	
Í	b) more neutral	
	c) an internationally accepted accounting principle	
TQ ₄	H ₁₀ : The development of	9.5.3
	a) accounting profession	9.6.3
	b) accounting education	9.6.5
	c) accounting regulation and enforcement	
	d) culture factors	
	are obstacles to incorporating and implementing modified IASs in Thailand.	

Table 9-3 details exploratory questions with no prior expectation that are explored in this chapter.

RQ	Question	Section covered
AQ ₁	How relevant is IAS 41 to Thailand?	9.7.4
AQ ₂	What is the attitude to changing current accounting practice in agriculture in Thailand?	9.7.4
AQ ₃	What factors influence the extent of adopting IAS 41 in Thailand?	9.7.4

Table 9-3: Research questions with no prior expectations

9.3 Background information on the questionnaire survey

As explained in chapter 5, section 5.4.3.1, there is one set of questions, modified to suit each group of respondents. The questions focus on issues associated with the adoption of IAS 41 in Thailand.

Appendix 9A shows respondents' answers to each question (see questions in Appendix 5A). This section reports the results of the questionnaire survey and is organised according to the research questions to be answered. The responses were collected and analysed statistically. Answers were grouped by type of respondent. The results were compared between groups of respondents. Appendix 9B shows the results of using a two-sample *t*-test and a Mann-Whitney test to determine whether differences between the groups were statistically significant at a 5% level of significance. Any significant differences are indicated in the final column of the tables and discussed. The discussion also focuses on observed differences in the distribution of responses even when statistical analysis did not indicate significant differences.

Appendix 9C provides information about respondents' characteristics. Appendix 9D shows respondents' answers, indicating their participation in the Thai accounting standard-setting process. These appendices are used for discussion of the findings in each section.

9.4 Factors influencing adopting IASs in Thailand

Tables 9-4A, 9-4B and 9-4C present answers to questions designed to help investigate factors driving Thailand towards adopting IASs (TQ₃).

 Table 9-4A: International factors driving Thailand towards adopting IASs (1)

itee.O	Ó	Overall re	respo	nses	<u>بد</u>	inanc	Financial Analysts (1)	alysts	Ξ	Agr	cultur	Agricultural companies (nanie	s (2)	Other	r lister	f com	Janiec	e	1	Evternol	A 11.41.4	1	
Cucstions	ŀ	ļ		ŀ					ļ											1			- SID	-
,	z	(1)	(2)	(?)	0	z	Ξ	<u>6</u>	6	0	z	Ξ	2	3	0	z	Ξ	(2)	e	c	z		Ē	ĉ
1.Do you believe international									_							t				7	:		3	
influences have played a major																		_						
Irole in the development of								_												_				
TASs?	47	38	7	7	10	ž	~~~~	٠ 	-	8	•	•	<	_	ť									_
			<u> </u>	•	;	2	-	•		5	•	•	2	>	3	~	•	-	_	GII 112	17	16	0	-
				ż	- number o		f respond	Idents	- (1)	(1) - yes. (2) - no. and (3) - 1 do not know	2) – UC	and i	- - -	do no	t know		1	1	1	1				
											1													

Table 9-4B: International factors driving Thailand towards adopting IASs (2)

Onestions	ð	Overall r	responses	nses	Ē	nanc	ial Ar	Financial Analysts (1)	Ξ	Agr	icultu	Iral co	Agricultural companies (2)	:s (2)		r list	Other listed companies (3)	npanie	es (3)		terna	l Andi	External Auditors (4)		Γ
	z	Х	Med	SD	0	z	×	Med	SD	0	z	×	Med	18	T	z	×	Med	5	Ľ	N	×	Ned X	5	Sig.
2. Level of agreement: If you believe international influences															1					1		:		3	
have played a major role.																	_								
2.1 Role of IASs in promoting																									
harmonisation of financial									_																(2.4)
reporting	Ξ	161	~	\$56	556 G12 1	3	1 67	2	577	G10 1	*	188	3	354	G10 1	9	1 83	2	.408	G12.1	16	1.38	1	619.	;*
2.2 Multinational corporations	34	16.1	7	570	570 G12 2	4	1.50	15	577	G10 2	8	2 13	7	.354	G10 2	•	1.83	2	.408	G12.2	2	1.94	6	89.	
2.3 Acceptance of IASs by				_		_					L													T	
international lenders	30	2 07	7	69	691 G12.3		4 1.75	۲.	.957	.957 GI0 3	9	2 00	7	8	G10.3	و	2.00	2	80.	G12.3	14	2.21	2	893	n/a
2.4 Acceptance of IASs by						_	L				_	_			L						L	1	T	T	
global capital markets	33	1.82	2	.584	G12 4	4	2.25	7	1.258	G10.4		1.88	2	354	G10.4	و	1.67	2	.516	.516 G12.4 15	15	1.73	2	.458	1
2.5 Pressure from international											Ļ										Ĺ	Ī	T	T	
organisations	5	2.42	7	.867	.867 G12.5	s	2.40	7	894	G10 5	5	2.50	7	1.225	G10.5	9	2.00	2	000	.000 G12.5 15		2.13	7	.743	1
2.6 Accounting educational											L_												ſ		1
program based on US	32	2.16	7	.574	.574 G12.6		5 2.20	7	1.304	1.304 G10.6	5 7	2.00	14	000.	G10.6	6	2.00	2	000	.000 G12.6 16	16	2.56	2	.892	(1
accounting concept and practice																									*
		- -	stron	g desi	rable,	2 = 1	desira	ble, 3	2 2	influe	nce, 4	pun =	= strong desirable, $2 =$ desirable, $3 -$ no influence, $4 =$ undesirable, and $5 =$ strong undesirable	le, and	15 = s	trong	unde	sirable]	1	1	1	Γ
			ı Z	unu	ber o	f resp	onde	nts, X	щ Ш	an, M	[ed =]	mediaı	N - number of respondents, X = mean, Med = median, and SD = standard deviation	SD = 5	standa	rd de	viatio	E							
(*) indicates mean/median distribution of responses between groups is statistically significant at the 5% level (either a two-sample t-test or a Mann-Whitney rest)	n distr	ibutic	Jo uc	respo	nses t	Jetwe	cn gr	Sauo	s stati	sticall	v sign	nifican	t at the	5% 1	evel (e	sither	a two	-samn	le t-te	st or a	Man	n-Wh	itnev t	est)	
		ĺ																							

Table 9-4C: Thai local factors influencing the development of TASs based mainly on

IASs

Outertion	Oven	Overall responses	onses		ncial A	Analyst	s (1)	Agricu	Itural	compar	Financial Analysts (1) Agricultural companies (2) Other listed companies (3) External Auditors (4)	Other	listed c	ompan	ies (3)	Exte	rnal A	uditors	(7)
Addstront	z	No	Yes (0	z	ν°	Yes	N No Yes O	z	°Z	N No I Yes O	c	z	Ŷ	N No Yes O	c	z	N No Yes	Yes.
3. Which of the following internal																/		2	
influenced do you think has																			
influences the development of TASs?														_					
3.1 Local companies' influences	47	47 22	25	G13.1	15	12	m	25 GI3.1 15 12 3 GI1.1	×	7	9	G11.1	7	ñ	4	G13.1	17	Ś	12
3.2 Local users' needs	47	19	28	G13.2	15	4		47 19 28 GI3.2 15 14 1 GI1.2 8	∞	•	~	G11.2 7	-		7 G13.2 17	G13.2	17		1
				ľ]]				'		,					;	,	
			z	= numb	er of ru	puodsa	ents, (i	N = number of respondents, $(1) = yes$, $(2) = no response$	5 <u>, (</u> 2) =	no res	oonse								
										ĺ									1

9.4.1 International factors

Table 9-4A shows that all groups of respondents strongly agreed on average that international influences have played a major role in the development of TASs. Individually, five out of 15 financial analysts, one of eight other listed companies, and one of 17 auditors who returned the questionnaire indicated they did not know whether international influences played a major role.

Respondents were also asked to evaluate their level of agreement with factors influencing the development of TASs (see Table 9-4B). Although eight out of 15 financial analysts believed there was an international influence on the development of TASs (Table 9-4A), only a few could indicate the extent of the influence but agreed that all factors mentioned had played a major role in the development. A possible explanation is that these financial analysts may not have had sufficient understanding of the development of TASs and IASs so could not identify the influential international factors or the extent of the influence, or else there were other factors not mentioned. Moreover, Appendix 9C shows that only two financial analysts had an educational background in accounting. All groups of respondents' answers to the questions (see Table 9-4B) were below 3.0 in mean score, indicating that all groups of respondents agreed on average that the role of IASs in harmonisation of financial reporting, multinational corporations, acceptance of IASs by global capital markets, pressures from international organisations, and accounting educational programme, had influenced the development of TASs. Table 9.4B shows the relative importance of different factors. Harmonisation has a relatively low mean score from all respondents. Influence of international organisation has a relatively high mean score.

9.4.2 Perceived relevance of IASs rather than US GAAP

Respondents were also asked which set of accounting standards they would prefer Thailand to adopt. All respondent groups preferred to adopt IASs, except eight financial analysts who did not give any answers. Thirty-five of 39 respondents indicated that IASs were considered internationally accepted accounting principles. Others indicated that IASs were more neutral and could be localised to any country's accounting environment. Respondents added that although they preferred Thailand to adopt IASs, US GAAP were also considered to be very helpful, because US GAAP have provided some materials to assist understanding of accounting principles, such as guidelines, interpretation, and US textbooks. This finding supports H_{9b} : that Thailand moves towards IASs rather than US GAAP because IASs are more neutral and perceived as internationally accepted accounting principles.

Overall, responses show that the role of IASs in harmonisation of financial reporting was considered most influential. However, financial analysts evaluated multinational corporations as being the most influential, possibly because they had experienced using multinational companies' financial reports and found that accounting practices among countries were varied. An obstacle for multinational corporations is the different accounting principles across countries. Multinational corporations may therefore drive harmonisation of accounting standards. Multinational corporations seemed to be the most relevant factor with which financial analysts were familiar, perhaps explaining why financial analysts expressed a higher level of agreement with this factor than other factors.

9.4.3 Statistical analysis

A Mann-Whitney test and a two-sample *t*-test (see Table 9-4B) show the distribution of responses between agricultural companies and external auditors to be significantly different for the role of IASs in harmonisation of financial reporting (question 2.1). Whereas only one of eight agricultural companies (A2, G10.1) selected "strongly desirable" regarding the role of IASs in harmonisation, 11 of 16 (A4, G12.1) external auditors selected it. This may be because external auditors who had worked for Big Five firms understood the roles of harmonisation more than accountants who worked for local companies.

A two-sample *t*-test also shows that the distribution of responses between agricultural and other listed companies, and external auditors regarding influences of accounting programmes based on US textbooks and materials significantly differed (question 2.6). This indicates that agricultural and other listed companies considered the influences of US accounting stronger than did external auditors. All agricultural

companies and all other listed companies selected either 'desirable influence' or 'strongly desirable influence', while of 16 external auditors, 11 chose "desirable influence" (A4, G12.6), one selected "no influence", and the rest chose "undesirable influence". Four auditors believed that Thai accounting education influenced by the US accounting programme had a negative influence on TASs, which are adapted from IASs. Two of those who had a negative attitude towards US accounting influence were partners in Big Five firms, while the other two were senior managers with extensive work experience in accounting and auditing. As discussed in chapter 3, the Thai accounting programme is mainly based on US textbooks. US accounting practices affect people's attitudes towards adopting IASs, and may have led to difficulties in adopting IASs in the past which introduced a different concept, such as fair value accounting.

9.4.4 Comments

Overall, international factors were perceived as influential by all groups of respondents although some financial analysts could not answer more detailed questions focusing on identifying international influential factors. Particularly, respondents perceived that the most important factor driving Thailand towards adopting IASs was the role of IASs in promoting harmonisation of financial reporting. Acceptance of IASs by global capital markets, multinational corporations, and pressures from international organisations also influenced the development of TASs and Thailand's move towards adopting IASs. These findings support H_{9a} : that harmonisation of accounting standards, moving towards global capital market, and pressure from international organisations were perceived as moving Thailand towards adopting IASs. Section 9.4.2 indicated that IASs were viewed as more neutral and representing internationally accepted accounting principles. In contrast, internal factors were seldom considered influential or even mentioned by financial analysts. Financial analysts, as users of financial statements, and agricultural companies and other listed companies as preparers, did not accept their needs might have influenced the development of TASs. These internal factors may affect the incorporation of IASs in TASs. Moreover, the US influence was perceived as influential on adopting IASs in Thailand as a result of the Thai accounting educational programme based on US textbooks and training.

9.5 Relevance of IASs to Thailand

In order to help answer TQ_1 concerning the relevance of IASs to Thailand, all groups of respondents were asked questions as presented in Tables 9-5A and 9-5B.

9.5.1 Discussion of findings

Table 9-5A shows that all agricultural companies, all other listed companies, and 16 out of 17 external auditors were aware that TASs incorporated IASs, while only seven of 15 financial analysts were aware of this. This may be because accounting standards did not affect their work directly.

Moreover, seven of eight agricultural companies, all other listed companies, and 10 of 12 external auditors (see Table 9-5A) were dissatisfied with current TASs, while only six of 15 financial analysts were dissatisfied. The majority of financial analysts disagreed with opinions of other groups of respondents. This may be because financial analysts' work did not need to comply with the rules of TASs so they had different views on this issue. As long as they have no difficulties in using accounting information, despite their limited accounting knowledge, they will maintain a positive attitude towards TASs. It is possible that financial analysts obtain a lot of information not only from companies' financial reports but also from form 56-1, the disclosure required by the SET (chapter 3). As discussed in chapter 3, this government agency has attempted to help investors obtain information for making investment decisions because this will help develop the Thai capital market. This possibly explains why financial analysts were generally satisfied with current TASs and their development. Some respondents explained why they were satisfied or dissatisfied with current TASs. These reasons are presented in Table 9-5C.

9-5A: Relevance of TASs adapted from IASs	Ξ
A: Relevance of TASs ada	d from L/
Table	able 9-5A: Relevance of TASs ada

L

	Overall	all resp	responses	Fina	ncial A	Financial Analysts (1)		Agricu	ltural c	Agricultural companies (2) Other listed companies (3)	es (2)	Other 1	isted c	ompani	es (3)	External Auditors (4)	mal Au	ditors ((
Question	z	No	Yes	0	z	No	Yes	0	z	°N	Yes	0	z	ů	Yes	0	z	No	Yes
1. Are you aware that Thai accounting																-			
standards incorporate IASs?	47	6	38	38 G14 15	15	••	7	G12	80	0	80	G12	7	0	7	G14	17	-	16
2. Are you satisfied with current TASs? 42	42	30	12	G10	15	9	6	ő	••	2	-	ő	7	-	0	G10	12	2	7
3. Should Thailand adopt all IASs?	44	27	17	GI6	12	3	6	G14	∞	7	-	GI4	7	7	0	G16	17	10	7
				N=1	umber	N = number of respondents, (1) = yes, (2) = no	ondents	; (1) =	yes, (2) = no									

Table 9-5B: Relevance of TASs adapted from IASs (2)

External Auditors (4) c:	X Med. SD ^{NB.}	umber of respondents, X = mean, Med. = median, and SD = standard deviation proups of the respondents is statistically different at the 5% level (either a Two-Sample t-test or a Mann-Whitney test)	(1,4)	2 .529		4 2 .659 -				1	5 2 .931 -					n/a	n/a	n/a	n/a	n/a	n/a	
nal A		1 Man		1.82		1.94					7 2.35											
Exter	v V	st or a	 	G15 17		G18a 17					89											
		le t-te		.577 GI		.690 GI				1	.690 G18b 17											
Agricultural companies (2) Other listed companies (3)	X Med. SD	Samp		2 5		2 .6					2 .6						le					
ompa	Ň	tion Two-										gree					Not applicable					
sted c	X Z	devia her a		7 2.00		7 1.86				-	7 1.86	disag					ot app					
ther li	40	ndard el (cit		GI3		Gl6a 7	-					3 = indifferent, $4 =$ disagree, and $5 =$ strongly disagree					z					
(2)	9	= star % lev		.535 G		.354 GI					.354 G16b	5 = str										1
unies (X Med. SD	d SD the 5		2 .5		2					2 U	and 2										
somps	M	an, an ent at				2.13					2.13	agree,										
tural o	^ Z	medi		8 2.00		8	_				8 2.	= dis										'
gricul	0	led. = callv		GI3		GI6a	$\left \right $					ent, 4										
	Q	an, M statisti		.688 G		603 G					.577 G16b	differ				.726	.616	669	877	.852	.768	
sts (1)	led. S	= me Its is s		<u>و</u>		5	-				2	3 = in				5	2	9. 9.	3; 3;	2.5	3 .	
Financial analysts (1)	X Med. SD	N = number of respondents, $X = mean$, $Med. = median$, and $SD = standard deviation etween groups of the respondents is statistically different at the 5% level (either a Two$		2.45		2.00					2.17	gree,				2.29	2.07	2.79	2.54	2.57 2	2.62	
ncial	N	onder e resp		11 2		12 2				_	12 2	2 = a				14 2	14 2	14 2	13 2	14 2	14 2	
Fina	0	f resp		GIS		G18a					GI8b	igree,				G5.1	G5.2	G5.3	G5.4	G5.5	G5.6	
s	SD	aber o groups		.575 (528 C					.668 C	trongly agree, 2 = agree,			_	.726 0	.616 0	0 669.	.877	.852 C	.768 0	
ponses				2							2	= stro				7	2		2	2.5	m	
Overall respon	X Med.	s betv		2.05		2.00				_	2.20	-				2.29	2.07	2.79	2.54	2.57	2.62	
Over	Z	ponse		43 2		44 2					44 2					14 2	14 2	14 2	13 2	14 2	14 2	
⊢		ofres			i i	_			 4 !							_						ļ
Outron	Austion	N = n (*) indicates distribution of responses between	4. Do you agree with Thai accounting standard-setting	policy based mainly on IASs?	5. In general, IASs are helpful to Thailand to improve the	quality of financial reporting.	6. Adopted IASs could help	use financial reports easier	since companies would have	with the formal guidance and	increase the comparability.		7. To evaluate qualitative	characteristics of financial	reports complied with TASs.	7.1 Understandability	7.2 Relevance	7.3 Reliability	7.4 Comparability	7.5 Consistency	7.6 Timeliness	

.

Table 9-5C: Re	easons for satisfacti	on/dissatisfaction	with TASs
----------------	-----------------------	--------------------	-----------

Reasons	Number of responses
Reasons for satisfaction	
• Based on IASs, TASs are internationally accepted accounting standards.	3
Companies' financial reports are more informative.	2
Reasons for dissatisfaction	
Difficulties in understanding or implementing TASs	12
 Need more explanations and examples 	6
Problems in interpretation	5
• Existing TASs do not cover all accounting transactions	3

On the question of whether Thailand should adopt all IASs, seven agricultural companies, all other listed companies, and nine of 12 financial analysts preferred not to adopt all IASs, while seven of 17 external auditors believed that Thailand should adopt all IASs. Some respondents provided reasons for their agreement or disagreement with the adoption of all IASs. Their responses are shown in Table 9-5D.

	Number of responses
Reasons for agreeing	
 Improve the quality of financial reporting 	12
 Harmonisation of accounting standards 	8
Increase comparability	6
Reasons for disagreeing	
• Their irrelevance to Thai economic condition	15
• Limitation of knowledge of Thai accountants	5
• Difficulties in practice	3

Financial analysts and external auditors believed that adopting IASs would help improve the quality of financial reporting, in particular increase comparability of financial reports across countries. One external auditor pointed out that the adoption of IASs would help companies which invest in other countries or are subsidiaries of foreign companies, to prepare financial reports. Two of the three financial analysts who did not agree with adopting all IASs had an educational background in accounting. They were probably aware of the difficulties in adopting some IASs and evaluated the effect on the reliability of financial reports. Some external auditors who agreed with the adoption of all IASs claimed they supported harmonisation of accounting standards.

Fifteen of 27 respondents who disagreed with the adoption of all IASs, pointed out that some IASs were not relevant to Thai economic conditions. Six of those were external auditors and the rest were accounting directors of agricultural and other listed companies. They mentioned that this issue had been a broad subject of discussion among people, particularly those who had experienced some difficulties after the Asian financial crisis. The Thai accounting standard setter adopted IASs relatively quickly. Many people complained that new TASs seemed like IASs in a Thai version but more rigorous. Some TASs had presented so many problems as discussed in chapter 3 that later most of them had been revised. Respondents believed that some IASs should not be adopted, such as accounting for change in price, and some other standards needed to be applied to Thai economic conditions. Standards should not be just translated from English into the Thai language but should also be localised to the Thai accounting environment. These findings were also found during interviews when some interviewees commented on TASs adapted from IASs. Other auditors mentioned limited accounting knowledge, whereas companies did not mention this reason. One agricultural and two other listed companies pointed to the difficulties in practice.

Towards the global economy and due to the growth in cross-border listings, the ICAAT announced Thai standard-setting policy based on IASs (ICAAT, 1999). Respondents were asked to indicate their level of satisfaction with Thai accounting standard-setting policy. As shown in Table 9-5B, financial analysts were neutral in their views of the standard-setting policy, while preparers and external auditors were satisfied. One possible interpretation for this is that financial analysts did not want to comment on the standard-setting policy. However, when asked the question from a different perspective, such as whether IASs were helpful to Thailand to improve the quality of financial reporting and whether adopting IASs could facilitate the use of financial reports and increase comparability, financial analysts group responded with a higher level of agreement. Other groups of respondents were on average satisfied with these issues. This suggests that generally all groups of respondents were aware of the relevance of IASs to Thailand. To question 5 (Table 9-5B) which asked respondents whether they thought IASs were helpful to Thailand to improve the quality of financial reporting, agricultural companies indicated the lowest level of

agreement. This was not a surprising result. If they had supported the helpfulness of IASs to Thailand they would, in turn, have been supporting the adoption of IAS 41 which would necessitate fundamental changes in current agricultural accounting practices. Thus, they withheld their support for the adoption of IASs.

To help assess the perception of users of the quality of financial reports prepared in compliance with TASs, financial analysts were asked to evaluate the qualitative characteristics of financial reports based on TASs (question 7, 9-5B). Other groups of respondents were not asked to answer items under question 7 because they were directly involved in preparing financial reports. Results shown in Table 9-5B suggested that on average financial analysts were satisfied that the quality of financial reports complied with TASs.

9.5.2 Statistical analysis

A Mann-Whitney test and a two-sample *t*-test show that the difference in the distribution of responses between financial analysts and external auditors is statistically significant with regard to Thai Standard setting policy based on IASs (see question 4, Table 9-5B). External auditors indicated more support than financial analysts. Six financial analysts selected "indifferent" while four did not reply. One possible interpretation is that because this question focused on Thai accounting standard setting policy financial analysts may not have wanted to criticise government policy. External auditors who worked for the Big Five firms seemed to follow their firms' policy to support the adoption of IASs.

9.5.3 Comments

Although respondents agreed that IASs helped to improve the quality of financial reporting, they pointed to some problems associated with current accounting standards, in particular related to understanding the accounting standards. The results suggest that users, preparers, and external auditors acknowledged the usefulness of IASs to Thailand but were aware of the difficulties. Although financial analysts showed that they were not all aware that TASs had incorporated IASs, they believed that IASs were helpful to Thailand to improve the quality of financial reporting. This finding supports H_5 : that IASs help Thailand to improve the quality of financial

reporting. Moreover, respondents perceived the role of IASs in promoting harmonisation of accounting standards and increasing comparability of financial reports across countries. However, they indicated difficulties in adopting IASs and applying TASs modified from IASs. Some IASs were perceived as irrelevant to Thai economic conditions. Other IASs needed to be modified to the Thai accounting environment. These issues may be an impediment to the harmonisation of accounting standards. The limited accounting knowledge of Thai accountants and difficulties in practice were also perceived to be factors influencing the extent of adopting IASs in Thailand. These findings pointed to problems of Thai accounting education and therefore partly support H_7 : that TASs should be based on IASs with some modifications as a result of the level of education. These findings also support H_{10} : that the development of the accounting profession and education is one of the obstacles to incorporating and implementing modified IASs in Thailand.

9.6 Factors influencing the extent of adopting IASs in Thailand

The previous section addressed some concerns about current TASs. The literature review and the results of interviews highlighted difficulties in implementing IASs in both developed and developing countries. The findings from interviews in chapter 7 revealed problems of incorporating IASs existed in Thailand. Perera (1989a) provided an indication of problems that harmonisation efforts are likely to encounter, particularly in developing countries. In order to investigate whether these problems were perceived to be difficulties in Thailand when TASs incorporated IASs, respondents were asked to evaluate factors influencing the extent of adopting IASs in Thailand (TQ_2).

9.6.1 Difficulties in using or preparing financial reports based on TASs

When asked about their experience of any difficulties in using or preparing accounting information based on TASs, 43 out of 47 respondents indicated "yes" and four of them responded "no" (see Table 9-6A). Subsequently, they were asked to indicate what difficulties there were. The majority of respondents (32/43) believed that lack of comprehension of technical words or technical issues in accounting standards made it difficult to prepare financial reports. The reason why some financial analysts agreed with this problem was they found it difficult sometimes to

understand what external auditors wrote in auditor reports. They were not familiar with accounting terms and sometimes they were too complicated to understand. Other groups of respondents suggested accounting standards needed more explanation or interpretation, otherwise they were very difficult to follow and people might interpret accounting statements in differently.

Lack of sufficient information also seemed to be a problem for financial analysts. Twelve out of 15 financial analysts indicated they found financial reports did not provide enough information for making financial decisions. However, they believed that the Office of the Securities Exchange of Thailand and the standard setter had made an effort to solve this problem. Four of 15 financial analysts referred to comparability of financial information as a difficulty in their work. Although companies were required to provide financial reports in line with TASs and the disclosure requirements of the SECT, problems of lack of sufficient information for making financial decisions were mentioned by respondents. Although all disclosure requirements might be met, the information provided seemed inadequate.

In addition, agricultural companies, other listed companies, and external auditors pointed to a lack of accounting standards on some issues. However, from Table 9-6A, six out of seven other listed companies did not consider lack of accounting standards on some issues presented them with a problem. This may be because they were not in a specific industry and existing accounting standards were adequate for financial reporting purposes, while there was no accounting standard covering accounting for the agricultural industry. External auditors may look at problems from a wider perspective due to their diverse groups of clients and therefore be more likely to find a lack of some accounting principle for a specific industry or other context.

Too many accounting requirements were considered as difficulties in preparing financial reports. All responding agricultural companies and other listed companies agreed there were too many accounting requirements, while eight of 13 external auditors also agreed. Some external auditors explained that sometimes too many items in financial reports confuse the readers of financial reports.

S N
TAS
, ith
ce w
danc
core
prepared in acc
ed i
par
s pre
orts
rep
cial
inan
of fi
sms
)qo
. Pr
P-6A
ole 5
Tat

	Overal	Local	Overall reconces	Fina	Financial Analysts	Anal	ysts	A	gricu	Agricultural)ther	Other listed		Exte	mal	External Auditors	tors
Questions		5	chellor		Ξ	(cor	npan	companies (2)		3	mpar	companies (3)	_		2	(4)	_
	z	No	Yes	0	z	ů	Yes	0	No No	°Z	Yes	0	z	, No	Yes	0	z	z	Yes
1.Do you experience any difficulties in using /preparing	47	4	۲P	6	15	-	ž	ē	•	-	0	1 0			r		1		2
	F	-	7	3	2	>	2	5		5	-	5	-	5	-	5	5	4	<u>.</u>
	u = Z	nmbe	N = number of respondents, (1) = yes, (2) = no	puod	ents, (= ([]	yes, (;	2) = no	_		ļ								
Difficulties in using or preparing financial reports.														-					
2.1 Comprehension of technical words or issues	47	15	32	Ē	15	7	~	G2 1	œ	m	Ś	G2.1	7	0	~	G2.1	17	Ś	12
2.2 Lack of enough information to make decision	15	3	12	G3.2	15	~	12	п/а	n/a	n/a	n a	n/a	n/a	n/a	n/a	n/a	na	ľ/a	n/a
2.3 Comparability of financial information	15	Ξ	4	G3 3	15	=	4	n/a	n/a	n/a	n a	n/a	n/a	n/a	n/a		n/a	n/a	n/a
2.4 Availability of accounting standards in some issues	32	17	15	n/a	n/a	n/a	n/a	G2 2	×	~	9	G2 2		9	1		17	6	~
2.5 Too many accounting requirements	32	5	23	n/a	n/a	n/a	n/a	G2 3	∞	0	~	G2.3	7	0	7	G2 3	1	6	∞
3. To solve such problems.										İ –						1	1	1	
3.1 Ask companies for additional information	15	8	7	G4 1	15	×	7	n/a	n/a	n/a	n a	n/a	n/a	n/a	n/a				
3.2 Consult the ICAAT	10	15	15	G4 2	15	15	0	- 63 10	~	9	5	3.1	7	6	-	0	ben-	Open-ended	q
3.3 Consult the Office of SECT	15	8	7	G4 3	15	~	2	n/a	n/a	n/a	na	r/a	n/a	n/a	n/a		dues .	questions	
3.4 Consult the company's auditor	15	0	15	n/a	n/a	n/a	n/a	G3 2	~	0	~	G3.2	~	0	~				
3.5 Consult the academic professor	15	Ξ	4	n/a	n/a	n/a	n/a n/a n/a	G3.3	8	7	-	G3.3	7	4	~				
Z		sr of	number of respondents, $(1) - yes$, $(2) = no response$	ents,	(1) -	yes,	(2) = 1	to resp	ouse										
												ľ							

Table 9-6B: Problems of TASs adapted from IASs

	Ó	/erall	Overall responses	ISes	Ë	nanci	ial ani	Financial analysts (1) Agricultural companies (2) Other listed companies (3) External Auditors (4))	Agric	ultur	al com	panie	s (2)	Other	liste	d com	anies	(2)	Ext	emal ,	Audito	ors (4)	ii ii	
Austroll	z	×	Med.	SD	X Med. SD Q N X Med. SD	z	×	Med	SD	0	z	×	Med.	SD	0	z	×	Med.	SD	0	z	X	fed S		olg.
4. Factors affect the												-		-											
reliability of Thai standards																-									
that have adapted IASs.																				_				(1,2)	(1,2) (1,.3)
4.1 Translation problems	45	1.67	-	.879	.879 G17.1 13 2.54 2 .877 G15.1 8 1.38 1 .518 G15.1 7 1 14 1 .378 G17.1 17 1.35 1	13	2.54	2	877	G15.1	ø	1.38	-	518	G15.1	7	1 14	_	378 0	1.7.1	17 1	35	1 .702		
4.2 Comprehension of																								(1,2)	1,2) (1,3)
technical terms	45	2.18	7	.684	.684 G17.2 13 2.00	13	2.00	7	.408	.408 G15.2 8 2.63	~		m	.518	G15.2	2	3 .518 GI5.2 7 2.71 3 .488 GI7.2 17 1.88	m	488 (317.2	17 1	88.	<u>با</u> 2	.781 (2,4) (3,4)	(, ,4)
4.3 Time constraints	45	45 2.09		.733	2 .733 G17.3 13 2.62 3 .650 G15.3 8 1.63 2 .744 G15.3 7 2.00 2 .577 G17.3 17 1.94 2 .659	<u> </u>	2.62	3	.650	G15.3	∞	1.63	2	.744	G15.3	~	2.00	. 7	577 0	317.3	17 1	.94	2 .6	- 65	
4.4 Lack of expertise	45	2.36		.857	857 G174 13 2.54 2 1.050 G154 8 2.25 2 707 G154 7 2.71 3 488 G174 17 2.12 2	1	2.54	2	1.050	G15.4	∞	2.25	2	.707	G15.4	7	2.71		488 (317.4	17 2	.12	2 .857		(3,4) *
				= str	I = strongly agree, 2 = agree, 3 = indifferent, 4 = disagree, and 5 = strongly disagree	lgree	, 2 = 5	agree,	3 = inc	liffere	nt, 4	= disa	gree, a	and 5	= stro	ngly	disagr	ee							
			~	v = nu	N = number of respondents, X = mean, Med = median, and SD = standard deviation	of res	ponde	ents, X	5 E E E	an, Ma	ed =	media	n, and	SD =	= stanc	lard (deviati	uo							
(*) indicates mean/median distribution of responses between respondent groups is statistically significant at the 5% level (either a two-Sample t-test or a Mann-Whitney test)	istrib	ution	of res	onse	s betwo	con re	spon	dent gr	i sdno	s stati:	stical	ly sign	ificar	it at th	ne 5%	leve	l (cith	sr a tw	<u>'o-Sai</u>	mple1	t-test	or a M	ann-W	hitney t	test)

	0 N	srall r	espoi	Overall responses	Fina	ncial	Anal	Financial Analysts (1)		gricul	tural (Comp;	anies	(2) 0	ther li	sted C	ompa	Agricultural Companies (2) Other listed Companies (3)		Extern	al Au	External Auditors (4)	(4)
Auesnons	z	<u> </u>	No	Yes	ø	Z	No		Yes (z	°2	Yes		0	z	å	Yes		-	z	No	Yes
 Enforcement under the Accounting Act 2000 	44		7	37	G19	12			6	G18	~~~~~~~~~~~~~~~~~~~~~~~~~~~~~~~~~~~~~~~	0	∞		G18	7	0	~	G20		17	4	13
						ŭ = Z	umbe	r of r	uodsa	= number of respondents, (1)		yes,	(2) = no	2									
	Õ	Overall responses	respo	nses		ancia	A né	Financial Analysts (1)	0	Apric	3ultura	al Con	nnani	(2) 50	Other	- lister	1 Com	Arricultural Companies (2) Other listed Companies (3)	(5)	Exte	mal /	External Auditors (4)	(4) S
Questions	z	×	X Med	SD	-	z	×	Med	SD	bo	z	×	Med	SD	0	z	X	Med	SD	0	z	X Med	dS b
2. Level of Agreement 2.1 The Office of Securities						ļ														/			
Exchange Commission of																							
Thailand has strictly monitored																							
listed companies for compliance	11	1 03	ç	787	787 6201		7 56	· ر	1014	1010	~	1 22	, 	354	610.1	r	02 1		199	1 125	1	1 88	203
with accounting standards.	7	CC.1	4	/0/.	070	_	00.7	7		212.1	•	1.00	7		212	_	1.29	- -		-+-			
2.2 Rigorous penal provisions of the SECT Act induce																							
companies to comply with																							
accounting standards.	41	3.17	3	616.	.919 G20.2	2 9	2.44	2	.527	G19.2	8	3.25	3	.707	G19.2	7	4.29	4	.756 0	G21.2	17 3.	3.06 3	.827
2.3 Imposition of reporting																							
requirements according to the																							
SECT Act is significantly																							
heavier than that of Ministry of																							
Commerce. Therefore, the		-																					
quality of financial reporting of																							
listed companies is higher than																				•			
that of non-listing companies.	42	1.93	7	.778	.778 G20.3	3 10	1.90	2	.876	G19.3	8	2.00	2	.756	G19.3	7	1.43	1	.535 0	G21.3	17 2.	2.12 2	.781
		"	= stro	ngly	agree,	2 = 5	agree,		ndiffe	srent,	4 = di	sagree	e, and	= strongly agree, $2 = agree$, $3 = indifferent$, $4 = disagree$, and $5 = strongly disagree$	rongly	/ disa	gree						
		Ż	= nun	N = number of	ofresi	respondents. X	nts.	= X	nean.	Med	= med	lian, a	nd SL	= mean. Med = median, and SD = standard deviation	ndard	devia	tion						

l enforcement
and
regulation
accounting regulation and e
Perceived
Table 9-6C:]

To solve these problems, financial analysts preferred to ask companies for more additional information or to consult the Office of the Securities Exchange of Thailand. From Table 9-6A, all responding agricultural companies and other listed companies chose to consult their auditors or consult the ICAAT. External auditors were asked the same question in open-ended form. They explained that their firms provided a training session for their customers for all new accounting standards or new accounting issues. These responses suggest external auditors play a major role in the implementation of accounting standards in Thailand because they work closely with companies. The external auditors could help communicate the accounting standards effectively to company accountants, while the Office of the Securities Exchange of Thailand could help financial analysts in terms of control over listed companies to ensure they comply with accounting standards and provide the disclosure requirements. Although the ICAAT was also mentioned as helping solve such problems, it did not work as closely with companies as the company auditor. The ICAAT may be asked for help in a case where there is an unresolved issue between the external auditor and the company accountants.

9.6.2 Factors affecting the reliability of TASs modified from IASs.

Table 9-6B presents the results of asking respondents to evaluate factors affecting the reliability of TASs modified from IASs. Overall results indicate that translation language problems were perceived to be the main difficulty with a mean rank of 1.67, followed by "time constraints", suggesting the ICAAT tried to issue the new accounting standards too soon, and "comprehension of technical terms in IASs". "Lack of expertise" was perceived to be the least important problem. However, there were some differences in the results between groups. A Mann-Whitney test and a two-sample *t*-test indicate significant differences between financial analysts and other groups of respondents with regard to translation problems, and between financial analysts and both groups of companies concerning the comprehension of technical terms. The major concern for agricultural companies, other listed companies, and external auditors was translation language problems, which affected understanding of the meaning of IASs. Some respondents explained that translation problems made TASs impose even stronger requirements than IASs. Financial

analysts considered comprehension of technical terms or technical issues as significant factors influencing reliability, while agricultural companies and other listed companies were almost neutral in their opinions on this issue, possibly because financial analysts' unfamiliarity.

9.6.3 Perceived accounting regulation and enforcement

The overall result shows respondents agreed the SECT strictly monitored listed companies for compliance with accounting standards (question 2, Table 9-6C). However, the financial analysts group was close to indifferent on this issue, possibly because the regulation did not apply to them and they were not satisfied with the quality of companies' financial reports. When asked whether the rigorous penalty provision by the SECT resulted in improved compliance with TASs, agricultural and other listed companies showed overall disagreement (q. 2.2, 9-6C). These companies were all listed companies so probably disagreed with the different treatment required for listed and non-listed companies. These companies wanted to be treated the same as non-listed companies. The stricter regulation may result in competitive disadvantage between listed and non-listed companies.

All respondent groups agreed that the imposition of reporting requirements by the SECT, which is heavier than that of the Ministry of Commerce, resulted in a higher quality of financial reporting by listed than non-listed companies (q. 2.3, 9-6C). This suggests the stock market regulator has played a major role in improving the quality of financial reporting of listed companies. However, this finding did not provide evidence that the accounting regulations required by the SECT were enforced effectively. As mentioned in 9.6.1, the financial analysts felt that financial reports did not provide sufficient information. External auditors indicated that companies provided less detailed information than expected by the user or regulator. This implied that an accounting enforcement problem might exist. Thus, this finding suggests that it is possible *that accounting regulation and enforcement is one of the obstacles to implementing TASs modified from IASs (H₁₀).*

9.6.4 Statistical analysis

A Mann-Whitney test showed the significant differences between other listed companies and external auditors regarding the effect of lack of expertise on the reliability of TASs (Table 9-6B). Five of seven other listed companies were neutral towards this issue while the other two expressed agreement with it (A3, G15.4). Seven of 17 external auditors were neutral and 10 agreed (A4, G17.4). Because external auditors were more active participants in setting TASs than other listed companies (see Appendix 9D), it is possible they were more aware this factor affected the reliability of TASs. On the other hand, other listed companies were not engaged in a specific industry, therefore did not need a specific accounting standard nor expertise to participate in the standard setting process, thus this did not consider lack of expertise important.

9.6.5 Comments

Overall, respondents agreed there were difficulties in using or preparing financial reports. They did not mention any other difficulties or factors affecting the reliability of TASs modified from IASs. Agricultural companies and other listed companies as preparers agreed that TASs included too many accounting requirements, while financial analysts indicated there was a lack of sufficient information for making decisions. One possible interpretation is that companies may be concerned about competitive disadvantage if they provide more information. These findings provide evidence to support H_7 : that cultural factors may affect the extent of adopting IASs and to support H_{10} : that cultural factors may be obstacles to incorporating and implementing modified IASs in Thailand. The findings also showed external auditors played a main role in solving problems of implementing TASs adapted from IASs. There were some significant differences in responses between groups concerning factors affecting the reliability of TASs. However, overall results indicated that all groups of respondents agreed that factors asked in the questionnaire affected the reliability of TASs adapted from IASs. These findings imply that these problems arose from the slow development of Thai accounting education. They may help Thai standard setters find an effective way to deal with each group of respondents' concerns since problems associated with accounting regulation and enforcement (9.6.3) were perceived as obstacle impeding development of Thai accounting. These findings help to answer TQ_4 .

9.7 Relevance of IAS 41 and factors influencing the extent of adopting IAS 41 in Thailand

In order to help evaluate the relevance of IAS 41 to Thailand and investigate the factors to be considered in adopting IAS 41, this section reports respondents' perceptions of current accounting practice for agriculture in Thailand in 9.7.1 and attitudes towards changing accounting practice in 9.7.2. It also examines the perceived importance of having accounting disclosure items required in IAS 41 or IASC E65 in 9.7.3. However, first of all, it is necessary to understand respondents' perceptions of current accounting practices for agriculture as reported in section 9.7.1. The results will help answer the research questions AQ_1 , AQ_2 and AQ_3 .

9.7.1 Views on current accounting practice for agriculture in Thailand

Each group of respondents was asked to indicate their views on current accounting practice for agriculture.

9.7.1.1 Financial Analysts

Quastians		Finar	ncial An	alysts	
Questions	Q	N	Mean	Med.	S.D.
1. Are you satisfied with the current accounting measurement of biological assets and agricultural produce?	 A1	12	2.92	3	.289
2. Are you satisfied with current accounting disclosure practice?	A2	12	2.75	3	.452
3. Please explain the difficulties in using financial reports (if any).	A3		<u> </u>		
4. Please explain how you obtain fair value information if the company does not apply fair value measurement or provide more information in the notes.	A4		pen-end	ed ques	stion
1 = strongly agree, 2 = agree, 3 = indifferent, 4 = disag	ree, and	5 = str	ongly d	isagree	

Firstly, the financial analysts were asked to indicate whether they were satisfied with the current accounting measurement of biological assets and agricultural produce (A_1) as well as whether they were satisfied with current accounting disclosure practice (A_2) . Financial analysts were close to being indifferent on average to current accounting measurement and disclosure. The open-ended question (A_3) asked respondents to explain any difficulties in using financial reports. An financial analyst stated, "Although, the company provided all required accounting information in line with the SECT requirements and accounting standards, information disclosed did not provide enough information. It seems that companies just disclose as required but in fact, the information is not informative." Six financial analysts claimed they never used agricultural companies' financial reports for conducting financial analysis because the agricultural company stocks were seldom of interest to investors and there was not a high volume of trading like that of other industries. The rest gave no answers.

In the last question (A₄), financial analysts were asked to explain how they obtained fair value information if the company did not apply fair value measurement or provide more information in the notes. Only one of them explained "*the market price is available in the central agriculture market but it might need to be adjusted to the quality of each agricultural product. However, of course, we cannot find the market value of biological assets.*" The rest of them did not answer this question, possibly because they may never have used market value information or they were not interested in the financial reports of agricultural companies. This may be because the agricultural sector in the SET has low liquidity and has only 2% share of total market capitalisation (see chapter 3, Figure 3-2).

9.7.1.2 Agricultural Companies

Seven of eight agricultural companies indicated they applied the cost method to measure biological assets and agricultural produce (A.2, A1.1). One respondent did not respond in section 2, *accounting for agriculture* because his company was a trading company not covered by the scope of the standard for agriculture.

To evaluate current accounting practice for agriculture as perceived by company accountants, respondents were asked to indicate the basis used for determining the cost of an asset. They explained that the actual cost incurred is accumulated to give the cost of agricultural produce until it is harvested. The cost incurred included the allocation of cost, such as cost of animal parents or trees in plantation. The cost is

allocated on the basis of expected productive life for trees or expected number of offspring for breeding animals.

When presented with an open-ended question about the use of fair value information, five respondents indicated they could obtain the market price of agricultural produce from the central trading agriculture market but not for all kinds or stages of biological assets. The other two companies indicated they did not use fair value information for any purposes.

Questions	Q	N	Answered by respondents
1. Accounting practice for land attached to biological assets related to agricultural activity.	A6	7	 Based on TAS 32: PPE and/or Based on Accounting standard for Investment in Property
2. Accounting for subsequent expenditure.	A7	7	- Charge to expense in P&L - Capitalise as the cost of an asset
3.1 Accounting for government grants without condition related to biological assets or agricultural produce.	A8	7	- None
3.2 Accounting for government grants with condition related to biological assets or agricultural produce.	A9	7	- None
4.1 How do you manage price risk or other risks?	A11	7	- Use commodity contracts to hedge risks from price volatility
4.2 How do you report risk management transactions?	A12	7	- Disclosure in the notes - Not at all
Q = question number in the	-		naire
$N = number of responses}$	nden	ts	

 Table 9-7B: Questions to agricultural companies on current accounting practice

All seven responding agricultural companies accounted for land related to agricultural activity based on TAS 32, *Accounting for Property, Plant, and Equipment.* Two indicated they might consider the accounting standard for investment in property if applicable.

Currently, all seven responding companies capitalised subsequent expenditure related to biological assets and amortised (A2, A7.2). Regarding accounting for government grants, respondents did not give any answers but four indicated they had never received any government grants.

Table 9-7C:Current accounting disclosure items

Current accounting disclosure items	No. of respondents
Accounting valuation methods (A10.1)	7
• Details of biological assets e.g. type, quantity, duration of life, nature	7
of agricultural activity (A10.2)	
 Depreciation method used (A10.3) 	5
• The useful lives or the depreciation rates used (A10.4)	5
• The gross carrying amount and the accumulated depreciation of biological assets at the beginning and the end of the period. (A10.5)	4
• The existence and carrying amounts of biological assets whose title is restricted, and carrying amounts of biological assets pledged as securities for liabilities. (A10.6)	2

To manage price risk, five of seven respondents indicated they used commodity contracts to hedge risks from price volatility. However, they did not present or disclose these transactions in financial statements. A possible explanation is that they viewed this kind of information as sensitive information and kept it confidential, otherwise, they might lose competitive advantage.

For current accounting disclosure, all companies disclosed the accounting policy on valuation method (A2, A10.1). Of seven, one respondent indicated that his company only disclosed type of agricultural assets but did not disclose the quantity, duration of life, or nature of agricultural activity (A2, A10.2). Five of them revealed the depreciation method used and useful lives or the depreciation rates used (A2, A10.3). Four disclosed the gross amount and the accumulated depreciation of biological assets at the beginning and the end of the period (A2, A10.5). Only two companies indicated they disclosed the existence and carrying amounts of biological assets whose title is restricted, and carrying amounts of biological assets pledged as securities for liabilities (A2, A10.6). For other disclosure items such as commitments, forward contracts, risks, or agricultural land valuation method, there was no indication of disclosure by any company.

When asked about problems in practice if IAS 41 is adopted in Thailand (A2, A16), one respondent thought fair value more difficult to understand than the cost method. Other respondents strongly believed there would be problems in practice using fair value measurement. One company respondent stated, *'biological assets have a wide range of age and quality and it is very difficult to determine fair value. In particular, there is no selling or buying in some stages of growth.'*

9.7.1.3 External auditors

Fifteen external auditors indicated that all of their clients used the cost method to value biological assets and agricultural produce, while two indicated the measurement at lower of cost or net realisable value (A4, A.1). This was followed by an open-ended question asking which accounting method they perceived as most relevant to Thailand (A4, A.2). Ten out of 17 believed fair value to be the most relevant measurement method because it best reflected the real value of the asset at the point of time. Four respondents favoured the cost method because fair value was difficult to find and the cost method was more objective. The other three respondents did not answer.

Questions		Ext	ernal au	ditors	
Questions	Q	N	Mean	Med	SD
1. Cost incurred on biological assets can be reasonably and reliably allocated.	A3	14	2.57	2	.852
2. Information about fair value of biological assets and agricultural produce is necessary to make business decisions.	A4	16	1.88	2	.500
3. Please explain the difficulties in auditing financial reports (if any).	A6	Oj	pen-end	ed ques	stion
1 = strongly agree, 2 = agree, 3 = indifferent, 4 = disagree	ee, and	5 = str	ongly di	isagree	
Q = question number in the question	onnaire				
N = number of respondents, $X =$ mean, Med = median,	and SD	= stan	dard de	viation	

Table 9-7D: Questions to external auditors about current accounting practice

Table 9-7D shows the answers concerning current accounting practice. Three respondents disagreed that cost incurred on biological assets could be reasonably and reliably allocated and two selected 'indifferent'. These findings suggest auditors questioned the cost allocation method, while all external auditors agreed that fair value of biological assets and agricultural produce was necessary to make business management decisions. Subsequently, external auditors were asked to explain their difficulties in auditing the financial reports of agricultural companies (if any). Table 9-7E presents the list of difficulties mentioned by external auditors.

 Table 9-7E: Difficulties in auditing financial reports of agricultural companies according to external auditors

Difficulties	Number of responses
Cost allocation	8
• Fair value information	4
Limited disclosure	3

The cost allocation problem was most frequently mentioned by external auditors. Eight mentioned the issue of the reliability of the cost allocation method. Although companies were currently allowed to use the cost method, they had to present the asset at cost less any impairment. Fair value information was considered important and as helping to evaluate the impairment losses of assets. But, in Thailand, fair value information is not easy to obtain, particularly for biological assets. Moreover, three external auditors indicated that companies avoided disclosure of some relevant information. One auditor gave an example of a company that did not disclose the amount of forward contracts and contract prices in the notes. When asked to disclose additionally, the company only disclosed the percentage of company sales carried out by forward contract. It did not provide as much information as expected.

9.7.1.4 Comments

The findings show that current accounting measurement for biological assets and agricultural produce was based on cost measurement. However, respondents, except agricultural companies, considered fair value measurement could provide more useful information. Although respondents showed awareness of the usefulness of fair value, they showed some concerns about the lack of fair value information in Thailand. Moreover, the reliability of fair value was questioned. For current accounting disclosure, companies did not provide as much information as was required by IAS 41. Companies believed some information should be kept confidential, while external auditors tried to encourage companies to disclose more information. Companies had concerns about competitive disadvantage. Financial analysts were neutral to current accounting measurement and disclosure because financial reports of agricultural companies were infrequently used by them.

9.7.2 Attitudes towards changing from current accounting practice

Respondents were asked to indicate their level of agreement on issues related to adopting IAS 41 in Thailand and accounting principles for agriculture based on the content of IASC E65 and IAS 41. Respondents in other listed companies were not asked to answer these questions because they were not in the agricultural business and it was not considered useful to ask them about these issues. Instead, other listed companies were asked to indicate their comments on general issues relating to fair value accounting. Table 9-7F presents the results. The discussion in this section includes the results of statistical tests of differences between groups of respondents.

9.7.2.1 Question 1: can an agricultural asset be valued reliably at fair value on a consistent basis at regular reporting dates?

Only seven of eight responding agricultural companies provided answers to questions in section 2: *accounting for agriculture* because one company, a company trading agricultural products, was not under the scope of this standard. The overall response to this question was virtually neutral (see Table 9-7F). A Mann-Whitney test and a two-sample *t*-test revealed significant differences in the distribution of responses between financial analysts and agricultural companies on this issue. The responses of agricultural companies showed they did not agree that an agricultural asset could be valued at fair value consistently, with a mean score of 3.57 and a median score of 4.0. Four of them disagreed, two were neutral, and one agreed. The majority of financial analysts were neutral because they could see the usefulness of fair valuation at the reporting date but they may be doubtful as to the reliability and availability of fair value. Although the statistical tests did not show a significant difference between the financial analysts group and the external auditors group, it was found that two external auditors disagreed with this issue, implying they were also aware of the problems.

9.7.2.2 Question 2: For financial reporting to investors and creditors, all biological assets and agricultural produce should be measured at fair value.

The overall result showed an average tendency towards 'agree' with a mean score of 2.41 and a median score of 2.0. A Mann-Whitney test and a two-sample *t*-test indicated the distribution of responses between the agricultural companies group and financial analysts as well as between agricultural companies and external auditors significantly differed. Agricultural companies disagreed with a mean score of 3.43 and a median score of 4.0. Four agricultural companies did not agree with using fair value measurement.

9.7.2.3 Question 3: Respondents' level of agreement on accounting principles based on the contents of IASC E65 and IAS 41

Financial analysts showed indifference or agreement with the proposed accounting principles except for issues relating to requirements for providing more useful information (question 3.10), to which they agreed with a higher mean score (1.83). Most of the financial analysts group's answers were "indifferent". One possible interpretation may be that most financial analysts had not majored in accounting so did not want to comment on accounting principles. They were likely to support a proposal that could lead to providing more relevant information for making investment decisions.

Although agricultural companies agreed with cost measurement (questions 3.1 and 3.2) with mean scores of 1.86 and 2.29, respectively and median scores of 2.0, 2.0, respectively, findings derived from other two questions (questions 3.3 and 3.4) focusing on the relevance of fair value measurement showed they did not disagree with fair value measurement. This suggests they acknowledged the relevance of fair value but did not want to accept it because, in answers to open-ended questions, they expressed concern about difficulties in providing financial reports in compliance with fair value measurement. In addition, they disagreed that measures of cost of biological assets were of questionable reliability and usefulness because of cost allocation problems.

A Mann-Whitney test and a two-sample *t*-test indicated that the distribution of responses between agricultural companies and external auditors significantly differed for question 3.5. Five agricultural companies disagreed and two were indifferent (A2, A14.5), whereas nine external auditors agreed, one was indifferent and six disagreed (A4, A8.5). The result suggests that current accounting practices of agricultural companies allowed them to recognise revenue as every stage of natural growth in the profit and loss. Therefore, it would be unacceptable to report the change in biological assets in equity until harvest since this would delay revenue recognition. However, some external auditors who agreed with reporting change in equity may have had concerns about the reliability of fair value measurement so thought it would be better to report the change in equity after harvest.

	Overa N	all res	Overall responses N X Med SD		ancia	l analy	Financial analysts (1 0 N X Mcd		Agricultural companies (2) O N N X Med SD	tural o	compa X M	med S		Other listed companies (3)	Ext	External Auditors (4)	Audite v h	litors (4)	Sig.
		1	; 		:		7711	3	Ť	+-		_	+-		>	2	<u>-</u> <		
34 2.91			3 .753	3 A5	==	2.73	ς.	.467	A13	7	3.57	4 ;	976		A7	16	2.75	ين 	683 (1,2)
							_		<u>+</u>	-			1						
34 2.41 2		~ ~	.892	2 A8	10	2.20	5	.789	A18	7 3.	3.43	4	.787		AII	17	2.12		.697 (1,2) (2,4)
												<u> </u>	(•					
28 2.18 2			2 .772	'2 A6.1	5	2.80	~	.837	A14.1		1.86	2	.378 Q	Questions about fair value	A8.1	16	1.94	2 .6	- 089.
29 2.38		· •	2 .820	0 A6.2	9	2.67	2.5	.816	A14.2	7 2	2.29	7	.488	accounting in general.	A8.2	19	2.31	2 9	.946 -
30 2.67	67	• •	2 .922	2 A6.3	٢	2.71	3	.756	A14.3	7 2	2.71	с. е	.756		A8.3	16	2.63	3 1.0	1.088 -
30 2.57	-+	· • • [2 .728	8 A6.4	2	2.29	2	.756	A14.4	7 2	2.57	3	.535		A8.4	16	2.69	2.5 .79	- 193 -
29 2.97	_		2 1.180	80 A6.5	9	2.83	2.5	1.169	A14.5	7 3.	3.86	4 .(.690		A8.5	16	2.63	2 1.2	1.204 (2,4) *
30 3.03			3 .964	4 A6.6	2	2.29	2	.488	A14.6	7 4	4.14	4	.378		A8.6	16	2.88	ق	.885 (1,2)(1,4) *
31 2.26			2 .930	0 A6.7	∞	2.25	2	1.035	A14.7	7 2.	2.29	2 2	.951		A8.7	16	2.25	2 .931	31 -
31 2.03	03	• •	2 .752	i2 A6.8	8	2.25	2	.463	A14.8	7 1.	1.57	2	.535		A8.8	16	2.13	2 .8	.885 (1,2) *
27 2.67	_	· • • •	2 .877	7 A6.9	4	3.00	3	.816	A14.9	7 2.	2.57	3 .5	.976		A8.9	16	2.63	2 .8	- 885
29 2.31		• •	2 .806	06 A6.10	9	1.83	2	.753 /	A14.10	7 2	2.14	2 .(069.		A8.10	16	2.56	2 .8	- 814
31 2.45		· •	2 995	5 A6.11	8	2.38	2	.916	A14.11	7 2.	2.43	2 1.	1.134		A8.11	16	2.50	2 1.0	1.033 -
25 2.04			2 .676	6 A6.12a	4	2.75	3	<u>-500 A</u>	A14.12a	6 2	2.17	2	.753		A8.12a	15	1.80	2 .5(.561 (1,4) *
25 2.12			2 .781	31 A6.12b	4	2.75	3	.500 A	A14.12b	6 2	2.17	2 3	.753		A8.12b	15	1.93	2 .79	.799 (1,4)*
ale 1-5: Le	5: Le		ivel o	fagreeme	nt, 1 -	= stroi	ngly a	gree, 2	= agree,	3 =	indiff	erent,	4 = d	Scale 1-5: Level of agreement, 1 = strongly agree, 2 = agree, 3 = indifferent, 4 = disagree, and 5 = strongly disagree	disagre	se			
resnonse	nse	Ū.	- vi hetwe	= number (or res of th	ponut e resn	ents, A Anden	te is str	an, Meu atisticall	- 11 - 11 - 11	ecian, Ferent	and a	20 = 20 5 % 1	N = number of respondents, X = mean, Med = median, and SU = standard deviation (*) indicates distribution of responses between groups of the respondents is statistically different at the 5% level (either a Two-Sample T-test or a Mann-Whitney test)	le T-fe	et or a	Mann	-White	nev tect)
		2		~~~~~~~~~~~~~~~~~~~~~~~~~~~~~~~~~~~~~~	3	10212		110 10 01	auourn		11/1/11	11	1 2 2 2	dumo out a tomo	10	51 AT #	TIMIT		الما الما

o Thailand
e of IAS 41 t
: Relevance
Table 9-7F

Using a Mann-Whitney test and a two-sample *t*-test, significant differences were found in the distribution of responses between financial analysts and agricultural companies and external auditors regarding the questionable reliability of measures of biological assets at cost (question 3.6). Two financial analysts were indifferent to the issue whereas five agreed that cost measurement of biological assets was not reliable. It is possible that financial analysts preferred fair value measurement so were not supportive of cost measurement. All agricultural companies disagreed that cost measurement of biological assets was of questionable reliability and usefulness because of cost allocation problems. Ten external auditors were neutral, three agreed and three disagreed. Comments from external auditors are varied, depending on their experience and how they evaluated cost measurement compared with fair value measurement.

On accounting for futures (question 3.8), results indicated that, overall, respondents agreed that enterprises should account for future contracts on contract prices. Although a Mann-Whitney test and a two-sample *t*-test showed the distribution of responses to be significantly different between financial analysts and agricultural companies, both groups of respondents agreed with this issue. Agricultural companies' mean score indicated they were more supportive of this issue than financial analysts. One external auditor indicated companies did not disclose details of futures contracts, only disclosed there would be a future contract for selling the agricultural produce in the future.

The overall results showed that respondents agreed it was not necessary to capitalise subsequent expenditure (question 3.9). Respondents also agreed, in questions 3.10 and 3.11, that the enterprise should be required to provide separate disclosure of physical and price changes, and land related to agricultural activity should be measured at fair value.

For accounting for government grants (questions 3.12a and 3.12b), respondents agreed that unconditional grants should be recognised as income over the periods they are intended to compensate for on a systematic basis. The conditional government grant should be recognised as income when the enterprise met the conditions attached to the government grant. However, a Mann-Whitney test and

two-sample *t*-test indicated that the distribution of responses between financial analysts and external auditors was significantly different. As mentioned previously, financial analysts may not have wanted to criticise issues associated with accounting principles because they did not have an educational background in accounting. Eleven financial analysts gave no answer, three selected indifferent and only one agreed (A1, A6.12a), while 14 of 15 external auditors agreed and one indicated indifference on this issue (A4, A8.12a).

9.7.2.4 Comments

Agricultural companies seemed to agree with all propositions if they considered them acceptable, but disagreed if the proposed accounting principles were difficult to follow and had an effect on the accounting figures in the balance sheet or profit and loss. Agricultural companies seemed to find unacceptable change in the valuation method and reporting the change in fair value of biological asset in equity until harvest. They expressed concern about the effect of change in the balance sheet and profit and loss because the prices of agricultural products are highly volatile. All pointed out that fair value of biological assets at some stage of natural growth might not exist. Agricultural companies preferred current accounting practice. The findings would appear to support H₈: that current accounting practice influences the extent of adopting IASs in Thailand, particularly from the responses of company accountants. Most financial analysts did not provide answers to the question in this section, possibly because it was a specific issue related to accounting principles for agriculture. The majority of external auditors agreed with fair value measurement, while some expressed concern about the reliability and the availability of fair value based on their own experience in auditing agricultural companies.

9.7.3 Perceived importance of having accounting disclosure items

More specifically, based on the content of E65 and IAS 41, respondents were asked to indicate the level of importance of having accounting disclosure items in the company's financial statement. Their responses are presented in Table 9-8.

9.7.3.1 Discussion of findings

Overall results revealed all groups of respondents agreed that all disclosure items were very important with mean responses of 1.35 to 2.47 and median scores of 1.0 and 2.0. Financial analysts indicated a high level of importance for all disclosure items, while agricultural companies evaluated the level of importance lower than that indicated by financial analysts and external auditors. To question 6 in Table 9-7F, agricultural companies achieved a mean score of 3.14 and a median score of 3.0. Two of three agricultural companies whose main products came from trees in plantations indicated that separate disclosure of physical and price change of fair value less estimated point-of-sale costs of biological assets was less important, while others considered it very important. The main products of other responding agricultural companies were animal meats and living animals. The latter kinds of companies were aware of the importance of separate disclosure.

9.7.3.2 Statistical analysis

A Mann-Whitney test and a two-sample *t*-test showed the distribution of responses between external auditors and other groups of respondents significantly differed on some disclosure items. One possible interpretation is that agricultural companies sought to avoid according some items with a high level of importance if they considered them difficult and costly to prepare, and were perhaps also unwilling to provide too much information about their business. Financial analysts indicated a higher level of importance. They wanted companies to disclose as much information as possible because this would make their job much easier. External auditors attached different levels of importance to each disclosure item and were between agreement and indifference.

9.7.3.3 Comments

From the results it would appear each group of respondents, particularly financial analysts and company accountants, commented on issues related to accounting disclosure based on their self-interest. Although external auditors indicated their concerns based on the benefits of users, they also were concerned about their firms' benefits. More disclosure requirements may require more activity by auditors. The findings therefore support H_6 : that parties interested in TASs will lobby based on their self-interest.

9.7.4 Comments

The issues investigated in this section aim to answer AQ_1 and AQ_2 . Section 9.7.1 explored perceived current accounting practices for agriculture in Thailand. Sections 9.7.2 and 9.7.3 examined how IAS 41 is relevant to Thailand (AQ_2) and also helped to evaluate what factors influence the extent of adopting IAS 41 in Thailand (AQ_3).

Section 9.7.1 reported the perception of respondents on current accounting practices. Financial analysts indicated that financial reports were not particularly informative, a surprising finding because companies are required not only to comply with the accounting standards but also to provide more disclosure as required by the Office of the Securities Exchange of Thailand. This suggests problems of accounting enforcement. It is also possible that the regulated information itself was not very informative. Agricultural companies indicated cost measurement as their current accounting practice. Current disclosure requirements were relatively few when compared with those of IAS 41, therefore these companies showed some concern and pointed to problems in using fair value measurement. Although external auditors allowed companies to use cost measurement, they pointed to cost allocation problems. The availability of fair value information was also mentioned as a problem. External auditors agreed with financial analysts that disclosures by companies were limited.

Section 9.7.2 discussed the relevance of IAS 41 to Thailand. All groups of respondents considered the main principle of IAS 41, fair value measurement, helpful in providing useful information. Even though, the agricultural companies did not disagree with fair value measurement, they thought it would present the company's performance in a better light. However, all groups of respondents, in particular agricultural companies, expressed concerns about the availability and reliability of fair value of biological assets in Thailand. This is because an active market does not exist for every stage of natural growth of biological assets.

Overall responses Financial analysts (1) Agricultural companies (2)	0 NO	srall r	Overall responses	Dises	Fin	Financia	l anal	ial analysts (1)		ericu	ltural	Agricultural companies (2)	nies (Other listed companies (3)	mpanies (_	terna	I Aud	External Auditors (4)	(4)	ċ
Questions	Z	X	X Med	SD	0	N	X	Med		V V	NX	Med	d SD		NX	Med SD		Z	×	Med	SD	SIg.
1. Provide a description of each	34	135	-	485	A7.1	10	1.50	15	52.7 A	. 1151A	7 1 57	2	535				A9.1	17	1.18	-	393	1
group of utorogical assets.	5		•	2		_					+	┢		, [·		
2. Aggregate gain and loss																						
arising during the current period																					_	
on initial recognition of BAs and			_															_				
AP and from the change in fair	_																					
value lcss estimated point-of-sale																					-	
costs of BAs.	34	1.47	-	0.563	0.563 A7.2	10	1.40	1	.516 A15.2		7 1.71	1 2	.756	6			A9.2	17	1.41	-	.507	
3. Basis for making distinctions										-				·								
between consumable and bearer	-																					
biological assets or mature or																					_	
immature biological assets and,																						
when an enterprise provides a																						
quantified description of each															Questions about fair value	ut fair valı						(1,2)
group of biological assets.	34	1.50	1.5	.508	A7.3	10	1.30	-	.483 A	A15.3	7 1.86	86 2	.378		accounting in general.	in general.	A9.3	11	1.47		.514	*
4. Describe the nature of																			-			
agricultural activities and non-																						
financial measures or estimates																		_				
physical quantities of BAs output																				1	_	(1,2)(1,4)
of AP during the period.	34	2.18	7	.758	A7.4	2	<u>9</u>	7	.516 A	A15.4	7 2.71	.1	.488	~			A9.4	1	2.29	7	211.	*
5. Reconciliation of changes in																						_
the carrying amounts of BA	_																					
between the beginning and the																						(1,2) (2,4)
end of the current period.	34	1.35	-	.544	A7.5	10	₽.		.516 A	A15.5	7 1.86	2		-			C.4A	5	1.24	-	.45/	*
6. Separate disclosure of physical			_															-				
and price changes of fair value						_																
less estimated point-of-sale costs																			i	,	200	(1,2)(1,4)
of a BA.	34	2.47	64	.992	A7.6	2	<u>e</u> {	7	.516 A15.6	15.6	7 3.14	4	069.	_			A9.0	-	7./1		C07.	*
Scale 1-5: Level of agreement, 1 =	1-5:	Leve	l of a	green	nent,		rongl	y agre	3e, 2 =	agree		indiffe	rent, ²	f = dis	strongly agree, $2 = agree$, $3 - indifferent$, $4 = disagree$, and $5 = strongly disagree$	5 = strongl	y disag	ree				
:	:		ž,	yquut	N = number of respondents, X	espoi	ndent:	s, X	= meai	л, Мсс :	й - р	cdian, i	and S	U = st	= mean, Mcd - mcdian, and SU = standard deviation		4	, 1 1	Man	11/17	• • • • • • •	1004)
(*) indicates mean/median distribution of responses between groups is statistically significant at the 2% level (citner a two-Sample t-test and a manil-winney test)	stribu	ution	of re:	suods	es bet	wcen	Brou	ps is :	statisti	cally :	Signifi	cant at	the	% leve	el (cliner a	rwo-Samp	e I-ICSI	anua	INIAI		inte à l	(leal)

Table 9-8: Level of importance of having accounting disclosure items based on IASC E65 and IAS 41

Questions <u>N</u> . 7. The existence and carrying amounts of biological assets whose title is restricted and the carrying amounts of biological assets pledged		il res	Overall responses		nanc	ial ar	Financial analysts (1)	S (1)	Agr	ricult	ural co	ompai	nies (2)	Agricultural companies (2) Other listed companies (3)		External Auditors (4)	Audite	ors (4		2:0
e existence and carrying ints of biological assets whose s restricted and the carrying ints of biological assets pledged		X Med	ed S		Z	X	Med	d SD	+ +	Z	X	Med	I SD	Q N X Med SD	0	z	×	MedS	SD	olg.
unts of biological assets pledged							_													
as security for liabilities.	1.24	24	4.	.431 A7.7	7 10	1.70	0 2	.675	5 A15.7	7 7	1.29		.488		A9.7	1	1.24		.437	
8. The amounts of commitments for development or acquisition of BAs. ³⁴	<u> </u>	1.47		.507 A7.8	8	08.1	0	.632	2 A15.8	8 7	1.71	1 2	.488		A9.8	17	1.47	- is	.514	,
9. Financial risk management strategies related to agricultural activity	1.77		بة 17	.606 A7.9	6	1.80	5	.632	2 A15.9	6.	2.43	3	.535		A9.9	17	1.65	2	493 (1,	(1,2)(2,4)
rr risks related to the nature ultural produce.				-	10	0 2.10	0 2	.876	5 A15.10	101	2.57	7 3	.535		A9.10	17	1.94	2	.429 (1,	(1,2)(2,4)
11. Methods and significant assumptions applied in determining the fair value of each group of AP at the point of harvest.	1.29	<u> </u>		.462 A7.11	11 10	1.70	7 0	.675	A15.11	11 7	1.29		.488	Questions about fair value accounting in general.	A9.11	17	1.29		.470	1
 Tair value less estimated point- of-sale costs of agricultural produce harvest during the period, ³⁴ determined at the point of harvest. 	1.74		2 نہ	.511 A7.12	12 10	0 1.70	0 2	.675	5 A15.12	12 7	2.00	0 2	.577		A9.12	17	1.71	.4	.470	
 Nature and extent of government grants recognised in the financial statements. 	1.94		2 	.564 A7.13	13 10	1.80	0 2	.632	2 A15.13	13 6	2.00	0	.632		A9.13	16	2.00	2 2:	.516	1
14. Unfulfilled conditions and othercontingencies attaching togovernment grants.	1.78	_	2 .5	.553 A7.	A7.14 10) 1.80	0 2	.632	2 A15.14	14	1.83	3	.753		A9.14	16	1.75		447	1
 Significant decreases expected in the level of government grants. 	2.00		5.	.622 A7.	A7.15 10	1.70	0 2	.675	5 A15.15	15 6	2.17	7 2	.408		A9.15	16	2.13		619	,
16. The valuation method of land related to agricultural activity.	1.64		4. 4.	.489 A7.	A7.16 10	0 1.70	0 1.5	.823	3 A15.16	16 6	1.67	7 2	.516		A9.16	17	1.71	2	.470	•

Section 9.7.3 examined the perceived importance of having accounting disclosure items. Financial analysts were very supportive of having predetermined accounting disclosure items. Agricultural companies ranked the level of importance of some disclosure items differently. External auditors indicated that the standard should require relevant information in order to promote transparency of financial reporting. As discussed in section 9.7.1, companies disclosed only items as required but did not provide detailed information.

Overall, IAS 41 was considered relevant to Thailand. But, in adopting IAS 41, the standard setter should ensure there is an alternative solution for agricultural companies to comply with in the case where active market of a biological asset does not exist. As suggested by external auditors, in order to increase the transparency of financial reporting, relevant accounting disclosure items may need to be required by the standard. Respondents did not mention other factors that should be considered in adopting IAS 41.

9.8 Conclusions

Respondents thought international factors had driven Thailand to move towards adopting IASs. However, different groups of respondents ranked the level of influence of each factor differently. Working experience, knowledge in accounting, and the organisation they worked with appeared to influence their perception of the factors they considered influential in the adoption of IASs. As regards internal factors, financial analysts as users, and companies as preparers, did not accept they had an influence on the extent of adopting IASs in Thailand, while external auditors believed these two groups had an influence.

All respondents on average agreed IASs helped Thailand to improve the quality of financial reporting and IASs were considered relevant to Thailand (9.5). TASs based on IASs would be more widely accepted internationally. Financial reports prepared in accordance with TASs adopted from IASs would provide better quality accounting information. However, there were some concerns about problems of interpretation and understandability as well as the limited accounting knowledge of accountants in Thailand. These findings helped to answer TQ_1 and TQ_3 . The findings provided

some evidence that the level of accounting education and cultural factors influenced the extent of adopting IASs in Thailand. The findings therefore suggest that TASs should be based on IASs with some modifications as a result of level of accounting education and cultural factors.

Section 9.6 investigated the issue of incorporating IASs and implementing TASs adapted from IASs. This section helped to answer TQ_2 and TQ_4 . Respondents mentioned repeatedly their problems in using or preparing financial reports in accordance with TASs when the questionnaire provided space for additional comments. They agreed with the problems of comprehension of technical terms, lack of sufficient information for making decisions, lack of accounting standards on some issues, and too many accounting requirements. Some interviewees pointed out that although TASs were adapted from IASs, the standard setter required companies to provide more disclosure requirements and stricter rules. Section 9.6 also showed that respondents agreed with all factors affecting the reliability of TASs that had been modified from IASs. A translation language problem was the main factor affecting the reliability of TASs.

Section 9.7 reported respondents' perceptions regarding the relevance of IAS 41 and factors influencing the extent of its adoption. IAS 41 was considered to be relevant to Thailand. Current accounting practice and their attitudes to change influenced the respondents' perceptions towards adopting IAS 41 in Thailand, particularly company accountants.

Using the questionnaire survey, the researcher was able to gain access to various groups of people, making it easier to compare responses between groups of respondents using statistical analysis. This provided a better understanding of the perceptions of each group of respondents comparatively towards adopting IASs in Thailand.

This study seeks to investigate opinions ahead of adopting IAS 41. The findings may be helpful to the Thai standard setter when incorporating IAS 41 into a Thai accounting standard for agriculture in the future.

Appendix 9A Distribution of answers to questions in the questionnaires

I

Tables below show answers to each question in the questionnaires.

- A1 Financial analysts
- A2 Agricultural companies
- A3 Other listed companies
- A4 External auditors

The bottom line of each table indicates the 'code' bar matched each type of answer. 'N/R' in the second line of each table means 'no response'.

is shown below.	$\mathbf{D} \mathbf{f} = \mathbf{V} \mathbf{e} \mathbf{r} \mathbf{y}$ important	2 = Important	3 = Moderately important	4 = Of little importance	5 = Unimportant	E 1 = Very satisfied	2 = Satisfied	3 = Indifferent	4 = Dissatisfied	5 = Very dissatisfied	F Scale 1-5 indicates High to low	G I = Included as contingent assets	and liabilities	2 = Disclosed in Notes
Coding of the tables in the following pages is shown below.	A I = Yes	$2 = N_0$	3 = Don't know	B 1 = Strong desirable influence	2 = Desirable influence	3 = No influence	4 = Undesirable influence	5 = Strong undesirable influence	C I = Strongly agree	2 = Agree	3 = Indifferent	4 = Disagree	5 = Strongly disagree	6 = Don't know

<u>Analysts</u>	
Financial	
Ρ	

	G1.1	G1.2	G1.3	G1.4 G1.5	G1.5	G1.6	62	G3.1	G3.2	G3.3	G4.1	l G4.2
N/R	ŝ	15	14	10	Ξ	6	,	7	3	11	5	10
-	10	•	1	5	4	9	15	8	12	4	10	S
7	'		•		-	•		•	-	-	'	,
Total	15	15	15	15	15	15	15	15	15	15	15	15
Code						¥						

				_	_	_	_	_	_	_	_	_	_		_	_		
G7.4	15	1	-				15		G12.6	9	2	-	-	-	•	4	15	
	15	1					15		G12.5	6	1	4	-	-	,	4	15	
G7.1 G7.2 G7.3	15	'	•				15	۷	G12.4	6	1	2	- 1	-	•	5	15	
G7.1	-	15	1				15		G12.3	6	2	-	1	,	•	5	15	8
G6	5	8	2				15		G12.2	6	2	2	-	•	,	5	15	
G5.5 G5.6	2	1	4	7	1	•	15		GII GI2.1 G12.2 G12.3 G12.4 G12.5 G12.6	9	-	2	-	•	•	9	15	1
	1	1	9	5	2	•	15		CII	•	8	2	5				15	A
G5.4	2	1	9	4	2	•	15	F	G10	•	6	6					15	4
G5.3	-		5	7	2	•	15	ł	69	14	,		-	•			15	E
G5.2	-	2	6	3		'	15		G8.3	14		,					15	
G5.1	1	-	6	m	I		15		G8.2	15	,	'					15	<
G4.3	10	5					15	Ā	G8.1	_	14						15	
	N/R		2		4	s	Total	Code		R/R	-	7	5	4	5	6	Total	Code

G13.1	G13.2 G14	G14	G15	G16	G16 G17.1	[G17.2 G17.3 G17.4 G18.1 G18.2	G17.3	G17.4	G18.1	G18.2	619
	14	,	4	3	2	2	2	2	3	3	3
	-	7	-	6	-	-		-	2	1	6
1		8	4	e	6	Ξ	9	7	8	8	е
1			9		4		9	3	2	3	
			,		2	'	1	-	•		
			'_		'	•	'	-			
	15	15	15	15	15	15	15	15	15	15	15
1	A		3	۷			_	C			۷

		_	_								
	Ĩ	A6.5	3	,	5	2	,		9	15	
		A6.4 A6.5	3	-	3	3	'	'	S	15	
		A6.2 A6.3	3	,	3	3	1	•	5	15	7 1
		A6.2	3	-	3	2	1	•	9	15	Ű
		A6.1	4	•	2	2	1	-	6	15	
		A5	4	,	3	8	•	-		15	
		A2	3	•	3	6	•			15	ш
:		A1	3	•	-	Ξ	•	•		15	I
,		G21	2	4	8	-	•			15	
		G20.3	2	4	3	3			3	15	
c		G20.2	2		5	4			4	15	
		G20.1	2	_	4	2	5		4	15	
			N/R	-	7	6	4	S	9	Total	Code

3 = Not at all

1 G15.4	•	-	4	3	'	•		8			A2.2	┿	6	, - -	t -					8				A.z	- ·	-	•	∞		Ā	4	4	•	8		ŀ	A14.2	-	• •	γ	~	•	·	,	80
G15.3	•	4	3	-	•	,		∞	0		A 1 2	~			•					×		t	H	≤	×	'	·	~		2	m	s	'	8			A14.1	-	•	0	'	-	·	'	~
G15.2	۰	·	e	2	•	•		8			111	-	-	•					_	×				A0.5	×	'		∞		Ā	e	ŝ	'	80		- H	A13	-	·	-	~	٣	-	"	8
G15.1	'	Ś	~	•	'	'		~			620		"	~ 4	n	•	•	'		×	•		1	A6.2	9	7	ı	∞		A10.2	7			80			A12.2	4	•	'	4			,	œ
614	'	_	٢		_			~	A	:	C107 C103		ç	,	4	2	-	-		ø				A6.1	-	7	'	8		A10.1	-	7	1	8			A12.1	4	'	•	4				œ
G13	'	-	9	1	'			000		,	C 10 2				-	4	3.	,		•				A5.3	∞	'	'	8	A	A9.4	8	-	•	8	A		A11.2	8	•	,					~
G12	'	8	1					~	,		101.7	1.110	ſ		-	•	,			•	•			A5.2	∞	'	•	8		A9.3	8	-	•	8			╡	3	5	•					×
G11.2	,	8						~			010	5		•	·					•	•			A5.1	∞	•	,	8		A9.2	8	1	•	8			2	∞						ľ	o
G11.1	2	9						~	,		1173	1,1	•		·					•	•	<		A4.4	~	,	•	80		A9.1	8		,	œ			6.	∞	,	-					0
G10.6	•	,	-	·		'	-	~ ~	'n		1 2 1 2	1.15	, ,	~							~			A4.3	-	2	•	8		A8.3	∞	•		~			A10.8	8							ø
G10.5	-	1	2			-		× م			() ()	1		•	7	-	,			•	×			A4.2	∞	•	•	8		A8.2	∞			∞			A10.7	8	•	•					0
G10.4	•		-	,		,	1		,			1.011			~	-	•			•	~	5		A4.1	8	•		8		A8.1	∞		'	∞			A10.6	6	_2	•					°
	N/R	1	2		P			Total		Code			XX	-	7	3	4		<u>,</u>		Total	Code			N/R	1	2	Total	Code		N/R	-	2	Total	Code			N/R	1	2	"	4	S	6	7.4.0

2 A7.3 A7.4 5 5 5 7 4 4 - - - 15 15 15	A7.15 A7.16 5 5 5 5 6 4 5 7 3 1 2 2		G4.3 G5.1 1 65.1 8 8 8 8	G10.2 G10.3 7 6 1 -
12B 77.1 12B 77.1 7 5 5 5 5 6 6 - - 7 - - 7 - - 7 - - 7 - - 7 - - 7 - - 1 - - 1 - -	2 A7.13 A7.14 5 5 5 3 3 3 6 6 1 1 1 		G4.1 G4.2 0 6 6 8 2 2 8 8 8 8	C0 C1011 0
A6.11 A6.12A A6.12B 3 4 3 1 - - 4 1 1 1 - - 4 1 1 1 - - 4 1 - 1 - - 1 - - 1 - - 1 - - 1 - - 1 - - 4 7 7 15 15 15	A7.10 A7.11 A7.12 5 5 5 4 7 4 6 3 6 15 15 15	IS.3 IS.4 I8 2 2 2 - - 2 2 - - - 2 1 13 13 13 11 1 IS IS IS IS 15	G3.2 G3.3 - 7 - 8 8 - A A	EE S -
3 3 3 46.9 A6.10	A7.8 A7.9 A7.9 <th< td=""><td>ISA ISA ISA ISA ISA ISA ISA ISA ISA ISA</td><td>G2.3 G3.1 - 66.1 8 - 2 8 - 2 8 - 5 - 66.1 1</td><td>G6.1 G6.2 G 7 8 8 8 8 8</td></th<>	ISA	G2.3 G3.1 - 66.1 8 - 2 8 - 2 8 - 5 - 66.1 1	G6.1 G6.2 G 7 8 8 8 8 8
3 3 46.7 A6.8 A 3 3 3 3 3 3 2 2 2 2 1 2 4 4 4 4 4 4 4 3 1 5 1 1 5 1 1 5 1 1 5 1 </td <td>A7.6 A7.7 A 5 5 5 5 4 8 8 6 2 2 </td> <td>11 15 1 1 1 1 - 1</td> <td>G2.1 G2.2 5 2 2 3 6 5 8 8 8 8</td> <td>C C C 0 0 0 0 0 0 0</td>	A7.6 A7.7 A 5 5 5 5 4 8 8 6 2 2 	11 15 1 1 1 1 - 1	G2.1 G2.2 5 2 2 3 6 5 8 8 8 8	C C C 0 0 0 0 0 0 0
A6.6 A6.6 1 - - 2 5 - 3 2 - 6 4 - Code 15 -	A7.5 A7.5 N/R 5 1 8 1 8 3 2 3 2 6 - 6 - 6 - Code 15	A8 NR 5 1 2 3 4 4 - 5 - 5 - 1 15 1 2 Code C 1 1 2 Agricultural	NR GI 1 8 2 - 2 8 Total 8 Code 8	Code Code

Total Code

-									
A15.	-	9	4	•	'	•		8	D
271.FLA	2	1	3	2	•			8	
A14.12.1	2	1	3	2	•	•		8	
A14.11	1		9	•	•	1		8	
A14.3 A14.4 A14.5 A14.6 A14.7 A14.8 A14.9 A14.10 A14.11 A14.12 A14.12		1	t	2	•	•		8	
A14.9	-	1	2	3	1	•		8	
A14.8	1	3	ŧ	-		•		8	U U
A14.7	-	1	4	1	-	-		~	
A14.6	-		,	-	6	1		×	
A14.5	-	-	,	2	+	-		×	
414.4	-	•	m	4	•	•		8	
E.41A			3	.,	-			×	
	N/R	-	17	e	4	S	6	Total	Code

5										
A 15.1.	2	-	4	-	·	•		8		
A15.12	-	-	5	•	.			8		
A15.11	1	5	2	•	-	•		8		
A15.10	-	3	4	•	•			8		
A15.9	-	4	3	-	-			8		
A15.8	1	2	5	•	-	-		8	~	
A15.7	-	5	2	•		•		8		
A15.6	_		-	4	2			8		
A15.5	-	2	4	1	•	•		8		
A15.4	-	•	6	5				8		•
A15.2 A15.3 A15.4 A15.5 A15.6 A15.7 A15.8 A15.9 A15.10 A15.11 A15.12 A15.13	_		9		•	•		8		
A15.2		3	£	-				8		
ſ	N/R	-	5	•	4	5	9	Total	Code	

				_	_		_	_	_
8		•	~					8	
15.4	œ	•	•					8	
15.3	~	•	•					8	
15.2	s	3	•					8	A
15.1	÷	5	-					8	
4	•	8	1					8	
Ξ	,	8						8	1 Thai
A18	-	,	-	2	4	·		8	J
A17	-	-	9	•				8	۲
AI5.16	5	5	4	•				8	
AIS.14 AIS.15 AIS.16	5	•	5	1		•		8	۵
A15.14	2	2	3	1	,	•		8	
	N/R	-	2	3	4	5	9	Total	Code

A3 Other listed companies

ſ	5	1 63	C 2 2	1:00	153	C11 C12	613	1.1	C 4 2	C4 2 C4 3 C51	1.20	C52
	5		1				2000	-		2		
N/R	•	-	9	•	6	•	4	•	5	1	,	7
1	1	2	-	7	1	7	3	7	2	9	7	'
2	•	•	•	•	-	•	-		•	•	-	•
Total	7	7	7	7	7	7	7	7	7	7	7	7
Code						ł						

_	_	_	_	_	_	_	_	_	_
G10.4	•	2	4		•	•	1	2	
G10.3	-		6	-			1	7	_
G10.2	-	1	5			,	-	7	B
G9 G10.1 G10.2 G10.3 G10	-	1	5	-	-	1	-	7	
G9		9		1				7	A
G8	-	-	7					7	/
C7	1	1	5		•	•		7	ш
G6.3	4	3	•					7	
G6.2	9	-	-					7	
C6.1	5	7	•					2	۷
GS.3 CS.4 G6.1 G6.2 G6.3 C7	7							7	
G5.3	1							-	
	N/R	-	2	3	4	8	6	Total	Code

	NR NR	-	1		4	s	9	Total	Code			N/R	
G10.5		•	9	•	•	•	1	7			G16.2	•	
G10.6	•		s	,	•	•	1	7	в		G17.1	_	
G11.1	3	4			_			7			G17.2	4	Í
G10.5 G10.6 G11.1 G11.2 G12		7	•					7	A		G16.2 G17.1 G17.2 G17.3	7	I
G12	۱,	7	,					7			G18	۱	
G13	,	۱	2	•				7	ပ		G19.1	•	
G14		-	7					7	Α		G19.2		
G15.1	•	9	1	-		•		7		I	G19.3	•	
G13 G14 G15.1 G15.2 G15.3 G15.4 G16.1	-	1	2	5		•		7			G18 G19.1 G19.2 G19.3 G20	-	
G15.3	-	1	5	1	-	•		2	ບ		F5.1	-	
G15.4	•		2	5	-	1		2			F5.1 F5.2	9	
G16.1	,	'	6	1	•	•		7			F5.3	9	

1

		_									
9	-	'					٢			I8	•
9	-	-					7	۷		15.4	7
•	7	-					7			15.3	7
1	5	2	,		-		7			I5.2	Ś
	4	е	-	•	-		7			I5.1	7
		,	-	3	3		7	U		14	,
	2	5	-	•	-		7			11	
•	1						7			F9.2	1
7							7		l	F9.1	•
4							7	A		F8	•
-	6			-			4			F7	
•		6	-				7	υ		54	
N/R	-	7	3	4	S	9	Total	Code			N/R

A4 External Auditors

~

l Thai

7 7 7

c

Total Code ~

.

	1											
	61	G2.1	G2.2	G2.3	G4	G6.1	G6.2	G6.3	G7.1	G7.2	G7.3	G7.4
N/R	•	5	6	6	-	•	10	6	1	16	17	17
1	13	12	8	8	17	17	7	8	16	-	•	•
2	4	•	•			1	'	•	-	,	-	•
Total	17	17	17	17	17	17	17	17	17	17	17	17
Code						`						

	G8.1	G8.2	G8.3	69	G10	GH	G12.1	G12.2	G12.3	G12.4	G12.5	G12.6
N/R	9	16	2	13	S			_	-	-	1	-
-	=	-	15		2	16	Ξ	4	2	4	3	•
7		•	•	3	10	-	4	6	6	11	7	=
				1		-	1	3	1	,	5	-
4							•	-	2		•	4
s S				•				-	•	•		•
9							,	•	2	1	1	
Total	17	17	17	17	17	17	17	17	17	17	17	17
Code		۷		Э	A	1			B			

G13.1 G13.2 G14 G15 G16 G17.1 G17.2 G17.3 G17.4 G18.1 G18.2 G19.	2	4 3 15	10 7 -	3 5	- 2	•		17 17 17	•
	-	5	5 5	7	-	-		17	ţ
G17.2 G17	· 	6 4	1 10	4 3		•		17 17	
G17.1	•	13	2	2	•	•		17	
G16	•	2	2					1	•
GIS	•	7	12	-	•	•		17	¢
GI4	•	16	-					17	
G13.2	5	12	'				I	17	
G13.1	Ś	12			_			17	
	N/R	-	2	£	4	S	9	Total	-

								_			
A8.1	1	4	9	3	-	•		17			A8.12.2
A7	-	-	6	8	2	•		17			A8.12.1
A4	1	3	12	1	-	•		17			A8.11
A3	ę	-	6	7	3	•		17			A8.10
A1.3	15	2	•					17			<u>A8.2 A8.3 A8.4 A8.5 A8.6 A8.7 A8.8 A8.9 A8.10 A8.11 A8.121 A8.122</u>
G21.1 G21.2 G21.3 A1.1 A1.2 A1.3	17	•						17	A		A8.8
A1.1	2	15	-					17			A8.7
G21.3	•	3	10	3		•		17			A8.6
G21.2	•		5	9	6	•		17	ບ		A8.5
G21.1	•	4	12	•	1	.		17		*	A8.4
G20	•	13	4					17	A		A8.3
G19.2	=	9						17			A8.2
	N/R		1	~	4	S	0	Total	Code		

N/R I I I I I I I I I 2 2 1 2 3 - 3 2 3 5 - - 2 4 4 2 10 4 8 6 1 8 4 10 7 10 9 3 1 5 5 1 10 3 7 2 3 5 1 1 4 3 6 3 2 4 3 1 - 1 5 - - - - - - 1 1 1 1 1 5 5 1 10 3 7 2 3 1 - 1 6 - - - - - - - - 1 1 1 17 17 17 17 17 17 17 17 17		A8.2	A8.3 A8.4	A8.4	A8.5	A8.6	A8.7	A8.5 A8.6 A8.7 A8.8 A8.9 A8.10 A8.11 A8.12.1 A8.12.2	A8.9	A8.10	A8.11	A8.12.1	A8.12.2
2 3 - 3 2 3 5 - - 2 4 4 10 4 8 6 1 8 4 10 10 7 10 1 5 5 1 10 3 7 2 3 5 1 3 4 3 6 3 2 4 3 1 - - - - - - - 1 - 1 - - - - - - - 1 - 1 - - - - - - - 1 1 - 1 - - - - - - 1 1 - - - - - - - 1 1 - - - - - - - 1 - 1	NR	-	_	-	_		-	-	1	1	1	2	2
10 4 8 6 1 8 4 10 10 7 10 1 5 5 1 10 3 7 2 3 5 1 3 4 3 6 3 2 4 3 1 - - - - - - - 1 - 1 - - - - - - 1 - 17 17 17 17 17 17 17 17 17	-	2	3		3	5	3	5		•	2	4	4
1 5 5 1 10 3 7 2 3 5 1 3 4 3 6 3 2 4 3 1 - - - - - - - 1 - - - - - - 1 - 1 - - - - - 1 - 17 17 17 17 17 17 17 17	1	0	4	8	6	_	80	4	10	10	7	10	6
3 4 3 6 3 2 4 3 1 - - - - - - - 1 - 1 - - - - - - 1 1 - 17 17 17 17 17 17 17 17 17 1	e	_	5	5	-	01	3	4	2	3	5	1	-
	4	~	4	3	9	~	2		4	3	1	•	-
	s	,	•	•	•	-	•	•			1	,	•
17 17 17 17 17 17 17 17	9												
Code	Total	17		17	17	17	17	17	17	17	17	17	17
	Code)	0					
		104	401 407 403 404 405 406 407 408 409 49 10 49 11 49 12	1 0 V	P O V	202	900	A 9 7	A 9 8	000	A9.10	A 9.11	1 A 9, 12

						'	,					
	A9.1	A9.2	£.9A	A9.4	A9.5	A9.6	A9.7	A9.8	A9.9	A9.1 A9.2 A9.3 A9.4 A9.5 A9.6 A9.7 A9.8 A9.9 A9.10 A9.11 A9.12	A9.11	A9.12
N/R			,	•	•	•	•	1	•	•	-	
-	14	0	6	m	13	2	13	6	9	2	12	5
2	e	-	∞	9	4	5	4	8	11	14	5	12
-	,	•		8	•	6	•		•	1	1	'
4	,	'	•	•		4		,		·	1	
S		•	,	•	1	•	,	. •	•	•	•	
9	I									[
Total	17	17	17	17	17	17	17	17	17	17	17	17
Code						Ľ						

1 11 14 15.1 15.2 15.3 15.4 18		17 14 1 16						7 17 17 17 17 17 17 17 17	· [] Thai
A9.13 A9.14 A9.15 A9.16 A10 A11	-	14 3	3 9	· 5	•	•		17 17	ں ح
A9.16		5	12	-	-	-		17	
A9.15	-	2	10	4	•	•		17	
A9.14	_	4	12		-			17	
A9.13	-	2	12	2	•			17	
	N/R	-	2	9	4	s	9	T otal	Carle

Appendix 9B (1) Two-Sample *t* test and (2) Mann-Whitney test

Sluded entries indicate the relationship of the opinion of the two involved is significantly different. This information is transferred to questions in Tables Figure 'P' in the Tables gives the results of the significance test, with 'l' Tables below are created by applying two-sample t-test and Mann-Whitney test. representing the two-sample t-test and '2' the Mann-Whitney test. indicated in chapter 9.

Question 2.1	Financial	Agricultural	Other listed	External
(Table 9-3B)	Analysts	companies	companies	auditors
	-	I. P = 0.618	P = 0.618 1. $P = 0.685$	1. $P = 0.511$
Financial analysts	n/a	2. $P = 0.5428$	P=0.5428 2. P=0.7216 2.	2. $P = 0.3558$
		-	1. $P = 0.846$	1. $P = 0.02^{*}$
Agricultural companies		n/a	2. $P = 0.9154$	P=0.9154 2. P=0.05*
				I. P = 0.065
Other listed companies			D/3	 P = 0.0647
:				0/2
External auditors	-			D/11

Question 2.2	Financial	Agricultural	Other listed	External
(Table 9-4B)	Analysts	companies	companies	auditors
		1. $P = 0.118$	1. $P = 0.363$	 P = 0.248
Financial analysts	n/a	2. P = 0.0573 2.	 P = 0.3496 	2. P = 0.2689
			1. $P = 0.195$	I. P = 0.384
Agricultural companies		n/a	 P = 2037 	2. $P = 0.4855$
			-	1. P = 0.668
Other listed companies			n/a	2. $P = 0.7957$
External auditors				n/a

Ouestion 2.4	Financial	Agricultural	Other listed	External
(Table 9-4B)	Analysts	companies	companies	auditors
	-	1. $P = 0.600$	 P = 0.444 	1. $P = 0.479$
Financial analysts	n/a	2. $P = 0.8231$ 2.	2. P=0.419	2. P = 0.4994
		-	1. P = 0.420	I . $P = 0.422$
Agricultural companies		n/a	 P = 0.4149 	P = 0.4149 2. P = 0.4702
			-1-	 P = 0.790
Other listed companies			n/a	2. $P = 0.8038$
External auditors				n/a

Question 2.5	Financial	Agricultural	Other listed	External
(Table 9-4B)	Analysts	companies	companies	auditors
	-1-	I. P = 0.880	-/~**	1. $P = 0.574$
Financial analysts	n/a	2. P = 1.000	U/a	2. $P = 0.7720$
-		-,-	##-/	1. $P = 0.519$
Agricultural companies		11/3	11/4	2. P = 0.8617
Other listed seminar			e/14	**0/11
Alliet Itylen colubation			11.0	
				-1-
External auditors				n/a
*Indicating all answers of other listed companies are identical so a two-sample t-test and mann-	other listed compa	nies are identical so	a two-sample t-test	and mann-

Question 2.6	Financial	Agricultural	Other listed	External
(Table 9-4B)	Analysts	companies	companies	auditors
- - -		1. $P = 0.598$	1. P = 0.578	1. $P = 0.587$
Futancial analysis	п/а	2. P = 0.8550 2.	2. P = 0.8405	2. P = 0.4326
		-1-	I. P = 0.916	1. $P = 0.015*$
Agricultural companies		п/а	2. P = 1.000	2. P = 0.0507
			-1-	1. $P = 0.017^*$
Uner listed companies			II/a	2. P = 0.0591
External auditors				n/a

Question 4	Financial	Agricultural	Other listed	External
(Table 9-5B)	Analysts	companies	companies	auditors
Financial analysts	n/a	$\begin{array}{ccc} 1. & P = 0.125 \\ 2 & P = 0.1178 \end{array}$	n/a**	1. $P = 0.019*$ 2. $P = 0.0270*$
Agricultural companies		n/a	n/a**	$\begin{array}{c} 1. P = 0.453 \\ 2. P = 0.4591 \end{array}$
Other listed companies			n/a	п/а**
External auditors				n/a
* Indicating all answers of other listed companies are identical so a two-sample I-test and a Mann-	other listed compa	nies are identical so	a two-sample t-test	and a Mann-

Question 5	Financial	Agricultural	Other listed	External
(Table 9-5B)	Analysts	companies	companies	auditors
- - -		1. $P = 0.567$	1. $P = 0.535$	I. $P = 0.805$
Financial analysis	n/a	2. P = 0.6471	2. P=0.6224 2.	 P = 0.8178
			1. $P = 0.927$	1. $P = 0.375$
Agricultural companies		B/N	 P = 1.000 	2. $P = 0.4794$
			-1-1	1. $P = 0.358$
Uther listed companies			П/а	2. P = 0.4694
External auditors				n/a

Question 6	Financial	Agricultural	Other listed	External
(Table 9-5B)	Analysts	companies	companies	auditors
		1. $P = 0.844$	1. $P = 0.915$	1. $P = 0.513$
Financial analysis	B/II	2. $P = 0.8383$	P = 0.8383 2. P = 0.9125 2. P = 0.6117	2. $P = 0.6117$
			1. $P = 0.927$	1. $P = 0.387$
Agricultural companies		n/a	2. P = 1.000	2. $P = 0.5385$
			-1-	I. $P = 0.441$
Uther listed companies			пиа	2. P = 0.5998
External auditors				n/a

Question 4.1	Financial	Agricultural	Other listed	External
(Table 9-6B)	Analysts	companies	companies	auditors
-		1. $P = 0.001*$ 1.		P = 0.000* 1. $P = 0.001*$
Financial analysis	n/a	 P = 0.0046* 	P=0.0046* 2. P=0.0016* 2.	2. P = 0.0005*
		-1	1. $P = 0.337$	1. $P = 0.931$
Agricultural companies		II/a	 P = 0.3657 	2. P = 0.6569
			-1-	I. $P = 0.356$
Other listed companies			п/а	2. P = 0.5908
External auditors				n/a

Question 4.2	Financial	Agricultural	Other listed	External
(Table 9-6B)	Analysts	companies	companies	auditors
	- 1-	1. $P = 0.013*$	 P = 0.008* 	 P = 0.599
Financial analysts	n/a	2. P = 0.0097* 2.	2. P=0.0052*	P = 0.0052* 2. P = 0.5827
			1. $P = 0.737$	1. $P = 0.011^*$
Agricultural companies		n/a	2. P = 0.7773	 P = 0.0295*
			-	1. $P = 0.006^*$
Other listed companies			n/a	 P = 0.0214*
External auditors				n/a

Question 4.3	Financial	Agricultural	Other listed	External
(Table 9-6B)	Analysts	companies	companies	auditors
		1. $P = 0.126$	1. $P = 0.604$	1. $P = 0.401$
Financial analysis	n/a	2. $P = 0.1177$ 2.	 P = 0.6187 	P = 0.6187 2. P = 0.3991
			1. $P = 0.294$	1. $P = 0.325$
Agricultural companies		n/a	2. $P = 0.2751$ 2. 1	 P = 0.2752
			-1-	1. $P = 0.831$
Other listed companies			11/3	2. P = 0.8539
External auditors			-	n/a

Question 4.4	Financial	Agricultural	Other listed	External
(Table 9-6B)	Analysts	companies	companies	auditors
Einancial anali etc		I. P = 0.462	1. $P = 0.617$	1. $P = 0.252$
	11/1	2. $P = 0.7212$	r,	P = 0.3658 2. $P = 0.4123$
A ariantitural accuracios		-1	1. $P = 0.161$	1. $P = 0.689$
		II/a	2. $P = 0.1922$	2. P=0.7795
Other listed communics			-1	1. $P = 0.045*$
			11/3	2. $P = 0.1195$
External auditors		-		6/U

,	Financial	Agricultural	External
(Table 9-7G)	Analysts	companies	auditors
Financial analy etc	e/u	 P = 0.070 	1. $P = 0.919$
	li/d	 P = 0.0398* 2. 	2. P=0.9774
Arianthural annualas			I. $P = 0.078$
Agricultural companies		11/3	 P = 0.0503
External auditors			n/a

External		-1. P = 0.788	2* 2. P = 0.7640	1. P = 0.009*	 P = 0.0072* 	n/a	
Aricultural	companies	I. $P = 0.020*$	2. P = 0.0292* 2.	- J	1// 3		
Financial	Analysts		1 /4				
Ouestion 2	(Table 9-7G)	Emonotal analysis		A crise lural actuation		External auditors	

Question 3.1	Financial	Agricultural	External
(Table 9-7G)	Analysts	companies	auditors
	-1-	1. $P = 0.306$	1. $P = 0.090$
	11/1	 P = 0.2068 	2. P = 0.0758
		-1-	1. $P = 0.320$
Agricultural companies		n/a	2. $P = 0.4072$
External anditors			e/u
			114

Question 3.2	Financial	Agricultural	External	nal
(Table 9-7G)	Analysts	companies	auditors	ors
	-1	1. $P = 0.351$	 P = 0.407 	407
	n/a	2. P = 0.4069	2. $P = 0.3184$	3184
			1. $P = 0.930$	930
Agricultural companies		n/a	2. P = 0.7827	7827
External auditors			n/a	

Question 3.3	Financial	Agricultural
(Table 9-7G)	Analysts	companies
de cto		1. P = 1.000
	ווים	P = 1.000
Agricultural companies		n/a
External auditors		
-		

ı.

ļ

External auditors 1. P = 0.824 2. P = 0.9444 1. P = 0.824 2. P = 0.9444

n/a

Question 3.4	Financial	Agricultural	External
(Table 9-7G)	Analysts	companies	auditors
Tinanaial analuata	- 1-	1. $P = 0.433$	1. $P = 0.270$
	נוגפ	2. P = 0.5203	2. $P = 0.3839$
anima handhaire A		-1	1. $P = 0.687$
Agricultural companies		ща	2. $P = 0.9124$
External auditors			n/a

Question 3.5	Financial	Agricultural	External
(Table 9-7G)	Analysts	companies	auditors
Cinema landa	-1-	1. $P = 0.102$	1. $P = 0.721$
rinancial analysis	11/3	 P = 0.0757 	2. P = 0.7277
		-1	1. $P = 0.006*$
Agricultural companies		л/а	2. P=0.0314*
External auditors			n/a

Question 3.6	Financial	Agricultural	External
(Table 9-7G)	Analysts	companies	Auditors
Financial analysts	n/a	1. $P = 0.000*$	
		2. $P = 0.0011*$ 2.	 P = 0.0489*
Agricultural companies		n/a	$\begin{array}{ccc} I. & P = 0.000 \\ 2. & P = 0.0008 \\ \end{array}$
External auditors			n/a
Question 3.7	Financial	Agricultural	External
(Table 9-7G)	Analysts	companies.	auditors
Ti	-1-	1. P = 0.946	 P = 1.000
	11/1	2. P = 1.000	2. $P = 1.000$
A gricultural companies		6/U	 P = 0.935
Agircuitat companies		11/4	2. $P = 0.9710$
External auditors			n/a

.

Question 3.7	Financial	Agricultural	External
(Table 9-7G)	Analysts	companies.	auditors
iteration in the second se	-1-	1. $P = 0.946$	 P = 1.000
	11/13	2. P = 1.000	2. P = 1.000
and a second		-1-	1. $P = 0.935$
Agricultural companies		n/a	2. P=0.9710
External auditors			n/a
			•

Question 3.8	Financial	Agricultural	External
(Table 9-7G)	Analysts	companies	auditors
	-1	1. $P = 0.023^*$	 P = 0.654
Financial analysis	11/13	2. $P = 0.0316*$ 2.	
A		-1-	1. $P = 0.081$
Agricultural companies		11/4	 P = 0.1565
External auditors			n/a

(Table 9-7G)	Financial Analysts	Agricultural companies	External auditors
Financial analysts	n/a	1. $P = 0.462$ 2. $P = 0.5470$	1. $P = 0.465$ 2. $P = 0.3728$
Agricultural companies		n/a	1. P = 0.903 2. P = 0.9709
External auditors			n/a

Question 3.10	Financial	Agricultural	External
(Table 9-7G)	Analysts	companies	auditors
Cinematel and units	-1-	1. $P = 0.460$	1. P=0.079
	IIVa	2. P=0.4789 2.	 P = 0.0808
A cuincil companies		-1-	1. $P = 0.227$
Agricultural companies		11/3	2. $P = 0.3391$
External auditors			n/a

Ourselion 2 11	Eineneiel	A assisted freedom	L	Eutonol
	L'III ULIA	DBITCHILLIAL		EAICINA
(Table 9-7G)	Analysts	companies		auditors
Financial analysis		1. $P = 0.922$		P = 0.767
	11/1	2. P = 0.8360	3	P = 0.8445
A aminimum land land		-1-		P = 0.889
Agricultural companies		11/1	<u>ci</u>	P = 0.6031
External auditors				n/a

Question 3.12a	Financial	Agricultural		External
(Table 9-7G)	Analysts	companies		auditors
	-1-	1. P = 0.184	і. Р	P = 0.022*
	E/13	2. $P = 0.2386$	2. F	P = 0.0133*
		-1-	I. F	P = 0.316
Agricultural companies		n/a	2. F	P = 0.2605
External auditors				n/a

Question 3.12b	Financial	Agricultural	External
(Table 9-7G)	Analysts	companies	auditors
Einannind ann that		1. $P = 0.184$	1. $P = 0.040^{*}$
	II/a	2. P = 0.2386	P = 0.2386 2. P = 0.0433*
ممتحصيا يصبيه المستحم		2/5	1. $P = 0.544$
Agricultural companies		11/4	2. $P = 0.4330$
External auditors			n/a

Γ

Question 1	Financial	Agricultural	External
(Table 9-8)	Analysts	companies	auditors
turnel and the	- 12	1. $P = 0.790$	1. $P = 0.114$
rinancial allarysis	11/4	2. $P = 0.8217$	2. $P = 0.0867$
and the second se		-1-	1. $\overline{P} = 0.115$
Agricultural companies		11/3	 P = 0.0638
External auditors			u/a

Ouestion 2	Financial	Agricultural		External
(Table 9-8)	Analysts	companies		auditors
		1. $P = 0.365$	<u></u>	P = 0.955
Financial analysts	n/a	2. P = 0.4085	તં	P = 0.9765
		-,-	÷	P = 0.359
Agricultural companies		11/2	<u>ci</u>	P = 0.3656
External auditors				n/a

	Agircului al	Ĕ	External
Analysts co	companies	au	auditors
<u> </u>	P = 0.019*	I. P=	P = 0.575
n/a 2. P	P = 0.0323*	ä	P = 0.5893
	-1-	1. P=	P = 0.032*
	11/4	2. P=	P = 0.0559
			n/a
Financial Ag	Agricultural	Ex	External
Analysts co	companies	au	auditors
	P = 0.001 *	l. P=	P = 0.010*
11/a 2. P	P = 0.0027*	2. P=	P = 0.0221*
	-1	l. P=	P = 0.435
Agricultural companies	<i>11/4</i>	2. P=	P = 0.5221
			n/a

Agricultural External companies auditors l. P = 0.001* l. P = 0.010* 2. P = 0.0027* 2. P = 0.0221* n/a 1. P = 0.435
V 0 1 6

Question 6	Financial	Agricultural	External
(Table 9-8)	Analysts	companies	auditors
		I. P = 0.001 *	1. $P = 0.001 *$
Financial analysts	11/3	2. $P = 0.0012^*$	P = 0.0012* 2. P = 0.0048*
		-1-	I. P = 0.235
Agricultural companies		n/a	2. P = 0.3310
External auditors			n/a

Question 7	Financial	Agricultural	External
(Table 9-8)	Analysts	companies	auditors
	-1-	I. $P = 0.714$	1. = 0.838
Financial analysts	n/a	2. P = 0.7403	2. P = 0.8617
		-1-	I. P = 0.817
Agricultural companies		п/а	 P = 0.8325
External auditors			n/a

Ouestion 8	Financial	Agricultural		External
(Table 9-8)	Analysts	companies		auditors
		1. $P = 0.109$	<u> </u>	P = 0.397
Financial analysts	1/1	2. $P = 0.1147$	ä	P = 0.4091
			<u> -</u>	P = 0.297
Agricultural companies		n/a	শ	P = 0.3033
				1
External auditors				n/a

Ouestion 9	Financial	Agricultural		External
(Table 9-8)	Analysts	companies		auditors
	-	1. $P = 0.004*$	<u> </u>	P = 0.483
Financial analysts	n/a	2. P = 0.0084* 2.	r.i	P = 0.4793
		~	<u>.</u>	P = 0.008*
Agricultural companies		n/a	5.	P = 0.0063*
				-
External auditors				n/a

Ouestion 10	Financial	Agricultural	External
(Table 9-8)	Analvsts	companies	auditors
(2 (2 (2 (2 (2 (2 (2 (2 (2 (2		$\frac{1}{1}$ P = 0.003*	1. $P = 0.097$
Financial analysts	n/a	2. P = 0.0063* 2.	2. P = 0.0815
			1. $P = 0.022^*$
Agricultural companies		n/a	2. $P = 0.0086*$
			-1-
External auditors			11/3
Onestion 11	Financial	Agricultural	External

(Table 9-8)	Financial Analysts	Agricultural companies	auditors
Financial analysts	n/a	1. P = 0.953 2. P = 1.000	1. P = 0.976 2. P = 1.000
Agricultural companies			1. P = 0.970 2. P = 1.000
External auditors			n/a
Question 12	Financial	Agricultural	External auditors
Financial analysts	n/a	$\begin{array}{c} 1. \ P = 0.168 \\ 2. \ P = 0.1816 \end{array}$	
Agricultural companies		1	1. P = 0.263 2. P = 0.2460
External auditors			n/a
Question 13	Financial Analysts	Agricultural	External auditors
Financial analysts	n/a	1. P = 0.554 2. P = 0.5708	1. $P = 0.413$ 2. $P = 0.3813$
Agricultural companies			
External auditors			n/a
Question 14 (Tahle 9-8)	Financial Analysts	Agricultural companies	External auditors
Financial analysts	n/a	1. $P = 0.930$ 2. $P = 1.000$	1. $P = 0.830$ 2. $P = 0.9219$
Agricultural companies		n/a	1. $P = 0.807$ 2. $P = 0.9641$
T	1		n/a

Ouestion 12	Financial	Agricultural	External
(Table 9-8)	Analvsts	companies	auditors
(2 2 1 m 1)		1. $P = 0.168$	1. $P = 0.602$
Financial analysts	n/a	2. $P = 0.1816$ 2.	2. P = 0.6014
		-	I. $P = 0.263$
Agricultural companies		n/a	2. P = 0.2460
			- 1-
External auditors			11/3

	Financial	Apricultural	External
			anditors
(1 able 9-8)	Analysts	companies	Cionna
	.	1. $P = 0.554$	1. $P = 0.413$
inancial analysts	n/a	2. P = 0.5708	2. $P = 0.3813$
		-	1. $P = 1.000$
Agricultural companies		B/U	 P = 1.000
			-1-
External auditors			1/13

		-	Futamal
Ouestion 14	Financial	Agricultural	EXICINAL
(Table 9-8)	Analvsts	companies	auditors
(2) 21011		1. $P = 0.930$	1. $P = 0.830$
inancial analysts	n/a	 P = 1.000 	2. $P = 0.9219$
			1. $P = 0.807$
Agricultural companies		n/a	2. P = 0.9641
			2/2
External auditors			11/3

Ouestion 15	Financial	Agricultural	External
(Table 9-8)	Analysts	companies	auditors
		1. $P = 0.109$	1. P = 0.125
Financial analysts	n/a	2. P=0.1474 2. P=0.1160	 P = 0.1160
			1. $P = 0.857$
Vgricultural companies		D/a	2. P = 0.9641
			-1-
External auditors			IIVa

Oucstion 16	Financial	Agricultural	External
(Table 9-8)	Analysis	companies	auditors
		1. $P = 0.549$	\overline{I} . $\overline{P} = 0.322$
Financial analy sts	11/3	2. $P = 0.5708$	 P = 0.3078
		-1	1. $P = 0.874$
Agricultural companies		IV.a	2. P = 0.8943
			- la
External auditors	2		11/4

Appendix 9C Characteristics of respondents

C.1 Educational background

	Einancial	Apricultural	Other listed	External	
Academic			an increased	Anditors	
Oualification/major subject		companies	companies		
Bachelor	í	6/Finance 5/Accounting 5/Accounting	5/Accounting		
	2/Accounting				
Dinloma/Master	5/Finance	2/Accounting 2/Finance*		13/Accounting	
		I/Finance*		4/F1nance*	
DL D or other doctorate			-	'	
.1. 01 00101 00000	6				
Not specified	7				
* Master in Finance and Bachelor in Accounting	or in Accounting				

C.2 Country of study

			A.C. 1:	Dvtarna	
Commune of shirty	Financial	Agricultural Uther listed	Other listen	EAIGUIAI	_
Country of street		Comnanies"	Companies	Auditors"	
	Allalyse		,		
Thailand	11	×	/		
1 Ilantario				_	
SII	Ś	ľ			_
				•	_
Australia	7		-		-
nmnont					-
Not specified	7	•			-
IVOI aboatton		A modulation A	metralia hut had a	Bachelor from	
Three had a Master degree from the US, two had a Master How Australia of the	om the US, two ha	O B MASICI ILUIT V			
Thailand					
One had Master degree from US.	US.				1

C.3 Professional qualification

_		_	_	_		-	
Eutomol		Auditors	16				
	Uther listed	companies	Y		ر ا		
	Agricultural	companies		0	,	2	
	Financial	Analvsts		,		15	
		Professional qualification		CPA	1112	None	

C.3 Working experience

	Financial	Agricultural	Agricultural Other listed	External
Working experience	Analvsts	companies	Companies	Auditors
Years in the current	7.5	13.2	14.4	15.2
Inrofession	j			
Years in work related to	0.5	13.2	14.4	15.2
area of accounting				

Participation in the standard-setting process Appendix 9D

	OVer	Overall reconces	Sean Ou	Eina	ncial	Financial analysts (1)	ts (1)	Aorici	ilmral o	neumor	A pricultural companies (2)	Other	listed	Compa	Other listed companies (3)		External Auditors (4)	uditor	s (4)
Ouestions		11110				c min		1. 1911 1911								_	1		
2 2	z	å	Yes	0	z	No	Yes	9	z	å	Yes	2	z	Ž	Yes	2	z	2	Yes
1. Are you a member of the Institute of Certified Accountants of Thailand (ICAAT)?	; 45	17	28	14	13	13	0	14	~~~	0	∞	I4	7	-	6	14	17	3	I4
2. If you are not a member of the ICAAT,															 				
how do you ensure that you are aware of all																	_		
7 1 Announcement of the ICAAT	2				4		e/a	1 20	~	6	~	1 10	-	6	-	99	5	-	16
2.3 Announcement or letters from the DBD			<u>`</u>		5	17.4	104		•	>	,	;	•	,					
[2.2 Autouncentent of Jetters from the DDD, [Ministry of Commerce	18	2	16	n/a	n/a	n/a	n/a	G4.2	×	9	7	G4.2	2	5	5	G6.2	17	10	7
2.3 Announcement or letters from the SET	_ ∞	∞	2	n/a	n/a	n/a	n/a	G4.3	∞		7	G4.3	7	_	و	C6.3	17	6	8
3. Do you take part in the current accounting	-												<u> </u>						
standard-setting procedure directly?	Ę	-	76	5	1	c	15	1 50	~	_	~	65.1	2		7	G7.1	17	-	16
	╋	-	2	5	_		3		, ,	, ,	, ,		, ,		4		:	1	-
3.2 As a member of working group on the ED	D 47	46	-	G7.2	5	15	0	G5.2	~	∞	0	G5.2	~	-	∍	67.2	1	╝	-
4. Indirectly, are you involved in the															_				
standard-setting procedure?													_						
4.1 None	47	11	36	G8.1	15	1	14	G6.1	8	1	~	G6.1	~	٣	4	G8.1	-	0	=
4.2 As a commentator on the exposure draft	41	45	, 	ŝ	Ľ	15	O	66.2	8	00	0	G6.2	7	9		G8.2	17	16	1
Or autopted standards by the ICAAI			•	1.00	_	2	, ,												
on accounting standards.	41	27	20	G8.3	15	14	1	G6.3	80	7	1	G6.3	7	4	3	G8.3	11	7	15
			z	Total 1	Jumbe	er of re	spond	Total number of respondents, Q) = Question	stion									
							-				e e	:	-	.				1	
	Overall responses	sponses		nancia	lanal	Financial analysts (1)	_	ricultu	ral con	ipanies	Agricultural companies (2) Other listed companies (3)	her liste	con	panies	-	External Auditors	Audi		ŧ)
Questions	X	Med SD	0	z	N X	Med S.D	0 D	z	×	Med.	SD Q	z	×	Med.	SD Q	z	∠ ×	Med	<u>n</u>
5. If you are involved in the standard-																			
setting process, are you satisfied with 19	2.11	2 .567	2 69		3.00	3 .000	0 G7	2	2.00		. <i>511</i> G1	9	1.83	7	.408 G9	5	2.40	2	.548
-		47					 	indifi	indifferent	A - disc	- dicenticfied		I VET	and 5 – very discatisfied	tisfied				

300

AAT?192.112.567G913.000G772.002.577G761.832.408G952.402Scale 1-5: Level of satisfaction, 1 = very satisfied, 2 = satisfied, 3 = indifferent, 4 = dissatisfied, and 5 = very dissatisfiedN = number of respondents, X = mean, Med = median, and SD = standard deviationsatisfied22.402

CHAPTER 10

10. Analysis and Discussion of Combined Results

10.1 Introduction

This chapter draws upon the combined results of three research studies (chapters 6 to 9) based on the study's research objectives and questions (chapter 1). This chapter discusses the explanatory power of the theories and identifies the practical issues for applicability of IASs in developing countries.

This chapter is organised as follows. Section 10.2 explains how the research results have been combined to answer the research questions and discusses how the evidence relates to the theories underpinning each hypothesis. Section 10.3 draws on the evidence in 10.2 to summarise the practical issues for applicability of IASs in developing countries. Section 10.4 evaluates the combined results of the research findings in terms of theoretical perspectives.

10.2 Theoretical explanation of combined results of the research findings

This section discusses the combined results of using each research method to apply theory in answering the research questions that have been investigated through hypothesis testing (see Table 10-1) and to explore the agriculture questions that have no prior expectation (see Table 10-2).

The combined results are discussed in the order of the research questions. The findings from each method have been discussed in separate chapters as shown in the 'key results' column in Table 10-1 presenting hypotheses testing based on the three different research methods. This section links the results from the three methods in order to provide further discussion where possible. However, GQ_2 is too broad to cover all developing countries in this study so this question will be answered by TQ_2 in the particular context of Thailand. The study will provide a framework for studying other countries for comparison of the results.

·	TT d		Key Res	sults	
RQ	Hypotheses	Letters	Interviews		Section
~	(Chapter 5)	(Ch6)	(Ch7, 8)	(Ch9)	
GQ _{1a}	H ₁ : The parties interested in the accounting	↓ ✓	-	-	
(14	standard setting will lobby based on their	6.5.15			
	self-interest.	0.5.15			
GQ _{1a}		\checkmark	\checkmark	_	
- Kia	from as many respondents as possible.	6.5.15	8.3.3		10.2.1
GQ _{1a}		0.5.15	0.5.5		10.2.1
UVIa	the UK and the US, have exerted strong	•		-	
	influence on the final version of the	6.6.2	8.3.3		
<u></u>	international accounting standard.	-			
GQ _{1b}		•		-	
	different attitudes to IAS 41 from those of	6.4.15	8.3.3		10.2.2
	developed countries.				
GQIB	H_{4b} : Developing countries are more likely to	-		-	
	lobby on IAS 41 than developed countries.	6.4.15	8.3.3		
TQ_1	H ₅ : IASs help Thailand to improve the	-		✓	
	quality of financial reporting.		7.4.1.7	9.5.3	10.2.3
			7.4.3.3		
			8.4.3		
TQ ₂	H ₆ : The parties interested in TASs will	-	\checkmark	✓	
	lobby based on their self-interest.		7.5.1.4	9.7.3.3.	
			8.5.3		
TQ ₂	H ₇ : TASs should be based on IASs with	-	\neg	\checkmark	
	some modifications as a result of:		7.4.1.7	9.5.3	
	a) level of economic development		7.5.2.6	9.6.5	10.2.4
	b) level of capital market development		8.4.3		10.2.4
	c) level of education				
	d) culture				
TQ ₂	$H_{8:}$ a) current accounting practice and	-	\checkmark	\checkmark	1
	b) economic factors influence the extent		7.5.2.6	9.7.2.4	
	of adopting IASs in Thailand.		8.5.3		
TQ ₃	H _{9a} : Thailand moves towards IASs because			\checkmark	
• ~ 3	of		7.3.6	9.4.4	
	a) moving towards global capital markets		7.5.0	J.4.4	
	b) increase in the credibility of financial)			
	reporting				
	c) facilitating foreign investment				
	d) influence from international				
	organisations				10.2.5
TQ ₃	H _{9b} : Thailand moves towards IASs rather		\checkmark		1
4 ¥3	than US GAAP because an IAS is:	-	7.3.6	9.4.2	
	a) more flexible			9.4.2	
	· ·		7.4.1.7		
	b) more neutral		7.4.2.2	1	
	c) an internationally accepted accounting				1
<u>то</u>	principle				-
TQ₄	H_{10} : The development of	-			
1	a) the accounting profession		7.5.1.4	9.5.3	
	b) accounting education		7.5.2.6	9.6.3	10.0
	c) accounting regulation and enforcement	l	7.5.4	9.6.5	10.2.6
	d) cultural factors		7.5.5		
	are obstacles to incorporating and		8.5.3		
	implementing modified IASs in Thailand.			1	

Table 10-1: Testing hypotheses where prior expectations have been stated: summary of research questions, key results and where covered in this chapter

	Quantian	Ke	y results	Theoretical	Section
RQ	Question	Interviews	Questionnaires	interpretation	covered
AQ1	How relevant is IAS 41 to Thailand?	8.3.3, 8.4.3	9.7.4	Benefits of IASs	10.2.7
AQ ₂	What is the attitude to changing current accounting practice in agriculture in Thailand?	8.5.3	9.7.4	Economic consequences and financial consequences Agency theory	10.2.8
AQ ₃	What factors influence the extent of adopting IAS 41 in Thailand?	8.4.3 8.5.3	9.7.4	Cultural factors Accounting education, accounting profession and accounting enforcement	10.2.9

Table 10-2: Research questions with no prior expectations

10.2.1 GQ_{1a}: How relevant are IASs to developing countries, in particular the case of accounting for agriculture and the situation in Thailand?

To help answer GQ_{1a} , this section discusses the relevance of the findings to the theories relating to hypotheses H_1 , H_2 and H_3 and links the research findings from chapters 6 and 8.

10.2.1.1 Different interests among respondents

The theory of the political nature of standard setting supports the findings from chapter 6. Chapter 6 showed there were several efforts by different groups of respondents writing comment letters on E65 to lobby on the international accounting standard. The type of respondent to E65 was found to be associated with the lobbying opinion but the country's degree of development (developed or developing country) was not associated with the comments on a particular issue related to IAS 41. When the responses were analysed by type of respondent, it was shown that the comments from the group comprising professional accountancy bodies and standard setting bodies most closely matched the essential revision of the proposed standard. In the case where other groups of respondents had different opinions, the views of professional accountancy bodies and standard setting bodies prevailed, such as the responses to questions about measurement of biological assets at fair value (see 6.5.2) and reporting change in fair value (see 6.5.4). Therefore, it is possible that this group exerted a stronger influence on the final standard. Looking forward to the IASB, this explanation is consistent with the IASB's objective to achieve convergence in accounting standards around the world so it needed to incorporate the comments from its constituents, in particular the parties representing professional accountancy bodies or national accounting standard setting bodies, in order to increase acceptability from countries. Although the findings in chapter 6 indicated that the final standard resembled the majority of the vote, the majority of respondents to IASC E65 were from the professional accountancy bodies and standard setting bodies. The theory of the political nature of standard setting explains that accounting standards reflect a social decision whereby regulatory bodies attempt to manage conflict between competing constituencies by selecting the most socially acceptable solution. However, it may be difficult to identify whether the IASC had specifically considered other comments from other types of respondent in the international business community.

The findings from chapter 6 are supported by institutional legitimacy theory. In the case where the comments from the professional accountancy and standard setting bodies were mixed, the final standard was consistent with the majority of respondents. An example is the question about reliability of fair value measurement (see 6.5.3). In the case where fair value of biological assets and agricultural produce cannot be determined reliably, cost measurement is allowed to apply. At that time the IASC Board contained thirteen country members (chapter 4) and these countries aligned into two main groups: those which supported fair value and those which supported cost measurement (see Figure 6.1). The final standard satisfied one of these groups by recommending fair value measurement. It may be possible that in order to satisfy the other group, the final standard allowed the use of cost measurement in particular cases. In explaining the final compromise, it may be difficult to identify whether the IASC considered the comments from the lobbying respondents or whether it wanted to satisfy the other group members of the IASC Board who preferred cost measurement. In this circumstance, the outcome seems to support institutional legitimacy theory. The final version of the standard would appear to satisfy all respondents in respect of the measurement issue. However, as regards the issue of reporting change of fair value the IASC did not appear to recognise the objection from industry and other respondent groups since the final version of the standard resembled the major views of professional accounting bodies and national standard setting bodies. This leads to the question whether the IASB sought to maintain the support of its member bodies and national standard setters.

10.2.1.2 Nature and structure of lobbying groups

The findings from chapter 8 and information from chapter 4 provide further support for the theory of political nature of standard setting and link to evidence in chapter 6.

Interviewees in chapter 8 directed the researcher to investigate the working stage of the steering committee and search for more information about how the IASC E65 was developed. Section 4.3 indicated the Australian accounting standard setter had exerted a strong influence on the proposed IASC E65. It may also be possible that the Australian standard setter exerted a significant influence in a later stage of setting this standard. This is because the Australian Accounting Standards Board (AASB) had an observer on the steering committee, as well as a member on the IASC Board and also sent a comment letter to the DSOP and IASC E65 supporting fair value measurement. The statement by the chairman of the AASB highlighted the ability of the Australian standard setter to play a leading role, pointing to his effort to promote his country's current accounting principle as an internationally accepted accounting principle. This finding is consistent with the study by Taylor and Turley (1986) indicating that those using a particular current accounting practice will seek to influence the standard setting process by introducing their current accounting practices. In this case, it is possible that the Australian standard setter influenced the international accounting standard in order to demonstrate to Australian companies that their accounting practice would be accepted in the international arena.

The results of chapter 6 section 6.6.2 suggested that the letter of comment from the International Federation of Accountants (IFAC) had the highest degree of correspondence to the final standard. The comment letter from the IFAC was prepared by a sub-committee of the Public Sector Committee. This committee was chaired by a person who had a strong accounting background in New Zealand (see section 6.6). New Zealand had a representative on the steering committee and was a member (in co-operation with Australia) of the IASC Board. The comment from the ICANZ also supported fair value. The foregoing discussion provides some

circumstantial evidence of the influence of Australia and New Zealand on setting IAS 41. It is reasonable that these two countries would seek to influence this standard because agriculture is a significant business of their economies¹⁴.

From prior literature, there is criticism that Anglo-American accounting has strongly affected IASs generally (see 2.4.1). In the case of IAS 41, based on the lobbying opinions on issues of accounting measurement, Canada and the US supported cost measurement, while Australia, New Zealand and UK supported fair value measurement. This may be the result from lobbying the IASC Board on which Canada and the US were also represented. Although no strong evidence suggests Canada and the US influenced the final standard, the IASC may be open to criticism on its policy in dealing with comments from its constituents. In future the IASB has to demonstrate transparency in the entire process of setting an accounting standard.

Chapter 6 also showed that some responses came from organisations or countries represented on the steering committee (chapter 4). If these comments were counted in finalising the standard, this may have affected the neutrality of the accounting standard because their views would have been counted twice. Also, it is not possible to know the views of all members of the steering group. The researcher interviewed two Thai members of the committee in order to obtain some information about the Thai position because they did not respond in writing to IASC E65. That leads to a concern that Thailand would not have be seen in the lobbying letters. In future, the IASB may be questioned about the transparency of its deliberation process if it does not reveal its policy.

10.2.1.3 Possible self-interest

The findings from chapters 6 and 8 are supported by the theory of self-serving interests. Chapter 6 provided some evidence that each group of respondents submitted letters to the IASC E65 containing reasons based on their self-interests.

¹⁴ Australia is a major exporter of agricultural products. Commodities account for 57% of the value of total exports, so a downturn in world commodity prices could have a big impact on the economy (World Factbook, 2003). New Zealand has a mixed economy which operates on free market principles. It has sizeable manufacturing and service sectors complementing a highly efficient agricultural sector (The Treasury's report, 2003).

Interviewees in chapter 8 commented on the possibility that on the steering committee, each country's representative supported only their major interest in the standard and opposed any issue that might affect their particular interest. If the standard proposed a desirable solution in the case of significant changes from their current practice, they would be agreeable. Minutes of the meetings would clarify such issues of transparency.

The results of chapter 6 indicated that self-interest motivation might drive those affected by the proposals to respond to the ED. In particular, the findings showed that Australian companies commented on IASC E65, arguing against the Australian standard setter (see 6.5.4). These findings provide evidence of the lobbying efforts moving from the national level to the international setting level. They could be said to show acceptance of the importance of IASs and national problems being transferred to an international arena.

Interviews provided further evidence of the reasons for argument against the ED. Interviewees indicated that a country, such as Thailand, using fair value measurement, needed more investment in improving the information systems. Moreover, the results of both interviews and questionnaires indicated that companies did not agree with disclosure requirements that required more items. Some of the requirements were considered to be sensitive information that would result in competitive disadvantage for the developing country.

The above findings are also supported by the theory of the political nature of standard setting. Parties interested in IASs and even members on the steering committee may use the political process of international standard setting to persuade the standard setter to write rules to their advantages based on their self-interest. In this case, some of them lobby in order to get their current accounting practices accepted, while others lobby only on a particular concern relating to a problem in the adoption of the standard in their countries.

10.2.1.4 Discussion of the alignment

The theory of political nature of standard setting explains the findings in chapter 6. Chapter 6 showed the alignment of countries in two groups, those which supported

fair value and those which supported cost measurement. Both groups included a mixture of developed and developing countries. However, the findings indicated that the member countries in the first group were represented on the steering committee while the second group had no representative. Comments from steering committee member countries supported fair value measurement, which may have resulted in the final standard being driven in the direction suggested by the first group. It is possible that during the working process of the steering committee, committee members were convinced to support fair value measurement. It is evident that almost all respondents from these member countries supported fair value. Only one country among steering committee member countries proposed cost as an alternative treatment but did not disagree with fair value. This suggests that Australia was successful in its lobbying efforts at this stage because IASC E65 was developed from the Australian accounting standard. Although the findings also pointed to the possibility that the final standard may have considered the comments both from other responses to IASC E65 and from the countries represented on the IASC Board, they suggest the stronger influence of the first group on the standard. This shows the importance of being part of the steering group and participating in the early stage of the setting process.

10.2.1.5 Pressures from the industry group with different business cultures

The findings from chapter 6 and 8 provided further evidence to support the theory of political nature of standard setting and self-serving interests. They revealed different attitudes to lobbying in the case of different nationalities. Australian companies lobbied IAS 41 but Thai companies did not. For example, Australian companies sent comments to IASC E65 to argue against the proposed accounting standard. Australian companies also grouped as an Association (G100) and gave another comment representing Australian business to the IASC.

In the case of Thailand, the lobbying efforts took place after the national standard setter finalised the standard, in order to delay an effective date or allow more alternatives. The companies grouped as an Association and submitted their collective comments to the national standard setter, regulators, and the government.

These findings support the political nature of standard setting theory both in setting the IAS and in setting a TAS, but this theory may be explained in different stages of setting a standard. A possible reason for this could be that setting a TAS might be less transparent and show lower involvement by its constituents in setting the IAS. The Thai interest groups of companies were not encouraged to get involved in setting a standard but they put some pressure on the Thai regulators.

The interviews in chapter 8 suggested they did not comment on E65 or any other exposure drafts of the IASC because they were not invited to do so. Another issue may be the issue of the language barrier. Most accounting programmes in Thailand are taught in English and IASC EDs are prepared in the English language. This may partly explain why Thai companies were reluctant to give any responses to the IASC. It also indicates a different business culture between Australia and Thailand. In future, the IASB should show more concern and work harder to get developing countries, such as Thailand, become more involved. The IASB should also consider the limitation for a country where English is not the first language. Another possible explanation of no response from Thailand is that the Thai accountants did not understand how important the proposed IAS was to Thailand and how this would affect them. If that is the case, they may not have realised that their comments could be heard by the international accounting standard setter, although their comments were ignored by the Thai standard setter. It is also possible that they were not sure whether comments from local companies in developing countries would be considered by the IASC, therefore, the time, cost and resources incurred in responding to the ED may have been viewed as a waste of effort. They would prefer to send their comments through their professional accountancy bodies that they believed would better represent their comments. It would also be easier to lobby at the national level because in many cases the government responded to what the companies requested. It is also possible that Thai companies may not have wanted their letters to be published on the IASC website, particularly if their comments argued against the Thai accounting standard setter. These issues may need to be addressed by the Thai standard setter and the international standard setter. The results from interviews and questionnaires showed that some companies did not even know about the proposed IASs. This may be a language barrier problem. The implications of these issues will be discussed in chapter 11.

As a country with an emerging economy, the main purpose of doing business in Thailand is focused on business operations. Accountants work in routine jobs, such as providing financial statements as required by the Thai accounting regulations. Company management may not realise the important role of accounting for the business. Accountants do not reach high positions in local organisations. Companies may not realise the benefits of getting involved in international accounting standard setting, particularly local companies who do not expect to be listed on the foreign stock exchanges. The need for IASs in Thailand may only be for use as a basis for setting TASs and not for fully adopting all IASs as the national accounting standard. Therefore, involvement in international setting may not be considered worthwhile when costs and benefits are compared.

10.2.1.6 Legitimating an accounting standard

The findings from chapters 6 and 8 support the legitimacy of the standards. Interviews in chapter 8 indicated that the major concern of people in Thailand and also those in other developing countries is fair value measurement. Chapter 6 showed that IAS 41 reflected the comments of those who supported fair value, namely, the professional accountancy and standard setting bodies. It seemed that it also considered other respondent groups by allowing cost measurement in the case where there is no active market. But, it is also possible that the IASC wanted to gain more support from professional accountancy and standard setting bodies who supported cost measurement. It is difficult to distinguish whether the IASC tried to legitimise the accounting standard for all respondent groups or whether it was specifically concerned about the group of professional accountancy and standard setting bodies.

Regarding the compromise by the IASC, interviews in chapter 8 suggested allowing cost measurement was possibly an excuse for companies in developing countries to continue using the cost method. They might be reluctant to apply fair value measurement. This also suggests IAS 41 would not have such a strong impact in developing countries and in some other developed countries where the current

accounting practices for agricultural assets are based on historical cost. Although interviewees accepted the benefits of fair value measurement, they would prefer not to have to change current accounting practices. Although apparent harmonisation could be seen by developing the IAS for agriculture, allowing the option for a case where fair value could not be measured might lead to questioning of the success of harmonisation of accounting standards.

10.2.1.7 Summary

The results supported the theory of self-serving interests (see 10.2.1.3 and 10.2.1.5) and the political nature of standard setting dominated by a particular interest group (see 10.2.1.1 to 10.2.1.5). The IASC showed its concern for legitimating the accounting standards, particularly among the professional accountancy and standard setting bodies and regulators, which supports legitimacy theory (see 10.2.1.1 and 10.2.1.6) among the IASC's main targeted constituents (Kenny and Larson, 1993). However, the findings questioned whether the IASC considered comments from other respondent groups. Moreover, harmonisation of the standard can be seen by developing IAS 41 but allowing the option of fair value measurement may lead to questioning of the success of harmonisation efforts (see 10.2.1.6). The findings showed no evidence of the existence of the agency relationship based on auditors and their clients.

10.2.2 GQ_{1b}: What is the extent of developing countries' influence on the international accounting standard setting process?

To help answer GQ_{1b} , research hypotheses H_{4a} and H_{4b} were formed. The findings in chapter 6 did not show any significant differences in the attitudes of developed and developing countries towards issues relating to IAS 41. Figure 6-1 in chapter 6 showed developed and developing countries aligned in two groups, one respondent group supporting fair value, and the other group supporting cost measurement. This section discusses relevant theories and links to evidence in chapter 8.

10.2.2.1 Relatively low participation from developing countries

The relative number of comment letters from developing countries was fewer than that of developed countries (see details in chapter 6, appendix 6F). Interviews in chapter 8 suggested there was more involvement from developed countries to lobby the standard. This apparent dominance of developed countries may have affected the neutrality of the final standard. In particular, self-serving interests may have motivated developed countries where agriculture is a significant part of the economy to lobby this standard. Self-serving interests may also have driven developing countries to do the same. However, it is possible that developing countries perceived the cost of participation to outweigh the benefits, indicated in their lower participation.

10.2.2.2 Coincidence of interests

The findings from chapters 6 and 8 gave further support for the theory of the political nature of standard setting. There were practical issues for investigating the political influence. Interviews (chapter 8) confirmed the conclusion from chapter 6 that the IASC recognised the views of some particular developed countries in supporting fair value. It appeared to recognise the views of some developing countries on cost measurement. However, this recognition also satisfied other developed countries who preferred cost. It appears that the comments from developing countries supporting cost measurement were incorporated in the final standard for agriculture as approved by the IASC Board. However, it is also possible that some representative members on the IASC Board from those developed countries supporting cost measurement, such as Canada, Germany, and the US, were influential on the standard on account of their current accounting practices. In particular, it was evident that at the meeting in 1999 the IASC E65 was not approved by the IASC Board because of disagreement from the German member (See 4.4.1). Figure 6-1 showed the alignment of countries supporting fair value or cost measurement. Each of these groups consisted of both developed and developing countries. Therefore, it is difficult to estimate the relative influence of developed and developing countries.

10.2.2.3 Discussion of the funding issue

The findings in this section supported the theory of the political nature of standard setting. The IASC may have to listen to its contributors. According to Kenny and Larson's (1993) finding, there may have been other influences on the IASC coming from its source of funding. The agriculture project was funded by the World Bank

and there was a representative from the World Bank on the steering committee on E65 but this person's opinion was not revealed. Reviewing the responses to the DSOP, the World Bank's comment supported all issues proposed. In light of the funding details discussed in chapter 4, it would be hard to argue against Kenny and Larson (1993) that the source of the funding of the IASC might influence its decisions. Before the restructuring of the IASC, the primary sources of funding for the IASC were the International Federation of Accountants (IFAC), professional accounting bodies, and other organisations on its Board (Kenny and Larson, 1993). Of those known to take positions on E65 and contribute to the IASC (see 6.6.2), the final version of IAS 41 was similar to the concerns of main contributors to the IASC, such as the IFAC, the Federation of Swiss Industrial Holding Companies, IAFEI, professional accountancy bodies (e.g. Australia, New Zealand, Italy, South Africa, Fiji, Zimbabwe) and international accounting firms (e.g. PriceWaterhouse, Arthur Andersen). It is difficult to indicate how IASC considered comments from these organisations. Although some professional accountancy bodies from developing countries held similar views to the final version of IAS 41, their comments were aligned with those of developed countries. If IASC wanted to satisfy these developed countries, it would also satisfy developing countries holding the same views.

10.2.2.4 Summary

The results supported self-serving interests theory (see 10.2.2.1) and the theory of the political nature of standard setting dominated by a particular interest group (see 10.2.2.2 and 10.2.2.3). The discussion about the participation of developed and developing countries and the funding issue raises question about the neutrality of IASs (see 10.3). With the lack of transparency of the process of setting IASs, it is difficult to indicate whether the IASC's decision to legitimise the standards was an attempt to satisfy developed or developing countries or both groups.

10.2.3 TQ₁: How relevant are IASs to Thailand?

To help answer TQ_1 , research hypothesis H_5 was formed. The findings from both interviews (chapters 7 and 8) and questionnaires (chapter 9) showed that IASs were perceived to be relevant to Thailand. The questionnaire results indicated that adopting IASs was thought to create more reliability and comparability in the eyes of

investors and users. This finding supports the study of Chamisa (2000) that IASs are relevant to developing countries, particularly those in which the private sector dominates the economy and a capital market exists. The Thai government has a policy of developing the stock market and has tried to facilitate foreign investment. The Thai government influences accounting standard setting in various ways in order to build up investors' confidence. Interviews in chapter 7 indicated that the government and regulators were the most important influential factors for adopting IASs in Thailand.

Harmonisation of accounting standards was perceived to be achieved by adopting IASs in Thailand. Both interviews and questionnaire respondents agreed about the benefits of IASs to Thailand but they also mentioned the problems in practice, in particular the limited knowledge of Thai accountants. Overall findings strongly supported the relevance of IASs to Thailand. Governmental policy developing the Thai capital market also indicated the relevance of IASs to Thailand in promoting its development. The modification of IASs is important to gain acceptance in setting TASs but may limit harmonisation of accounting standards.

10.2.4 TQ₂: What factors influence the extent of adopting IASs in Thailand?

To help answer TQ_{2} , research hypotheses H_{5} , H_{7} and H_{8} were formed. Prior studies have suggested a set of factors that may influence the adoption of IASs in developing countries. This section discusses influential factors in adopting IASs in Thailand.

10.2.4.1 Limited accounting knowledge

Interviews indicated that the main problem in adopting IASs in Thailand was limited accounting knowledge of Thai accountants, because Thai accountants are not familiar with some IASs introduced recently. Interviewees perceived that IASs were sometimes too complicated for countries like Thailand with developing capital markets and a weak accounting profession. Questionnaires supported the interview findings that indicated limited knowledge of accountants because of the lack of appropriate accounting education and training, which has led to the slow development of Thai accounting. Unfamiliarity needs to be rectified by improved learning and understanding. The findings reinforce the need for relevant training and development of accounting education in order to respond rapid changes in the global accounting environment.

10.2.4.2 Need for detailed instruction

Interviewees agreed that Thai accountants were familiar with detailed instruction. This is because accounting programmes use learning materials from US textbooks, which provide detailed instruction to help better understand accounting standards. Thai accountants were unfamiliar with applying professional judgement in any situations. IASs were also perceived to lack accounting textbooks and interpretation. Therefore, these findings reinforce the need for more interpretation and examples if IASs are adopted.

10.2.4.3 Level of economic development and strong government influence

The level of the country's economic development was perceived to be influential on the extent of adopting IASs in Thailand. There was no reference market price for all agricultural produce or biological assets and the agricultural futures market is at an early stage of development. Interviewees indicated that the government had a strong influence on TASs through the Ministry of Commerce and the stock market regulator (see 7.5.1.2).

The government may consider the economic and financial consequences at the national level. This means that adopting IASs in Thailand will help facilitate foreign investors and create investors' confidence. More foreign investments will help promote the growth of the Thai stock market and achieve governmental economic policy. Moreover, government intervention has legitimised TASs in order to get the Thai standard setter accepted by parties interested in the accounting standards. At a global level, as a member of IOSCO, the SET has promoted the global capital market by putting pressure on the standard setter to issue TASs quickly (see 7.3.2). At the same time, the government has sought to compromise accounting standards to favour all groups of local participants. These further compromises on the standards, particularly those adopted from IASs, may be an impediment to harmonisation of accounting standards.

10.2.4.4 Resistance to change and pressure from industry groups

The political nature of standard setting allows industry groups to put pressure on the standard setter directly and indirectly through the governmental agencies. Interviews indicated that a problem in setting TASs was the lack of co-operation from the interested parties. When an accounting standard was issued, these parties were often reluctant to comply with the standard. In particular, these parties resisted accounting standard proposals, which proposed different accounting measurement and disclosure requirements from current accounting practice. Accounting practitioners suggested they were not invited to participate in setting TASs. They grouped as an Association, including the Thai Bankers' Association and the Thai Chamber of Commerce, and submitted their collective comments to the standard setter, regulators and the government. Therefore, when the final standard was introduced, they had put some pressure on the standard setter in order to postpone the effective date or request for changes in some issues.

This finding is partly consistent with Kenny and Larson's (1993) finding indicating there may be resistance to change or opposition to any standard that conflicts with a domestic standard. Interviews also suggested that more disclosures would result in competitive disadvantage rather than expressed concern about providing relevant information for investors. This can be explained by cultural factors in Thailand.

10.2.4.5 Incorporating IASs in TASs

Many observations from interviews and questionnaires showed that perceived problems in adopting IASs in Thailand were frequently linked to problems in the process of Thai accounting standard setting rather than the problem of IASs themselves. The lack of clear communication (7.5.1.1) between the Thai standard setter and accountants resulted in misunderstandings about IASs and resistance to any change (7.5.2.3). In the past, the former TASB Board incorporated IASs with some strict modifications, such as eliminating some alternative treatments provided by the IASs in order to improve the comparability of financial reports. Although this was described by the standard setter as efforts to harmonise accounting practice, it seemed to obtain less acceptance from accounting practitioners. That attempt seemed to be moving towards uniformity (Tay and Parker, 1990). Strict modification by

eliminating alternative treatments may reduce the comparability of financial statements (McLeay *et al.*, 1999). This finding indicated that it was possible that the attempt to move towards uniformity might result in resistance by interest groups, in particular the particular accounting method might not be appropriate to some nature of companies. However, currently these TASs were revised to consider the needs of interested parties and to be consistent with IASs.

In some cases, such as accounting for troubled and restructured debts (TAS 34), the TAS allowed more alternatives than given by IAS 39 (paragraphs 109-119). In fact, IASs are the result of harmonisation efforts on accounting standards. On the one hand, further compromise by the standard setter may make the accounting standard more compatible with the countries, like Thailand, on the other hand, this may be viewed as an obstacle to full harmonisation of accounting standards between Thailand and other countries. In future, it would be helpful if Thai companies revealed their comments on a proposed IFRS to the IASB, so that any problem can be considered by the IASB. This will not only help promote harmonisation of the accounting standard, but the standard may also be more relevant to the country's accounting environment. The implications of the finding will be discussed in chapter 11.

Another problem learned from TAS setting was accounting practitioners needed more involvement and standard setters should show more transparency in the setting process (7.5.1.2). The case of Thailand may differ from international standard setting because it shows strong government influence in the accounting standard setting process. As a consequence, companies may not want their comments published or heard by the government so may prefer their comments to remain confidential. Although published comment letters are good evidence of due process and indicate more transparency in the setting process, non-publication of the comments may encourage more comments by parties interested in the standard. Under this circumstance, to ensure more relevant accounting standards to the country specific context, the standard setter may have to go for less transparency with no evidence of due process but may gain more participation as a consequence.

10.2.4.6 Summary

The findings supported the theory of the political nature of standard setting and the theory of economic and financial consequences at the national level. The difference between lobbying on IASs and lobbying actions in Thailand is lobbying is performed at different stages of setting accounting standards. Pressure from industry groups indicated lobbying efforts.

In international accounting standard setting, lobbying has been seen during the stage of drafting and public hearings for accounting standards before they are finalised (chapter 6). In Thailand, interested parties who thought they would be disadvantaged, opposed TASs after they were issued by the ICAAT (chapter 7). This finding indicates that in the institutional context the standard setter incorporates comments from its constituents in order to legitimise the accounting standard and gains more acceptance from interest groups. However, in Thailand institutional legitimacy theory works better under government intervention.

Further compromise may be an obstacle to full harmonisation of standards. Government intervention suggests a weak accounting profession. Interviews and questionnaires also pointed to a strong concern about the problem of limited accounting knowledge of Thai accountants. The stage of the country's economic development, including the level of capital market development, was perceived to be influential on the extent of adopting IASs in Thailand. Cultural factors were also perceived as influential in the case of Thailand. Most problems with adopting IASs emerge from opposition to the standard setting process rather than theoretical opposition. No evidence indicated the agency relationship between auditors and their clients.

10.2.5 TQ₃: What factors move Thailand towards adopting IASs?

To help answer TQ_{3} , research hypotheses H_{9a} and H_{9b} were formed. Harmonisation of accounting standards and economic and financial consequences at the national level drive Thailand's move towards adopting IASs. Interviews suggested governmental authorities and forces from international organisations were also highly influential, although the standard setter did not acknowledge any pressure from international

organisations to adopt IASs in Thailand. The government influenced in various ways the setting of standards to facilitate investors. More foreign investments will help recovery of the Thai economy. Questionnaires indicated financial analysts most frequently mentioned multinational corporations as being the most influential, possibly because they considered different accounting principles across countries an obstacle for multinational corporations. Chapter 6 also provided evidence that multinationals supported harmonisation of accounting standard by actively responding to E65, although they claimed they were not affected by this standard.

10.2.6 TQ₄: What factors influence the extent of compliance with adopted accounting standards?

To help answer TQ_4 , research hypothesis H_{10} was formed. This section links the findings from interviews and questionnaires and shows the key findings.

10.2.6.1 Key findings

• Unfamiliarity with new regulations

The problem frequently mentioned by respondents in chapters 7 and 9 was that after facing the 1997 financial crisis the new accounting standards were introduced very quickly and were effective immediately or even retrospectively. Accountants had no time to learn new accounting principles that were unfamiliar. They were resistant to the changes. Interviews indicated accounting education had not been developed in line with the accounting standards so there had been an implementation problem.

• Secrecy on established regulations

During interviews, company directors expressed the view that TASs required too many disclosure items, and competitive disadvantage could result from additional disclosure requirements. Cultural factors may explain their viewpoint. Although Thai accountants agreed with the adoption of IASs, they still felt secrecy was important and certain information should remain confidential to maintain competitive advantage. Cultural values may take a long time to change.

• Weak accounting enforcement

Interviews and questionnaires indicated accounting enforcement was a problem in Thailand. Although in questionnaires financial analysts were indifferent to the question about accounting enforcement, they nevertheless revealed they did not think financial reports provided enough information. That implied an accounting enforcement problem. Although each company was required to comply with TASs, listed companies had to provide additional disclosure reports.

• Weak accounting profession and strong government intervention

The government had intervened in the process of setting TASs. Government involvement in the process of setting accounting standards provides evidence of weak accounting profession.

10.2.6.2 Comments

Unfamiliarity with new accounting regulations suggests a problem in accounting education, confirming Akathaporn *et al.*'s (1993) comments on problems in Thai accounting education and Thai accountants' lack of sophistication. Respondents implied the problem might be due to weak accounting enforcement and weak accounting profession while there is strong government influence for the situation in Thailand. Weak enforcement and weak profession allowed secrecy (Gray, 1988). Slow development of accounting education, lack of understandability and compliance with accounting standards suggest an immature and poorly developed professional accounting identity.

10.2.7 AQ₁: How relevant is IAS 41 to Thailand?

10.2.7.1 Perceived relevance and irrelevance of fair value

Interviews in chapter 8 suggested that participating in the international accounting standard setting process resulted in greater relevance of IAS 41 to Thailand and other developing countries. Problems or limitations of the proposed standard were addressed and considered by the IASC when finalising the standard.

Respondents, both in interviews and questionnaires perceived IAS 41 as relevant to Thailand but were concerned about fair value measurement. However, interviews suggested fair value measurement might be appropriate for agricultural activity lasting longer than one year. For an activity shorter than one year, fair value might not be particularly useful because it required much effort and was difficult in practice. They were also concerned about costs and benefits comparison. The interview findings were similar to comment letters' findings, particularly from agricultural companies, indicating that fair value might be more appropriate for agricultural activity lasting longer than one year. This issue did not seem to be acknowledged by the committee when finalising the standard. Lack of acknowledgement of concerns from the IASC may result in lower involvement from interest groups.

However, interviewees pointed out that only a few Thai companies were involved in agricultural activities under the scope of IAS 41. The majority of Thai agricultural businesses process agricultural produce after harvest. The people who perform the agricultural activity are small farmers and this activity is carried out as a family business. This may partly explain why there was a lack of participation by Thai companies. Questionnaires indicated that financial analysts paid little regard to this standard because agribusiness is low volume trading. To-date, IAS 41 does not appear to widely apply to agricultural companies in Thailand. Currently, the tax authority does not allow use of fair value measurement. However, the growth in this sector and the need to attract investors will make this standard more relevant to Thailand in the future.

10.2.7.2 Secrecy

Current accounting disclosure practice pointed to the secretive nature of company accountants. Interviewees believed disclosures were more important to foreign investors than to local investors because foreign investors might have more experience using financial statement analysis. Management was concerned about maintaining the secrets of the business. Company directors interviewed recognised disclosures were important for investors but were very selective in their choice of what needed to be disclosed so as not to reveal too many company secrets.

10.2.8 AQ₂: What is the attitude to changing current accounting practice in agriculture in Thailand?

The findings strongly supported the theory of self-serving interests. Findings from questionnaires on perceived importance of having accounting disclosure items

indicating external auditors's comments were significantly different from those of their clients, supported agency relationship in the particular view as suggested by Puro (1984). Each group of respondents had a different interest in the accounting standard so used their self-interest as a basis for lobbying on the accounting standard. Interviews in chapter 8 suggested the banker and regulators supported fair value measurement. Companies sought to maintain their present position and therefore supported the current accounting practice. They considered it difficult to change from the current accounting practice since this would necessitate investing in a new accounting system. Therefore, they did not support fair value. External auditors were satisfied with applying cost measurement but were also supportive of fair value that would provide more relevant accounting information. From the questionnaires (chapter 9), financial analysts strongly supported using fair value measurement.

The statistical analysis of questionnaire findings concerning the perceived importance of having accounting disclosure items showed that distribution of responses between company accountants and external auditors differed significantly. External auditors were more supportive of the disclosure requirements of IAS 41. The external auditors mentioned transparency of accounting information. A previous study (Puro, 1984) of self-serving interests suggested that when new disclosure rules are required, the aggregate demand for audit services is increased through new disclosure requirements. This will benefit audit firms.

10.2.9 AQ₃: What factors influence the extent of adopting IAS 41 in Thailand?

10.2.9.1 Lack of fair value information

Interviewees indicated that the major concern about adopting IAS 41 was the lack of fair value information in many cases, in particular fair value of biological assets during the process of growth. When interviewees were asked to suggest a way to solve the problems if IAS 41 were adopted in Thailand, they all proposed applying cost measurement, which is the current accounting practice for agricultural business in such cases. This finding implies the need for a reference market or improving the accounting information system for financial reporting at fair value. However, if companies have to invest more in the accounting information system this will cost money, so they may prefer not to change current accounting practice.

10.2.9.2 Unfamiliarity with using professional judgement

The application of standards adopted from IASs may require the exercise of professional judgement. Auditors suggested the standard setter should provide additional guidelines because of Thai accountants' unfamiliarity with principle-based standards. In Thailand, more detailed instruction may be required because the IAS is written only as the main principle and Thai accountants are familiar with the rules-based approach. It would be difficult to apply professional judgement in this situation. External auditors and regulators pointed out that due to the lack of specific concrete guidelines on fair value measurement, more examples and additional guidelines were required to help preparers work on the accounting standard. Overall findings suggested that problems in accounting education might also need to be addressed; in particular, respondents perceived that using fair value measurement would provide more relevant information so accountants should be trained to apply professional judgement.

10.2.9.3 Secrecy

IAS 41 requires more disclosure requirements and much more detail compared with current accounting practices. Interviews revealed the banker and regulators agreed with more disclosure while company directors were not convinced. They believed that more disclosure requirements would affect competitive advantage since information disclosed could be used by other parties to take advantage of the company. This implied companies were concerned more about secrecy than transparency, and suggested Thailand is high in secrecy and strong statutory control (weak professionalism), confirmed by the need for detailed instruction and specific concrete guidelines (Gray, 1988). The findings provided strong evidence of culture factors influencing the extent of adopting IAS in Thailand.

10.3 Evidence on the problems of IASs for developing countries

Table 10-3 summarises the research findings in terms of issues arising from the lobbying study, interviews, and questionnaires.

The findings suggested the benefits of IASs to Thailand. However, when adopting IASs in Thailand, they should be modified so as to be relevant to the local

accounting environment with particular considerations paid to the limitations in accounting education, the weak accounting profession and weak accounting enforcement. IASs are relevant to Thailand, since they will help to facilitate the country's economic policy which seeks to promote development of the capital market development. Practical problems may need to be addressed by the standard setter when adopting IASs.

Issues	Research findings	Section
Benefits of IASs/ Relevance of IASs	Supported by TQ ₁	10.2.3
	Supported by AQ ₁	10.2.7.1
Neutrality of IASs	Questioned in GQ _{1a}	10.2.1.2
	Questioned in GQ _{1b}	10.2.2.4
Anglo-American accounting influence	Not supported by GQ _{1a}	10.2.1.2
Cultural factor	Supported by TQ ₂	10.2.4.4
	Supported by TQ ₄	10.2.6.2
	Supported by AQ_{1}	10.2.7.2
	Supported by AQ ₃	10.2.9.3
Problem of accounting education	Supported by TQ ₁	10.2.3
	Supported by TQ ₂	10.2.4.1
	Supported by TQ ₄	10.2.6.2
	Supported by AQ ₃	10.2.9.2
Problem of Accounting profession	Supported by TQ ₂ ,	10.2.4.6
	Supported by TQ ₄	10.2.6.2
Problem of Accounting enforcement	Supported by TQ₄	10.2.6.2

 Table 10-3: Summary of issues relating to IASs and developing countries

The findings from chapter 6 questioned the neutrality of IASs. Interviewees suggested the need to revisit comment letters to clarify the standard setting process further to ascertain whether Australia and New Zealand, where agriculture is a significant business of the economy, influenced the international accounting standard setting which may have affected the neutrality of the final standard. However, interview and questionnaire results suggested IASs were more neutral than US GAAP. A possible interpretation for apparently conflicting results may be that although developing countries might have questioned the neutrality of IASs, they still considered them more neutral than US GAAP which are based on one country's accounting principle. In future the IASB has to be more transparent and also demonstrate its independence.

While the findings indicated strong influence from Australia and New Zealand, no other strong evidence indicated that other members in the Anglo-American accounting group, such as the US or Canada, influenced the standard. Moreover, the results showed they aligned into two groups, each supporting a different approach. However, it is possible that Canada and the US influenced the final stage of setting because the final version of the standard allowed cost measurement where fair value could not be measured reliably. At this stage of the IASC's decision, these two countries had representatives on the IASC's main board. The ultimate version may have been a compromise by the IASC to satisfy both sides.

The findings in this study supported the suggestion by Brown and Tarca (2001) that a large number of countries with an interest in international standards and various coalitions and interest groups emerged within the IASC. Countries are aligned by their interest in the accounting standard, but economic and financial consequences vary by country. Greater involvement in the standard setting process leads to successful lobbying. Cultural factors, accounting education and professional training, as well as accounting enforcement were perceived to be strong explanatory factors influencing the extent of adopting IASs in Thailand. Cultural factors may take time to change.

10.4 Evaluation of Theories

Theories relating to standard setting were discussed and critically evaluated in chapter 2. Their applicability to developing countries was also discussed (2.6). These theories were employed to formalise hypotheses (chapter 5) tested by using three research methods (chapters 6 to 9). This section will help answer GQ_3 .

Table 10-4 outlines the summary of theories that will be discussed in terms of the evidence of research findings provided in the earlier sections. The discussion will focus on general implications for all countries and for developing countries, with particular attention paid to Thailand.

10.4.1 Political nature of standard setting

The political nature of standard setting provides a strong explanation of setting both international accounting standards and TASs. The dominance of particular interest groups in setting IAS 41 showed the political aspect of accounting standard setting. With open due process the interest groups actively lobbied for or against the proposed accounting standard. The issues of concern to the majority of the

respondents were incorporated in the final standard. The findings suggested there were many lobbying efforts from respondents at different stage of the development of the standard. It is also evident that some respondents came together as a representative group in order to lobby against the proposed accounting standard. The nature and structure of the lobby groups, the balance of the committee and relative participation from developed and developing countries are all factors, which lead to doubt about the political neutrality of the process.

Theories	Research findings	Section
10.4.1 Political nature of standard setting	Strongly supported by GQ _{1a}	10.2.1.7
	Strongly supported by GQ _{1b}	10.2.2.4
	Strongly supported by TQ ₂	10.2.4.6
10.4.2 Financial consequences (self-serving	Strongly supported by GQ _{1a}	10.2.1.7
interests and cost-benfit aspects)	Strongly supported by GQ _{1b}	10.2.2.4
	Strongly supported by TQ ₂	10.2.4.6
	Strongly supported by TQ ₃	10.2.5
	Strongly supported by AQ ₂	10.2.8
10.4.3.Legitimacy theory	Moderately supported by GQ _{1a}	10.2.1.7
	Moderately supported by GQ _{1b}	10.2.2.4
	Strongly supported by TQ ₂	10.2.4.6
10.4.4 Agency theory	Not supported by GQ _{1a}	10.2.1.7
	Not supported by TQ ₂	10.2.4.6
	Supported by AQ ₂	10.2.8
10.4.5 Harmonisation of accounting standards	Strongly supported by GQ1 _a	10.2.1.7
	Moderately supported by TQ ₁	10.2.3
	Moderately supported by TQ ₂	10.2.4.6
	Moderately supported by TQ ₃	10.2.5
10.4.6 Government influence	Strongly supported by TQ ₁	10.2.3
	Strongly supported by TQ_2 .	10.2.4.6
	Strongly supported by TQ ₃	10.2.5
	Strongly supported by TQ ₄	10.3.6.5

 Table 10-4: Summary of theories and research findings

10.4.2 Financial consequences in terms of self-serving interests and cost-benefit aspects

Research findings indicated that the theory of financial consequences had high explanatory power in setting accounting standards. In international accounting standard setting, it is evident that Australian companies did not agree with the Australian accounting standards and sent letters to the IASC in order to lobby the accounting standard at the international level against applying fair value measurement. This shows that when countries move towards the adoption of IASs, the lobby efforts from some interested parties also move towards the international setting level. In Thailand, the cost of change from current accounting practice as the compliance cost is the financial consequences considered in cost-benefit analysis, most frequently mentioned by company accountants when opposing the proposed accounting standard. This also well explains the lobbying motivation of different lobby groups in setting accounting standards.

10.4.3 Legitimacy theory

The IASC showed a strong concern in promoting harmonisation. Comments from respondents, particularly from professional accountancy and standard setting bodies, were incorporated when finalising the standard. This showed the IASC's effort to legitimise the accounting standard among countries through wider acceptance from national professional accountancy and standard setting bodies. However, there was no evidence of any strong influence from developing countries and other groups of respondents in setting IAS 41. The lack of transparency in the process of setting IASs questions the explanatory power of legitimacy theory. Legitimacy theory provides a moderate explanatory power relative to other theories in setting IASs.

In the case of Thailand, the government played a major role in the standard-setting process to legitimise accounting standards to gain acceptance by interest parties in Thailand and in the global arena. The government helped to legitimise TASs by asking the standard setter to reconsider several accounting standards (see chapter 3, section 3.10.4) so as to gain acceptance from accounting practitioners.

At the international level, legitimacy theory provides a moderate explanatory power, while at a country level the theory can better explain the setting of TASs under government intervention. This suggests the theory provides a different level of explanation in relation to the institutional environment and how it works.

10.4.4 Agency theory

Agency theory appears to be morderately supported. Puro (1984; see 2.2.3) took a particular view of agency theory that indicated one relationship between auditor and client, the auditor's role as that of an agent and the client as the principals. Auditors are expected to lobby for rules, which benefit their clients and, in the process, benefit audit firms. According to evidence provided in chapter 6 for setting the international

accounting standard, there is no evidence of agency relationship. However, in setting TASs, the results from interviews also show no relationship of these two groups, companies and auditors, but questionnaires indicated agency theory could explain the relationship between external auditor and company. The findings from questionnaires showed external auditors' comments were significantly different from those of their clients, in particular the perceived importance of having disclosure items. This finding could also be explained by theory of self-serving interests that when new disclosure rules are required, the aggregate demand for audit firms.

10.4.5 Harmonisation of accounting standards

IASs are the result of efforts to increase harmonisation of accounting standards. IASs are incorporated in TASs, with certain modifications to align with the Thai business environment. The results from the analysis of comment letters to IASC E65 compared to IAS 41 indicated that the final standard allowed the use of cost measurement in the case where fair value could not be reliably measured. The IASC attempted to legitimise or compromise the accounting standard at the international setting level in order to obtain agreement from the international business community, professional accountancy bodies, and standard setting bodies.

When the IAS was adopted in Thailand, it was further compromised in order to gain legitimacy from local participants. This local compromise may reduce harmonisation of accounting standards. However, if this compromise makes the accounting standard more reasonable and more understandable, it will be helpful for improving the quality of financial information.

At the global level, the IASB puts much effort into harmonisation of accounting standards. However, if the economic and financial consequences of standards vary by country, this may lead to limitation in the outcome for practical harmonisation.

10.4.6 Government influence

All discussions referred to government intervention. Strong government influence is correlated in legitimacy theory to explaining the process of setting accounting standards in the case of Thailand. The government has intervened in the process of

-

setting accounting standards. The importance of the government influence is also linked to the weak accounting profession. The results found in the case of Thailand are similar to results in prior studies (see 2.2.1.3) that in developing countries where a capital market exists, the involvement of government in setting accounting standards results from the weak accounting profession. The standard setting body was not independent from the government, which differs from the situation in developed countries, such as the UK, the US and Australia.

10.4.7 Evaluation

The theory of the political nature of standard setting and financial consequences (in terms of self-serving interests and cost-benefit aspects) are the most powerful theories for explaining evidence presented in this thesis on the process of setting IAS 41 and on setting accounting standards in Thailand. They occurred most frequently in the arguments and interpretation of findings. All findings are linked to politics in various forms. In the case of Thailand, the theory of the political nature of standard setting may better explain the standard setting process because political pressure seemed to be stronger than economic pressure. The findings showed the very strong influence of the government in setting Thai accounting standards leading to the conclusion that government influence was considered to be an aspect of 'political nature' with the close involvement of government in economic policy. Supporting institutional legitimacy theory, the strong government influence over procedures ensures Thai accounting standards gain wide acceptance by interested parties inside and outside Thailand. But, in international standard setting, it is difficult to indicate whether the IASC tried to legitimise the standard among its constituents or other respondent groups. Harmonisation of accounting standards is also defined as a political process. It is more powerful in explaining IASC's attempts to develop IASs. However, when IASs are adopted or adapted, further compromise by the national standard setters may be an obstacle for harmonisation. Finally, the evidence from questionnaires on issues of IAS 41 support that there is the agency relationship between auditors and their clients.

CHAPTER 11

11. Summary, Implications, Contribution, Limitations and Suggestions for Further Research

11.1 Introduction

The purpose of this chapter is to summarise the achievement of the general objectives (11.2) and to explain the main implications emanating from them (11.3). The presentation of the main contribution (11.4) implied by meeting the objectives of the research, in relation to the associated limitations (11.5), is intended to present an overall assessment of this study. Issues of particular interest raised by this study, are discussed as suggestions for further research (11.6).

11.2 Achievement of objectives

11.2.1 Relevance of IASs to developing countries

In relation to the general objective GO_1 , the findings suggested that Australia and New Zealand as member countries of the so-called 'Anglo-American' group exerted strong influence during the process of setting IAS 41. However, with limited access to information about the IASC's decision on IAS 41, it is not possible to know whether other members of the Anglo-American group as members of the IASC Board had any influence on the final standard. As evidenced from this study, the single label 'Anglo-American' influence cannot be applied because Australia and New Zealand showed strong support for fair value measurement whereas the US and Canada supported cost measurement. The findings also revealed the alignment of two groups with each group, agreeing internally on issues relating to accounting measurement but both groups were split on some other issues. One group supported fair value measurement while the other supported cost measurement. Each group consisted of a mixture of developing and developed countries.

• Participation of developing countries

The findings related to the nature and structure of lobby groups and the balance of participation from developed and developing countries raise concerns about the ability of the IASC in the past and the IASB in the future to remain politically neutral. If the IASB continues operating in this way, it could be open to criticism on its policy in dealing with comments from its constituents. Moreover, findings in this study (10.2.2.3) seemed to confirm Kenny and Larson's (1993) suggestion that the source of funding of the IASC may have influenced its decision. This would affect the confidence of developing countries because most of them are poor and lack the resources to contribute to the development of the IASC/IASB. This could result in a negative attitude towards the future relevance of IFRSs to developing countries.

The findings showed that the IASC gave developing countries opportunities for participation in the process of setting an international accounting standard. More than half of the members of the steering committee on ED 65 were from developing countries. Initially, a Draft Statement of Principles mainly asked questions about the scope of the standard and the definition of biological assets and it proposed the measurement of biological assets and agricultural produce at fair value for all circumstances. Developing countries expressed concerns about fair value for all circumstances. As a result, in E65 the IASC showed more concern for fair value measurement in the case where an active market does not exist and fair value cannot be measured reliably. Questions asked in ED 65 reflected concerns about these problems. It is possible that future due process may help make IFRSs even more relevant to developing countries.

Further evidence showed there was a lack of transparency in the process of IASC deliberation. In particular, the Board conducted a field test during the exposure period indicating its particular interest in testing by companies based in emerging market countries, in addition to more developed countries. During this stage, the responses to the field test questionnaire remained confidential. A major change took place from E65 to IAS 41 when the final version of the standard allowed the use of cost measurement where fair value could not be measured reliably. Concerning the basis for conclusions on IAS 41 (paragraph B19, IAS 41), the IASC indicated there was a balance mixture of arguments from responses to the questionnaire and responses to the questionnaire a most important part of the process was not

disclosed in the public domain. In future, the IASB has to demonstrate transparency in the entire process of setting IFRSs.

There was low involvement from developing countries compared with developed countries in the various stages of setting IASs. Their main involvement was working on the committee. In future, the process of international standard setting should be planned so as to ensure full participation from both developed and developing countries and full disclosures.

• Implications for developing countries

The findings show the relative applicability of theories in explaining the relevance of IASs to developing countries. However, as warned by Peasnell (1993) the dangers of making generalised conclusions about accounting in developing countries, national environments and accounting needs differ greatly from country to country. Therefore, the findings of the particular country's study may not be developed as a genralisation but the research methodology which has been used in this study can be generalised for the study of other developing countries. More importantly, the research should first understand the particular country accounting environment before making the analysis in order to form the expectation and not be surprised if the results of the findings are different from the case of Thailand.

11.2.2 The case of Thailand

In relation to general objective GO₂, the case of IAS 41 in Thailand was chosen for study. The findings revealed government influence had high explanatory power in setting Thai accounting standards. The government intervened in the process of setting TASs. In Thailand pressures from the industry group existed although these were in a different form from those of Australian companies. Cultural factors in the form of high secrecy and high statutory control, and a weak accounting education were perceived to provide a good explanation for the extent of adopting IASs in Thailand, followed by a weak accounting profession and loose accounting enforcement. With its independent historical background Thailand feels it can choose the best standards to adopt or modify to fit the economic conditions of the country.

However, the compromise by the Thai standard setter on the standards may be an obstacle for harmonisation of accounting standards.

The findings showed lack of understanding of IASs and unfamiliarity with IASs by accounting practitioners in Thailand, although they supported the relevance of IASs. These problems came from language problem or the problem of understanding or interpreting the wording of the TASs translated from IASs. Even the words translated from English to Thai carried the same meaning. For example, the interviews suggested that there were misunderstanding of the meaning of fair value and market value. Some people interpret they are the same and this miscomprehension was also found in the comment letters on IASC E65. The commentators argued against E65 and gave the reason of no active market in such a country. Therefore, it is impossible to determine market value which is a proxy of fair value. That implied no market value would be a problem in arriving at fair value. The IASB and the national standard setter should be concerned about this problem in order to achieve in the higher quality of financial reporting. There are some examples of misunderstanding the TASs given in this study (i.e. the case of IAS 36: impairment of assets, p. 200 and understanding of 'fair value', p. 224)

The interviews also gave evidences of problems of unfamiliarity with using professional judgement. The application of standards adopted from IASs may require the exercise of professional judgement. In Thailand, more detailed instruction may be required because the IAS is written only as the main principle and Thai accountants are familiar with the rules-based approach. It would be difficult to apply professional judgement in this situation. This finding shows the problems of translation of standards to a different culture.

Other problems associated with adopting IAS emerged from opposition to the standard setting process rather than theoretical opposition. These findings reinforce the need for relevant training and development of accounting education to successfully respond to rapid changes in the global accounting environment. The government has to help the companies to provide accounting information in compliance with the standard if it wants the accounting standard to work effectively.

333

11.2.3 Discussion of theories

In relation to the general objective GO_3 , the findings are as follows (see also 10.3). Standard setting theories were applied in an attempt to explain the process of setting international accounting standards and Thai accounting standards. Research findings indicated that the theory of the political nature of standard setting and the theory of financial consequences are the strongest explanations for lobbying on accounting standards (see 10.4.7).

The political nature of standard setting is a good explanation of setting both international accounting standards and Thai accounting standards. With the political nature of standard setting, groups of countries may be able to exert influence. The findings suggested an aspect of political pressure on the international standard setting process. The discussion of the DSOP was based on fair value measurement. IASC E65 contained similar requirements to those required in the Australian accounting standard, AASB 1037 (see 4.3). The project manager who first developed an international accounting standard for agriculture came from New Zealand. Comments from the Australian and New Zealand accounting standard setters showed their support for fair value measurement. Cost measurement was brought into consideration by the IASC main board, possibly because the IASC wanted to satisfy other members on its board. This also satisfied other respondents to E65 who questioned the reliability of fair value. These findings suggest the political nature of standard setting could allow a powerful country to exert pressure on the setting process. One interesting point here is that although the final version of a standard may satisfy all groups of respondents at some level, participation in the early stage, with consistency in each stage of setting, may allow a country to control the main direction of the standard.

The theory of financial consequences explains the motivation for lobbying based on respondents' self-interest. Changing the accounting measurement method from historical cost to fair value mentioned by respondents as requiring more investment in information systems, increasing the cost of compliance, and possibly resulting in increased tax burdens, were explained by cost-benefit aspects. The standard setting bodies and professional bodies, particularly from developing countries, indicated their concerns that the reliability of fair value measurement would affect the quality of financial reporting of agricultural companies. Unreliability of fair value measurement could provide companies with the opportunity to manipulate accounting information. This would affect investors' confidence in companies' financial reports. These concerns appear to be supportive of the theory of self-serving interests. The findings showed that respondents to IASC E65, in interviews and questionnaires, used their concern for self-interest as reasons to support or reject the proposed standard. Economic and financial consequences well explain the lobbying motivation of different lobby groups in setting accounting standards. To the extent that economic and financial consequences of accounting practices vary by country and to the extent they are considered in the standard-setting process, they present an important obstacle to global harmonisation.

Legitimacy theory can moderately explain the process of setting accounting standards because there has been a lack of transparency in the international standard setting process, and in the case of Thailand, because government intervention has been observed.

Agency theory as suggested by Puro (1984), that takes a particular view of a possible relationship between auditors and stockholders, appears to be supported in this case because comments from auditors differed from those of their clients and that evidence indicated a possible relationship. This study took this particular view of agency theory because most businesses in Thailand are family-owned business and run by members of the family.

Overall, relevant theories may have to be modified or approached in a way relevant to particular institutional characteristics under research. For example, agency theory based on the relationship between management and stockholder may not be useful for understanding this case. It may need to be redefined to fit Thailand since most businesses in Thailand are family-owned. Agency theory based on the auditor and client relationship by Puro (1984) was expected to be more relevant for the case of Thailand because auditor and client work very closely. Legitimacy theory requires modification to fit and explains the case of Thailand where the government has exerted a strong influence on the process of setting accounting standards and the Thai standard setter does not seem to be as independent as in developed countries.

11.3 Policy Implications of research findings

The results of this research study have implications for the IASB and for national standard setters/government in developing countries, in particular Thailand. They are discussed below.

11.3.1 Implications for the IASB

The examination of lobbying on IAS 41 was performed to assess the relevance of IASs to developing countries. Although this study provided indications that the IASC modified the draft of the agriculture standard in accordance with respondents' comments, there was lower involvement from developing countries in the international standard-setting process than from developed countries. The proportion of comment letters from developing countries was lower than the proportion from developed countries. If the comments from professional accountancy and standard setting bodies led to revision of the accounting standard, other developing countries should be encouraged to comment so that IASs will be based on internationally accepted accounting principles. In future developments of standards, the IASB should encourage responses or more involvement from developing countries.

There was evidence of strong influence from some developed countries on the IAS 41 setting process. The IASB must therefore find a balance between ensuring that the IASB is accepted among its members and parties interested in IASs and that its standards are not dominated by the demands of self-serving interest groups. Otherwise, developing countries may question the relevance and also the neutrality of IASs. The findings suggested that the IASB should demonstrate its independence and show more transparency in the standard-setting process. However, the restructuring of the International Accounting Standards Committee has shown more independence and transparency in the deliberation process.

Interviewees in chapter 8 questioned the criteria for selecting representatives, particularly representative from developing countries, because these representatives

may not fully understand the problem of developing countries. They may have had an educational background, working experience or professional training in developed countries. Moreover, some of them had worked for the major international accounting firms. It is therefore difficult to assess their views whether they were based on international or local perspectives. If that is the case, they may not fully understand the problem in their own countries. Moreover, some of them worked for the major international accounting firms. It is difficult to indicate their thinking of international or local perspectives. Moreover, relevant information, such as minutes of meeting, is not available to help investigate this issue. Lack of transparency of the IASC may be open for criticism. These findings lead to a question about how the IASC selected the representatives working on the committee and what qualifications they were expected to have.

This study also recommends developing countries takes a more active role in the international standard setting process in order to get their voices heard by the IASB and viewed in the public domain.

11.3.2 Implications for national standard setters

The relevance of IASs to a developing country depends on the needs which they are expected to serve and the specific national environment in which the standards are to be applied. In the case of IAS 41, findings showed that degree of country economic development, particularly a developing or immature market for agriculture, cultural factors, slow development of accounting education and the accounting profession may be obstacles to fully implementing IAS 41 at once. At a national level, the standard setter may need to provide more detailed guidelines and illustrative examples in the Thai context and should work more closely with IASs. In particular, the findings from interviews and questionnaires showed particular concern about these issues.

In terms of the needs of the country, Thai economic policy is to develop the Thai capital market. In particular, after the 1997 economic crisis investors questioned the quality of financial reporting. The government has played a main role in adopting IASs, exerting significant influence on the standard-setting process. Although IASs

were perceived to have benefits, there was also mention of problems. The main problems were from slow development of accounting, a weak accounting profession with strong government influence, and loose accounting enforcement. This study also indicated that the preparers preferred an accounting standard less demanding in terms of measurement and disclosure than standards. This was explained by strong secrecy as a result of cultural factors. Therefore, the regulator needs stricter rules and more serious accounting enforcement. These factors were considered influential on the extent of adopting IASs in Thailand. As discussed in chapter 3, Thailand has not fully adopted IASs. Most TASs adapted from IASs are much stricter than IASs by eliminating some optional treatment allowed by IASs in order to increase comparability among companies. But, in some other cases, the Thai standard setter has allowed more alternatives than IASs by incorporating US GAAP or other appropriate methods in order to help companies. This has resulted from companies' opposition and the government has asked the standard setter to reconsider. However, further compromise by the standard setter may be obstacle to harmonisation. The users of financial reports may question the quality of companies' financial reports prepared in accordance with TASs.

Local companies should be encouraged to become more involved in the international standard-setting process because IASs are mainly used in setting Thai accounting standards. Active involvement by local companies may result in more relevance of IASs to their needs and ensure their comments or problems are heard by the IASB and publicly recorded. Users of financial reports should also be educated to pay more attention to TASs so that high quality financial reports are prepared based on sound accounting principles. Their need for more relevant information could be heard by the standard setter.

This study has aimed to investigate opinions in advance of adopting IAS 41. The findings may be helpful to the Thai standard setter for incorporating IAS 41 into the Thai accounting standard for agriculture.

11.4 Contribution to knowledge

This study firstly provides an understanding of the relative applicability of standard setting theories in explaining the process of setting Thai accounting standards. The theory of the political nature of standard setting provides the strongest explanation for the case of Thailand. The findings showed that setting accounting standards is the political process by which the Thai government exerts strong influence on the standard setter in order to achieve the country's economic policy (e.g. promoting the capital market development, and assisting the survival of Thai businesses facing financial difficulties after the 1997 financial crisis). Financial consequences explains well the motivation of parties interested in the standards trying to put pressure on the standard setter to write the rules to their advantage. But, there is lack of transparency in setting TASs since businesses were not allowed by the standard setter to participate in the process so the parties interested in the standards could not successfully lobby the standard setter. Therefore, they lobbied against the standard setter to the government. The government asked the standard setter to revise the standards taking into consideration the complaints from business. Finally, the standard provided more alternatives to satisfy all groups. This finding supports legitimacy theory. The standard has to be legitimised to reflect the social decision. In the case of Thailand, this theory explains why the former Thai standard setter did not gain acceptance from businesses. Agency theory offered an explanatory power in this case. Moreover, the findings showed the relationship between companies and auditors in Thailand is that the auditor is likely to give their clients direction and acts in its own interests. Notably, auditors working with international accounting firms are respected among the business community because they receive relatively high professional accounting training from their firms.

Secondly, this national study contributes to a better understanding of factors influencing adopting IASs in developing countries. The case study of Thailand was undertaken by using interviews (chapters 7 and 8) and questionnaires (chapter 9).

Thirdly, this study fills the gap in the literature, particularly relating to the relevance of IASs in developing countries. Chapters 6, 7 and 8 provided strong evidence

explaining the international standard setting process that makes IASs relevant to developing countries.

Fourthly, this study extends the research method for lobbying studies which have used content analysis of comment letters on ED. This study used interviews together with content analysis of the letters to obtain other views from countries which did not give any response. In particular, the findings showed low responses to ED 65 from developing countries so interviews could allow the researcher to obtain a more comprehensive overview of the viewpoint of these countries.

Finally, the findings revealed political pressure from countries to be there at the early stage of setting process (Australia and New Zealand in this study) and show potential conflict in the country (Australia in this study) between the national standard setter and the industry group moving towards the international standard setting level. The lack of transparency in the international standard setting process, for example, in gaining access to documents on how the IASC came to its decision on finalising the standard may have limited study outcomes and fruitful understanding of the study.

11.5 Limitations

There are several limitations in this study. First, this study focused primarily on a single issue of IAS 41. Further issues need to be explored to support the generalisability of this study's findings to other issues based on IASs.

Secondly, there were limitations during the interview procedures. Although interviewees were willing to discuss issues on incorporating IASs, some of them may have felt uncomfortable about commenting on issues related to particular persons. Most of them used to work together and knew each other personally, which may have generated bias since they would have been unwilling to express a negative opinion about other colleagues. Moreover, another limitation of interviews on the specific issue of IAS 41 was that some respondents did not have direct experience of this particular issue; therefore, their comments were likely based mainly on theoretical concepts. Some of them refused to comment on particular issues of this accounting standard. There was a limitation in the time period of this study which occurred before IAS 41 had been adopted in Thailand. However, if the research had

been performed after this period, the issue may no longer have been of interest, people might have been unwilling to discuss it, and persons directly involved in setting IAS 41 may have been unable to recall events during the process.

The researcher also acknowledges the limitations of the questionnaire survey. First, financial reports of agricultural companies were used infrequently by financial analysts. Therefore, comments of financial analysts on issues specifically related to agricultural companies were limited. Secondly, specific issues related to accounting for agriculture had not been studied by the respondents. Main issues related to the accounting concept required respondents to understand current accounting practices and the proposed accounting principle of IAS 41, commenting from their accounting knowledge background and working experience. Respondents were more enthusiastic about commenting on general issues, perhaps because at the time of the questionnaire survey, IAS 41 had not been incorporated in TASs. Some respondents revealed they had no knowledge about IAS 41. Therefore, the comments of some respondents may have been limited. However, the respondents were willing to answer questions directly related to their own experience. The researcher found agricultural companies resisted those changes in the measurement method they felt uneasy about following. Thus, there may have some bias in their answers to the questions. The questionnaire analysis was based on relatively small samples for statistical purposes. Thus, the results should be interpreted with caution.

Finally, there was a lack of accessibility to some relevant information for making further analysis, such as minutes of meetings to show how the IASC arrived at the decision in finalising the accounting standards, and returned questionnaires for field test remained confidential and were not available in the public domain. These are considered limitations in this study, particularly in the attempt to interpret research findings.

11.6 Suggestions for further research

Suggestions for further research are discussed below.

• Expansion of the study

It was mentioned in the limitations that results were time specific because the investigation was carried out before IAS 41 had been adopted in Thailand. It would be interesting to conduct a follow-up study to compare the results after IAS 41 had been adopted in Thailand. Interviewees in the present study could be asked to participate in a follow-up interview. New questionnaires could be distributed to examine the results of the implementation of adopting IAS 41 in Thailand.

• Extension of the study

Due to time constraints, this study investigated only one single issue of IAS 41. Further studies could look at other issues relevant to IASs in Thailand, and examine how IASs have been made relevant to developing countries.

• Comparative study

The study could be replicated in other developing countries since it employed a structured questionnaire and semi-structured interview. A comparative study on Thailand and other developing countries could be undertaken to benefit the body of knowledge relating to developing countries.

Bibliography

AASB and PSASB (1999). "International standard-setters follow Australia's lead on accounting for living assets", Media Release, on 8 July 1999, available from http://www.aasb.com.au/whatsnew/media_docs/aasb_mr_99.pdf

Abd-Elsalam, O. H. and Weetman, P. (2003). "Introducing International Accounting Standards to an emerging capital market: relative familiarity and language effect in Egypt," *Journal of International Accounting, Auditing and Taxation*, Vol.12, pp. 63-84.

ACCA (2001)."Observance of International Accounting Standards: Factors Explaining Non-Compliance", A Summary of ACCA Research Report No. 74.

Accountancy (1999). "Sun shines on IASC troubles", Vol.123 (1268), p.7.

---- (2002). "The big debate," Vol. 129 (1301), p. 1.

Adams, C. A. and McMillan, K. M. (1997). "Internationalizing financial reporting in a newly emerging market economy: The Polish example", *Advances in International Accounting*, Vol. 10, pp. 139.

Adhikari, A., and Tondkar, R.H. (1992). "Environmental Factors Influencing Accounting Disclosure Requirements of Global Stock Exchanges," *Journal of International Financial Management and Accounting*, Vol.4 (2), pp. 75-105.

AFA (2003). ASEAN Federation of Accountants, website: <u>http://www.afa-central.com</u>

AFET (2003). The Agricultural Futures Exchange of Thailand, website http://www.afet.or.th

Agri-Food Trade Service (2001). "Thailand Agri-Food Country Profile: Statistical Update", available at <u>http://www.atn-riae.agr.ca/asean/e3199.htm</u>

AICPA (1996). Audits of Agricultural producers and Agricultural Cooperatives, New York, American Institute of Certified Public Accountants.

Akathaporn, P., Novin, A.M. and Abdolmahammadi, M.J. (1993). "Accounting education and practices in Thailand: Perceived problems and effectiveness of enhancement strategies", *The International Journal of Accounting*, Vol. 8, pp. 259-272.

Al-Basteki, H. (1995). "The voluntary adoption of international accounting standards by Bahraini corporations", *Advances in International Accounting*, Vol. 8, pp. 47-64.

Alexander, D. (2001). "The over-riding importance internationalism: a reply to Nobes", Accounting and Business Research, Vol. 31 (92), pp. 145-150.

---- (2003). "Fair values in IAS GAAP", Paper presented at Illinois International Accounting Summer Conferences, Göttingen University, Germany, June 2003.

Alexander, D. and Archer, S. (2000). "On the Myth of "Anglo-Saxon" Financial Accounting", *The International Journal of Accounting*, Vol. 35 (4), pp. 539-557.

---- (2003). "Reply: on the myth of Anglo-Saxon financial accounting: a response to Nobes", *The International Journal of Accounting*, Vol. 38 (4), pp. 503-4.

Alver, A., Alver, L., Mackevicius, J., Paupa, V., & Bailey, D. (1998). Baltic states. In D. Alexander & S. Archer (Eds.), *European accounting guide* (3rd ed., pp. 1464–75). Miller.

Amenkhienan, F.E. (1986). Accounting in the Developing Countries: A Framework for Standard Setting, Ann Arbor, Michigan: UMI Research Press.

Amenkhienan, F.E., S. Perumpral, and R.J.Briston (1999). "A macro approach for developing the accounting infrastructure in third world economies", *Research in Accounting in Emerging Economies*, Supplement 1, pp. 43-56.

Ang, N., Gallery, N., and Sidhu, B.K. (2000). "The Incentives of Australian Public Companies Lobbying against Proposed Superannuation Accounting Standards," *Abacus*, Vol. 36(1), pp. 40-70.

Archer, S., Delvaille, P. and McLeay, S. (1996). "A statistical model of international accounting harmonization", *Abacus*, Vol. 32 (1), pp.1-29.

Argilés, J.M. and Slof, E.J. (2001). "New opportunities for farm accounting", *The European Accounting Review*, Vol. 10 (2), pp. 361-83.

Armstrong, P. (1991). 'Contradiction and Social Dynamics in the Capitalist Agency Relationship', *Accounting, Organizations and Society*, Vol.16(1), pp. 1-25.

Babbie, E. (2001). The practice of social research. 9th edition. Belmont CA: Wadsworth.

Baiman, S. (1982). "Agency Research in Managerial Accounting: A survey", *Journal of Accounting Literature*, Spring, pp. 154-213.

---- (1990). "Agency Research in Managerial Accounting: A Second look," Accounting, Organizations and Society, Vol. 15 (4), pp. 341-71.

Ball, R., and Foster, G. (1982). "Corporate Financial Reporting: A Methodological Review of Empirical Research," *Journal of Accounting Research*, Vol.20 (Supplement), pp.161-234.

Bangkok Post (2000). "50 Standards under review: Regulators give task to working group", 6 September 2000.

---- (2003). "Brokers may need to raise more capital moving into futures could add to risks", Bangkok Post newspaper, 5 June 2003.

Barth, M. (1994). "Fair value accounting: evidence from investment securities and market valuation, The Accounting Review, Vol. 69 (1), pp. 1-25.

Barth, M. E., Beaver, W. H. and Landsman, W. R. (2001). "The relevance of the value relevance literature for financial accounting standard setting: another view," *Journal of Accounting and Economics*, Vol.31 (1-3), pp.77-104.

Baydoun, W. and Willett, R. (1995). "Cultural relevance of western accounting systems to developing countries", *Abacus*, Vol. 31(1), pp.67-92.

Baylin, G., MacDonald, L. and Richardson, A. J. (1996), "Accounting standard-setting in Canada, 1864-1992: A theoretical analysis of structural evolution," *Journal of International Accounting, Auditing and Taxation*, Vol. 5 (1), pp. 113-31.

Belkaoui, A. R. (1985). Accounting theory, New York: Quorum Books.

---- (1988). The new environment in international accounting: Issues and practices, Westport, CT: Quorum Books.

---- (1989). "Cultural determinism and professional self-regulation in Accounting", *Research in Third World Accounting*, Vol. 3, pp. 93-101.

.... (1994), International and Multinational Accounting, London: Harcourt Brace & Co. Ltd.

---- (2000), Accounting Theory. London: Academic Press Limited.

Benson, H. (1981), "Establishing standards through a voluntary professional process across national boundaries" in J.C. Burton (ed.), *The International World of Accounting, Challenges and Opportunities*, 1980 proceedings of the Arthur Young Professors' roundtable, VA: Arthur Young, pp. 27-48.

Benston, G. J. (1980), "The establishment and enforcement of accounting standards: Methods, benefits and costs", *Accounting and Business Research*, Winter, pp. 51-60.

---- (1982), "An analysis of the role of accounting standards for enhancing corporate governance and social responsibility," *Journal of Accounting and Public Policy*, Vol. 1 (1), pp.5-17.

Benziger, V. (1996), "Small fields, big money: two successful programs in helping small farmers make the transition to high value-added crops", *World Development*, Vol. 24 (11), pp. 1681-93.

BOT, Bank of Thailand (2002), website: www.bot.or.th

Boyle, J. (1998). "Cultural influences on implementing environmental impact assessment: insights from Thailand, Indonesia, and Malaysia," *Environmental Impact Assessment Review*, Vol. 18 (2), pp. 95-116.

Briloff, A. J. (1986), "Accountancy and the public interest", Advances in Public Interest Accounting, Vol. 1, pp.1-14.

Briston, R. J. (1978), "The evolution of accounting in developing countries", *The International Journal of Accounting*, Fall, pp.105-20.

---- (1990), "Accounting in developing countries: Indonesia and the Solomons Islands as case studies for regional cooperation", *Research in Third World Accounting*, Vol.1, pp.195-216.

Briston, R.J. and Wallace, R.S.O. (1990), "Accounting education and corporate disclosure regulation in Tanzania", *Research in Third World Accounting*, Vol. 1, pp. 281-99.

Brown, P. and Tarca, A. (2001), "Politics, Processes and the Future of Australian Accounting Standards," *Abacus*, Vol.37 (3), pp.267-96.

Bryman, A. and Cramer, D. (1997), Quantitative data analysis with SPSS for Windows: A guide for social scientists. London: Routledge.

Buchanan, F.R. (2003), "International Accounting harmonization: developing a single world standard", *Business Horizons*, pp. 61-70.

Cairns, D. (1990), "Aid for the Developing World", Accountancy, (March), 82-85.

---- (1997a), "Developing countries always on the agenda", Accountancy, Vol. 19 (1244), pp.62-3.

---- (1997b), "The future shape of harmonization: A reply, *The European Accounting Review*, Vol. 6(2), pp. 305-48.

Carlson, P. (1997a), "Advancing the harmonisation of international accounting standards: Exploring an alternative path," *The International Journal of Accounting*, Vol.32 (3), pp. 357-78.

---- (1997b), "International Accounting Diversity: Is a theory in sight?" Advances in International Accounting, Vol. 10, pp.103-38.

Carpenter, V. L. and Feroz, E. H. (2001), "Institutional theory and accounting rule choice: an analysis of four US state governments' decisions to adopt generally accepted accounting principles," *Journal of Accounting, Organizations and Society*, Vol. 26 (7-8), pp.565-96.

Chamisa, E. E. (2000), "The Relevance and Observance of the IASC Standards in Developing Countries and the Particular Case of Zimbabwe," *The International Journal of Accounting*, Vol.35 (2), pp. 267-86.

Charoenseang, S. and Manakit, P. (2002), "Financial crisis and restructuring in Thailand", Journal of Asian Economics, Vol. 13 (5), pp. 597-613.

Chandler, R.A (1992) "The International Harmonization of Accounting: In Search of Influence, *The International Journal of Accounting*, Vol.27, pp. 222-33.

Chen, S., Sun, Z. and Wang, Y. (2002), "Evidence from China on whether harmonized accounting standards harmonize accounting practices," *Accounting Horizons*, Vol.16 (3), pp. 183.

Choi, F.D.S., and Mueller, G.G. (1992), International Accounting, Prentice Hall.

Choi, F.D. and Levich, R.M. (1991), "Behavioral effects of international accounting diversity", *Accounting Horizons*, Vol. 5 (2), pp.1-13.

Choi, F.D.S., Frost, C.A. and Meek, G.K. (1999), International Accounting, New York: Prentice-Hall.

Chow, L. M., Chau, G. K., Gray, S. J. (1995), "Accounting reforms in China: Cultural constraints on implementation and development", *Accounting and Business Research*. Vol. 26 (1), p. 29

Chow, C.W., and Wong-Boren, A., (1987), "Voluntary Financial Disclosure by Mexican Corporations", *The Accounting Review*, Vol. 62 (3), pp. 533-41.

CIA (2003), The World Factbook, available at http://www.cia/gov/cia/publications/factbook

CICA (1986), Comptabilité et Information Financière des Producteurs Agricoles, Toronto: Canada Institute of Chartered Accountants.

Collett, P.H., Godfrey, J.M. and Hrasky, S.L. (2001), "International harmonization: Cautions from the Australian experience", *Accounting Horizons*, Vol. 15 (2), pp.171-82.

Collins, S. H. (1989), "The move to globalization: Is a common international accounting language feasible?", Journal of Accountancy, Vol. 167 (March), pp. 82-5

Collins, K. (2000), "International Accounting late reform: the role of international organizations and implications for developing countries", *Law and policy in International Business*, Vol. 31(3), pp. 1077-92.

Connolly, J. (2003). "Insurers frustrated with International Accounting Standards Board," National Underwriter, Vol. 107 (23), p. 41.

Cooke, T.E. and Wallace, R.S.O. (1990), "Financial disclosure and its environment: a review and further analysis", *Journal of Accounting and Public policy*, Vol. 9, pp. 79-110.

Cooper, R. and Cooper, N. (1982). Culture Shock! Thailand. Singapore: Times Books International.

Craig, R. J. and Diga, J.G. (1996a), "Financial reporting regulation in ASEAN: Features and prospects," *The International Journal of Accounting*, Vol. 31 (2), pp. 239-59.

---- (1996b), "Corporate accounting disclosure in ASEAN", Journal of International Financial Management and Accounting, Vol. 9(3), pp. 246-74.

Cummings, L. (2000), "Accounting for crops", Australian CPA, Vol. 70 (8), pp. 30-1.

Dahawy, K., Merino, B. and Conover, T. (2002), "The conflict between IAS disclosure requirements and the secretive culture in Egypt", *Advances in International Accounting*, Vol. 15, pp. 203-28.

DBD (2002). Department of Business Development, Website http://www.thairegistration.com

Deakin, E. (1989), "Rational Economic Behaviour and Lobbying on Accounting Issues: Evidence from the Oil and Gas Industry," *The Accounting Review*, Vol. 64(1), pp. 137-51.

DeAngelo, H. and DeAngelo, L. (1985). "Managerial Ownership of Voting Rights: A Study of public Corporations with dual Classes of Common Stock," *Journal of Financial Economics*, Vol.14, pp. 33-69.

Dechow, P.M., Hutton, A.P., and Sloan, R.G. (1996), "Economic Consequences of Accounting for Stock-based Compensation," *Journal of Accounting Research*, Vol.34, Supplement, pp.1-20.

Decgan, C., Morris, R., and Stokes, D. (1990), "Audit Firm Lobbying on Proposed Disclosure Requirements," Australian Journal of Management, December, pp. 262-80.

Denzin, N. (1970), The Research Act. New York, NY: McGraw-Hill.

Diamantopoulos, A. and Schlegelmilch, B.B. (1997), Taking the fear out of data analysis: step-bystep approach, London: The Dryden Press.

Doupnik, T.S. (1987), "Evidence of international harmonization of financial reporting", *The International Journal of Accounting Education and Research*, Fall, pp. 47-67.

Doupnik, T. S. and Salter, S. B. (1993), "An empirical test of a judgmental international classification of financial reporting practices", *Journal of International Business Studies*, Vol. 24 (1), pp. 41-60.

----- (1995) "External environment, culture and accounting practice: A preliminary test of a general model of international accounting development", *The International Journal of Accounting*, Vol. 30 (3), p.189.

Doupnik, T. S. and Taylor (1985), "An empirical investigation of the observance of IASC standards in western Europe", *Management International Review*, Vol. 25 (1), pp. 27-33.

Draft of the Accounting Profession (2003), date 27 October 2003, available from <u>http://www.nukbunchee.com</u> [In Thai].

Easter-by Smith, M. Thorpe, R. and Lowe, A. (1991), *Management Research: An Introduction*, Sage Publications.

Easton, V. J. and McColl, J. H. (2002), *STEPS: Statistics Glossary v1.1*. website: <u>http://www.stats.gla.ac.uk/steps/glossary/</u>

El-Gazzar, S. M., Finn, P. M. and Jacob, R. (1999), "An empirical investigation of multinational firms' compliance with International Accounting Standards," *The International Journal of Accounting*, Vol.34 (2), pp. 239-48.

Elliot, R.K. and Jacobson, P.D. (1994). "Costs and Benefits of Business information disclosure," *Accounting Horizons*, Vol. 8 (4), pp. 80-96.

Encyclopedia Britannica (2000), "foreign aid", Encyclopedia Britannica Premium Service. Available from <u>http://www.britannica.com/eb/article?eu=35489</u>

Enthoven, A.J.H. (1973), Accounting and economic development policy, Amsterdam: North-Holland Publishing Company.

---- (1977), Accounting systems in Third World Economies, Amsterdam: North Holland Co.

---- (1981), Accounting education in economic development management, Amsterdam: North-Holland Publishing Company.

Ezzamel, M. and Willmott, H. (1993), "Corporate Governance and Financial Accountability: Recent Reforms in the UK Public Sector," *Accounting, Auditing & Accountability Journal*, Vol.6 (3).

European Commission (1995), "Accounting Harmonisation: A New Strategy vis-à-vis International Harmonisation", COM 95(508), Commission Communication, 14 November 1995. Available from http://europa.eu.int/scadplus/leg/en/lvb/l26020.htm

---- (2003a), "International accounting standards endorsed", available from <u>http://europa.eu.int/comm/internal_market/accounting/ias/2003-07-ias-endorsed_en.htm</u>

---- (2003b), "Meeting of Accounting Regulatory Committee, European Commission", Summary record, 21 November 2003, available from: http://europa.eu.int/comm/internal_market/accounting/docs/arc/20031121-summary-record_en.pdf

Falk, H. (1994), "International Accounting: a quest for research", Contemporary Accounting Research, Vol. 11, pp. 595-615.

Fama, E.F. (1970), "Efficient Capital Markets: A Review of Theory and Empirical Evidence," Journal of Finance, Vol.25 (2), pp. 383-417.

---- (1980), "Agency problems and the theory of the firm", *The Journal of Political Economy*, Vol. 88 (2), pp.288-307.

Fama, E.F. and Jensen, M.J. (1983a), "Separation of Ownership and Control", Journal of Law and Economics, Vol. 26(2), pp. 301-25.

---- (1983b), "Agency Problems and Residual Claims", Journal of Law and Economics, Vol. 26(2), pp. 327-349.

Fargher, N. and Gustafson, S. (2000). "The big debate," Australian CPA, Vol. 70 (9), pp. 72-73.

Favere-Marches, M. (2000), "Audit Quality in ASEAN," The International Journal of Accounting, Vol.35 (1), pp. 121-49.

Fechner, H. H. E. and Kilgore, A. (1994), "The influence of cultural factors on accounting practice", *The International Journal of Accounting*, Vol.29, pp. 265-277.

Finance and Banking (2002), 9 November 2002 [In Thai]

Flower, J. (1997), "The future shape of harmonization: the EU versus the IASC versus the SEC", *The European Accounting Review*, Vol. 6 (2), pp. 281-303.

Fogarty, T. J. (1992), "Financial accounting standard setting as an institutionalized action field: Constraints, opportunities and dilemmas," *Journal of Accounting and Public Policy*, Vol.11 (4), pp. 331-55. ---- (1998), "Accounting Standard Setting: A Challenge for Critical Accounting Researchers," *Critical Perspectives on Accounting*, Vol.9 (5), pp. 515-23.

Fogarty, T.J., Hussein, M. E.A. and Ketz, J. E. (1994), "Political Aspects of Financial Accounting Standard Setting in the USA," *Accounting, Auditing & Accountability Journal*, Vol.7 (4), pp. 24-46.

Fontana, A. and Frey, J. (1998) "Interviewing: the art of science", In: Denzin, N. and Lincoln, Y. (eds.) *Collecting and Interpreting qualitative materials*, Thousand Oaks California: Sage Publications, pp. 47-78

Fowler, F. (1993), Survey research methods, 2nd ed., California: Sage publications

Francis, J. R. (1987), "Lobbying against proposed accounting standards: The case of employers' pension accounting," *Journal of Accounting and Public Policy*, 6 (1), 35-57.

Frank (1979), "An empirical analysis of international accounting principles", *The Journal of Accounting Research*, Vol. 17, pp. 593-605.

French, J. H. (1988). Thai perspectives on the consulting process: An inquiry into organization renewal strategies for rural development agencies. *Ph.D. Dissertation*, North Carolina State University, Raleigh.

G100 (1999), Comment letter on IASC E65, Agriculture. 16 December 1999. http://www.group100.com.au/submissions/sub_19991216_iasc_e65.htm.

Garrido, P., Leon, A. and Zorio, A. (2002), "Measurement of formal harmonization progress: The IASC experience," *The International Journal of Accounting*, Vol.37 (1), pp. 1-26.

Gavens, J.J., Carnegie, G.D. and Gibson, R.W. (1989), "Company participation in the Australian accounting standard-setting process," *Accounting and Finance*, November, pp. 47-58.

Gernon, H., Purvis, S.E.C. and Diamond, M.A. (1990), "An analysis of the implications of the IASC's comparability project", Los Angeles: University of Southern California.

Gernon, H. and Wallace, R.S.O. (1995), "International Accounting research: a review of its ecology, contending theories and methodologies", *Journal of Accounting Literature*, Vol. 14, pp. 54-106.

Girling, J. L.S. (1981). Thailand: Society and Politics. Ithaca, NY: Cornell.

Gorelik, G. (1994) "The Setting of Accounting Standards; Canada, the United Kingdom, the United States", *The International Journal of Accounting*, Vol. 29, pp. 95-122.

Graham, R. C. and King, R. D. (2000), "Accounting Practices and the Market Valuation of Accounting Numbers: Evidence from Indonesia, Korea, Malaysia, the Philippines, Taiwan, and Thailand," *The International Journal of Accounting*, Vol.35 (4), pp. 445-70.

Graham, R. C., King, R. D. and Bailes, J. (2000), "The value relevance of accounting information during a financial crisis: Thailand and the 1997 decline in the value of the Baht", *Journal of International Financial Management and Accounting*, Vol. 11(2), pp.84-107.

Gray, S. J. (1984), "International Accounting Standards: Some Observations on Developments in Private and Public Regulation", In: Gaffikin, M. (ed.). *Contemporary Accounting Thought*. Sydney: Prentice-Hall.

---- (1988), "Towards a Theory of Cultural Influence on the Development of Accounting Systems Internationally," *Abacus*, Vol.24 (1), pp.1-15.

---- (1989), "International Accounting Research: the global challenge", *The International Journal of Accounting*, Vol. 24, pp. 291-307.

Gray, S. J., Campell, S. G. and Shaw, J.C. (1984), International Financial Reporting: A Comparative Survey of Accounting Requirements and Practices in 30 countries, Macmillan.

Gray, S. J., and Roberts, C. B. 1991), "East-West Accounting Issues: A New Agenda," Accounting Horizons, Vol. 5 (1), pp. 42-50.

Gray, S. J., Shaw, J. C. and McSweeny, L. B. (1981), "Accounting Standards and Multinational Corporations," *Journal of International Business Studies*, Vol. 12 (1:Tenth Anniversary Special Issue), pp. 121-36.

Gray, S. J. and Vint, H.M. (1995), "The impact of culture on accounting disclosure: some international evidence, *Asia-Pacific Journal of Accounting*, Vol. 2 (December), pp. 33-43.

Grinyer, J. R. and Russell, A. (1992), "National impediments to international harmonization: Evidence of lobbying in the U.K.," *Journal of International Accounting, Auditing and Taxation*, Vol.1 (1), pp. 13-31.

Guenther, D.A. and Hussein, M E.A. (1995), "Accounting Standards and Nation Tax Laws: The IASC and the Ban on LIFO," *Journal of Accounting and Public Policy*, Vol.14, pp.115-41.

Guba, E. G. and Lincoln, Y. S. (1998), "Competing paradigms in qualitative research", In Denzin, N.K. and Lincoln, Y. S. (eds.) *The Landscape of qualitative research: Theories and issues*, Thousand Oaks, CA: Sage, pp. 195-220.

Guthrie, J., and Parker, L.D., (1989), "Corporate Social Reporting: A Rebuttal of Legitimacy Theory", *Accounting and Business Research*, Vol. 19(76), pp. 343-52.

Hagigi, M. and Williams, P.A. (1993), "Accounting, economic and environmental reporting practices in Third World countries", *Research in Third World Accounting*, Vol.2, pp.67-84.

Han, K. (1994), "Setting accounting standards in Singapore", Advances in International Accounting, Vol. 6, pp. 147-61.

Harding, N. and McKinnon, J. (1997), "User involvement in the standard-setting process: a research note on the congruence of accountant and user perceptions of decision usefulness," *Accounting, Organizations and Society*, Vol.22 (1), pp. 55-67.

Hakim, C. (1987), Research design: strategies and choices in the design of social research, London: Routledge.

Healey, M.J. and Rawlinson, M.B. (1993) "Interviewing Business Owners and Managers: a Review of Methods and Techniques" *Geoforum*, Vol. 24 (3), pp. 339-355.

Henry, L. J. and Attavitkamtorn, P. (1999), "Governmental accounting and auditing in Thailand: an overview and some suggestions for improvement," *The International Journal of Accounting*, Vol. 34 (3), pp. 439-54.

Hill, N.T., Shelton, S.W. and Stevens, K.T. (2002), "Corporate Lobbying Behaviour on Accounting for Stock-Based Compensation: Venue and Format Choices," *Abacus*, Vol.38 (1), pp. 78-90.

Hoarau, C. (1995), "International accounting harmonization, American hegemony or mutual recognition with benchmarks?," *The European Accounting Review*, Vol.4 (2), pp.217-33.

Hofstede, G. (1980), Culture's Consequences: International Differences in Work-Related Values, Beverly Hills, CA: Sage.

---- (1983), "Dimensions of national culture in fifty countries and three regions", pp. 335-355 in expiscations in cross-cultural psychology, edited by J.B. Deregowski, S. Dziurawiec and R.C. Annis, Lisse, Netherlands: Swets and Zeitlinger.

---- (1984), "Cultural dimensions in Management and planning", Asian-Pacific Journal of Management, January.

---- (1991). Cultures and organizations: Software of the mind. London: McGraw-Hill.

Holmes, H. and Tangtongtavy, S. (2003). Working with the Thais. Thailand: White Lotus.

Holsti, O.W. (1969), Content analysis for the social sciences and humanities, Addison-Wesley.

Holthausen, R. W. and Leftwich, R. W. (1983), "The Economic Consequences of Accounting Choice Implications of costly contracting and monitoring," *Journal of Accounting and Economics*, Vol. 5, pp. 77-117.

Hora, J. A., Tondkar, R. H. and Adhikari, A. (1997), "International accounting standards in capital markets," *Journal of International Accounting, Auditing and Taxation*, Vol. 6 (2), pp.171-90.

Horngren, C. (1972), "Accounting principles: private or public sector?", *Journal of Accountancy*, Vol. 134, pp. 37-41.

---- (1973) "The Marketing of Accounting Standards", Journal of Accountancy, 137(4), pp.

Hove, M.R. (1986) "Accounting Practices in Developing Countries: Colonialism's Legacy of Inappropriate technologies", *The International Journal of Accounting*, Vol. 21(1), pp. 81-100.

---- (1989), "Inappropriateness of International Accounting Standards in less developed countries: the case of International Accounting Standard Number 24 – Related party disclosure – concerning transfer prices", *The International Journal of Accounting*, Vol. 24, pp. 165-79.

---- (1990), "The Anglo-American Influence in International accounting standards: The case of disclosure standards of the International Accounting Standards Committee", *Research in Third World Accounting*, Vol. 1, pp.55-66.

Howieson, B.A. (1998), "International harmonisation: He who pays the piper calls the tune", Australian Accounting Review, Vol. 8 (1), pp. 3-12.

Hussein, M. E. (1996), "A comparative study of cultural influences on financial reporting in the U.S. and The Netherlands," *The International Journal of Accounting*, Vol. 31 (1), pp. 95-120.

Hussey, J. and Hussey, R. (1997), Business Research: A Practical Guide for Undergraduate and Postgraduate Students, Macmillan Press.

IASB (2002), "IASB constitution", website: <u>http://www.iasb.org.uk/</u> accessed date: July 19, 2002.

---- (2003), "IASB Foundation Constitution", available from http://www.iasb.org/about/constitution.asp

IAS Plus (2003a), "International Accounting Standards: Structure of IASC-IASB", website: <u>http://www.iasplus.com/restruct/restruct.htm</u>

---- (2003b), "Country updates: Thailand", October, available from <u>http://www.iasplus.com/country/thailand.htm</u>

IASC (1996a), IASC Annual Review 1996, London: International Accounting Standards Committee.

---- (1996b), Agriculture: A Draft Statement of Principles, London: International Accounting Standards Committee.

---- (1997), International Accounting Standards. Bound Volume, London: International Accounting Standards Committee.

---- (1998a), IASC Insight, March, p.15.

---- (1998b), *IASC Insight*, October, p.12.

---- (1998c), Comment letter on a Draft Statement of Principles: Agriculture, London: International Accounting Standards Committee.

---- (1999a), IASC Insight, March, pp.11-2.

---- (1999b), Proposed International Accounting Standard: Agriculture (E65), London: International Accounting Standards Committee.

---- (1999c), "IASC proposes new standards for agriculture", IASC Insight, October, pp. 8-9.

---- (1999d), IASC Annual Review 1999, London: International Accounting Standards Committee..

IASC (1999e), Comment letters on Exposure Draft E65 Agriculture, London: International Accounting Standards Committee.

IASC (1999f), "Questionnaire for the field test of IASC Exposure Draft E65, Agriculture", www.iasc.org.uk.

---- (2000a), International Accounting Standards Explained, International Accounting Standards Committee, John Wiley & Son,

---- (2000b), IASC Annual Review 2000.

---- (2001a), 'Statement by the Board of the IASC' in December 2000, www.iasc.org.uk

---- (2001b), IAS 41, Agriculture, London: International Accounting Standards Committee.

ICAAT (1999), "The Process of setting Thai accounting standards", avaiable from <u>http://www.icaat.or.th</u> [In Thai].

---- (2002), website: http://www.icaat.or.th, The Institute of Certified Accountants and Auditors of Thailand [In Thai].

---- (2003), "About the Institute of Certified Accountants and Auditors of Thailand", Retrieved May 15, 2003, from <u>http://www.icaat.or.th</u> [In Thai].

---- (2004), website http://www.icaat.or.th [In Thai].

Ijiri, Y. (1975), Theory of Accounting Measurement, Sarasota-Florida: American Accounting Association.

ICANZ (2003), The Institute of Chartered Accountants of New Zealand, website www.icanz.co.nz

IMF (1998), "The Fourth Letter of Intent of the government of Thailand to IMF", 26 May 1998, available at http://www.imf.org/external/np/loi/052698.htm

---- (2000), Website: http://www.imf.org/external/pubs/ft/scr/2000/cr0021.pdf "Thailand: Selected Issues", IMF Staff Country Report No. 00/21.

---- (2002), World Economic Outlook: Trade and finance, September 2002, available from <u>http://www.imf.org/external/pubs/ft/weo/2002/02/pdf/appendix.pdf</u>

IOSCO (2000), "Resolution concerning the use of IASC standards for the purpose of facilitating multi-national securities offering and cross-border listings" 17 May 2000, Sydney, Australia available from: <u>www.iosco.org/news/pdf/IOSCONEWS26.pdf</u>

Jaggi, B. (1973), "Accounting studies of developing countries: an assessment", *The International Journal of Accounting*, Fall, pp. 160.

---- (1975), "The Impact of the Cultural Environment on Financial Disclosures," *The International Journal of Accounting Education and Research*, Vol.10 (2), pp.75-84.

Jaggi, B., and Low, P.Y. (2000), "Impact of Culture, Market Forces, and Legal System on Financial Disclosures," *The International Journal of Accounting*, Vol.35 (4), pp. 495-519.

Jaikengkit, A. (2002), "The development of financial reporting, the Stock Exchange and corporate disclosure in Thailand", *Research in Accounting Regulation*, Vol.15, pp. 239-58.

Jelatianranat, K. (2000), "Thailand's corporate governance issues and development", Paper presented in the Second ASEAN roundtable on corporate governance, the role of disclosure in strengthening corporate governance and accountability, Hong Kong 31 May- 3 June 2000.

Jensen, M.C., and Meckling, W.H. (1976), "Theory of the Firm: Managerial Behavior, Agency Costs and Ownership Structure," *Journal of Financial Economics*, Vol.3 (4), pp. 305-60.

Jick, T.D. (1979), "Mixing qualitative and quantitative methods: Triangulation in action", *Administrative Science Quarterly*, Vol. 24, December, pp. 602-11.

Johnson, S.B. and Solomons, D. (1984). "Institutional Legitimacy and the FASB", Journal of Accounting and Public policy", Vol. 3, pp. 165-183.

Joshi, P. L. and Ramadhan, S. (2002), "The adoption of international accounting standards by small and closely held companies: evidence from Bahrain", *The International Journal of Accounting*, Vol.37 (4), pp. 429-40.

Juchau, R. (1978), "Accounting Practice Problems in Papua New Guinea and Fiji", *The Australian Accountant*, March, pp. 110-113.

Jupe, R. E. (2000), "Self-referential Lobbying of the Accounting Standard Board: The Case of Financial Reporting Standard No. 1," *Critical Perspectives on Accounting*, Vol. 11 (3), pp.337-59.

Kapaya, G. (1995), "International financial accounting and reporting practices - An institutional perspective: An examination of the differences in financial reporting approaches between the UK, France, and Germany, with implications for developing countries", Unpublished Ph.D. Thesis, *University of Manchester*, Faculty of Economics and Social Studies.

Kelly, L. (1982), "Corporate Lobbying and Changes in Financing or Operating Activities in Reaction to FAS No. 8," *Journal of Accounting and Public Policy*, Vol.2, pp. 153-73.

---- (1985), "Corporate management Lobbying on FAS No. 8: Some Further Evidence," Journal of Accounting Research, Vol. 23(2), pp. 619-32.

Kenny, S.Y. and Larson, R.K. (1993) "Lobbying behavior and the development of International Accounting Standards: The Case of the IASC's Joint Venture Project," *European Accounting Review*, December, pp.531-554.

---- (1995) "The Development of International Accounting Standards: An Analysis of Constituent Participation in Standard Setting," *The International Journal Of Accounting*, Vol. 30, pp. 283-301.

Khurana, I. K. and Kim, M. (2003), "Relative value relevance of historical cost vs. fair value: Evidence from bank holding companies," *Journal of Accounting and Public Policy*, Vol.22 (1), pp. 19-42.

Kikuya, M. (2001), "International Harmonisation of Japanese Accounting Standards", Accounting, Business, and Financial History, Vol. 11(3), pp. 349-68.

King, N. and Beattie, A. (1999). Accounting in Romania in the third millennium. *EA Focus* (September), pp. 13–17.

Kirby, A. J. (2001), "International competitive effects of harmonization," *The International Journal of Accounting*, Vol.36 (1), pp.1-32.

Kirsch, R.J. and Day, R. (2001), "Lobbying and the International Accounting Standards Committee", Working Paper, University of Bounemouth, Spring 2001.

Klausner, W. J. (2002). Thai culture in Transition. (4th ed). Bangkok: The Siam Society.

Klumpes, P.J.M. (1994), "The Politics of Rule Development: A Case Study of Australian Pension Fund Accounting Rule-Making," *Abacus*, Vol. 30(2), pp. 140-59.

---- (1998), "Competition among accounting standard setters: A property rights analysis", Working Paper of Lancaster University.

Komin, S. (1990). *Psychology of The Thai People: Values and Behavioral Patterns*. Bangkok: National Institute of Development Administration.

Krungthepturakij (2003), newspaper on 2 October 2003 [In Thai].

Kuasirikun, N. (1998), "Accounting disclosure in Thailand: An appraisal of mainstream financial accounting practices and the prospects for social, green, and broader forms of external accounting", Ph.D. Thesis, University of Essex, England.

Larson, R.K. (1993) "International accounting standards and economic growth: An empirical investigation of their relationship in Africa" In Wallace, R.S.O. *et al.* (eds.), *Research in Third World Accounting*, Vol. 2. London: JAI Press, pp. 27-43.

---- (1997) "Corporate Lobbying of the International Accounting Standards Committee", Journal of International Financial Management and Accounting, Vol. 8(3), pp.175-203.

---- (2002) "The IASC's Search for Legitimacy: An Analysis of the IASC's Standing Interpretations Committee", *Advances in International Accounting*, Vol. 15, 79-120.

Larson, R.K. and Brown, K.L. (2001) "Lobbying of the International Accounting Standards Committee: the Case of Construction Contracts", *Advances in International Accounting*, Vol.14, pp. 47-73.

Larson, R.K., and Kenny, S.Y. (1995) "An Empirical Analysis of International Accounting Standards, Equity Markets, and Economic Growth in Developing Countries," *Journal of International Financial Management and Accounting*, Vol. 6 (2), pp.130-57.

---- (1996) "Accounting Standard-setting Strategies and Theories of Economic Development: Implications for Adoption of International Accounting Standards", *Advances in International Accounting*, Vol. 9, pp.1-20.

Lauridsen, L. S. (1998), "The financial crisis in Thailand: Causes, conduct and consequences?" World Development, Vol. 26 (8), pp. 1575-91.

Lawler, J. J. (1996). "Diversity issues in South-East Asia: the case of Thailand," International Journal of Manpower, Vol. 17 (4/5), pp. 152-67.

Lawler, J., Siengthai, S. and Atmiyanandana, V. (1997), "Human resource management in Thailand: Eroding traditions", *Asian Pacific Business Review*, Vol. 3(4), 170-196.

Lindahl, F. W. (1987), "Accounting Standards and Olson's Theory of Collective Action," Journal of Accounting and Public Policy, Vol.6, pp. 59-72.

Lyman, D. (1975), "An Insight into the Functioning of the Thai Legal System", Thai-American Business Magazine, Jan-Feb.

MacArthur, J.B. (1988a), "An Analysis of the Content of Corporate Submissions on Proposed Accounting Standards in the UK," Accounting and Business Research, Vol.18 (71), pp. 56-64.

---- (1988b), "Some Implications of Auditors and Client Lobbying Activities: A Comparative Analysis," Accounting and Business Research, Vol. 18(73), pp. 56-64.

---- (1993), "The development of accounting standards in the United States and United Kingdom: The case of employers' accounting for pension costs," *Journal of International Accounting, Auditing and Taxation*, Vol. 2 (2), pp. 171-96.

---- (1996), "An investigation into the influence of cultural factors in the international lobbying of the International Accounting Standards Committee: The case of E32, Comparability of Financial Statements," *The International Journal of Accounting*, Vol. 31 (2), pp.213-37.

---- (1999), "The impact of cultural factors on the lobbying of the International Accounting Standards Committee on E32, comparability of financial statements: an extension of Mac Arthur to accounting member bodies," *Journal of International Accounting, Auditing and Taxation*, Vol.8 (2), pp. 315-35.

Management Accounting (1997), "IASC proposes fair value accounting for agriculture", Management Accounting, magazine for Chartered Management Accountants, Vol. 75 (2), pp. 4.

Manarungsan, S. (1989), Economic Development in Thailand, 1850-1950: Response to the Challenge of the World Economy, Bangkok: Institute of Asian Studies.

Maolanond, P. and Nobuyuki, Y. (1985), *Corporate law in ASEAN: a case study of Thailand*, Tokyo: Institute of developing economies.

Matthews, M.R. and Perera, M.H.B. (1996), Accounting theory and development, 3rd edition, South Melbourne: Thomas Nelson Australia.

McEnroe, J.E. (1993), "An Analysis of Comment Integration Involving SAS 54," Abacus, Vol. 29(2), pp. 160-75.

McKee, A.J., Williams, P.F., and Frazier, K.B. (1991), "A Case Study of Accounting Firm Lobbying: Advice or Consent," *Critical Perspectives in Accounting*, Vol. 2(2), pp. 273-94.

McGregor, W. (1999), "An insider's view of the current state and future direction of International accounting standard setting", *Accounting Horizons*, Vol. 13(2), pp. 159-68.

McKinnon, J. (1988), "Reliability and Validity in Field Research: Some Strategies and Tactics," *Accounting, Auditing & Accountability Journal*, Vol.1 (1), pp.34-54.

McLeay, S., Neal, D. and Tollington T. (1999), "International standardisation and harmonisation: A new measurement technique", *Journal of International Financial Management and Accounting*, Vol.10 (1), pp.42-70.

McLeay, S., Ordelheide, D. and Young, S. (2000), "Constituent lobbying and its impact on the development of financial reporting regulations: evidence from Germany," *Journal of Accounting, Organizations and Society*, Vol.25 (1), pp.79-98.

Meek, G.K. and Saudagaran, S.M. (1990), "A Survey of Research on Financial Reporting in a Transnational Context", *Journal of Accounting Literature*, Vol. 9, pp. 145-82.

Menelaides, S.L., Graham, L.E. and Fischbach, G. (2003). "The auditor's approach to fair value," *Journal of Accountancy*, Vol. 195 (6), pp. 73-76.

Mian, S. L. and Smith, C.W. (1990), "Incentives associated with changes in consolidated reporting requirements", *Journal of Accounting and Economics*, Vol. 13, pp. 249-66.

MOC, Ministry of Commerce, Thailand (2002), www.moc.go.th

Mueller, G.G. (1965), "Whys and hows of international accounting", Accounting Review, Vol. 40 (2), pp. 386-94.

---- (1968), "Accounting principles generally accepted in the United States versus those generally accepted elsewhere", *The International Journal of Accounting*, Spring, pp. 91-103.

Murphy, A. B. (2000), "The Impact of Adopting International Accounting Standards on the Harmonization of Accounting Practices," *The International Journal of Accounting*, Vol. 35 (4), pp. 471-93.

Nair, R.D and Frank, W.G. (1980), "The impact of disclosure and measurement practices on International Accounting Classifications", *The Accounting Review*, Vol. 55(3), pp. 426-450.

---- (1981), "The Harmonization of International Accounting Standards, 1973-1979" The International Journal of Accounting (Education and Research), Fall, pp. 61-77,

Nakata, T. and Dhiravegin, L. (1989). "Social and cultural aspects of Thai polity," In *Thailand's National Development: Social and Economic Background*, Suchart Prasith-rathsint (ed). Bangkok: Thai University Research Association and Canadian International Development Agency.

Narktabtee, K. Carnes, T. A. and Black, E.L. (2002), "The effects of earnings and cash flow permanence on their incremental information content in Thailand", *Asia-Pacific Journal of Accounting and Economics*, Vol. 9, pp. 1-16.

Na Talang, A. (1997). Thai Intellectual Knowledge. Bangkok: Amarin Printing Ltd [In Thai].

National Statistic Office (2004). "Statistics," available from http://www.nso.go.th/eng/stat/stat.htm

Ndubizu, G.A., Choi, Y.C., and Jain, R. (1993), "Corporate Lobbying Strategy and Pension Accounting Deliberations: An Empirical Analysis," *Journal of Accounting, Auditing, and Finance,* 8(3): 277-87.

Ndzinge, S. and Briston, R. J. (1999), "Accounting and economic development", *Research in Accounting in Emerging Economics*, Supplement 1, pp. 29-42.

Ninsuvannakul, P. (1973), "Education for Accountancy in Thailand", The International Journal of Accounting, pp. 77-114.

---- (1988), "The Development of the Accounting Profession of the ASEAN Countries: Past, Present, and Future," special issue of The International Journal of Accounting on Recent Accounting and Economic Developments in the Far East.

Nobes, C. W. (1983), "A judgmental international classification of financial reporting practices", Journal of Business, Finance and Accounting, pp. 1-19.

---- (1990), "Compliance by US corporations with IASC standards", *The British Accounting Review*, Vol. 22, pp. 41-9.

---- (1991), "Cycles in UK standard setting", Accounting and Business Research, Vol. 21, pp. 265-74.

---- (1992), "A political history of goodwill in the UK: An illustration of cyclical standard setting", *Abacus*, Vol. 28 (2), pp. 142-167.

---- (1996), "Comment and Reply The Effects of International Differences in the Tax Treatment of Goodwill: A Comment," *Journal of International Business Studies*, Vol. 27 (3), pp. 589-92.

---- (1998), "Towards a general model of the reasons for international differences in financial reporting", *Abacus*, Vol. 34(2), pp. 162-86.

---- (2003) "On the myth of Anglo-Saxon financial accounting: a comment", *The International Journal of Accounting*, Vol. 38 (1), pp. 95-104.

Nobes, C.W. and Parker, R. H. (1981), Comparative International Accounting, Oxford: Philip Allan.

---- (2000), Comparative International Accounting, 6th edition, Essex: Pearson Education.

Nukbunchee (2003), available at www.nukbunchee.com/laws, 13 November 2003 [In Thai].

OAE, Office of Agricultural Economic, Ministry of Agriculture and Cooperatives, Thailand (2002), "Agricultural economic situation in 2002 and trend in 2003", <u>www.oae.go.th</u>. 15 May, 2003.

OECD, Organization for Economic Co-operations and Development (2002), "OECD Statistics," http://www.oecd.org/statistics/.

Office of SMEs Promotion of Thailand (2001), http://www.sme.go.th

Ogden, S.G., (1993), "The Limitations of Agency Theory: The Case of Accounting-Based Profit Sharing Schemes," Critical Perspectives on Accounting, Vol. 4, pp. 179-206.

O'Keefe, T.B. and Soloman, S.Y. (1985), "Do managers believe the efficient market hypothesis", *Accounting and Business Research*, Spring, pp. 67-79.

Oliverio, M.E. (2000), "The new structure for international accounting standards", *The CPA Journal*, Vol. 70 (5), pp. 20-6.

Oppenheim, A. N. (1992), Questionnaire design, interviewing, and attitude measurement, London: Continuum.

Patton, M. Q. (1990) *Qualitative Evaluation and Research Methods* (2nd Ed) Newbury Park, CA: Sage.

Peasnell, K. (1993), "Accounting in developing countries: The search for appropriate technologies", *Research in Third World Accounting*, Vol. 2, pp. 1-16.

Perera, M.H.B. (1985), "The relevance of international accounting standards to developing countries", Research Working Paper 85-87, School of finance studies, University of Glasgow.

---- (1989a), "Accounting in Developing Countries: A Case of Localised Uniformity," British Accounting Review, Vol. 21 (3), pp. 141-58.

---- (1989b), "Towards a framework to analyze the impact of culture on accounting," *The International Journal of Accounting*, Vol.24, pp. 42-56.

---- (1994), "Culture and international accounting: Some thoughts on research issues and prospects", *Advances in International Accounting*, Vol. 7, pp. 267-85.

Pitiyasak, S. (2002), "Corporate Governance in Family Controlled Companies: A Comparative Study between Hong Kong and Thailand", available from <u>http://www.thailawforum.com/articles/</u>

Phongpaichit, P. and Baker, B. (2000), Thailand's Crisis, Bangkok: Printing House

Prachachart (2003), newspaper, 12-15 June 2003 [In Thai].

Praditsmanont, S. (2002), "Accounting Standards and Practices in Thailand", presented at 3rd Annual conference of Asian Academic Accounting Association in Nagoya, Japan, 28 October, 2002 as a part of the Symposium 2, Accounting Practices in Asia.

Pratt, J. W. and Zeckhauser, R. J. (1985), "Principals and Agents: An Overview," in John W. Pratt and Richard J. Zeckhauser (Eds.), Principals and Agents: The Structure of Business, Boston, MA: Harvard Business School Press: pp. 1-35.

Previts, G. J. (1975), "On the Subject of Methodology and Models of International Accounting", International Journal of Accounting Education and Research, spring, pp. 1-12

Price Waterhouse (1973), Accounting principles and reporting practice: a survey in 38 countries, New York: PW.

---- (1975), Accounting principles and reporting practice: a survey in 64 countries, New York: PW.

---- (1979), International survey of accounting principles and reporting practice: a survey in 64 countries, New York: PW.

Priebjrivat, A. (1992), "Corporate Disclosure – A Case of Securities Exchange of Thailand", Ph.D. Thesis, New York University.

Puro, M. (1984) "Audit Firm Lobbying Before the Financial Accounting Standards Board: An Empirical Study", *Journal of Accounting Research*, Vol. 22(2), pp. 624-46.

Purvis, S.E.C., Gernon, H. and Diamond, M.A. (1991), "The IASC and its comparability project: prerequisites for success", *Accounting Horizons*, Vol. 5(2), pp. 25-44.

Puxty, A.G., (1985), "Critical Overview of Agency Theory", in (ed) Puxty, A.G., *Critiques of Agency Theory in Accountancy*, Issues in Accountability 12, Strathclyde Convergencies, Glasgow.

Pyatt, T. G. (1996). "Chinese business networks and entrepreneurial clans in Thailand," Asia Pacific Business Review, Vol. 3 (2), pp. 1-25.

Pye, L. W. (1985). Asian Power and Politics: The Cultural Dimensions of Authority. Cambridge: Belknap Press, Harvard University.

Radebaugh, L.H. (1975), "Environmental factors influencing the development of accounting objectives, standards and practices in Peru," *The International Journal of Accounting Education and Research*, Vol.11 (1), pp. 39-56.

Radebaugh, L.H., and Gray, S.J. (1997), International Accounting and Multinational Enterprises: John Wiley & Sons.

Rahman, A.R. (1992), The Australian Accounting Standards Review Board: The establishment of its participative review process, New York: Garland.

Rahman, A.R., Ng, L.W., Tower, G.D. (1994), "Public Choice and Accounting Standard Setting in New Zealand: An Exploratory Study," *Abacus*, Vol. 30(1), pp. 98-117.

Rahman, A., Perera, H. and Ganesh, S. (2002), "Accounting Practice Harmony, Accounting Regulation and Firm Characteristics," *Abacus*, Vol.38 (1), pp. 46-77.

Rahman, M.Z. (2000), "Accounting standards in the East Asia region", Paper presented to the second Asian roundtable on corporate governance, OECD and World Bank, Hong Kong.

Rahman, S. F. (1998), "International accounting regulation by the United Nations: a power perspective," Accounting, Auditing & Accountability Journal, Vol.11 (5), pp. 593-623.

Rees, N. (2002), "An international survey of Chief Financial Officers' views on international accounting standard-setting", *Ph.D. Thesis, Cardiff University*.

Reilly, D. (2004). "As IASB unveils new rules, dispute with EU continues," *Wall Street Journal*, March, p. A2.

Richard, J. (2002). "The concept of fair value in German and French Accounting Regulations 1673-1914. Paper presented at European Accounting Association Annual Congress, Copenhegen, April 2002.

Rivera, M.J. (1989) "The Internationalization of Accounting Standards: Past, Problems and Current Prospects", *The International Journal of Accounting*, Vol.24, pp. 320-41.

Robb, S.W.G. and Single, L.E., Zarzeski, M.T. (2001), "Non-financial disclosures across Anglo-American countries," *Journal of International Accounting, Auditing and Taxation*, Vol.10 (1), pp.71-83.

Roberts, C., Weetman, P., and Gordon, P. (2002), *International Financial Accounting: A Comparative Approach*, 2nd edition. London: Financial Times, Pitman Publishing.

Robson, C. (1993), Real world research: a resource for social scientists and practitioner-researchers, Oxford: Blackwell.

Rohitratana, K. (1998). "The role of Thai values in managing information systems: a case study of implementing an MRP system," in Avgerou, C. (eds) (1998) Proceedings of the Fifth International Working Conference of IFIP WG 9.4- Implementation and Evaluation of Information Systems in

Developing Countries, February 18-20, London School of Economics and Political Science and Asian Institute of Technology Bangkok, IFIP, pp.188-201.

Rojanapo, P. (2000), "Trade Liberalisation: Impacts on Small Farmers in Thailand", Paper presented in a conference on Global and local dimensions of food security Threats, Challenges and responses, 13-15 April 2000, University College Cork, Ireland.

Rungrengsuke, S. and Chansuthus, D. (1998). Conflict Management in Thailand. In *Conflict Management in Asia Pacific*, Leung, K. and Tjosvold, D. (eds). Singapore: John Wiley & Sons (Asia) Pte Ltd.

Ryan, C., Dunstan, K., and Stanley, T. (1999), "Constitution Participation in the Australian Public Sector Accounting Standard-Setting Process: The Case of *ED 55*," *Financial Accountability and Management*, Vol. 15(2), pp. 173-200.

Ryan, L. (2000), "The Asian economic miracle unmasked: the political economy of the reality", *The International Journal of Social Economics*, Vol. 27, pp. 802-15.

Saemann, G. (1995), "The Accounting Standard-setting Due Process, Corporate Consensus, and FASB Responsiveness: Employers' Accounting for Pensions," *Journal of Accounting, Auditing, and Finance*, Vol. 10(3), pp. 555-64.

---- (1999) "An Examination of Comment Letters Filed in the U.S. Financial Accounting Standardsetting Process by Institutional Interest Groups", *Abacus*, Vol. 35(1), pp. 1-21.

Sathitsuksomboon, C. (2003), "Thailand's legal system: requirements, practices, and ethical conduct", *Thailand Law Forum*, http://members.tripod.com/asialaw/articles/charunum.html.

Salter, S. B. (1998), "Corporate financial disclosure in emerging markets: Does economic development matter?" *The International Journal of Accounting*, Vol.33 (2), pp. 211-34.

Salter, S. B. and Doupnik, T. S. (1992), "The relationship between legal systems and accounting practices: A classification exercise", *Advances in International Accounting*, Vol. 5, pp. 3-22.

Salter, S. B. and Niswander, F. (1995), "Cultural Influence on the Development of Accounting Systems Internationally: A Test of Gray's [1988] Theory," *Journal of International Business Studies*, Vol. 26 (2), pp. 379-97.

Samuels, J.M. and Oliga, J.C. (1982) "Accounting Standards in Developing Countries", *The International Journal of Accounting*, Fall, pp. 69-88.

Saudagaran, S. M. (2001), International Accounting: a user perspective, Ohio: South-Western College Publishing.

Saudagaran, S.M., and Diga, J.G. (1997a), "Financial Reporting in Emerging Capital Markets: Characteristics and Policy Issues," *Accounting Horizons*, Vol. 11 (2), pp. 41-64.

---- (1997b), "Accounting regulation in ASEAN: A Choice between the global and regional paradigms of harmonization", *Journal of International Financial Management and Accounting*, Vol. 8(1), pp. 1-32.

---- (1997c), "The impact of capital market developments on accounting regulatory policy in emerging markets: A Study of ASEAN", *Research in Accounting regulation*, Supplement (1), pp. 3-48.

---- (1998), "Accounting harmonisation in ASEAN: Benefits, Models, and Policy Issues", Journal of International Accounting, Auditing, and Taxation, Vol. 7(1), pp. 21-45.

---- (2000a), "The Institutional Environment of Financial Reporting Regulation in ASEAN," The International Journal of Accounting, Vol.35 (1), pp.1-26.

---- (2000b), "Recent Reforms in Financial Reporting in Indonesia: The Impact of Capital Market Developments," *Research in Accounting in Emerging Economies*, Vol. 4, pp. 31-49.

---- (2003), "Economic Integration and Accounting Harmonisation Options in Emerging Markets: Adopting the IASC/IASB Model in ASEAN", *Research in Accounting in Emerging Economies*, Vol. 5, pp. 239-66.

Saudagaran, S. and Meek, G. (1997), "A Review of Research on the Relationship between International Capital Markets and Financial Reporting by Multinational Firms." *Journal of Accounting Literature*, Vol.16, pp.127–159.

Saunders, M., Lewis, P., and Thornhill, A. (2000), *Research Methods for Business Students*, London: Financial Times - Prentice Hall.

Sayther, C. A. (2004). "Fair value accounting: fair for whom?" Financial Executives, Vol. 20 (2), p.6.

Schalow, C.M. (1995), "Participation Choice: The Exposure Draft for Post-retirement Benefits Other Than Pensions," *Accounting Horizons*, Vol. 9(1), pp.27-41.

Schipper, K. (2000), "Accounting research and the potential use of the International Accounting Standards for cross-border securities listings," *The British Accounting Review*, Vol. 32 (3), pp. 243-56.

---- (2003), "Commentary: Principles-based accounting standards," Accounting Horizons, Vol. 17(1), pp. 61-72.

Schoenfeld, H. W. (1981), "International Accounting: Development, Issues, and Future Directions," *Journal of International Business Studies* (Tenth Anniversary Special Issue 2, Supplement, pp. 83-100.

Schultz, J. J., Jr. and Lopez, T. J. (2001), "The impact of national influence on accounting estimates: Implications for international accounting standard-setters," *The International Journal of Accounting*, Vol. 36 (3), pp. 271-90.

Schultz, T. W. (1964), Transforming Traditional Agriculture, Chicago: University of Chicago Press.

Scott, G. M. (1968), "Private enterprise accounting in developing national", *The International Journal of Accounting Education and Research*, Vol. 4, Fall, pp. 51-65.

Scott, W. R. (1987), "The adolescence of institutional theory", *Administrative Science Quarterly*, Vol. 32, pp. 493-511.

Secord, P. and Su, X. (1994), "An empirical analysis of culture and accounting models in Asia", Asian Review of Accounting, Vol. 2 (1).

Sedaghat, A.M., Sagafi-Nejad, T., and Wright, G. (1994), "Economic Development and Securities Markets in Developing Countries: Implications for International Accounting," *The International Journal of Accounting*, Vol. 29 (4), pp. 297-315.

Seidler, L.J. (1969), "Nationalism and the International transfer of accounting skills", The International Journal of Accounting, Vol. 5(1), pp. 35-45.

SECT (2003), website http://www.sec.or.th

SET, (2001), SET Annual Report 2001, Bangkok: The Securities Exchange of Thailand.

---- (2003a), "History and role of the Stock Exchange of Thailand, Retrieved May, 15, 2003 from <u>http://www.set.or.th</u>.

---- (2003b), SET Annual Report 2002, Bangkok: The Securities Exchange of Thailand.

SGV (1984), Comparative Accounting Practices in ASEAN. Sycip, Gorres, Velayo and Co.

Siamwalla, A. (1992), "The response of Thai agriculture to the World economy", Agriculture and trade in the pacific: toward the twenty-fist century, William T. Coyle, Dermont Hayes and Hiroshi Yamauchi, eds. Bouler: Westview Press.

Silver, M. (1997), Business Statistics. 2nd edition, London: McGraw-Hill.

Silverman, D. (2000) Doing qualitative research: A practical handbook. Thousand Oaks: Sage

Sitchawat, S. and Pongwan, S. (2000), "Major issues facing Academic and Professional Accountants in Thailand", paper presented in East-Asia Accounting Roundtable in Singapore, February 13–15, 2000.

Solomons, D. (1978) "Politicization of Accounting", Journal of Accountancy, Vol. 156(11), pp. 65-72.

Solomons, D. (1983) "The Political Implications of Accounting and Accounting Standard Setting", *Accounting and Business Research*, Spring, pp. 107-18.

Someya, K. (1993), "Accounting standard selection and its socio-economic consequences", *The International Journal of Accounting*, Vol. 8, pp. 93-103.

Stigler, G.J., (1971), "The Theory of Economic Regulation", Bell Journal of Economics and Management Science, Fall, pp.3-21.

Stoddart, E. K. (2000), "Political Influences in Changes to Setting Australian Accounting Standards," *Critical Perspectives on Accounting*, Vol.11 (6), pp. 713-40.

Stolowy, H., Haller, A. and Klockhaus, V. (2001), "Accounting for brands in France and Germany compared with IAS 38 (intangible assets): An illustration of the difficulty of international harmonization," *The International Journal of Accounting*, Vol. 36 (2), pp.147-67.

Stolowy, H. and Jeny-Cazavan, A. (2001), "International accounting disharmony: the case of intangibles," Accounting, Auditing & Accountability Journal, Vol. 14(4), pp. 477-97.

Street, D. L. (2002a), "GAAP 2001--Benchmarking national accounting standards against IAS: summary of results," *Journal of International Accounting, Auditing and Taxation*, Vol.11 (1), pp. 77-90.

---- (2002b), "Large firms envision worldwide convergence of standards," Accounting Horizons, Vol.16 (3), pp.215-8.

Street, D. L. and Bryant, S. M. (2000), "Disclosure Level and Compliance with IASs: A Comparison of Companies With and Without U.S. Listings and Filings," *The International Journal of Accounting*, Vol.35 (3), pp.305-29.

Street, D. L. and Gray, S. J. (1999), "How wide is the gap between IASC and U.S. GAAP? Impact of the IASC comparability project and recent international developments," *Journal of International Accounting, Auditing and Taxation*, Vol.8 (1), pp.133-64.

---- (2002), "Factors influencing the extent of corporate compliance with International Accounting Standards: summary of a research monograph," *Journal of International Accounting, Auditing and Taxation*, Vol.11 (1), pp. 51-76.

Street, D. L., Gray, S. J. and Bryant, S. M. (1999), "Acceptance and Observance of International Accounting Standards: An Empirical Study of Companies Claiming to Comply with IASs," *The International Journal of Accounting*, Vol.34 (1), pp.11-48.

Street, D. L., Nichols, N. B. and Gray, S. J. (2000), "Assessing the Acceptability of International Accounting Standards in the US: An Empirical Study of the Materiality of US GAAP Reconciliations by Non-US Companies Complying with IASC Standards," *The International Journal of Accounting*, Vol.35 (1), pp.27-63.

Street, D. L. and Shaughnessy, K. A. (1998), "The quest for international accounting harmonization: A review of the standard setting agendas of the IASC, US, UK, Canada, and Australia, 1973–1997," *The International Journal of Accounting*, Vol.33 (2), pp.179-209.

Sucher, P. and Alexander, D. (2004), "The preparation of IAS financial statements: A case study in transitional economy", *Research in emerging economies, Supplement 2: Accounting and Accountability in Emerging and Transition Economies*, pp. 117-48.

Suchman, M. C. (1995), "Managing legitimacy: strategic and institutional approaches", Academy of Management Review, Vol. 20 (3), pp. 571-610.

Sudarwan, M. and Fogarty, T. J. (1996), "Culture and accounting in Indonesia: An empirical examination," *The International Journal of Accounting*, Vol. 31(4), pp. 463-81.

Sunder, S. (2002), "Regulatory competition among accounting standards within and across international boundaries," *Journal of Accounting and Public Policy*, Vol. 21 (3), pp. 219-34.

Susela, S. D. (1999), ""Interests" and accounting standard setting in Malaysia,", Accounting, Auditing & Accountability Journal, Vol.12 (3), pp.358-87.

Sutton, T. G. (1984), "Lobbying of accounting standard setting bodies in the U.K. and the U.S.A.: A Downsian analysis," *Journal of Accounting, Organizations and Society*, Vol.9 (1), pp. 81-95.

Tandy, P.R. and Wilburn, N.L. (1992), "Constituent Participation in Standard-setting: The FASB's first 100 statements," *Accounting Horizons*, pp. 47-58.

---- (1996), "The Academic Community's Participation in Standard setting", Accounting Horizons, Vol. 10(3), pp. 92-111.

Tang, Q. (1994) "Economic consequences of the International Harmonisation of Accounting Standards: Theory and its Chinese Application", *The International Journal of Accounting*, Vol. 29, pp.146-160.

Tang, R.Y.W. and Tse, E. (1986) "Accounting technology transfer to less developed countries and the Singapore experience", *Columbia Journal of World Business*, Summer, pp.85-95.

Tay, J.S.W. (1994), "Thailand", in Cooke, T.K. and Parker, R.H. (eds) *Financial reporting in the West Pacific Rim*, London: Routledge, pp. 199-230.

Tay, J.S.W. and Parker, R.H. (1990) "Measuring International Harmonization and Standardization", *Abacus*, Vol. 26(1), pp. 71-88.

Taylor, S.L. (1987), "International Accounting Standards: An Alternative Rationale", *Abacus*, Vol. 23(2), pp. 157-71.

Taylor, P. and Turley, S. (1986), The regulation of accounting, Oxford: Basil Blackwell Ltd.

Thanasankit, T. and Corbitt, B. (2002). "Understanding Thai Culture and Its Impact on Requirements Engineering Process Management During Information Systems Development," *Asian Academy of Management Journal*, Vol. 7 (1), pp. 103-126

Thorell, P. and Whittington, G. (1994) "The Harmonization of Accounting within the EU: Problems, Perspectives and Strategies", *European Accounting Review*, Vol. 3 (2), pp. 215-39.

Tinker, A.M., Merino, B.D., and Neimark, M.D., (1985), "The Normative Origins of Positive Accounting Theories: Ideology and Accounting Thought", in (ed) Puxty, A.G., *Critiques of Agency Theory in Accountancy*, Issues in Accountability 12, Strathclyde Convergencies, Glasgow.

Travellato, B. (2002), "Corporate and financial sector reform in the wake of the Asian crisis: Malaysia and Thailand", available at <u>www.brill.nl</u>.

Trairatvorakul, P.(1999), "Challenges of Good Governance: Accountability and Rule of Law", The Asian Economic Crisis and Corporate Governance, 13 September 1999, available at <u>http://wb-cu.car.chula.ac.th/papers/corpgov/cg072.htm</u>

---- (2001), "The Thai Capital Market Development", Speech note in the Monthly economic discussion at Bank of Thailand, 2 March 2001, available at http://www.bot.or.th/bothomepage/Special/InvestorRelations/Eng/presentations

Tutticci, I., Dunstan, K. and Holmes, S. (1994), "Respondent Lobbying in the Australian Accounting Standard-setting Process ED 49 a case study," *Accounting, Auditing & Accountability Journal*, Vol.7 (2), pp.86-104.

Tweedie, D. (2001), "Convergence is the aim, The chairman of IASB shares his thoughts on the role of IASB and its relationship with national bodies", *IASB Insight*, March, pp. 1-2.

UNCTAD (1998). Report prepared by M. Z. Rahman. "The role of accounting disclosure in the East Asian financial crisis: Lessons learned?", United Nations.

Van der Tas, L.G (1992), "Measuring International Harmonization and Standardization: A Comment", *Abacus*, Vol.28 (2), pp. 211-16.

Van Lent, L. (1997), "Pressures and Politics in Financial Accounting Regulation: The Case of the Financial Conglomerates in The Netherlands," *Abacus*, Vol. 33(1), pp.1-26.

Vichit-Vadakan, J. (1989). "Thai social structure and behavior patterns: nature versus culture". In *Culture and Environmental Planning and Management*. Bangkok: Siam Society.

Vietze, A. and Chatham, M. (1998) "The IASC Financial Instrument Discussion Paper: An Examination of the Lobbying Behaviour", Conference Paper, 21St European Accounting Association Congress in Antwerp, April.

Violet, W.J. (1983a), "A philosophical perspective on the development of international accounting standards", *The International Journal of Accounting*, Vol. 19 (1), pp. 1-13.

---- (1983b), "The development of International Accounting Standards: An anthropological perspective", *The International Journal of Accounting*, Vol. 18 (1), pp. 1-12.

Walker, R.G. and Robinson, S.P. (1994a), "Related Party Transactions: A Case Study of Inter-Organizational Conflict Over the 'Development' of Disclosure Rules," *Abacus*, Vol. 30(1), pp. 18-43. ---- (1994b), "Competing Regulatory Agencies with Conflicting Agendas: Setting Standards for Cash Flow Reporting in Australia", *Abacus*, Vol. 30(2), pp. 119-39.

Wallace, R.S.O. (1990a), "Accounting in developing countries: A review of the literature", *Research in Third World Accounting*, Vol. 1, pp. 3-54.

---- (1990b), "Survival strategies of global organization: The case of the International accounting standards committee," *Accounting Horizons*, June, pp. 1-22.

---- (1993), "Development of Accounting Standards for Developing and Newly Industrialised Countries", *Research in Third World Accounting*, Vol. 2, pp.121-65.

Wallace, R.S.O. and Briston, R.J. (1993), "Improving the accounting infrastructure in developing countries, *Research in Third World Accounting*, Vol. 2, pp. 201-24

Wallace, R.S.O. and Gernon, H. (1991), "Frameworks for International Comparative Financial Accounting," *Journal of Accounting Literature*, Vol. 10, pp. 209-64.

Wallace, R.S.O., and Naser, K., (1995), "Firm-Specific Determinants of the Comprehensiveness of Mandatory Disclosures in the Corporate Annual Reports of Firms Listed on the Stock Exchange of Hong Kong", *Journal of Accounting and Public Policy*, Vol. 14(4), pp. 311-68.

Watts, R.L. and Zimmerman, J.L. (1978), "Towards a Positive Theory of the Determination of Accounting Standards," *The Accounting Review*, Vol.53 (1), pp. 112-43.

---- (1979), "The Demand and Supply of Accounting Theories: The Market for Excuses," *The Accounting Review*, Vol.54 (2), pp. 273-305.

---- (1983), "Agency problems, auditing, and the theory of the firm: some evidence", *Journal of Law and Economics*, Vol. 26 (3), pp. 613-33.

---- (1986), Positive Accounting Theory. New Jersey: Englewood Cliffs, Prentice Hall.

Warr, P. G. (1999), "What happened to Thailand?", The World Economy, Vol. 22, pp. 631-50.

Watty, K. and Carlson, P. (1998), "Demand for international accounting standards: a customer quality perspective", *Advances in International Accounting*, Vol. 11, pp. 133-154.

Wedel, Y. and Wedel, P. (1987). Radical Thought, Thai Mind: The development if revolutionary ideas in Thailand. Bangkok: Assumption Business Administration College.

Weetman, P. (2001), "Controlling the standard-setting agenda: the role of FRS 3", Accounting, Auditing and Accountability Journal, Vol. 14 (1), pp. 85-108.

Weetman, P., Davie E.S. and Collins, W. (1996), "Lobbying on accounting issues: Preparer/user imbalance in the case of the Operating and Financial Review," *Accounting, Auditing & Accountability Journal*, Vol.9 (1), pp.59-76.

Weetman, P. and Collins, B. (1996), *Operating and Financial Review: Experiences and Exploration*, Edinburgh: The Institute of Chartered Accountants of Scotland.

Weirich, T.R., Avery, C.G. and Anderson, H. R. (1971), "International Accounting: Varying definitions", International Journal of Accounting Research and Education, fall, pp. 79-87.

Wijewardena, H. and Yapa, S. (1998), "Colonialism and accounting education in developing countries: The experiences of Singapore and Sri Lanka," *The International Journal of Accounting*, Vol. 33 (2), pp. 269-81.

Wiwattanakantang, Y. (1999), "An empirical study on the determinants of the capital structure of Thai firms", *Pacific-Basin Finance Journal*, Vol. 7, pp. 371-403.

---- (2001), "Controlling shareholders and corporate value: Evidence from Thailand," *Pacific-Basin Finance Journal*, Vol.9 (4), pp. 323-62.

Wolk, H.I., Tearney, M.G. and Dodd, J.L. (2001). Accounting Theory: A conceptual and institutional approach, 5th ed. South-Western College Publishing.

World Bank (1999a), Press Release March 26,1999 accessed date: July 21, 2002, Available from <u>http://www.worldbank.org</u>

---- (1999b), "Using markets to deal with commodity price volatility", Prem Notes: Economic Policy, January No. 13.

---- (2001), World development report 2001, New York: Oxford University Press.

---- (2002), World development report 2002, New York: Oxford University Press.

Wyatt, A.R. (1991), "Accounting standard setting at a crossroad", Accounting Horizons, Vol. 5, pp.110-4.

---- (1992), "Internationalization of financial reporting standards-A challenge for the profession", XIV World Congress of Accountants. Washington DC: 7B-1 to 7B-9.

Xiang, B. (1998), "Institutional factors influencing China's accounting reforms and standards", *Accounting Horizons*, Vol. 12(2), pp. 105-19.

Yapa, P.W.S. (1999), "Professional accounting environment in Brunei Darussalam", Accounting, Auditing, and Accountability Journal, Vol. 12(3), pp. 328-39.

---- (2003), "Accounting education and training in ASEAN: The western influence and the experience of Singapore, Malaysia, Indonesia, and Brunei Darussalam", *Research in Accounting in Emerging Economies*, Vol. 5, pp. 267-92.

Yasuda, N. (1993), "Law and development in ASEAN countries", ASEAN Economic Bulletin, November, pp. 144-54.

Zeff, S. A. (1972), Forging Accounting principles in Five countries, Stipes Publishing Company, Champaign, Illinois.

---- (1978), "The Rise of Economic Consequences," Journal of Accountancy, December, pp. 56-63.

---- (2000), "The Case for International Accounting Standards in Canada: Certified General Accountants Association of Canada, 1999, 13 pp.," *The International Journal of Accounting*, Vol. 35 (2), pp.290-91.

---- (2002), "Commentary "Political" lobbying on proposed standards: A challenge to the IASB", Accounting Horizons, Vol. 16(1), pp. 43-54.

Zikmund, W.G. (1997), Business Research methods, Orlando: The Dryden Press.

Zimmerman, M.A. (1998), New Venture legitimacy: Determinants and effect of legitimacy on new venture performance, *Unpublished Dissertation*, Temple University, Philadelphia, PA.